

Board of County Commissioners
Impact Fee Report
For
Fiscal Year 2015

### Board of County Commissioners Impact Fee Report For Fiscal Year 2015

### INDEX

### Page

1 Acknowledgments

### Introduction

2 - Introductory Letter

### **Impact Fee Summary Highlights**

- Impact Fee Revenues & Expenditures for Fiscal Year 2015
- Summary of Impact Fee Revenues by Zone
- Summary of Impact Fee Expenditures by Zone
- Summary of Impact Fee Revenues by Municipality
- 7 Credit Summary Report

### Impact Fee Historical Trends

- 8 Summary of Impact Fee Revenues by Fiscal Year 2010-2015
- 9 Summary of Impact Fee Expenditures by Fiscal Year 2010-2015

### Impact Fee Revenue by Municipality

10-48 - Detail Impact Fee Revenues by Municipality

### Impact Fee Expenditures by Benefit Zone

- 49-53 Impact Fee Expenditures for Roads
  - Impact Fee Expenditures for Law Enforcement
  - Impact Fee Expenditures for Fire Rescue
- 56-58 Impact Fee Expenditures for Parks
  - Impact Fee Expenditures for Public Buildings
  - Impact Fee Expenditures for Libraries
- 61-64 Impact Fee Expenditures for Schools

### Impact Fee Benefit Zone Maps

- Impact Fee Benefit Zone Map for Schools
- Impact Fee Benefit Zone Map for Roads
- Impact Fee Benefit Zone Map for Law Enforcement
- Impact Fee Benefit Zone Map for Fire Rescue
- Impact Fee Benefit Zone Map for Parks
- Impact Fee Benefit Zone Map for Public Buildings
- 71 Impact Fee Benefit Zone Map for Libraries

### PALM BEACH COUNTY ACKNOWLEDGEMENTS

Special recognition should be given to the following individuals for their effort in coordinating and preparing the 2015 Impact Fee Report.

Office of Financial Management & Budget (in alphabetical order)

Liz Bloeser Michele A. Bonanni Richard lavarone Willie Swoope Director of OFMB Financial Analyst II

**Director of Financial Management Division** 

Impact Fee Manager

Municipal Collecting Agents (in alphabetical order)

Boca Raton **Boynton Beach Briny Breezes Delray Beach** Golf Greenacres Juno Beach Jupiter Mangonia Park North Palm Beach Palm Beach Gardens Palm Springs Riviera Beach Royal Palm Beach Tequesta Wellington

### Special thanks to:

County Commissioners, County Administrator, Deputy County Administrator, and Assistant County Administrators for their continuous support of the Impact Fee Program.

Palm Beach County's PZ&B Building and Accounting Staff for their efforts in collection and accounting of Impact Fees.

Palm Beach County's Information System Services & Finance Department for their continued support of the Impact Fee program.

# IMPACT FEE **SUMMARY HIGHLIGHTS**

### Board of County Commissioners Collection of Impact Fees By Zone

	2015
Descriptions	Actual
School Program	
Impact Fee Zone 1	\$1,553,844
Impact Fee Zone 2	
Impact Fee Zone 2  Impact Fee Zone 3	2,379,634
•	3,172,808
Impact Fee Zone 4	460,937
Road Program	
Impact Fees Zone 1	5,635,464
Impact Fees Zone 2	6,341,783
Impact Fees Zone 3	3,542,040
Impact Fees Zone 4	5,371,235
Impact Fees Zone 5	4,554,008
Impact rees Zone e	1,551,000
Law Enforcement Program	
Law Enforcement Impact Fees	254,248
•	
Fire Rescue Program	
Fire Rescue Impact Fees	115,667
Parks Program	
Impact Fees Z-1	569,230
Impact Fees Z-2	1,062,197
Impact Fees Z-3	1,470,013
O.I. D	
Other Programs	
Public Building Impact Fees	1,440,747
Library Impact Fees	638,209
Grand Total	\$38,562,064
Descriptions	2015 Actual
Descriptions	2013 Actual
School	\$7,567,223
Road	25,444,530
Law Enforcement	254,248
Fire/Rescue	115,667
Parks	3,101,440
Public Building	1,440,747
Library	\$638,209
Grand Total	\$38,562,064

### Board of County Commissioners Summary of Impact Fee Expenditures By Zone

Descriptions	2015 Expenditures
Roads I/F - Zone 1	\$1,867,963
Roads I/F - Zone 2	1,831,837
Roads I/F - Zone 3	2,724,930
Roads I/F - Zone 4	574,665
Roads I/F - Zone 5	1,482,182
Law Enforcement	0
Fire Rescue I/F	464,003
Parks I/F Zone 1	88,784
Parks I/F Zone 2	1,134,544
Parks I/F Zone 3	842,030
Public Building I/F	64,897
Library I/F	146,143
School I/F Zone 1	1,317,000
School I/F Zone 2	2,122,000
School I/F Zone 3	2,805,646
School I/F Zone 4	432,000
Grand Total	\$17,898,624
Summary of Impact Fees	2015 Actual
School	\$6,676,646
Roads	8,481,577
Law	0
Fire Rescue	464,003
Parks	2,065,358
Public Building	64,897
Library	146,143
Grand Total	\$17,898,624

### Board of County Commissioners Summary of Impact Fee Revenue By Municipality

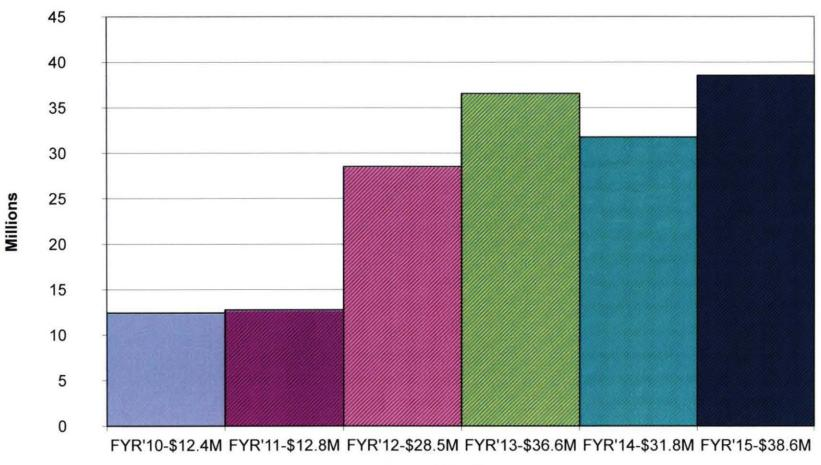
Descriptions	2015 Actual
Atlantis	\$10,392
Belle Glade	0
Boca Raton	2,548,009
Boynton Beach	3,131,240
Briny Breeze	0
Cloud Lake	0
Delray Beach	3,260,161
Glen Ridge	0
Golf	9,899
Greenacres	314,408
Gulfstream	9,709
Haverhill	223,334
Highland Beach	19,578
Hypoluxo	0
Juno Beach	502,366
Jupiter	2,073,056
Jupiter Inlet Colony	445
Lake Clarke Shores	47,257
Lake Park	536,162
Lake Worth	870,173
Lantana	219,102
Loxahatchee Groves	21,186
Manalapan	29,267
Mangonia Park	0
North Palm Beach	236,823
Ocean Ridge	1,746
Pahokee	0
Palm Beach	68,495
Palm Beach Gardens	3,773,493
Palm Beach Shores	0
Palm Springs	907,910
Riviera Beach	354,527
Royal Palm Beach	1,512,851
South Bay	0
South Palm Beach	0
Tequesta	35,758
Unincorporated P.B.C.	12,119,979
Wellington	744,684
West Palm Beach	4,980,054
Grand Total	\$38,562,064

### Palm Beach County Credit Summary Report Fiscal Year 2015

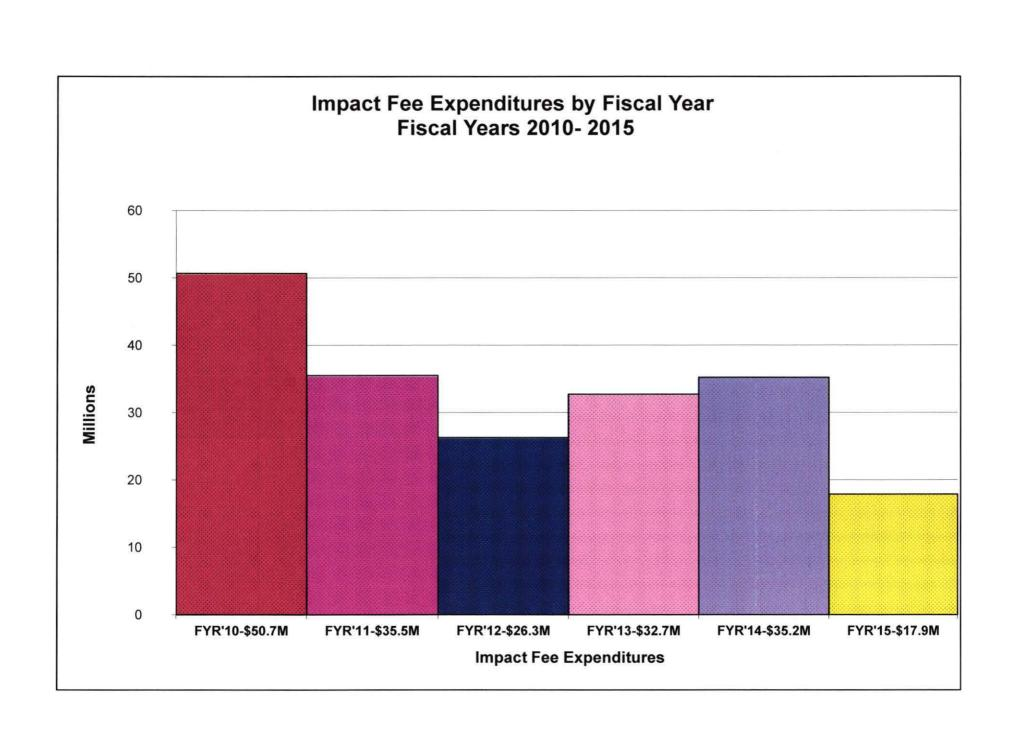
Impact Fee					Available Credit
Components	< Mon	thly Credit>	< Total	Credit>	Balances as of
September-15	Allowed	Used	Authorized	Used	September 30, 2015
Fire Rescue	\$0.00	\$0.00	\$19,956.54	\$19,956.54	\$0.00
Parks	\$0.00	\$0.00	\$4,296,045.40	\$2,732,168.56	\$1,563,876.84
Schools	\$0.00	\$0.00	\$9,191,723.15	\$7,803,827.69	\$1,387,895.46
Roads	\$289,800.00	-\$63,973.32	\$133,035,217.48	\$105,132,323.49	\$27,902,893.99
Libraries	\$0.00	\$0.00	\$8,213.94	\$8,213.94	\$0.00
<b>Public Buildings</b>	\$0.00	\$0.00	\$11,179.82	\$7,557.02	\$3,622.80
Law - Patrol	\$0.00	\$0.00	\$4,079.14	\$4,079.14	\$0.00
Law - County	\$0.00	\$0.00	\$411.50	\$8.04	\$403.46
Total	\$289,800.00	-\$63,973.32	\$146,566,826.97	\$115,708,134.42	\$30,858,692.55

## IMPACT FEE HISTORICAL TRENDS

### Impact Fee Revenue by Fiscal Year Fiscal Years 2010 - 2015



Impact Fee Revenue



### IMPACT FEE REVENUE BY MUNICIPALITY

### Board of County Commissioners Detail Impact Fee Revenue City of Atlantis

Descriptions	2015 Actual
School I/F Zone 2	\$1,953
Roads I/F Zone 4	7,033
Parks I/F Zone 2	900
Public Building I/F	242
Library I/F	264
Grand Total	\$10,392

Summary of Impact Fees	2015 Actual
School	\$1,953
Roads	7,033
Parks	900
Public Building	242
Library	264
Grand Total	\$10,392

### Board of County Commissioners Detail Impact Fee Revenue City of Belle Glade

	2015
Descriptions	Actual
Public Building I/F	\$0
Library I/F	0
Grand Total	\$0

Summary of Impact Fees	2015 Actual
Public Building	\$0
Library	0
Grand Total	\$0

### Board of County Commissioners Detail Impact Fee Revenue City of Boca Raton

Descriptions	2015 Actual
School I/F Zone 3	\$1,383,335
Roads I/F Zone 5	697,745
Parks I/F Zone 3	277,468
Public Building I/F Grand Total	189,461 \$2,548,009

Summary of Impact Fees	2015 Actual
School	\$1,383,335
Roads	697,745
Parks	277,468
Public Building	189,461
Grand Total	\$2,548,009

### Board of County Commissioners Detail Impact Fee Revenue City of Boynton Beach

Descriptions	2015 Actual
School I/F Zone 2	\$466,908
School I/F Zone 3	22,077
Roads I/F Zone 4	2,337,666
Roads I/F Zone 5	113,596
Parks I/F Zone 2	84,678
Parks I/F Zone 3	28,675
Public Building I/F	77,640
Grand Total	\$3,131,240

Summary of Impact Fees	2015 Actual
School	\$488,985
Roads	2,451,262
Parks	113,353
Public Building	77,640
Grand Total	\$3,131,240

### Board of County Commissioners Detail Impact Fee Revenue Town of Briny Breeze

Descriptions	2015 Actual
School I/F Zone 3	\$0
Roads I/F Zone 4	0
Parks I/F Zone 3	0
Public Building I/F	0
Grand Total	\$0

Summary of Impact Fees	2015 Actual
School	\$0
Roads	0
Parks	0
Public Building	0
Grand Total	80

### Board of County Commissioners Detail Impact Fee Revenue Town of Cloud Lake

Descriptions	2015 Actual
School I/F Zone 2	\$0
Roads I/F Zone 2	0
Law Enforcement I/F	0
Fire Rescue I/F	0
Parks I/F Zone 2	0
Public Building I/F	0
Library I/F	0
Grand Total	

Summary of Impact Fees	2015 Actual
School	\$0
Roads	0
Law	0
Fire Rescue	0
Parks	0
Public Building	0
Library	0
Grand Total	\$0

### Board of County Commissioners Detail Impact Fee Revenue City of Delray Beach

Descriptions	2015 Actual
School I/F Zone 3	\$636,138
Roads I/F Zone 5	2,416,666
Parks I/F Zone 3	124,103
Public Building I/F Grand Total	83,254 \$3,260,161

Summary of Impact Fees	2015 Actual
School	\$636,138
Roads	2,416,666
Parks	124,103
Public Building	83,254
Grand Total	\$3,260,161

### Board of County Commissioners Detail Impact Fee Revenue Town of Glen Ridge

Descriptions	2015 Actual
School I/F Zone 2	\$0
Roads I/F Zone 2	0
Law Enforcement I/F	0
Fire Rescue I/F	0
Parks I/F Zone 2	0
Public Building I/F	0
Library I/F Grand Total	0 

Summary of Impact Fees	2015 Actual
School	\$0
Roads	0
Law	0
Fire Rescue	0
Parks	0
Public Building	0
Library	0
Grand Total	\$0

### Board of County Commissioners Detail Impact Fee Revenue Village of Golf

Descriptions	2015 Actual
School I/F Zone 3	\$1,715
Roads I/F Zone 5	7,033
Law Enforcement I/F	124
Parks I/F Zone 3	791
Public Building I/F Grand Total	236 \$9,899

Summary of Impact Fees	2015 Actual
School	\$1,715
Roads	7,033
Law	124
Parks	791
Public Building	236
Grand Total	\$9,899

### Board of County Commissioners Detail Impact Fee Revenue City of Greenacres

Descriptions	2015 Actual
School I/F Zone 2	\$36,703
Roads I/F Zone 2	117,403
Roads I/F Zone 4	133,627
Parks I/F Zone 2	15,805
Public Building I/F	6,129
Library I/F	4,741
Grand Total	\$314,408

Summary of Impact Fees	2015 Actual
School	\$36,703
Roads	251,030
Parks	15,805
Public Building	6,129
Library	4,741
Grand Total	\$314,408

### Board of County Commissioners Detail Impact Fees Revenue Town of Gulfstream

Descriptions	2015 Actual
School I/F Zone 3	\$1,715
Road I/F Zone 5	7,033
Parks I/F Zone 3	725
Public Buildings Grand Total	236 \$9,709

Summary of Impact Fees	2015 Actual
School	\$1,715
Roads	7,033
Parks	725
Public Buildings	236
Grand Total	\$9,709

### Board of County Commissioners Detail Impact Fee Revenue Town of Haverhill

Descriptions	2015 Actual
School I/F Zone 2	\$38,595
Roads I/F Zone 2	154,727
Law Enforcement I/F	2,723
Fire Rescue I/F	0
Parks I/F Zone 2	17,788
Public Building I/F	4,546
Library I/F	4,955
Grand Total	\$223,334

Summary of Impact Fees	2015 Actual
School	\$38,595
Roads	154,727
Law	2,723
Fire Rescue	0
Parks	17,788
Public Building	4,546
Library	4,955
Grand Total	\$223,334

### Board of County Commissioners Detail Impact Fee Revenue Town of Highland Beach

Descriptions	2015 Actual
School I/F Zone 3	\$3,494
Roads I/F Zone 5	14,066
Parks I/F Zone 3	1,476
Public Building I/F Grand Total	542 <b>\$19,578</b>

Summary of Impact Fees	2015 Actual
School	\$3,494
Roads	14,066
Parks	1,476
Public Building	542
Grand Total	\$19,578

### Board of County Commissioners Detail Impact Fee Revenue Town of Hypoluxo

Descriptions	2015 Actual
School I/F Zone 2	\$0
Roads I/F Zone 4	0
Parks I/F Zone 2	0
Public Building I/F	0
Library I/F Grand Total	0 

Summary of Impact Fees	2015 Actual
School	\$0
Roads	0
Parks	0
Public Building	0
Library	0
Grand Total	\$0

### Board of County Commissioners Detail Impact Fee Revenue Town of Juno Beach

Descriptions	2015 Actual
School I/F Zone 1	\$109,518
Roads I/F Zone 1	328,779
Fire Rescue I/F	0
Parks I/F Zone 1	37,905
Public Building I/F	12,521
Library I/F Grand Total	13,643 \$502,366

Summary of Impact Fees	2015 Actual
School	\$109,518
Roads	328,779
Fire Rescue	0
Parks	37,905
Public Building	12,521
Library	13,643
Grand Total	\$502,366

### Board of County Commissioners Detail Impact Fee Revenue Town of Jupiter

Descriptions	2015 Actual
School I/F Zone 1	\$443,815
Roads I/F Zone 1	1,286,778
Fire Rescue I/F	111,124
Parks I/F Zone 1	83,251
Public Building I/F	89,447
Library I/F Grand Total	\$8,641 \$2,073,056

Summary of Impact fees	2015 Actual
School	\$443,815
Roads	1,286,778
Fire Rescue	111,124
Parks	83,251
Public Building	89,447
Library	58,641
Grand Total	\$2,073,056

### Board of County Commissioners Detail Impact Fee Revenue Town of Jupiter Inlet Colony

2015 Actual
\$214
74
75
82 \$445

Summary of Impact Fees	2015 Actual
School	\$214
Parks	74
Public Building	75
Library	82
Grand Total	\$445

### Board of County Commissioners Detail Impact Fee Revenue Town of Lake Clarke Shores

Descriptions	2015 Actual
School I/F Zone 2	\$1,953
Roads I/F Zone 2	43,311
Fire Rescue I/F	0
Parks I/F Zone 2	900
Public Building I/F	829
Library I/F Grand Total	264 \$47,257

Summary of Impact Fees	2015 Actual
School	\$1,953
Roads	\$43,311
Fire Rescue	0
Parks	900
Public Building	829
Library	264
Grand Total	\$47,257

### Board of County Commissioners Detail Impact Fee Revenue Town of Lake Park

Descriptions	2015 Actual
School I/F Zone 1	\$301
Roads IF Zone 1	523,846
Parks I/F Zone 1	130
Public Building I/F Grand Total	11,885 \$536,162

Summary of Impact Fees	2015 Actual
School	\$301
Roads	523,846
Parks	130
Public Building	11,885
Grand Total	\$536,162

### Board of County Commissioners Detail Impact Fee Revenue City of Lake Worth

Descriptions	2015 Actual
School I/F Zone 2	\$165,815
Roads I/F Zone 2 Roads I/F Zone 4	570,218 66,718
Parks I/F Zone 2	44,257
Fire Rescue	0
Public Building I/F Grand Total	23,165 \$870,173

Summary of Impact Fees	2015 Actual
School	\$165,815
Roads	636,936
Parks	44,257
Fire Rescue	0
Public Building	23,165
Grand Total	\$870,173

### Board of County Commissioners Detail Impact Fee Revenue Town of Lantana

Descriptions	2015 Actual
School I/F Zone 2	\$2,154
Roads I/F Zone 4	210,949
Fire Rescue I/F	0
Parks I/F Zone 2	533
Public Building I/F	5,466
Grand Total	\$219,102

Summary of Impact Fees	2015 Actual
School	\$2,154
Roads	210,949
Fire Rescue	0
Parks	533
Public Building	5,466
Grand Total	\$219,102

### Board of County Commissioners Detail Impact Fee Revenue Town of Loxahatchee Groves

Descriptions	2015 Actual
School I/F Zone 4	\$772
Roads I/F Zone 3	15,850
Parks I/F Zone 2	2,484
Fire Rescue	0
Library	597
Law Enforcement	588
Public Building I/F Grand Total	895 <b>\$21,186</b>

Summary of Impact Fees	2015 Actual
School	\$772
Roads	15,850
Parks	2,484
Fire Rescue	0
Library	597
Law Enforcement	588
Public Building	895
Grand Total	\$21,186

### Board of County Commissioners Detail Impact Fee Revenue Town of Manalapan

Descriptions	2015 Actual
School I/F Zone 2	\$5,209
Roads I/F Zone 4	21,099
Parks I/F Zone 2	2,202
Public Building I/F Grand Total	757 <b>\$29,267</b>

Summary of Impact Fees	2015 Actual
School	\$5,209
Roads	21,099
Parks	2,202
Public Building	757
Grand Total	\$29,267

#### Board of County Commissioners Detail Impact Fee Revenue Town of Mangonia Park

Descriptions	2015 Actual
School I/F Zone 2	\$0
Roads I/F Zone 2	0
Parks I/F Zone 2	0
Public Building I/F	0
Library I/F	0
Grand Total	\$0

Summary of Impact Fees	2015 Actual
School	\$0
Roads	0
Parks	0
Public Building	0
Library	0
Grand Total	\$0

#### Board of County Commissioners Detail Impact Fee Revenue Village of North Palm Beach

Descriptions	2015 Actual
School I/F Zone 1	\$41,532
Roads I/F Zone 1	176,077
Parks I/F Zone 1	12,527
Public Building I/F Grand Total	6,687 \$236,823

Summary of Impact Fees	2015 Actual
School	\$41,532
Roads	176,077
Parks	12,527
Public Building	6,687
Grand Total	\$236,823

#### Board of County Commissioners Detail Impact Fee Revenue Town of Ocean Ridge

Descriptions	2015 Actual
School I/F Zone 2	\$263
School I/F Zone 3	628
Roads I/F Zone 4	0
Parks I/F Zone 2	101
Parks I/F Zone 3	241
Public Building I/F	245
Library I/F	268
Grand Total	\$1,746

Summary of Impact Fees	2015 Actual
School	\$891
Roads	0
Parks	342
Public Building	245
Library	268
Grand Total	\$1,746

## Board of County Commissioners Detail Impact Fee Revenue City of Pahokee

Descriptions	2015 Actual
Public Building I/F	\$0
Library I/F Grand Total	<u>0</u> <b>\$0</b>

Summary of Impact Fees	2015 Actual
Public Building	\$0
Library	0
Grand Total	\$0

#### Board of County Commissioners Detail Impact Fee Revenue Town of Palm Beach

Descriptions	2015 Actual
School I/F Zone 2	\$19,888
Roads I/F Zone 1	0
Roads I/F Zone 2	43,605
Roads I/F Zone 4	0
Parks I/F Zone 2	2,828
Public Building I/F	2,174
Grand Total	\$68,495

Summary of Impact Fees	2015 Actual
School	\$19,888
Roads	43,605
Parks	2,828
Public Building	2,174
Grand Total	\$68,495

#### Board of County Commissioners Detail Impact Fee Revenue City of Palm Beach Gardens

Descriptions	2015 Actual
School I/F Zone 1	\$775,273
Roads I/F Zone 1 Roads I/F Zone 3	2,513,372 0
Parks I/F Zone 1	263,501
Public Building I/F	119,847
Library I/F Grand Total	101,500 \$3,773,493

Summary of Impact Fees	2015 Actual
School	\$775,273
Roads	2,513,372
Parks	263,501
Public Building	119,847
Library	101,500
Grand Total	\$3,773,493

#### Board of County Commissioners Detail Impact Fee Revenue Town of Palm Beach Shores

Descriptions	2015 Actual
School I/F Zone 1	\$0
Roads I/F Zone 1	0
Parks I/F Zone 1	0
Public Building I/F	0
Library I/F	0
Grand Total	\$0

Summary of Impact Fees	r.	2015 Actual
School		\$0
Roads		0
Parks		0
Public Building		0
Library		0
Grand Total		\$0

#### Board of County Commissioners Detail Impact Fee Revenue Village of Palm Springs

Descriptions	2015 Actual
School I/F Zone 2	\$56,575
Roads I/F Zone 2	760,233
Parks I/F Zone 2	68,756
Public Building	22,346
Fire Rescue	0
Grand Total	\$907,910

Summary of Impact Fees	2015 Actual
School	56,575
Roads	760,233
Parks	68,756
Public Building	22,346
Fire Rescue	0
Grand Total	\$907,910

## Board of County Commissioners Detail Impact Fee Revenue City of Riviera Beach

Descriptions	2015 Actual
School I/F Zone 1	\$4,295
School I/F Zone 2	2,447
Roads I/F Zone 1	128,097
Roads I/F Zone 2	173,136
Parks I/F Zone 1	803
Parks I/F Zone 2	36,978
Public Building I/F	8,771
Grand Total	\$354,527

Summary of Impact Fees	2015 Actual
School	\$6,742
Roads	301,233
Parks	37,781
Public Building	8,771
Grand Total	\$354,527

## Board of County Commissioners Detail Impact Fee Revenue Village of Royal Palm Beach

Descriptions	2015 Actual
School I/F Zone 4	96,522
Roads I/F Zone 3	1,295,631
Parks I/F Zone 2	32,806
Public Building I/F	75,096
Library I/F	12,796
Grand Total	\$1,512,851

Summary of Impact Fees	2015 Actual
School	\$96,522
Roads	1,295,631
Parks	32,806
Public Building	75,096
Library	12,796
Grand Total	\$1,512,851

#### Board of County Commissioners Detail Impact Fee Revenue City of South Bay

Descriptions	2015 Actual
Public Building I/F	\$0
Library I/F	0
Grand Total	

Summary of Impact Fees	2015 Actual
Public Building	\$0
Library	0
Grand Total	\$0

#### Board of County Commissioners Detail Impact Fee Revenue Town of South Palm Beach

Descriptions	2015 Actual
School I/F Zone 2	\$0
Roads I/F Zone 2 Roads I/F Zone 4	0 0
Fire Rescue	0
Parks I/F Zone 2	0
Public Building I/F Grand Total	0 <b>\$0</b>

Summary of Impact Fees	2015 Actual
School	\$0
Roads	0
Fire Rescue	0
Parks	0
Public Building	0
Grand Total	\$0

## Board of County Commissioners Detail Impact Fee Revenue Village of Tequesta

\$5,557
25,768
2,795
903
735 \$35,758

Summary of Impact Fees	2015 Actual
School	\$5,557
Roads	25,768
Parks	2,795
Public Building	903
Library	735
Grand Total	\$35,758

#### Board of County Commissioners Detail Impact Fee Revenues Unincorporated Palm Beach County

Impact Fee Zones	2015 Actuals
School I/F Zone 1	\$173,277
School I/F Zone 2	642,196
School I/F Zone 3	1,123,706
School I/F Zone 4	245,100
Roads I/F Zone 1	652,747
Roads I/F Zone 2	1,071,867
Roads I/F Zone 3	1,572,544
Roads I/F Zone 4	2,594,143
Roads I/F Zone 5	1,297,869
Law Enforcement I/F Zone 2	238,540
Fire Rescue I/F	4,542
Parks I/F Zone 1	163,478
Parks I/F Zone 2	350,180
Parks I/F Zone 3	1,036,533
Public Building I/F	531,974
Library I/F	421,283
Grand Total	\$12,119,979
Summary of Unincorporated P.B. County	2015 Actual
School	\$2,184,279
Roads	7,189,170
Law	238,540
Fire Rescue	4,542
Parks	1,550,191
Public Building	531,974
Library	421,283
Grand Total	\$12,119,979

#### Board of County Commissioners Detail Impact Fee Revenue Village of Wellington

Descriptions	2015 Actual
School I/F Zone 4	\$104,561
Roads I/F Zone 3 Roads I/F Zone 4	541,091 0
Law Enforcement I/F	12,273
Fire Rescue	0
Parks I/F Zone 2	48,023
Public Building I/F	20,297
Library I/F Grand Total	18,439 <b>\$744,684</b>

Summary of Impact Fees	2015 Actual
School	\$104,561
Roads	541,091
Law	12,273
Fire Rescue	0
Parks	48,023
Public Building	20,297
Library	18,439
Grand Total	\$744,684

#### Board of County Commissioners Detail Impact Fee Revenue City of West Palm Beach

Descriptions	2015 Actual
School I/F Zone 2	\$939,039
School I/F Zone 4	13,983
Roads I/F Zone 2	3,407,283
Roads I/F Zone 3	116,924
Parks I/F Zone 1	4,752
Parks I/F Zone 2	352,992
Public Building I/F	145,081
Grand Total	\$4,980,054
Summary of Impact Fees	2015 Actual
School	\$953,022
Roads	3,524,207
Parks	357,744
Public Building	145,081
Grand Total	\$4,980,054

## BY BENEFIT ZONE

2015

Project Name:	Expenditures
Northlake Blvd & Military Tr Intersection	\$43,776
PGA Blvd & Military Trail Intersection	73,228
Old Dixie Hwy/Park Ave-Northlake	182,971
Congress Ave/Northlake To Alt.A1A	108,513
Garden Road Culvert	25,950
PGA Blvd & Ellison Wilson Rd. Intersection	30,497
Australian Ave W 10th to N of W 13th RB	46,095
Silver Bch Rd/E of Con-Old Dix	115,997
Toney Penna Dr & Old Dixie Hwy	18,382
Central Blvd/Indiantown Rd to Longshore	9,489
PGA Blvd & Central Blvd Intersection	74,701
RCA Blvd & SR811(Alt A1A) Intersection	280,072
Hood Rd & Central Blvd Intersection	89,641
Jog Rd/Florida's Turnpike to Northlake Blvd	614
Hood Rd/E of Turnpike to W.Central Blvd	533,377
Blue Heron & Australian Intersection	8,726
Indiantown Rd/Jupiter Farms Rd to W of Turnpike	5,164
Burns Rd & Military Trail Intersection	102,692
Church St Limestone Creek Rd to W of Central	88,720
SR 7,SR 710 to S. of 150th Ct.N. (Loxahatchee Slough)	3,070
Central Blvd & University Blvd Intersection	19,218
Blue Heron & Congress Intersection Imp	7,070
Grand Total	\$1,867,963

Project Name:	2015 Expenditures
Belvedere Rd/E of Jog to Military	so
Lake Worth Rd & Jog Rd Intersection	42,607
45th St & Congress Ave Intersection	1,321
Okeechobee Blvd & Church St. Intersection	50,411
Southern Blvd & Kirk Rd Intersection	34,386
Congress Ave Over WPB "F" Canal, N of Okeechobee To Ware Dr	155
Community Dr/Military To Village Blvd.	1,232
Military Tr & Forest Hill Blvd Intersection	112,865
10th Ave N & Military Trail Intersection	415,054
Florida Mango Rd Over LWDD L-9 Canal S of L-9 to N of Palm Rd	1,634
Fl Mango Over LWDD L-8 Canal S of Exuma Rd to N of Antigua Rd	2,138
10th Ave N & Boutwell Rd Intersection	437
Summit Blvd Over SFWMD C-51 Canal	21,054
Australian Ave/Banyan Ave to 45th St	51,921
Florida Mango Rd Over LWDD L-6 Canal	128,248
Roebuck Rd/Jog Rd To Haverhill Rd	247,105
Haverhill Rd/N. Of Caribbean Blvd to Bee Line	432,365
Purdy Lane/Forest Hill Elem to E of Major Dr	98,738
Congress Ave & Palm Beach Lakes Blvd	19,995
Lake Worth Rd @ PBSC Entrance Intersection	39,022
Drexel Rd Over LWDD L-2 Canal	109,539
Gun Club Rd Over LWDD E-3 Canal	1,546
Dyer Blvd & Military Tr Intersection	20,064
Grand Total	\$1,831,837

Project Name:	2015 Expenditures
Northlake BL/Sem Pratt-Coconut	\$85,843
Benoist Farm Rd, SR 80 to Belvedere Rd	12,698
Southern Blvd & Lyons Rd-Sansburys Way	39,182
Seminole Pratt - Northlake/Beeline	84,640
Lyons Rd/S of LWDD L-11 Canal to N of L	32,752
Seminole Pratt-Okeechobee/Sycamore	294,409
Seminole PW - Sycamore/Orange	230,125
Acreage Access Road - Persimmon Blvd to 60th St.	1,618,953
Seminole PW - Orange/Northlake	82,884
Seminole Pratt/Sycamore Dr. to N of Sycamore	2,362
Royal Palm Beach Blvd From M-Canal To S of Orange	182,212
Okeechobee Blvd @ Ponce Deleon St WB Rt Turn Lane	58,870
Grand Total	\$2,724,930

Project Name:	2015 Expenditures
Congress/Lantana To Melaleuca	\$489
Haverhill Rd/S Of LWDD-14 Canal To Lake Wo	127,382
Lawrence Rd 300' to 200'N of L-17 Canal	1,616
Congress - Hypoluxo - Lantana	125,674
Congress Ave @ PB State College Entrance	28,409
Lantana Rd @ Edgecliff Ave-W Rt Turn	39,067
Gateway Blvd & Military Trail Intersection	57,695
Lantana Rd & Lawrence Rd Intersection	58,591
Lyons Road/Lantana Road To Lake Worth Rd	68,523
Haverhill Rd/Lantana Rd To L-14 Canal	22,641
Gateway Blvd & High Ridge Rd Intersection	44,578
Grand Total	\$574,665

Project Name:	2015 Expenditures
S.W. 18th St. & Military Trail Intersection	\$114,851
Clint Moore Rd, E Of Congress Ave To E of LWDD E-4 Canal	1,550
Palmetto Park R & Glades Rd Intersection	19,473
W Atlantic Ave & Fla Turnpike Intersection	20,649
Glades Rd & Butts Rd Intersection Imp	44,028
Linton Blvd & Military Trail Intersection	18,614
Flavor Pict Rd/SR 7 to Lyons Rd	283,323
Lyons Rd/Clint Moore Rd To Atlantic Ave	288,517
Lyons Rd/Hillsboro Canal To SW 18th St	51,019
S.W. 3rd St From SR 7 To E of SR7	93,617
Sandalfoot Blvd From SR7 To E of SR7	106,391
Jog Rd & Glades Rd Intersection Improvements	126,710
Old Dixie From Yamato Rd to Linton	132,828
Coral Ridge Dr & S County Regional	14,272
Boynton Beach Blvd & S. Entrance To Fl Turnpike	45,665
Linton Blvd & South Federal Hwy	992
Camino Real Rd/Boca Club Bridge Over ICWW	119,683
Grand Total	\$1,482,182

## Board of County Commissioners Impact Fees Expenditures Law Enforcement

	2015
Project Name:	Expenditures
	\$0
Grand Total	\$0

#### Board of County Commissioners Impact Fees Expenditures Fire Rescue

**Project Name:** 

2015 Expenditures

Station 48 Expansion Grand Total \$464,003

\$464,003

#### Board of County Commissioners Impact Fees Expenditures Parks & Recreation Zone 1

Project Name:	Expenditures	
Burt Reynolds Park West Side Expansion	\$25,783	
Riverbend Park Utility Connection	1,523	
Carlin Park Improvements	2,443	
Okeeheelee South Park Dev Phase III	7,339	
Riverbend/Reese Grove Park Ph 3	210	
Karen Marcus Ocean Park Preserve	51,486	
Grand Total	\$88,784	

#### Board of County Commissioners Impact Fees Expenditures Parks & Recreation Zone 2

#### **Project Name:**

Jim Brandon Equestrian Center Okeeheelee South Park Dev Phase III John Prince Campground Phase III John Prince Park Special Event Area Okeeheelee Golf Course Concession Grand Total

#### 2015 Expenditures

apenditures	
	\$3,138
	582,235
	130,980
	369,737
	48,454
S	61,134,544

#### Board of County Commissioners Impact Fees Expenditures Parks & Recreation Zone 3

Project Name: 2015
Expenditures

Morikami Museum Sewer Expansion South County Regional Park Phase III 2008 Morikami Museum & Japenese Garden Osprey Point Golf Course Clubhouse Expansion South County Regional Phase II Grand Total

Expenditures	
	\$359,606
	425,810
	44,779
	3,000
	8,835
	\$842,030

#### Board of County Commissioners Impact Fees Expenditures Public Building

#### **Project Name:**

MJC 3rd & 4th Fl Juvenile Build-Out Grand Total

2015 Expenditures

\$64,897

\$64,897

## Board of County Commissioners Impact Fees Expenditures Library

Project Name:	2015
	Expenditures
Annex	\$146,143
Grand Total	\$146,143

**Project Name:** 

Marsh Pointe Elementary

**Grand Total** 

2015 Expenditures

\$1,317,000

\$1,317,000

#### **Project Name:**

Okeeheelee Middle School Grand Total

2015
<b>Expenditures</b>

\$2,122,000 \$2,122,000

Project Name: Expenditures

Sunset Palm Elementary \$2,805,646

Grand Total \$2,805,646

Project Name:

Seminole Ridge High School

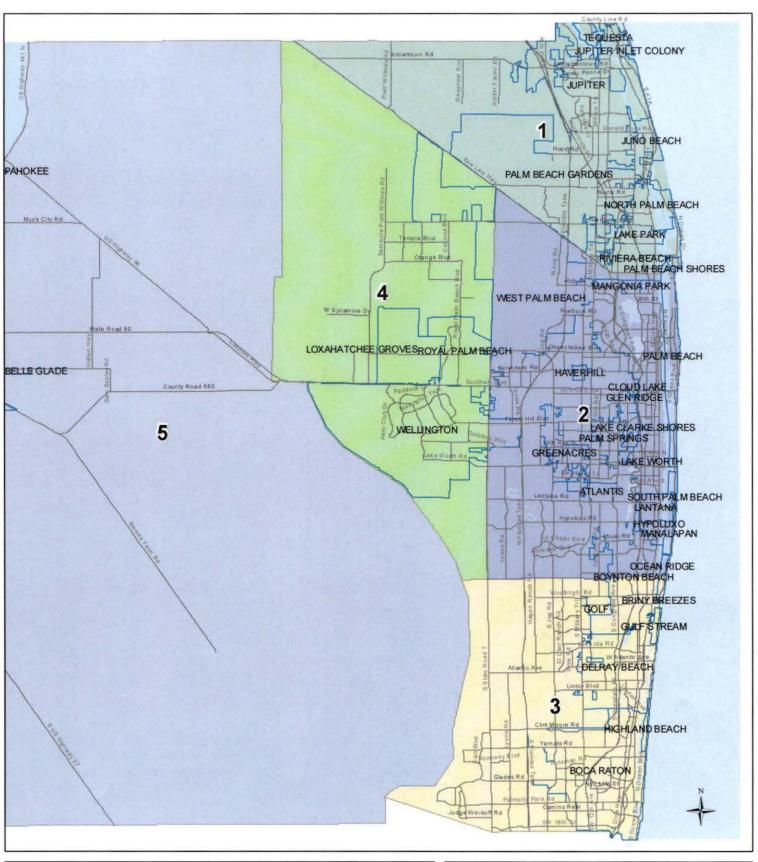
Grand Total

2015

Expenditures

\$432,000

# IMPACT FEE BENEFIT ZONE MAPS

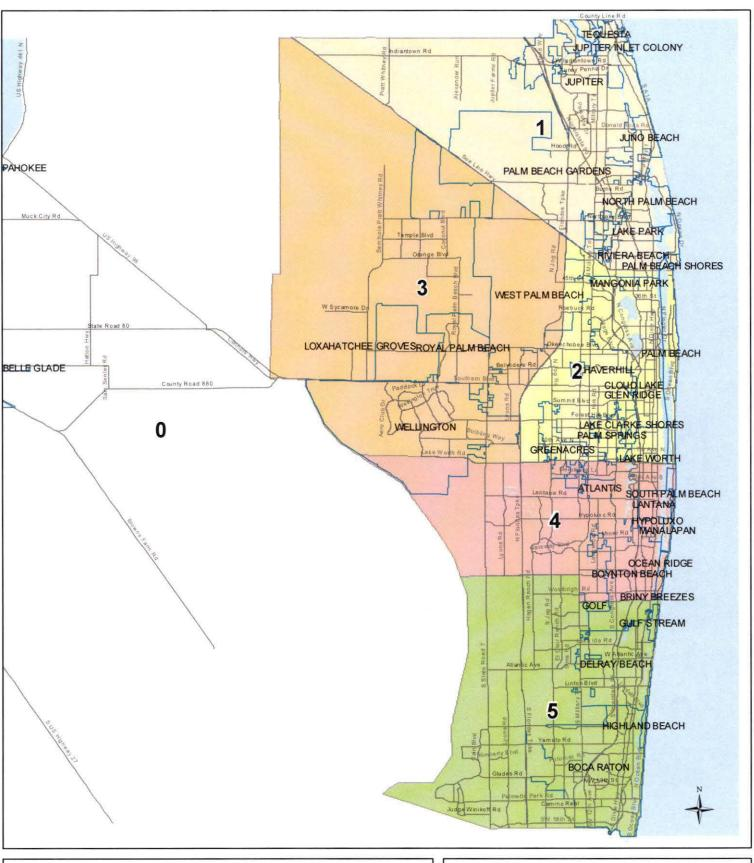






Planning, Zoning and Building Department - GIS 2300 N. Jog Road Wast Palm Beach, Ft. 33411 (561) 233-5000

pz bmap@pbcgov.org www.pbcgov.com/pzb

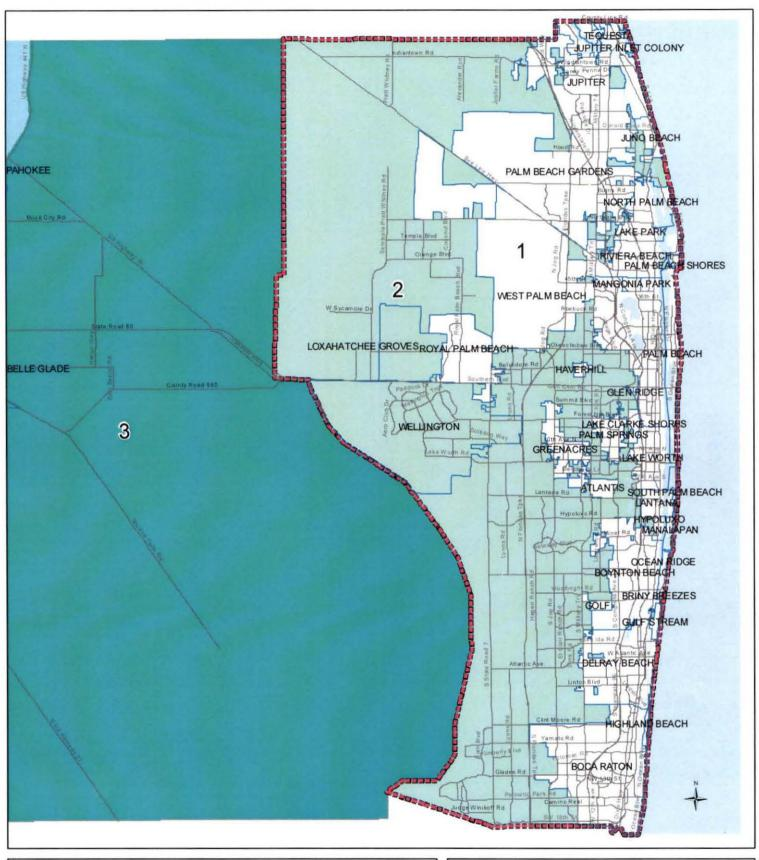







Planning, Zoning and Building Department - GIS 2300 N, Jog Road

2300 N. Jog Road West Parin Beach, FL 33411 (561) 233-5000 pz bmap@pbcgov.org www.pbcgov.com/pzb

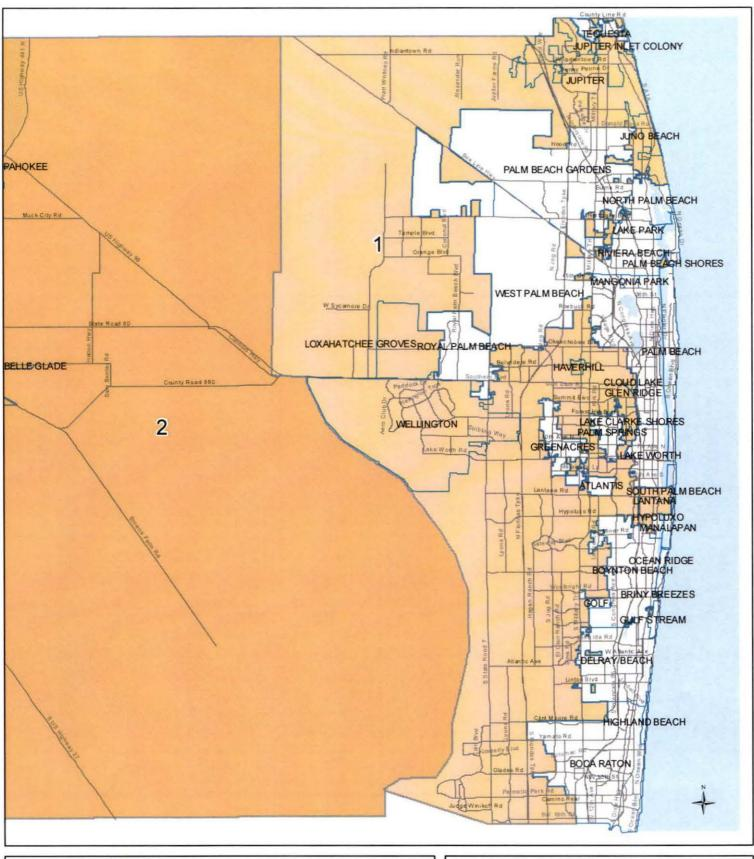






Planning, Zoning and Building Department - GIS

2300 N. Jog Road
Wes! Palm Beach, FL 33411
(561) 233-5000
pz bmap@ptcgov.org
www.pbcgov.orm/pzb







Planning, Zoning and Building Department - GIS

2300 N. Jog Road West Pahn Beach, FL 33411 (961) 233-5000 pz bmap@ptcgov.com www.pbcgov.com/pzb

