

Board of County Commissioners Impact Fee Report For Fiscal Year 2014

INDEX

Page

1 Acknowledgments

Introduction

2 - Introductory Letter

Impact Fee Summary Highlights

- 3 Impact Fee Revenues & Expenditures for Fiscal Year 2014
- Summary of Impact Fee Revenues by Zone
- Summary of Impact Fee Expenditures by Zone
- Summary of Impact Fee Revenues by Municipality
- 7 Credit Summary Report

Impact Fee Historical Trends

- 8 Summary of Impact Fee Revenues by Fiscal Year 2009-2014
- 9 Summary of Impact Fee Expenditures by Fiscal Year 2009-2014

Impact Fee Revenue by Municipality

10-48 - Detail Impact Fee Revenues by Municipality

Impact Fee Expenditures by Benefit Zone

- 49-53 Impact Fee Expenditures for Roads
 - 54 Impact Fee Expenditures for Law Enforcement
- 55 Impact Fee Expenditures for Fire Rescue
- 56-58 Impact Fee Expenditures for Parks
- 59 Impact Fee Expenditures for Public Buildings
- 60 Impact Fee Expenditures for Libraries
- 61-64 Impact Fee Expenditures for Schools

Impact Fee Benefit Zone Maps

- 65 Impact Fee Benefit Zone Map for Schools
- 66 Impact Fee Benefit Zone Map for Roads
- 67 Impact Fee Benefit Zone Map for Law Enforcement
- 68 Impact Fee Benefit Zone Map for Fire Rescue
- 69 Impact Fee Benefit Zone Map for Parks
- 70 Impact Fee Benefit Zone Map for Public Buildings
- 71 Impact Fee Benefit Zone Map for Libraries

PALM BEACH COUNTY ACKNOWLEDGEMENTS

Special recognition should be given to the following individuals for their effort in coordinating and preparing the 2014 Impact Fee Report.

Office of Financial Management & Budget (in alphabetical order)

Liz Bloeser Michele A. Bonanni Richard lavarone Willie Swoope Director of OFMB Financial Analyst II Director of Financial Management Division Impact Fee Manager

Municipal Collecting Agents (in alphabetical order)

> **Boca Raton Boynton Beach** Briny Breezes **Delray Beach** Golf Greenacres Juno Beach Jupiter Mangonia Park North Palm Beach Palm Beach Gardens Palm Springs **Riviera Beach Royal Palm Beach** Tequesta Wellington

Special thanks to:

County Commissioners, County Administrator, Deputy County Administrator, and Assistant County Administrators for their continuous support of the Impact Fee Program.

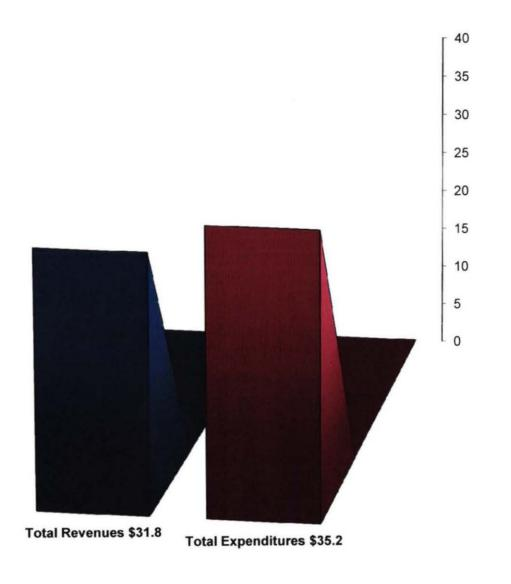
Palm Beach County's PZ&B Building and Accounting Staff for their efforts in collection and accounting of Impact Fees.

Palm Beach County's Information System Services & Finance Department for their continued support of the Impact Fee program.

IMPACT FEE

SUMMARY HIGHLIGHTS

Impact Fee Revenues & Expenditurers For Fiscal Year 2014



Millions

Board of County Commissioners Collection of Impact Fees By Zone

Descriptions	2014 Actual
School Program	
Impact Fee Zone 1	\$1,885,641
Impact Fee Zone 2	2,315,558
Impact Fee Zone 3	1,601,121
Impact Fee Zone 4	704,000
Road Program	
Impact Fees Zone 1	4,891,103
Impact Fees Zone 2	5,752,668
Impact Fees Zone 3	3,505,628
Impact Fees Zone 4	2,137,528
Impact Fees Zone 5	4,199,914
Law Enforcement Program Law Enforcement Impact Fees	243,907
<u>Fire Rescue Program</u> Fire Rescue Impact Fees	93,140
Parks Program	
Impact Fees Z-1	588,778
Impact Fees Z-2	1,137,550
Impact Fees Z-3	1,125,262
Other Programs	
Public Building Impact Fees	1,075,152
Library Impact Fees	509,786
Grand Total	\$31,766,736
Descriptions	2014 Actual
School	\$6,506,320
Road	20,486,841
Law Enforcement	243,907
Fire/Rescue	93,140
Parks	2,851,590
Public Building	1,075,152
Library	\$509,786
Grand Total	\$31,766,736

Board of County Commissioners Summary of Impact Fee Expenditures By Zone

	2014
Descriptions	Expenditures
Roads I/F - Zone 1	\$3,422,759
Roads I/F - Zone 2	827,469
Roads I/F - Zone 3	8,046,749
Roads I/F - Zone 4	2,393,920
Roads I/F - Zone 5	688,630
Law Enforcement	0
Fire Rescue I/F	866,357
Parks I/F Zone 1	150,424
Parks I/F Zone 2	871,150
Parks I/F Zone 3	158,674
Public Building I/F	0
Library I/F	1,886,516
School I/F Zone 1	4,865,000
School I/F Zone 2	3,461,000
School I/F Zone 3	5,385,000
School I/F Zone 4	2,180,000
Grand Total	\$35,203,648

Summary of Impact Fees	2014 Actual
School	\$15,891,000
Roads	15,379,527
Law	0
Fire Rescue	866,357
Parks	1,180,248
Public Building	0
Library	1,886,516
Grand Total	\$35,203,648

Board of County Commissioners Summary of Impact Fee Revenue By Municipality

Descriptions	2014 Actual
Atlantis	\$0
Belle Glade	0
Boca Raton	390,824
Boynton Beach	895,958
Briny Breeze	0
Cloud Lake	0
Delray Beach	2,151,465
Glen Ridge	0
Golf	20,620
Greenacres	529,508
Gulfstream	27,990
Haverhill	0
Highland Beach	139,361
Hypoluxo	0
Juno Beach	451,002
Jupiter	3,940,857
Jupiter Inlet Colony	0
Lake Clarke Shores	1,299
Lake Park	11,373
Lake Worth	657,476
Lantana	71,652
Loxahatchee Groves	29,545
Manalapan	0
Mangonia Park	0
North Palm Beach	1,057,359
Ocean Ridge	28,198
Pahokee	0
Palm Beach	8,514
Palm Beach Gardens	1,685,020
Palm Beach Shores	0
Palm Springs	553,215
Riviera Beach	33,188
Royal Palm Beach	1,168,787
South Bay	0
South Palm Beach	0
Tequesta	8,631
Unincorporated P.B.C.	9,155,696
Wellington	1,834,541
West Palm Beach	6,914,657
Grand Total	\$31,766,736

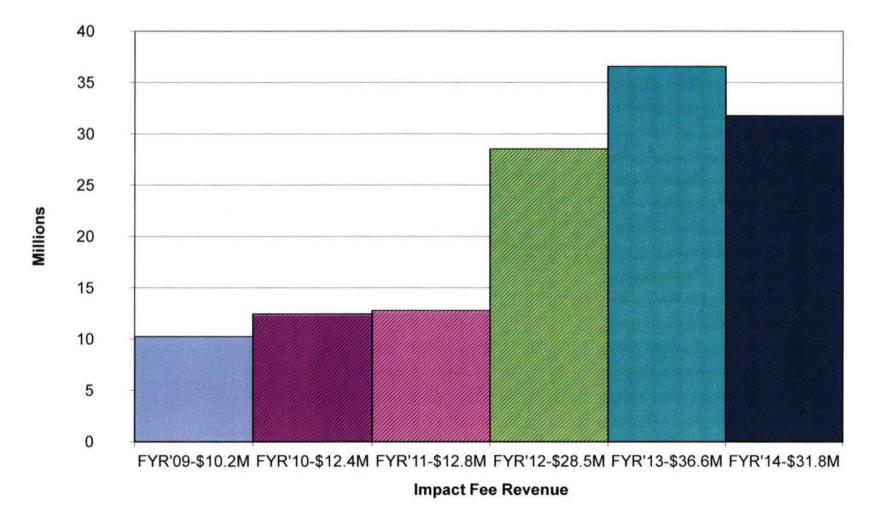
Palm Beach County	
Credit Summary Report	
Fiscal Year 2014	

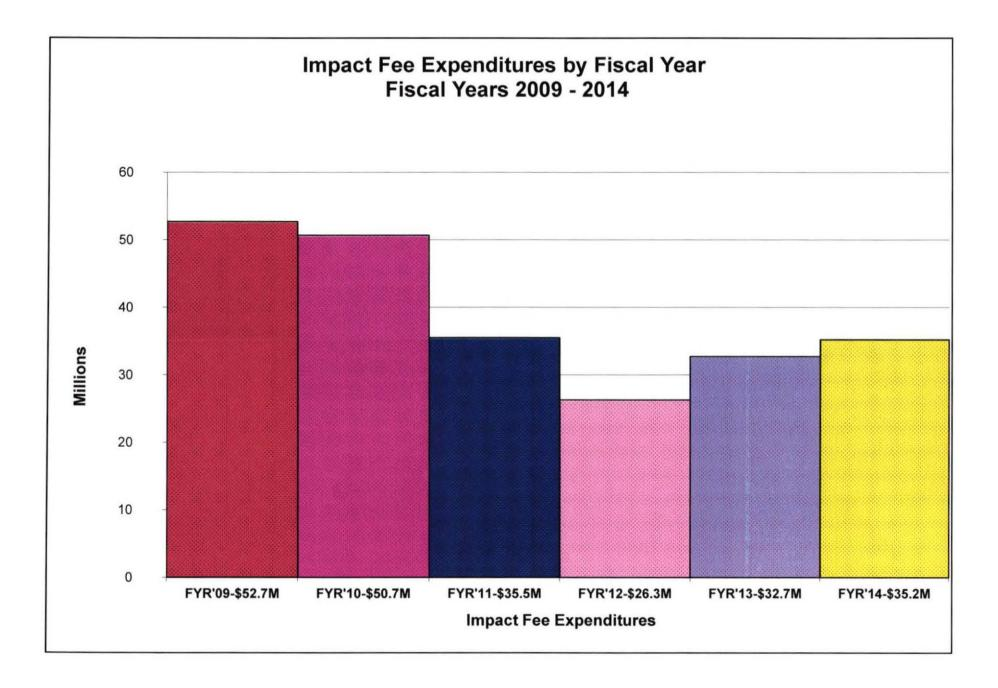
Impact Fee Components	< Mon	thly Credit>	< Total	Credit>	Available Credit Balances as of
September-14	Allowed	Used	Authorized	Used	September 30, 2014
Fire Rescue	\$0.00	\$0.00	\$19,956.54	\$19,956.54	\$0.00
Parks	\$0.00	\$0.00	\$4,296,045.40	\$2,696,301.03	\$1,599,744.37
Schools	\$0.00	\$0.00	\$9,191,723.15	\$7,803,711.03	\$1,388,012.12
Roads	\$0.00	\$438,289.82	\$132,441,563.48	\$100,348,965.02	\$32,092,598.46
Libraries	\$0.00	\$0.00	\$8,213.94	\$8,213.94	\$0.00
Public Buildings	\$0.00	\$0.00	\$11,179.82	\$7,557.02	\$3,622.80
Law - Patrol	\$0.00	\$0.00	\$4,079.14	\$4,079.14	\$0.00
Law - County _	\$0.00	\$0.00	\$411.50	\$8.04	\$403.46
Total	\$0.00	\$438,289.82	\$145,973,172.97	\$110,888,791.76	\$35,084,381.21

IMPACT FEE

HISTORICAL TRENDS

Impact Fee Revenue by Fiscal Year Fiscal Years 2009 - 2014





IMPACT FEE REVENUE

BY MUNICIPALITY

Board of County Commissioners Detail Impact Fee Revenue City of Atlantis

Descriptions	2014 Actual
School I/F Zone 2	\$0
Roads I/F Zone 4	0
Parks I/F Zone 2	0
Public Building I/F	0
Library I/F Grand Total	<u> </u>

Summary of Impact Fees	2014 Actual
School	\$0
Roads	0
Parks	0
Public Building	0
Library	0
Grand Total	\$0

Board of County Commissioners Detail Impact Fee Revenue City of Belle Glade

Descriptions	2014 Actual
Public Building I/F	\$0
Library I/F	0
Grand Total	\$0

Summary of Impact Fees	2014 Actual
Public Building	\$0
Library	0
Grand Total	\$0

Board of County Commissioners Detail Impact Fee Revenue City of Boca Raton

Descriptions	2014 Actual
School I/F Zone 3	\$49,323
Roads I/F Zone 5	196,080
Parks I/F Zone 3	15,637
Public Building I/F Grand Total	129,784 \$390,824

Summary of Impact Fees	2014 Actual
School	\$49,323
Roads	196,080
Parks	15,637
Public Building	129,784
Grand Total	\$390,824

Board of County Commissioners Detail Impact Fee Revenue City of Boynton Beach

Descriptions	2014 Actual
School I/F Zone 2	\$126,329
School I/F Zone 3	35,138
Roads I/F Zone 4	489,954
Roads I/F Zone 5	173,823
Parks I/F Zone 2	44,946
Parks I/F Zone 3	6,559
Public Building I/F	19,209
Grand Total	\$895,958

Summary of Impact Fees	2014 Actual
School	\$161,467
Roads	663,777
Parks	51,505
Public Building	19,209
Grand Total	\$895,958

Board of County Commissioners Detail Impact Fee Revenue Town of Briny Breeze

Descriptions	2014 Actual
School I/F Zone 3	\$0
Roads I/F Zone 4	0
Parks I/F Zone 3	0
Public Building I/F	0
Grand Total	\$0

Summary of Impact Fees	2014 Actual
School	\$0
Roads	0
Parks	0
Public Building	0
Grand Total	\$0

Board of County Commissioners Detail Impact Fee Revenue Town of Cloud Lake

Descriptions	2014 Actual
School I/F Zone 2	\$0
Roads I/F Zone 2	0
Law Enforcement I/F	0
Fire Rescue I/F	0
Parks I/F Zone 2	0
Public Building I/F	0
Library I/F Grand Total	0 \$0

Summary of Impact Fees	2014 Actual
School	\$0
Roads	0
Law	0
Fire Rescue	0
Parks	0
Public Building	0
Library	0
Grand Total	\$0

Board of County Commissioners Detail Impact Fee Revenue City of Delray Beach

Descriptions	2014 Actual
School I/F Zone 3	\$410,303
Roads I/F Zone 5	1,605,978
Parks I/F Zone 3	77,105
Public Building I/F Grand Total	58,079 \$2,151,465

Summary of Impact Fees	2014 Actual
School	\$410,303
Roads	1,605,978
Parks	77,105
Public Building	58,079
Grand Total	\$2,151,465

Board of County Commissioners Detail Impact Fee Revenue Town of Glen Ridge

Descriptions	2014 Actual
School I/F Zone 2	\$0
Roads I/F Zone 2	0
Law Enforcement I/F	0
Fire Rescue I/F	0
Parks I/F Zone 2	0
Public Building I/F	0
Library I/F Grand Total	0

Summary of Impact Fees	2014 Actual
School	\$0
Roads	0
Law	0
Fire Rescue	0
Parks	0
Public Building	0
Library	0
Grand Total	\$0

Board of County Commissioners Detail Impact Fee Revenue Village of Golf

Descriptions	2014 Actual
School I/F Zone 3	\$6,822
Roads I/F Zone 5	10,480
Law Enforcement I/F	288
Parks I/F Zone 3	2,614
Public Building I/F Grand Total	416 \$20,620

Summary of Impact Fees	2014 Actual
School	\$6,822
Roads	10,480
Law	288
Parks	2,614
Public Building	416
Grand Total	\$20,620

Board of County Commissioners Detail Impact Fee Revenue City of Greenacres

Descriptions	2014 Actual
School I/F Zone 2	\$70,734
Roads I/F Zone 2 Roads I/F Zone 4	219,438 187,982
Parks I/F Zone 2	30,460
Public Building I/F	12,906
Library I/F Grand Total	7,988 \$529,508

Summary of Impact Fees	2014 Actual
School	\$70,734
Roads	407,420
Parks	30,460
Public Building	12,906
Library	7,988
Grand Total	\$529,508

.

Board of County Commissioners Detail Impact Fees Revenue Town of Gulfstream

Descriptions	2014 Actual
School I/F Zone 3	\$8,124
Road I/F Zone 5	16,302
Parks I/F Zone 3	2,981
Public Buildings Grand Total	583 \$27,990

Summary of Impact Fees	2014 Actual
School	\$8,124
Roads	16,302
Parks	2,981
Public Buildings	583
Grand Total	\$27,990

Board of County Commissioners Detail Impact Fee Revenue Town of Haverhill

Descriptions	2014 Actual
School I/F Zone 2	\$0
Roads I/F Zone 2	0
Law Enforcement I/F	0
Fire Rescue I/F	0
Parks I/F Zone 2	0
Public Building I/F	0
Library I/F Grand Total	0

Summary of Impact Fees	2014 Actual
School	\$0
Roads	0
Law	0
Fire Rescue	0
Parks	0
Public Building	0
Library	0
Grand Total	\$0

Board of County Commissioners Detail Impact Fee Revenue Town of Highland Beach

Descriptions	2014 Actual
School I/F Zone 3	\$36,809
Roads I/F Zone 5	83,255
Parks I/F Zone 3	15,557
Public Building I/F Grand Total	3,740 \$139,361

Summary of Impact Fees	2014 Actual
School	\$36,809
Roads	83,255
Parks	15,557
Public Building	3,740
Grand Total	\$139,361

Board of County Commissioners Detail Impact Fee Revenue Town of Hypoluxo

Descriptions	2014 Actual
School I/F Zone 2	\$0
Roads I/F Zone 4	0
Parks I/F Zone 2	0
Public Building I/F	0
Library I/F Grand Total	0 \$0

Summary of Impact Fees	2014 Actual
School	\$0
Roads	0
Parks	0
Public Building	0
Library	0
Grand Total	\$0

Board of County Commissioners Detail Impact Fee Revenue Town of Juno Beach

Descriptions	2014 Actual
School I/F Zone 1	\$110,449
Roads I/F Zone 1	279,749
Fire Rescue I/F	510
Parks I/F Zone 1	38,100
Public Building I/F	10,621
Library I/F Grand Total	\$451,002

Summary of Impact Fees	2014 Actual
School	\$110,449
Roads	279,749
Fire Rescue	510
Parks	38,100
Public Building	10,621
Library	11,573
Grand Total	\$451,002

Board of County Commissioners Detail Impact Fee Revenue Town of Jupiter

Descriptions	2014 Actual
School I/F Zone 1	\$1,075,024
Roads I/F Zone 1	2,355,099
Fire Rescue I/F	56,822
Parks I/F Zone 1	232,549
Public Building I/F	119,908
Library I/F Grand Total	101,455 \$3,940,857

Summary of Impact fees	2014 Actual
School	\$1,075,024
Roads	2,355,099
Fire Rescue	56,822
Parks	232,549
Public Building	119,908
Library	101,455
Grand Total	\$3,940,857

Board of County Commissioners Detail Impact Fee Revenue Town of Jupiter Inlet Colony

Descriptions	2014 Actual
School I/F Zone 1	\$0
Parks I/F Zone 1	0
Public Building I/F	0
Library I/F Grand Total	0 \$0

Summary of Impact Fees	2014 Actual
School	\$0
Parks	0
Public Building	0
Library	0
Grand Total	\$0

Board of County Commissioners Detail Impact Fee Revenue Town of Lake Clarke Shores

Descriptions	2014 Actual
School I/F Zone 2	\$715
Roads I/F Zone 2	0
Fire Rescue I/F	0
Parks I/F Zone 2	329
Public Building I/F	122
Library I/F	133
Grand Total	\$1,299

Summary of Impact Fees	2014 Actual
School	\$715
Roads	\$0
Fire Rescue	0
Parks	329
Public Building	122
Library	133
Grand Total	\$1,299

Board of County Commissioners Detail Impact Fee Revenue Town of Lake Park

Descriptions	2014 Actual
School I/F Zone 1	\$151
Roads IF Zone 1	10,848
Parks I/F Zone 1	65
Public Building I/F	309
Grand Total	\$11,373

Summary of Impact Fees	2014 Actual
School	\$151
Roads	10,848
Parks	65
Public Building	309
Grand Total	\$11,373

Board of County Commissioners Detail Impact Fee Revenue City of Lake Worth

Descriptions	2014 Actual
School I/F Zone 2	\$151,032
Roads I/F Zone 2	458,301
Roads I/F Zone 4	7,033
Parks I/F Zone 2	28,141
Fire Rescue	(2,455)
Public Building I/F	15,424
Grand Total	\$657,476

Summary of Impact Fees	2014 Actual
School	\$151,032
Roads	465,334
Parks	28,141
Fire Rescue	(2,455)
Public Building	15,424
Grand Total	\$657,476

Board of County Commissioners Detail Impact Fee Revenue Town of Lantana

Descriptions	2014 Actual
School I/F Zone 2	\$16,596
Roads I/F Zone 4	49,060
Fire Rescue I/F	0
Parks I/F Zone 2	4,105
Public Building I/F	1,891
Grand Total	\$71,652

Summary of Impact Fees	2014 Actual
School	\$16,596
Roads	49,060
Fire Rescue	0
Parks	4,105
Public Building	1,891
Grand Total	\$71,652

Board of County Commissioners Detail Impact Fee Revenue Town of Loxahatchee Groves

Descriptions	2014 Actual
School I/F Zone 4	\$5,432
Roads I/F Zone 3	19,888
Parks I/F Zone 2	2,504
Fire Rescue	0
Library	704
Law Enforcement	371
Public Building I/F Grand Total	646 \$29,545

Summary of Impact Fees	2014 Actual
School	\$5,432
Roads	19,888
Parks	2,504
Fire Rescue	0
Library	704
Law Enforcement	371
Public Building	646
Grand Total	\$29,545

Board of County Commissioners Detail Impact Fee Revenue Town of Manalapan

Descriptions	2014 Actual
School I/F Zone 2	\$0
Roads I/F Zone 4	0
Parks I/F Zone 2	0
Public Building I/F Grand Total	0

Summary of Impact Fees	2014 Actual
School	\$0
Roads	0
Parks	0
Public Building	0
Grand Total	\$0

Board of County Commissioners Detail Impact Fee Revenue Town of Mangonia Park

Descriptions	2014 Actual
School I/F Zone 2	\$0
Roads I/F Zone 2	0
Parks I/F Zone 2	0
Public Building I/F	0
Library I/F Grand Total	0 \$0

Summary of Impact Fees	2014 Actual
School	\$0
Roads	0
Parks	0
Public Building	0
Library	0
Grand Total	\$0

Board of County Commissioners Detail Impact Fee Revenue Village of North Palm Beach

Descriptions	2014 Actual
School I/F Zone 1	\$256,018
Roads I/F Zone 1	694,480
Parks I/F Zone 1	77,224
Public Building I/F Grand Total	29,637 \$1,057,359

Summary of Impact Fees	2014 Actual
School	\$256,018
Roads	694,480
Parks	77,224
Public Building	29,637
Grand Total	\$1,057,359

Board of County Commissioners Detail Impact Fee Revenue Town of Ocean Ridge

Descriptions	2014 Actual
School I/F Zone 2	\$1,953
School I/F Zone 3	3,689
Roads I/F Zone 4	19,684
Parks I/F Zone 2	751
Parks I/F Zone 3	758
Public Building I/F	652
Library I/F	711
Grand Total	\$28,198

Summary of Impact Fees	2014 Actual
School	\$5,642
Roads	19,684
Parks	1,509
Public Building	652
Library	711
Grand Total	\$28,198

Board of County Commissioners Detail Impact Fee Revenue City of Pahokee

Descriptions	2014 Actual
Public Building I/F	\$0
Library I/F Grand Total	0

Summary of Impact Fees	2014 Actual
Public Building	\$0
Library	0
Grand Total	\$0

Board of County Commissioners Detail Impact Fee Revenue Town of Palm Beach

Descriptions	2014 Actual
School I/F Zone 2	\$1,779
Roads I/F Zone 1	0
Roads I/F Zone 2	5,822
Roads I/F Zone 4	0
Parks I/F Zone 2	386
Public Building I/F	527
Grand Total	\$8,514

Summary of Impact Fees	2014 Actual
School	\$1,779
Roads	5,822
Parks	386
Public Building	527
Grand Total	\$8,514

Board of County Commissioners Detail Impact Fee Revenue City of Palm Beach Gardens

2014 Actual
\$319,763
1,170,987 0
108,681
48,565
37,024 \$1,685,020

Summary of Impact Fees	2014 Actual
School	\$319,763
Roads	1,170,987
Parks	108,681
Public Building	48,565
Library	37,024
Grand Total	\$1,685,020

Board of County Commissioners Detail Impact Fee Revenue Town of Palm Beach Shores

Descriptions	2014 Actual
School I/F Zone 1	\$0
Roads I/F Zone 1	0
Parks I/F Zone 1	0
Public Building I/F	0
Library I/F Grand Total	0 \$0

Summary of Impact Fees	2014 Actual
School	\$0
Roads	0
Parks	0
Public Building	0
Library	0
Grand Total	50

Board of County Commissioners Detail Impact Fee Revenue Village of Palm Springs

Descriptions	2014 Actual
School I/F Zone 2	\$19,971
Roads I/F Zone 2	511,958
Parks I/F Zone 2	8,600
Public Building	12,686
Fire Rescue	0
Grand Total	\$553,215

Summary of Impact Fees	2014 Actual
School	19,971
Roads	511,958
Parks	8,600
Public Building	12,686
Fire Rescue	0
Grand Total	\$553,215

Board of County Commissioners Detail Impact Fee Revenue City of Riviera Beach

Descriptions	2014 Actual
School I/F Zone 1	\$3,555
School I/F Zone 2	1,043
Roads I/F Zone 1	10,904
Roads I/F Zone 2	15,870
Parks I/F Zone 1	664
Parks I/F Zone 2	91
Public Building I/F	1,061
Grand Total	\$33,188

Summary of Impact Fees	2014 Actual
School	\$4,598
Roads	26,774
Parks	755
Public Building	1,061
Grand Total	\$33,188

Board of County Commissioners Detail Impact Fee Revenue Village of Royal Palm Beach

Descriptions	2014 Actual
School I/F Zone 4	147,224
Roads I/F Zone 3	923,565
Parks I/F Zone 2	49,833
Public Building I/F	31,456
Library I/F Grand Total	16,709 \$1,168,78 7

Summary of Impact Fees	2014 Actual
School	\$147,224
Roads	923,565
Parks	49,833
Public Building	31,456
Library	16,709
Grand Total	\$1,168,787

Board of County Commissioners Detail Impact Fee Revenue City of South Bay

Descriptions	2014 Actual
Public Building I/F	\$0
Library I/F	0
Grand Total	\$0

Summary of Impact Fees	2014 Actual
Public Building	\$0
Library	0
Grand Total	\$0

Board of County Commissioners Detail Impact Fee Revenue Town of South Palm Beach

Descriptions	2014 Actual
School I/F Zone 2	\$0
Roads I/F Zone 2	0
Roads I/F Zone 4	0
Fire Rescue	0
Parks I/F Zone 2	0
Public Building I/F	0
Grand Total	\$0

Summary of Impact Fees	2014 Actual
School	\$0
Roads	0
Fire Rescue	0
Parks	0
Public Building	0
Grand Total	\$0

Board of County Commissioners Detail Impact Fee Revenue Village of Tequesta

Descriptions	2014 Actual
School I/F Zone 1	\$1,802
Roads I/F Zone 1	5,822
Parks I/F Zone 1	598
Public Building I/F	196
Library I/F	213
Grand Total	\$8,631

Summary of Impact Fees	2014 Actual
School	\$1,802
Roads	5,822
Parks	598
Public Building	196
Library	213
Grand Total	\$8,631

Board of County Commissioners Detail Impact Fee Revenues Unincorporated Palm Beach County

Impact Fee Zones	2014 Actuals
School I/F Zone 1	\$118,880
School I/F Zone 2	460,744
School I/F Zone 3	1,050,913
School I/F Zone 4	189,218
School I/F Zone 4	107,210
Roads I/F Zone 1	363,214
Roads I/F Zone 2	171,737
Roads I/F Zone 3	1,022,901
Roads I/F Zone 4	1,383,815
Roads I/F Zone 5	2,113,996
Law Enforcement I/F Zone 2	218,827
Fire Rescue I/F	32,571
Parks I/F Zone 1	123,634
Parks I/F Zone 2	244,488
Parks I/F Zone 3	1,004,051
Public Building I/F	363,398
Library I/F	293,309
Grand Total	\$9,155,696

Summary of Unincorporated P.B. County	2014 Actual
School	\$1,819,755
Roads	5,055,663
Law	218,827
Fire Rescue	32,571
Parks	1,372,173
Public Building	363,398
Library	293,309
Grand Total	\$9,155,696

Board of County Commissioners Detail Impact Fee Revenue Village of Wellington

Descriptions	2014 Actual
School I/F Zone 4	\$340,760
Roads I/F Zone 3 Roads I/F Zone 4	1,251,897 0
Law Enforcement I/F	24,421
Fire Rescue	5,692
Parks I/F Zone 2	127,316
Public Building I/F	44,487
Library I/F Grand Total	39,968 \$1,834,541

Summary of Impact Fees	2014 Actual
School	\$340,760
Roads	1,251,897
Law	24,421
Fire Rescue	5,692
Parks	127,316
Public Building	44,487
Library	39,968
Grand Total	\$1,834,541

Board of County Commissioners Detail Impact Fee Revenue City of West Palm Beach

Descriptions	2014 Actual
School I/F Zone 2	\$1,464,664
School I/F Zone 4	21,365
Roads I/F Zone 2	4,369,540
Roads I/F Zone 3	287,377
Parks I/F Zone 1	7,262
Parks I/F Zone 2	595,599
Public Building I/F	168,850
Grand Total	\$6,914,657

Summary of Impact Fees	2014 Actual
School	\$1,486,029
Roads	4,656,917
Parks	602,861
Public Building	168,850
Grand Total	\$6,914,657

IMPACT FEE EXPENDITURES

BY BENEFIT ZONE

Project Name:	2014 Expenditures
Northlake Blvd & Military Tr Intersection	\$310,791
PGA Blvd & Military Trail Intersection	50,618
Old Dixie Hwy/Park Ave-Northlake	122,178
Congress Ave/Northlake To Alt.A1A	70,730
Garden Road Culvert	26,288
PGA Blvd & Ellison Wilson Rd. Intersection	94
Australian Ave W 10th to N of W 13th RB	49,467
Silver Bch Rd/E of Con-Old Dix	89,086
Toney Penna Dr & Old Dixie Hwy	2,075
Central Blvd/Indiantown Rd to Longshore	637,760
PGA Blvd & Central Blvd Intersection	2,398
RCA Blvd & SR811(Alt A1A) Intersection	22,803
Hood Rd & Central Blvd Intersection	3,853
Jog Rd/Florida's Turnpike to Northlake Blvd	1,461,782
Hood Rd/E of Turnpike to W.Central Blvd	227,626
Blue Heron & Australian Intersection	61,856
Ellison Wilson Rd From S of Juno Isles	159,349
Central Blvd At Hood Rd	99,520
Church St Limestone Creek Rd to W of Central	5,187
Blue Heron & Congress Intersection Imp	19,298
Grand Total	\$3,422,759

Project Name:	2014 Expenditures
Belvedere Rd/E of Jog to Military	\$192,288
Lake Worth Rd & Jog Rd Intersection	59,287
45th St & Congress Ave Intersection	4,054
Okeechobee Blvd & Church St. Intersection	47,734
Haverhill Rd - 45th St./Beeline Hwy.	1,794
Roebuck Rd & Haverhill Rd Intersection	2,351
Community Dr/Military To Village Blvd.	47,906
Military Tr & Forest Hill Blvd Intersection	2,982
10th Ave N & Military Trail Intersection	63,855
45th/Jog Rd to Haverhill	2,069
10th Ave N & Boutwell Rd Intersection	8,341
Summit Blvd Over SFWMD C-51 Canal	2,593
Australian Ave/Banyan Ave to 45th St	141,866
Florida Mango Rd Over LWDD L-6 Canal	3,946
Roebuck Rd/Jog Rd To Haverhill Rd	14,462
Haverhill Rd/N. Of Caribbean Blvd to Bee Line	17,471
Purdy Lane/Forest Hill Elem to E of Major Dr	124,241
Congress Ave & Palm Beach Lakes Blvd	32,463
Lake Worth Rd @ PBSC Entrance Intersection	30,669
Drexel Rd Over LWDD L-2 Canal	4,254
Gun Club Rd Over LWDD E-3 Canal	16,747
Dyer Blvd & Military Tr Intersection	6,096
Grand Total	\$827,469

.

Project Name:	2014 Expenditures
Northlake BL/Sem Pratt-Coconut	\$90,521
Jog Rd & Okeechobee Blvd-Right Turn Lane	26,159
Southern Blvd & Lyons Rd-Sansburys Way	53,902
Jog Rd/S. Of 45th St To N Of 45th St	919
Seminole Pratt - Northlake/Beeline	82,946
Persimmon-E End Connect/Okeechobee	125,000
Lyons Rd/S of LWDD L-11 Canal to N of L	8,836
Seminole Pratt-Okeechobee/Sycamore	1,973,208
Seminole PW - SR 80/Okeechobee	2,879
Seminole PW - Sycamore/Orange	2,408,427
Acreage Access Road - Persimmon Blvd to 60th St.	3,075,941
Seminole PW - Orange/Northlake	18,685
Seminole Pratt/Sycamore Dr. to N of Sycamore	32,252
SR 7/S of LW Rd - No of Southern	114,036
Royal Palm Beach Blvd From M-Canal To S of Orange	5,831
Okeechobee Blvd @ Ponce Deleon St WB Rt Turn Lane	27,207
Grand Total	\$8,046,749

Project Name:	2014 Expenditures
Congress/Lantana To Melaleuca	\$752,407
Haverhill Rd/S Of LWDD-14 Canal To Lake Wo	90,888
Lawrence Rd 300' to 200'N of L-17 Canal	10,210
Congress - Hypoluxo - Lantana	1,384,783
Polo Club Rd From 45th Place S To Lake Worth	317
Lantana Rd @ Edgecliff Ave-W Rt Turn	14,874
Gateway Blvd & Military Trail Intersection	9,878
Lantana Rd & Lawrence Rd Intersection	2,346
Lyons Road/Lantana Road To Lake Worth Rd	122,005
Haverhill Rd/Lantana Rd To L-14 Canal	6,212
Grand Total	\$2,393,920

.

Project Name:	2014 Expenditures
Lyons Rd and Kimberly Blvd Intersection	\$405
Palmetto Park Pedestrian Overpass	31,303
Lyons Rd/W Atlantic to S of Boynton	77,132
W Atlantic Ave & Fla Turnpike Intersection	45,572
Glades Rd & Butts Rd Intersection Imp	8,985
Linton Blvd & Military Trail Intersection	28,168
Flavor Pict Rd/SR 7 to Lyons Rd	150,618
Lyons Rd/Clint Moore Rd To Atlantic Ave	108,638
Lyons Rd/Hillsboro Canal To SW 18th St	69,279
S.W. 3rd St From SR 7 To E of SR7	33,010
Sandalfoot Blvd From SR7 To E of SR7	46,205
Atlantic Ave From SR7 To W Of Lyons Rd	5,090
Old Dixie From Yamato Rd to Linton	6,267
Glades Rd & Judge Winikoff Rd U Turn	59,261
Boynton Beach Blvd & S. Entrance To Fl Turnpike	16,586
Acme Dairy Rd & Sunset Palms Intersection	2,111
Camino Real Rd/Boca Club Bridge Over ICWW	0
Grand Total	\$688,630

Board of County Commissioners Impact Fees Expenditures Law Enforcement

Project Name:

Grand Total

2014 Expenditures \$0 \$0

Board of County Commissioners Impact Fees Expenditures Fire Rescue

Project Name:

Quint Aerial Station 48 Expansion Grand Total

2014	
Expenditures	
\$843,468	
22,889	
\$866,357	

Board of County Commissioners Impact Fees Expenditures Parks & Recreation Zone 1

.

Project Name:	2014 Expenditures
Burt Reynolds Park West Side Expansion	\$5,499
Riverbend Park Utility Connection	1,670
Carlin Park Improvements	111,795
Karen Marcus Ocean Park Preserve	31,460
Grand Total	\$150,424

Board of County Commissioners Impact Fees Expenditures Parks & Recreation Zone 2

Project Name:	2014 Expenditures
Jim Brandon Equestrian Center	\$80,056
Okeeheelee South Park Dev Phase III	726,078
John Prince Campground Phase III	7,488
John Prince Park Special Event Area	20,781
Okeeheelee Golf Course Concession	36,747
Grand Total	\$871,150

Board of County Commissioners Impact Fees Expenditures Parks & Recreation Zone 3

Project Name:	2014 Expenditures
Morikami Museum & Gardens Improv.	\$31,126
South County Regional Park Phase III 2008	104,760
Morikami Museum Lift Station	18,031
South County Regional Phase II	4,757
Grand Total	\$158,674

Board of County Commissioners Impact Fees Expenditures Public Building

Project Name:

2014 Expenditures

Grand Total

Board of County Commissioners Impact Fees Expenditures Library

	2014
Project Name:	Expenditures
Acreage Branch	\$1,133
Annex	\$1,885,383
Grand Total	\$1,886,516

Project Name:

Marsh Pointe Elementary Grand Total 2014 Expenditures \$4,865,000 \$4,865,000

	2014
Project Name:	Expenditures
Okeeheelee Middle School	\$3,461,000
Grand Total	\$3,461,000

Project Name:

Sunset Palm Elementary Grand Total 2014 Expenditures

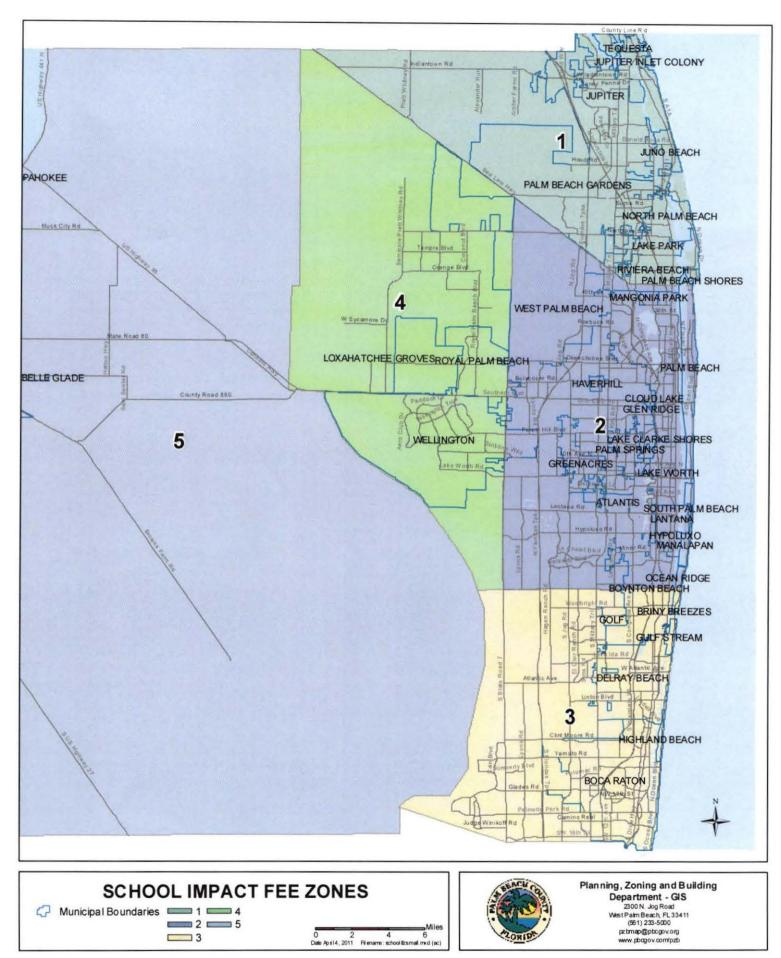
\$5,385,000 \$5,385,000

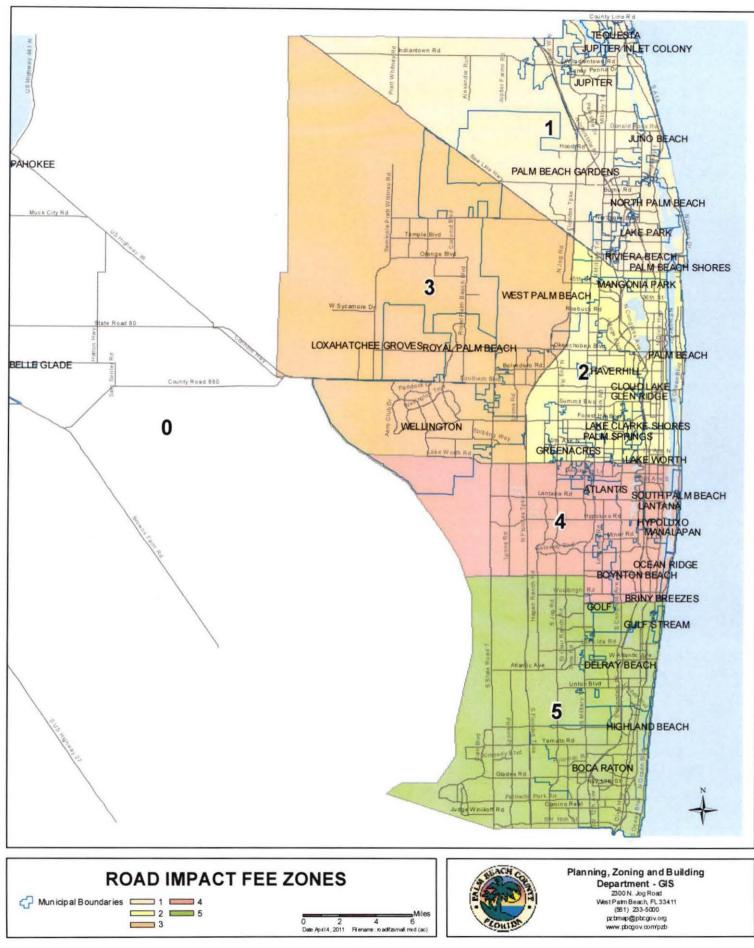
Project Name:

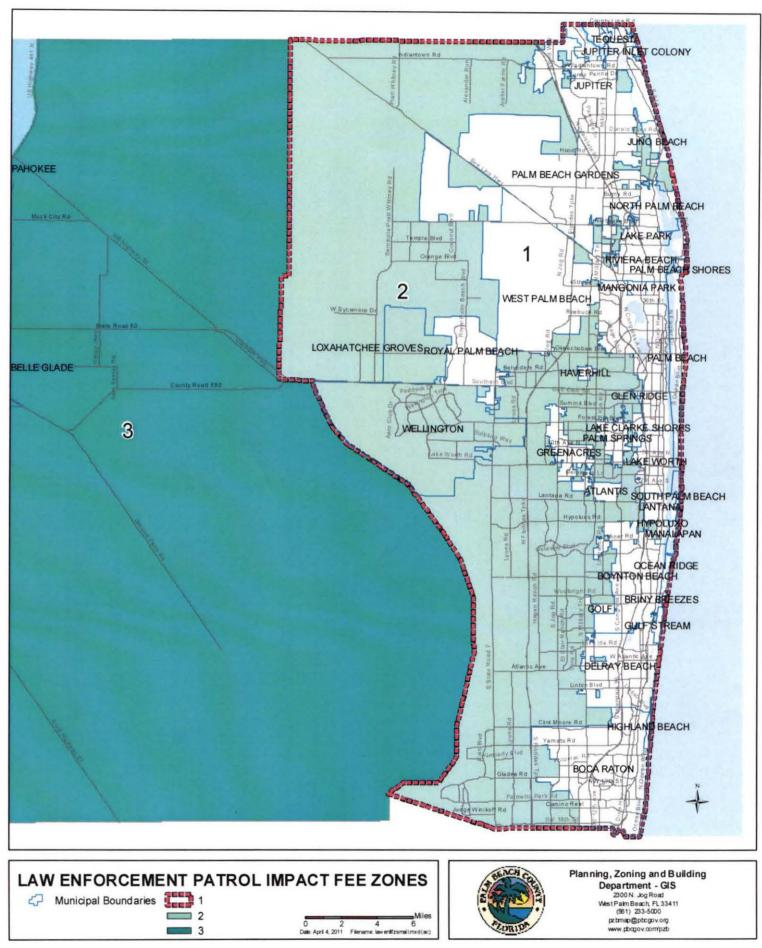
Seminole Ridge High School Grand Total 2014 Expenditures \$2,180,000 \$2,180,000

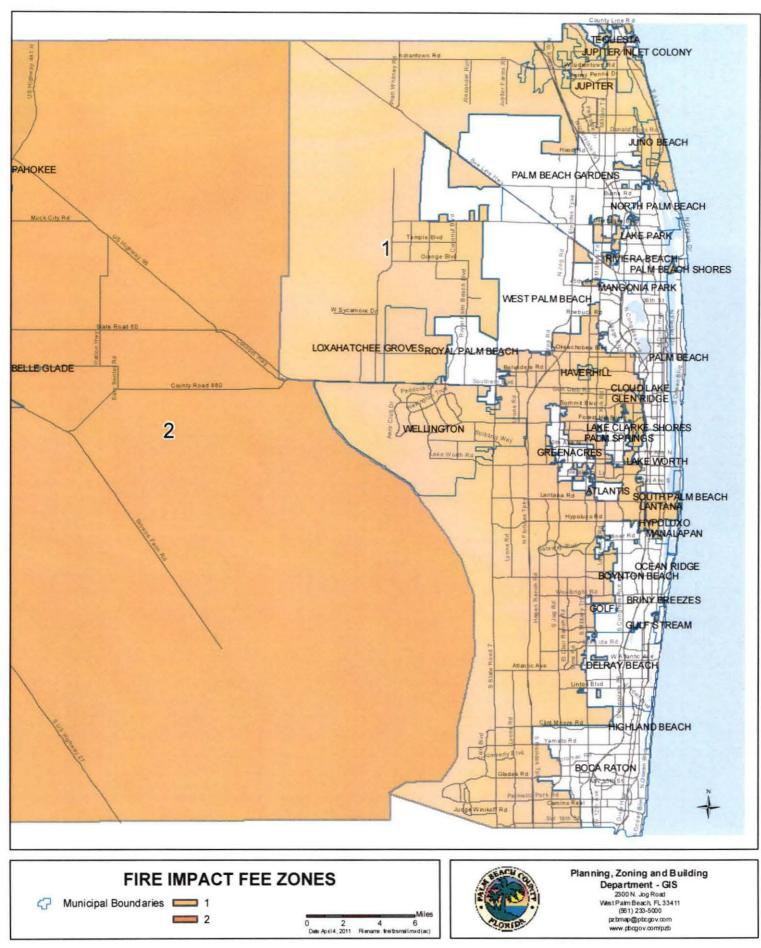
IMPACT FEE BENEFIT

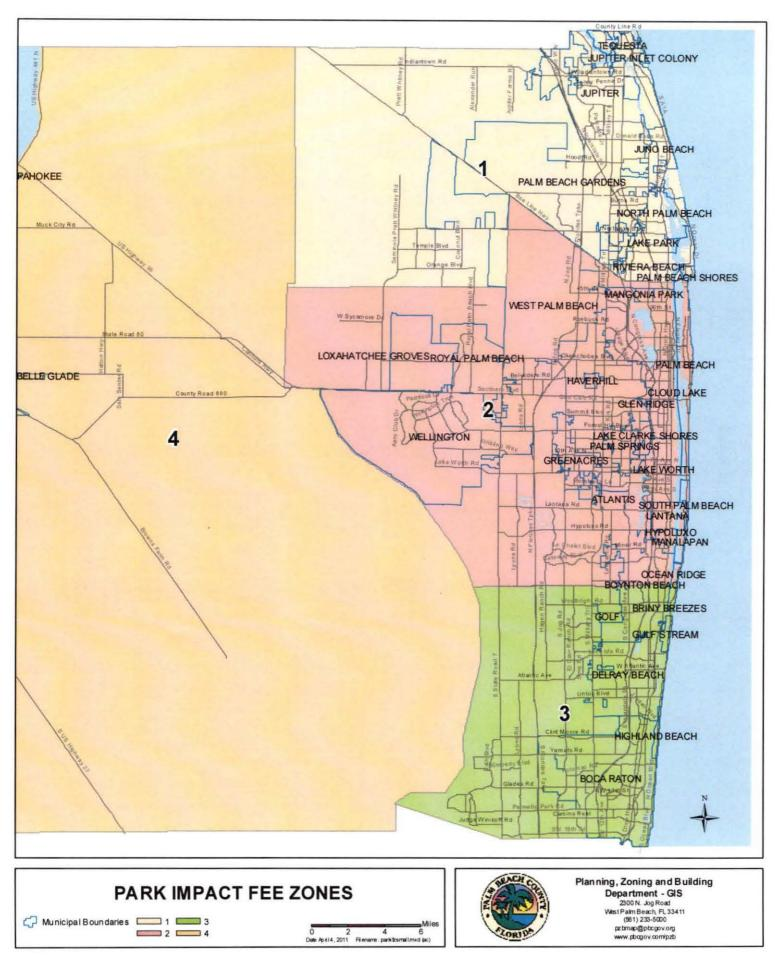
ZONE MAPS

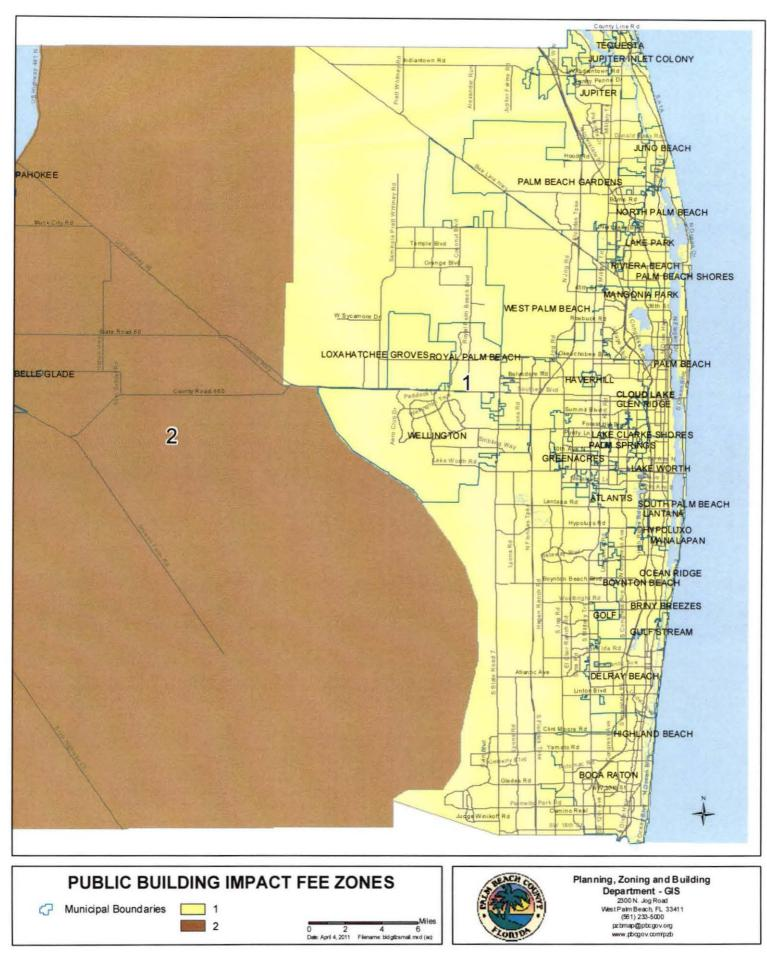


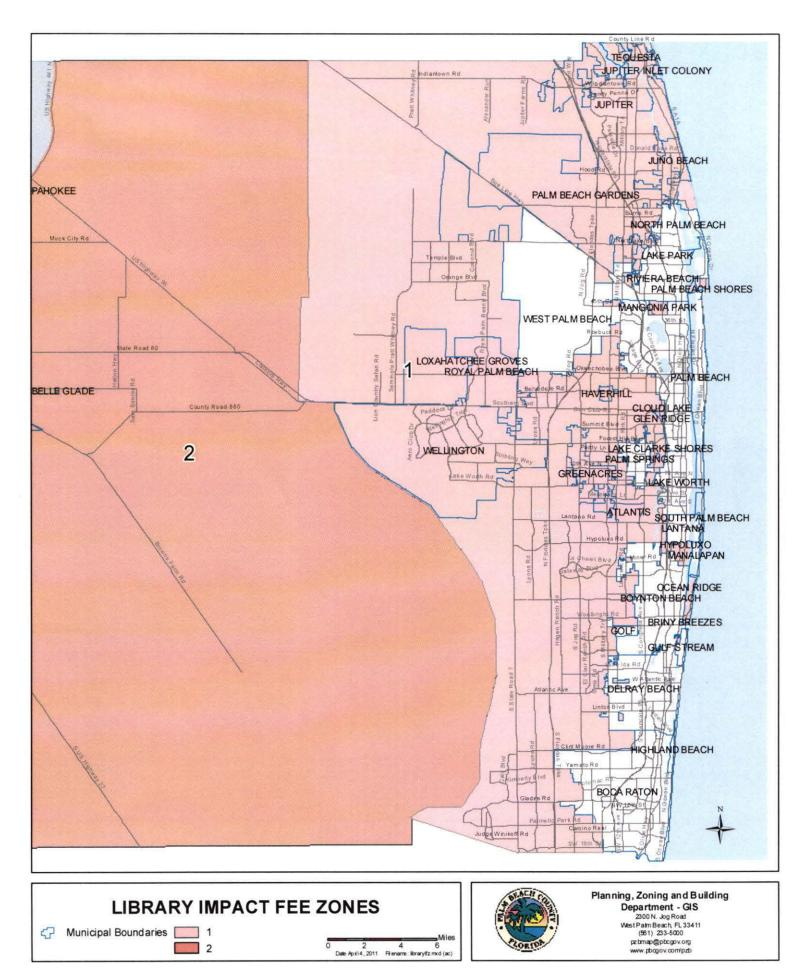












Page 71