

Board of County Commissioners Impact Fee Report For Fiscal Year 2013

INDEX

Page

1 Acknowledgments

Introduction

2 - Introductory Letter

Impact Fee Summary Highlights

- 3 Impact Fee Revenues & Expenditures for Fiscal Year 2013
- Summary of Impact Fee Revenues by Zone
- 5 Summary of Impact Fee Expenditures by Zone
- 6 Summary of Impact Fee Revenues by Municipality
- 7 Credit Summary Report

Impact Fee Historical Trends

- Summary of Impact Fee Revenues by Fiscal Year 2008-2013
- Summary of Impact Fee Expenditures by Fiscal Year 2008-2013

Impact Fee Revenue by Municipality

10-48 - Detail Impact Fee Revenues by Municipality

Impact Fee Expenditures by Benefit Zone

- 49-53 Impact Fee Expenditures for Roads
 54 Impact Fee Expenditures for Law Enforcement
 55 Impact Fee Expenditures for Fire Rescue
 56-58 Impact Fee Expenditures for Parks
 59 Impact Fee Expenditures for Public Buildings
 60 Impact Fee Expenditures for Libraries
- 61-64 Impact Fee Expenditures for Schools

Impact Fee Benefit Zone Maps

- 65 Impact Fee Benefit Zone Map for Schools
- 66 Impact Fee Benefit Zone Map for Roads
- 67 Impact Fee Benefit Zone Map for Law Enforcement
- 68 Impact Fee Benefit Zone Map for Fire Rescue
- 69 Impact Fee Benefit Zone Map for Parks
- 70 Impact Fee Benefit Zone Map for Public Buildings
- 71 Impact Fee Benefit Zone Map for Libraries

PALM BEACH COUNTY ACKNOWLEDGEMENTS

Special recognition should be given to the following individuals for their effort in coordinating and preparing the 2013 Impact Fee Report.

Office of Financial Management & Budget (in alphabetical order)

Liz Bloeser Michele A. Bonanni Richard lavarone Willie Swoope Director of OFMB Financial Analyst II Director of Financial Management Division Impact Fee Manager

Municipal Collecting Agents (in alphabetical order)

> **Boca Raton Boynton Beach Briny Breezes Delray Beach** Golf Greenacres Juno Beach Jupiter Mangonia Park North Palm Beach Palm Beach Gardens Palm Springs **Riviera Beach Royal Palm Beach** Tequesta Wellington

Special thanks to:

County Commissioners, County Administrator, Deputy County Administrator, and Assistant County Administrators for their continuous support of the Impact Fee Program.

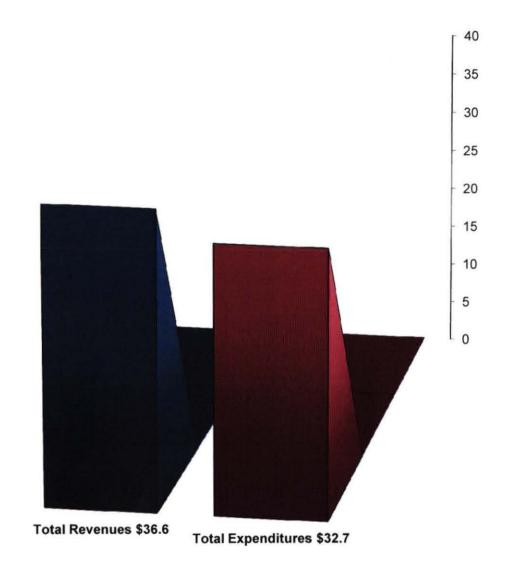
Palm Beach County's PZ&B Building and Accounting Staff for their efforts in collection and accounting of Impact Fees.

Palm Beach County's Information System Services & Finance Department for their continued support of the Impact Fee program.

IMPACT FEE

SUMMARY HIGHLIGHTS

Impact Fee Revenues & Expenditurers For Fiscal Year 2013



Millions

Board of County Commissioners Collection of Impact Fees By Zone

Descriptions	2013 Actual
School Program	
Impact Fee Zone 1	\$3,494,427
Impact Fee Zone 2	2,420,369
Impact Fee Zone 2 Impact Fee Zone 3	4,204,174
Impact Fee Zone 3	1,358,158
Impact Fee Zone 4	1,556,156
Road Program	
Impact Fees Zone 1	5,012,563
Impact Fees Zone 2	1,392,784
Impact Fees Zone 3	3,151,494
Impact Fees Zone 4	3,338,260
Impact Fees Zone 5	4,715,502
Law Enforcement Program	
Law Enforcement Impact Fees	268,069
	×
Fire Rescue Program	
Fire Rescue Impact Fees	1,558,268
Parks Program	
Impact Fees Z-1	1,133,696
Impact Fees Z-2	1,198,103
Impact Fees Z-3	1,944,565
Other Programs	200.020
Public Building Impact Fees	880,039
Library Impact Fees	493,965
Grand Total	\$36,564,436
Descriptions	2013 Actual
School	\$11,477,128
Road	17,610,603
Law Enforcement	268,069
Fire/Rescue	1,558,268
Parks	4,276,364
Public Building	880,039
Library	\$493,965
Grand Total	\$36,564,436

Board of County Commissioners Summary of Impact Fee Expenditures By Zone

D	2013
Descriptions	Expenditures
Roads I/F - Zone 1	\$5,513,403
Roads I/F - Zone 2	628,018
Roads I/F - Zone 3	9,984,167
Roads I/F - Zone 4	883,640
Roads I/F - Zone 5	1,730,151
Law Enforcement	0
Fire Rescue I/F	0
Parks I/F Zone 1	59,033
Parks I/F Zone 2	504,026
Parks I/F Zone 3	230,370
Public Building I/F	17,077
Library I/F	355,610
School I/F Zone 1	2,645,684
School I/F Zone 2	2,369,818
School I/F Zone 3	4,820,548
School I/F Zone 4	2,971,819
Grand Total	\$32,713,364
Summary of Impact Fees	2013 Actual

Summary of Impact Fees	2013 Actual	
School	\$12,807,869	
Roads	18,739,379	
Law	0	
Fire Rescue	0	
Parks	793,429	
Public Building	17,077	
Library	355,610	
Grand Total	\$32,713,364	

Board of County Commissioners Summary of Impact Fee Revenue By Municipality

.

Atlantis\$0Belle Glade0Boca Raton2,250,975Boynton Beach1,458,162Briny Breeze0Cloud Lake0Delray Beach1,245,706Glen Ridge1,291Golf0Greenacres99,703Gulfstream88,829Haverhill92,913Highland Beach8,475Hypoluxo2,416Juno Beach139,869Jupiter5,391,274Jupiter Inlet Colony2,235Lake Clarke Shores1,043Lake Park22,841Lake Worth951,088Lantana107,792Loxahatchee Groves28,061Manalapan16,916Manalapan61,918Ocean Ridge24,056Pahokee0Palm Beach3,463,762Palm Beach3,2,360O Palm Beach0O Palm Beach3,2,360Muriera Beach3,2,360O Palm Beach0O Palm Beach0O Palm Beach0O Couth Palm Beach0O Palm Beach0South Bay0South Palm Beach0South Palm Beach0<	Descriptions	2013 Actual
Belle Glade0Boca Raton2,250,975Boynton Beach1,458,162Briny Breeze0Cloud Lake0Delray Beach1,245,706Glen Ridge1,291Golf0Greenacres99,703Gulfstream88,829Haverhill92,913Highland Beach8,475Hypoluxo2,416Juno Beach139,869Jupiter5,391,274Jupiter Inlet Colony2,235Lake Clarke Shores1,043Lake Worth951,088Lantana107,792Loxahatchee Groves28,061Manalapan16,916Manalapan61,918Orean Ridge0Palm Beach3,2360Palm Beach3,463,762Palm Beach5,8995Royal Palm Beach0Palm Beach3,2360Palm Beach3,2676North Palm Beach0Orean Ridge0Palm Beach3,2360Palm Beach3,2676Riviera Beach58,995Royal Palm Beach0South Bay0South Bay0South Bay0Veeltall Beach2,069,899Weiltigton2,069,899Weiltigton2,069,891	Atlantis	\$0
Boca Raton2,250,975Boynton Beach1,458,162Briny Breeze0Cloud Lake0Delray Beach1,245,706Glen Ridge1,291Golf0Greenacres99,703Gulfstream88,829Haverhill92,913Highland Beach84,75Hypoluxo2,416Juno Beach139,869Jupiter5,391,274Jupiter Inlet Colony2,235Lake Carke Shores1,043Lake Vorth951,088Lantana107,792Loxahatchee Groves28,061Manalapan16,916Manalapan16,916Manalapan3,463,762Palm Beach3,23,300Palm Beach3,463,762Palm Beach3,23,307Riviera Beach5,8995Royal Palm Beach6,00Palm Beach5,8995Royal Palm Beach0O0South Bay0South Palm Beach0Vest Palm Beach0<		
Boynton Beach1,458,162Briny Breeze0Cloud Lake0Delray Beach1,245,706Glen Ridge1,291Golf0Greenacres99,703Gulfstream88,829Haverhill92,913Highland Beach8,475Hypoluxo2,416Juno Beach139,869Jupiter5,391,274Jupiter Inlet Colony2,235Lake Clarke Shores1,043Lake Park22,841Lake Worth951,088Lantana107,792Loxahatche Groves28,061Mangonia Park22,524North Palm Beach61,918Ocean Ridge0Palm Beach32,360Palm Beach34,457,762Orlann Beach32,360Palm Beach3,463,762Palm Beach5,8995Royal Palm Beach5,8995Royal Palm Beach0Orlann Springs392,076Riviera Beach5,8995Royal Palm Beach0Otherational South Bay0South Palm Beach0South Palm Beach0Vest Palm Beach16,032,669West Palm Beach2,069,889Neet Palm Beach2,069,889Riviera Beach2,069,889South Bay0South Bay0South Bay0South Bay0South Bay0South Bay0South Bay0South Bay <td></td> <td>2,250,975</td>		2,250,975
Briny Breeze0Cloud Lake0Delray Beach1,245,706Glen Ridge1,291Golf0Greenacres99,703Gulfstream88,829Haverhill92,913Highland Beach8,475Hypoluxo2,416Juno Beach139,869Jupiter5,391,274Jupiter Inlet Colony2,235Lake Clarke Shores1,043Lake Park22,841Lake Worth951,088Lantana107,792Loxahatchee Groves28,061Manalapan16,916Mangonia Park22,524Ocean Ridge0Palm Beach32,360Palm Beach3,463,762Palm Beach0Palm Beach3,953South Bay0South Bay0South Palm Beach0Tequesta4,744Unicorporated P.B.C.16,032,699West Palm Beach2,069,899West Palm Beach		
Cloud Lake0Delray Beach1,245,706Glen Ridge1,291Golf0Greenacres99,703Gulfstream88,829Haverhill92,913Highland Beach8,475Jupo Beach139,869Jupiter5,391,274Jupiter Inlet Colony2,235Lake Clarke Shores1,043Lake Park22,841Lake Worth951,088Lantana107,792Loxahatchee Groves28,061Manalapan16,916Mangenia Park22,524North Palm Beach61,918Ocean Ridge24,056Palm Beach32,360Palm Beach32,360Palm Beach32,360Palm Beach32,360Palm Beach32,360Palm Beach32,360Palm Beach32,360Palm Beach0Orgen Ridge0Orgen Ridge0Orgen Ridge0Orgen Ridge0Opalm Beach32,360Palm Beach32,360Palm Beach Gardens3,463,762Palm Beach0Orgen Ridge0Orgen Ridge0Orgen Ridge0Orgen Ridge0Orgen Ridge0Orgen Ridge0Orgen Ridge0Palm Beach0Palm Beach0Royal Palm Beach0South Bay0South Bay0South B	and the second se	
Delray Beach1,245,706Glen Ridge1,291Golf0Greenacres99,703Gulfstream88,829Haverhill92,913Highland Beach8,475Hypoluxo2,416Juno Beach139,869Jupiter5,391,274Jupiter Inlet Colony2,235Lake Clarke Shores1,043Lake Worth951,088Lantana107,792Loxahatchee Groves28,061Manalapan16,916Mangonia Park22,524North Palm Beach61,918Ocean Ridge0Palm Beach Gardens3,463,762Palm Beach0South Bay0 </td <td></td> <td></td>		
Glen Ridge1,291Golf0Greenacres99,703Gulfstream88,829Haverhill92,913Highland Beach8,475Hypoluxo2,416Juno Beach139,869Jupiter5,391,274Jupiter Inlet Colony2,235Lake Clarke Shores1,043Lake Park22,841Lake Worth9951,088Lantana107,792Loxahatchee Groves28,061Manalapan16,916Mangonia Park22,524North Palm Beach61,918Ocean Ridge24,056Pahokee0Palm Beach32,360Palm Beach32,360Palm Beach392,076Riviera Beach58,995Royal Palm Beach1,653,303South Bay0South Palm Beach0Yequesta4,744Unincorporated P.B.C.16,032,699Wellington2,069,899West Palm Beach2,069,899West Palm Beach2,069,899		1,245,706
Golf0Greenacres99,703Gulfstream88,829Haverhill92,913Highland Beach8,475Hypoluxo2,416Juno Beach139,869Jupiter5,391,274Jupiter Inlet Colony2,235Lake Clarke Shores1,043Lake Worth951,088Lantana107,792Loxahatchee Groves28,061Manalapan16,916Morgonia Park22,524North Palm Beach61,918Ocean Ridge24,056Palm Beach Gardens3,463,762Palm Beach Gardens3,463,762Palm Beach Gardens3,92,076Riviera Beach58,995Royal Palm Beach0O0South Bay0South Bay0South Palm Beach0Verluington2,069,899Weilington2,069,899Weil ralm Beach2,069,899Weit Palm Beach <t< td=""><td>a series and the second s</td><td></td></t<>	a series and the second s	
Gulfstream 88,829 Haverhill 92,913 Highland Beach 8,475 Hypoluxo 2,416 Juno Beach 139,869 Jupiter 5,391,274 Jupiter Inlet Colony 2,235 Lake Clarke Shores 1,043 Lake Park 22,841 Lake Worth 951,088 Lantana 107,792 Loxahatchee Groves 28,061 Manalapan 16,916 Mangonia Park 22,524 North Palm Beach 61,918 Ocean Ridge 24,056 Pahokee 0 Palm Beach 32,360 Palm Beach 32,360 Palm Beach 32,360 Palm Beach 392,076 Riviera Beach 58,995 Royal Palm Beach 0 Palm Beach 0 Palm Beach 0 Palm Beach 0 South Bay 0 South Bay 0 Voltington 2,069,		
Gulfstream 88,829 Haverhill 92,913 Highland Beach 8,475 Hypoluxo 2,416 Juno Beach 139,869 Jupiter 5,391,274 Jupiter Inlet Colony 2,235 Lake Clarke Shores 1,043 Lake Park 22,841 Lake Worth 951,088 Lantana 107,792 Loxahatchee Groves 28,061 Manalapan 16,916 Mangonia Park 22,524 North Palm Beach 61,918 Ocean Ridge 24,056 Pahokee 0 Palm Beach 32,360 Palm Beach 32,360 Palm Beach 32,360 Palm Beach 392,076 Riviera Beach 58,995 Royal Palm Beach 0 Palm Beach 0 Palm Beach 0 Palm Beach 0 South Bay 0 South Bay 0 Voltington 2,069,		99,703
Haverhill92,913Highland Beach8,475Hypoluxo2,416Juno Beach139,869Jupiter5,391,274Jupiter Inlet Colony2,235Lake Clarke Shores1,043Lake Park22,841Lake Worth951,088Lantana107,792Loxahatchee Groves28,061Manalapan16,916Mangonia Park22,524North Palm Beach61,918Ocean Ridge0Palm Beach Gardens3,463,762Palm Beach Shores0Palm Beach392,076Riviera Beach392,076Riviera Beach0South Bay0South Bay0South Palm Beach0Tequesta4,744Unincorporated P.B.C.16,032,699Wellington2,069,899West Palm Beach388,511		
Highland Beach8,475Hypoluxo2,416Juno Beach139,869Jupiter5,391,274Jupiter Inlet Colony2,235Lake Clarke Shores1,043Lake Park22,841Lake Worth951,088Lantana107,792Loxahatchee Groves28,061Mangonia Park22,524North Palm Beach61,918Ocean Ridge0Palm Beach32,360Palm Beach32,360Palm Beach Shores0O Palm Beach32,360Palm Beach32,360Palm Beach32,360O Palm Beach32,360O Palm Beach32,360O Can Ridge0O Can Ridge0 <th< td=""><td>Haverhill</td><td></td></th<>	Haverhill	
Hypoluxo2,416Juno Beach139,869Jupiter5,391,274Jupiter Inlet Colony2,235Lake Clarke Shores1,043Lake Park22,841Lake Worth951,088Lantana107,792Loxahatchee Groves28,061Mangonia Park22,524North Palm Beach61,918Ocean Ridge0Palm Beach32,360Palm Beach32,360Palm Beach Shores0Palm Beach58,995Royal Palm Beach58,995Royal Palm Beach0South Bay0South Bay0South Palm Beach0Verlusta4,744Unincorporated P.B.C.16,032,699Wellington2,069,899West Palm Beach20,69,899West Palm Beach20,69,899West Palm Beach20,69,899	Highland Beach	
Juno Beach139,869Jupiter5,391,274Jupiter Inlet Colony2,235Lake Clarke Shores1,043Lake Park22,841Lake Worth951,088Lantana107,792Loxahatchee Groves28,061Manalapan16,916Mangonia Park22,524North Palm Beach61,918Ocean Ridge0Palm Beach32,360Palm Beach32,360Palm Beach Shores0Palm Beach58,995Royal Palm Beach58,995Royal Palm Beach0South Bay0South Bay0South Bay0Wellington2,069,899West Palm Beach2,069,899West Palm Beach838,511		
Jupiter5,391,274Jupiter Inlet Colony2,235Lake Clarke Shores1,043Lake Park22,841Lake Worth951,088Lantana107,792Loxahatchee Groves28,061Manalapan16,916Mangonia Park22,524North Palm Beach61,918Ocean Ridge0Palm Beach32,360Palm Beach3,463,762Palm Beach Shores0Palm Springs392,076Riviera Beach58,995Royal Palm Beach0South Palm Beach0South Palm Beach0Vergesta4,744Unincorporated P.B.C.16,032,699West Palm Beach2,069,899West Palm Beach2,069,899		
Jupiter Inlet Colony2,235Lake Clarke Shores1,043Lake Park22,841Lake Worth951,088Lantana107,792Loxahatchee Groves28,061Manalapan16,916Mangonia Park22,524North Palm Beach61,918Ocean Ridge0Palm Beach32,360Palm Beach Gardens3,463,762Palm Beach Shores0Palm Springs392,076Riviera Beach58,995Royal Palm Beach0South Palm Beach0South Palm Beach0South Palm Beach0Wellington2,069,899West Palm Beach2,069,899		- man a second
Lake Clarke Shores1,043Lake Park22,841Lake Worth951,088Lantana107,792Loxahatchee Groves28,061Manalapan16,916Mangonia Park22,524North Palm Beach61,918Ocean Ridge0Palm Beach32,360Palm Beach32,360Palm Beach Gardens3,463,762Palm Beach Shores0Palm Springs392,076Riviera Beach58,995Royal Palm Beach0South Bay0South Palm Beach0Tequesta4,744Unincorporated P.B.C.16,032,699Wellington2,069,899West Palm Beach838,511		
Lake Park22,841Lake Worth951,088Lantana107,792Loxahatchee Groves28,061Manalapan16,916Mangonia Park22,524North Palm Beach61,918Ocean Ridge0Palm Beach32,360Palm Beach Gardens3,463,762Palm Beach Shores0Palm Springs392,076Riviera Beach58,995Royal Palm Beach0South Bay0South Palm Beach0Tequesta4,744Unincorporated P.B.C.16,032,699Wellington2,069,899West Palm Beach838,511		
Lake Worth951,088Lantana107,792Loxahatchee Groves28,061Manalapan16,916Mangonia Park22,524North Palm Beach61,918Ocean Ridge0Palm Beach32,360Palm Beach Gardens0Palm Beach Gardens0Palm Beach Shores0Palm Springs392,076Riviera Beach58,995Royal Palm Beach0South Bay0South Palm Beach0Tequesta4,744Unincorporated P.B.C.16,032,699Weilington2,069,899West Palm Beach338,511	Lake Park	
Loxahatchee Groves28,061Manalapan16,916Mangonia Park22,524North Palm Beach61,918Ocean Ridge0Palm Beach32,360Palm Beach32,360Palm Beach Gardens3,463,762Palm Beach Shores0Palm Springs392,076Riviera Beach58,995Royal Palm Beach0South Bay0South Palm Beach0Tequesta4,744Unincorporated P.B.C.16,032,699Wellington2,069,899West Palm Beach838,511	Lake Worth	
Loxahatchee Groves28,061Manalapan16,916Mangonia Park22,524North Palm Beach61,918Ocean Ridge0Palm Beach32,360Palm Beach32,360Palm Beach Gardens3,463,762Palm Beach Shores0Palm Springs392,076Riviera Beach58,995Royal Palm Beach0South Bay0South Palm Beach0Tequesta4,744Unincorporated P.B.C.16,032,699Wellington2,069,899West Palm Beach838,511	Lantana	
Manalapan16,916Mangonia Park22,524North Palm Beach61,918Ocean Ridge24,056Pahokee0Palm Beach32,360Palm Beach Gardens3,463,762Palm Beach Shores0Palm Springs392,076Riviera Beach58,995Royal Palm Beach0South Bay0South Palm Beach0Tequesta4,744Unincorporated P.B.C.16,032,699Weilington2,069,899West Palm Beach838,511		
Mangonia Park22,524North Palm Beach61,918Ocean Ridge24,056Pahokee0Palm Beach32,360Palm Beach Gardens3,463,762Palm Beach Shores0Palm Springs392,076Riviera Beach58,995Royal Palm Beach1,653,303South Bay0South Palm Beach0Tequesta4,744Unincorporated P.B.C.16,032,699Wellington2,069,899West Palm Beach838,511		
North Palm Beach61,918Ocean Ridge24,056Pahokee0Palm Beach32,360Palm Beach Gardens3,463,762Palm Beach Shores0Palm Springs392,076Riviera Beach58,995Royal Palm Beach1,653,303South Bay0South Palm Beach0Tequesta4,744Unincorporated P.B.C.16,032,699Wellington2,069,899West Palm Beach838,511		
Ocean Ridge24,056Pahokee0Palm Beach32,360Palm Beach Gardens3,463,762Palm Beach Shores0Palm Springs392,076Riviera Beach58,995Royal Palm Beach1,653,303South Bay0South Palm Beach0Tequesta4,744Unincorporated P.B.C.16,032,699Wellington2,069,899West Palm Beach838,511		
Pahokee0Palm Beach32,360Palm Beach Gardens3,463,762Palm Beach Shores0Palm Springs392,076Riviera Beach58,995Royal Palm Beach1,653,303South Bay0South Palm Beach0Tequesta4,744Unincorporated P.B.C.16,032,699Wellington2,069,899West Palm Beach838,511		
Palm Beach32,360Palm Beach Gardens3,463,762Palm Beach Shores0Palm Springs392,076Riviera Beach58,995Royal Palm Beach1,653,303South Bay0South Palm Beach0Tequesta4,744Unincorporated P.B.C.16,032,699Wellington2,069,899West Palm Beach838,511		
Palm Beach Gardens3,463,762Palm Beach Shores0Palm Springs392,076Riviera Beach58,995Royal Palm Beach1,653,303South Bay0South Palm Beach0Tequesta4,744Unincorporated P.B.C.16,032,699Wellington2,069,899West Palm Beach838,511		32,360
Palm Beach Shores0Palm Springs392,076Riviera Beach58,995Royal Palm Beach1,653,303South Bay0South Palm Beach0Tequesta4,744Unincorporated P.B.C.16,032,699Wellington2,069,899West Palm Beach838,511		
Palm Springs392,076Riviera Beach58,995Royal Palm Beach1,653,303South Bay0South Palm Beach0Tequesta4,744Unincorporated P.B.C.16,032,699Wellington2,069,899West Palm Beach838,511		
Riviera Beach58,995Royal Palm Beach1,653,303South Bay0South Palm Beach0Tequesta4,744Unincorporated P.B.C.16,032,699Wellington2,069,899West Palm Beach838,511		
Royal Palm Beach1,653,303South Bay0South Palm Beach0Tequesta4,744Unincorporated P.B.C.16,032,699Wellington2,069,899West Palm Beach838,511		
South Bay0South Palm Beach0Tequesta4,744Unincorporated P.B.C.16,032,699Wellington2,069,899West Palm Beach838,511	Roval Palm Beach	
South Palm Beach0Tequesta4,744Unincorporated P.B.C.16,032,699Wellington2,069,899West Palm Beach838,511	•	
Unincorporated P.B.C. 16,032,699 Wellington 2,069,899 West Palm Beach 838,511		0
Unincorporated P.B.C. 16,032,699 Wellington 2,069,899 West Palm Beach 838,511	Tequesta	4,744
Wellington 2,069,899 West Palm Beach 838,511		
West Palm Beach 838,511	-	
	Grand Total	

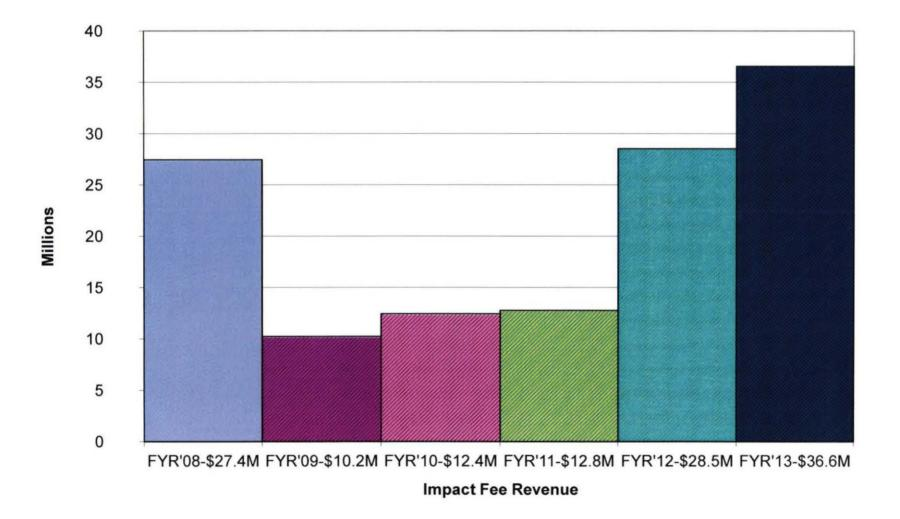
Palm Beach County
Credit Summary Report
Fiscal Year 2013

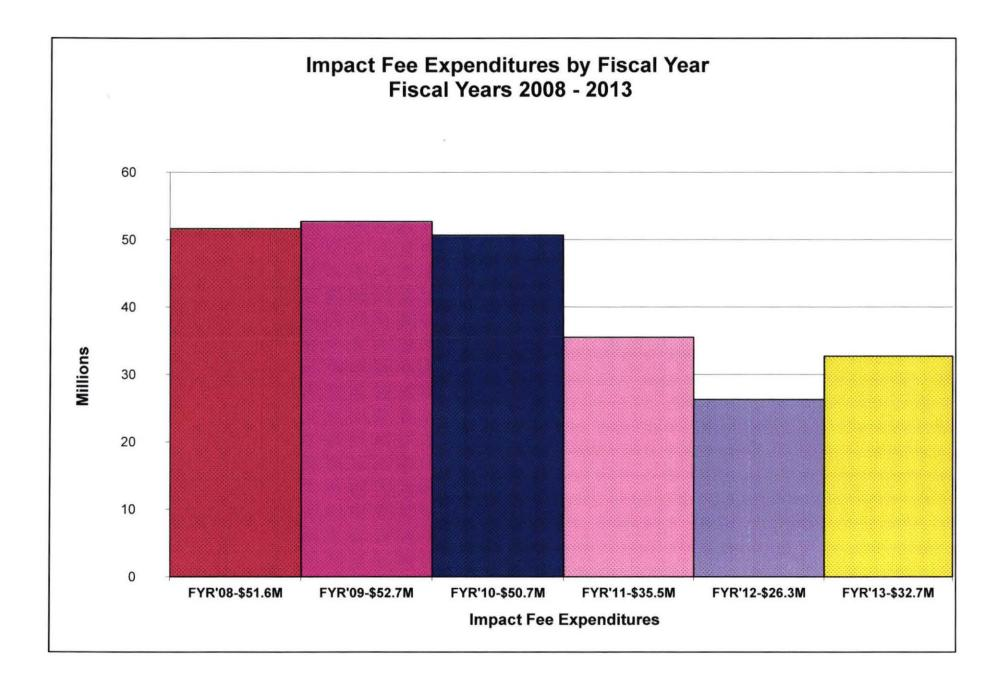
Impact Fee Components	< Monthly Credit	->	< Total	Credit>	Available Credit Balances as of
September-13	Allowed	Used	Authorized	Used	September 30, 2013
Fire Rescue	\$0.00	\$0.00	\$19,956.54	\$19,956.54	\$0.00
Parks	\$0.00	\$0.00	\$4,296,045.40	\$2,696,229.25	\$1,599,816.15
Schools	\$0.00	\$0.00	\$9,191,723.15	\$7,803,477.71	\$1,388,245.44
Roads	\$550,394.82	\$100,047.37	\$132,150,815.14	\$95,790,841.09	\$36,359,974.05
Libraries	\$0.00	\$0.00	\$8,213.94	\$8,213.94	\$0.00
Public Buildings	\$0.00	\$0.00	\$11,179.82	\$7,557.02	\$3,622.80
Law - Patrol	\$0.00	\$0.00	\$4,079.14	\$4,079.14	\$0.00
Law - County	\$0.00	\$0.00	\$411.50	\$8.04	\$403.46
Total	\$550,394.82	\$100,047.37	\$145,682,424.63	\$106,330,362.73	\$39,352,061.90

IMPACT FEE

HISTORICAL TRENDS

Impact Fee Revenue by Fiscal Year Fiscal Years 2008 - 2013





IMPACT FEE REVENUE

BY MUNICIPALITY

Board of County Commissioners Detail Impact Fee Revenue City of Atlantis

Descriptions	2013 Actual
School I/F Zone 2	\$0
Roads I/F Zone 4	0
Parks I/F Zone 2	0
Public Building I/F	0
Library I/F Grand Total	0

Summary of Impact Fees	2013 Actual
School	\$0
Roads	0
Parks	0
Public Building	0
Library	0
Grand Total	\$0

Board of County Commissioners Detail Impact Fee Revenue City of Belle Glade

2013 Actual	
\$0	
<u> </u>	

Summary of Impact Fees	2013 Actual
Public Building	\$0
Library	0
Grand Total	\$0

Board of County Commissioners Detail Impact Fee Revenue City of Boca Raton

Descriptions	2013 Actual	
School I/F Zone 3	\$996,704	
Roads I/F Zone 5	874,542	
Parks I/F Zone 3	297,023	
Public Building I/F Grand Total	82,706 \$2,250,975	

Summary of Impact Fees	2013 Actual
School	\$996,704
Roads	874,542
Parks	297,023
Public Building	82,706
Grand Total	\$2,250,975

Board of County Commissioners Detail Impact Fee Revenue City of Boynton Beach

Descriptions	2013 Actual
School I/F Zone 2	\$6,902
School I/F Zone 3	386,531
Roads I/F Zone 4	595,353
Roads I/F Zone 5	317,185
Parks I/F Zone 2	210
Parks I/F Zone 3	125,670
Public Building I/F	26,311
Grand Total	\$1,458,162

Summary of Impact Fees	2013 Actual
School	\$393,433
Roads	912,538
Parks	125,880
Public Building	26,311
Grand Total	\$1,458,162

Board of County Commissioners Detail Impact Fee Revenue Town of Briny Breeze

Descriptions	2013 Actual
School I/F Zone 3	\$0
Roads I/F Zone 4	0
Parks I/F Zone 3	0
Public Building I/F	0
Grand Total	<u> </u>

Summary of Impact Fees	2013 Actual
School	\$0
Roads	0
Parks	0
Public Building	0
Grand Total	\$0

Board of County Commissioners Detail Impact Fee Revenue Town of Cloud Lake

Descriptions	2013 Actual
School I/F Zone 2	\$0
Roads I/F Zone 2	0
Law Enforcement I/F	0
Fire Rescue I/F	0
Parks I/F Zone 2	0
Public Building I/F	0
Library I/F Grand Total	<u> </u>

Summary of Impact Fees	2013 Actual
School	\$0
Roads	0
Law	0
Fire Rescue	0
Parks	0
Public Building	0
Library	0
Grand Total	\$0

Board of County Commissioners Detail Impact Fee Revenue City of Delray Beach

Descriptions	2013 Actual
School I/F Zone 3	\$426,232
Roads I/F Zone 5	710,336
Parks I/F Zone 3	85,642
Public Building I/F Grand Total	23,496 \$1,245,706

Summary of Impact Fees	2013 Actual
School	\$426,232
Roads	710,336
Parks	85,642
Public Building	23,496
Grand Total	\$1,245,706

Board of County Commissioners Detail Impact Fee Revenue Town of Glen Ridge

Descriptions	2013 Actual
School I/F Zone 2	\$1,067
Roads I/F Zone 2	0
Law Enforcement I/F	0
Fire Rescue I/F	0
Parks I/F Zone 2	187
Public Building I/F	18
Library I/F Grand Total	<u> </u>

Summary of Impact Fees	2013 Actual
School	\$1,067
Roads	0
Law	0
Fire Rescue	0
Parks	187
Public Building	18
Library	19
Grand Total	\$1,291

Board of County Commissioners Detail Impact Fee Revenue Village of Golf

Descriptions	2013 Actual
School I/F Zone 3	\$0
Roads I/F Zone 5	0
Law Enforcement I/F	0
Parks I/F Zone 3	0
Public Building I/F Grand Total	0 S0

Summary of Impact Fees	2013 Actual
School	\$0
Roads	0
Law	0
Parks	0
Public Building	0
Grand Total	\$0

Board of County Commissioners Detail Impact Fee Revenue City of Greenacres

2013 Actual
\$20,045
69,068 0
7,445
2,193
<u> </u>

Summary of Impact Fees	2013 Actual
School	\$20,045
Roads	69,068
Parks	7,445
Public Building	2,193
Library	952
Grand Total	\$99,703

Board of County Commissioners Detail Impact Fees Revenue Town of Gulfstream

Descriptions	2013 Actual
School I/F Zone 3	\$28,160
Road I/F Zone 5	50,222
Parks I/F Zone 3	9,189
Public Buildings Grand Total	1,258 \$88,829

Summary of Impact Fees	2013 Actual
School	\$28,160
Roads	50,222
Parks	9,189
Public Buildings	1,258
Grand Total	\$88,829

Board of County Commissioners Detail Impact Fee Revenue Town of Haverhill

Descriptions	2013 Actual
School I/F Zone 2	\$29,498
Roads I/F Zone 2	43,083
Law Enforcement I/F	1,434
Fire Rescue I/F	4,084
Parks I/F Zone 2	12,170
Public Building I/F	1,265
Library I/F	1,379
Grand Total	\$92,913

÷

Summary of Impact Fees	2013 Actual
School	\$29,498
Roads	43,083
Law	1,434
Fire Rescue	4,084
Parks	12,170
Public Building	1,265
Library	1,379
Grand Total	\$92,913

Board of County Commissioners Detail Impact Fee Revenue Town of Highland Beach

Descriptions	2013 Actual
School I/F Zone 3	\$1,715
Roads I/F Zone 5	5,822
Parks I/F Zone 3	725
Public Building I/F Grand Total	213 \$8,475

Summary of Impact Fees	2013 Actual
School	\$1,715
Roads	5,822
Parks	725
Public Building	213
Grand Total	\$8,475

Board of County Commissioners Detail Impact Fee Revenue Town of Hypoluxo

Descriptions	2013 Actual
School I/F Zone 2	\$1,996
Roads I/F Zone 4	0
Parks I/F Zone 2	350
Public Building I/F	33
Library I/F	37
Grand Total	\$2,416

Summary of Impact Fees	2013 Actual
School	\$1,996
Roads	0
Parks	350
Public Building	33
Library	37
Grand Total	\$2,416

Board of County Commissioners Detail Impact Fee Revenue Town of Juno Beach

.

Descriptions	2013 Actual
School I/F Zone 1	\$49,582
Roads I/F Zone 1	61,947
Fire Rescue I/F	4,533
Parks I/F Zone 1	17,580
Public Building I/F	3,695
Library I/F Grand Total	2,532 \$139,869

Summary of Impact Fees	2013 Actual
School	\$49,582
Roads	61,947
Fire Rescue	4,533
Parks	17,580
Public Building	3,695
Library	2,532
Grand Total	\$139,869

Board of County Commissioners Detail Impact Fee Revenue Town of Jupiter

Descriptions	2013 Actual
School I/F Zone 1	\$1,784,506
Roads I/F Zone 1	2,254,329
Fire Rescue I/F	602,037
Parks I/F Zone 1	442,197
Public Building I/F	201,286
Library I/F Grand Total	106,919 \$5,391,274

Summary of Impact fees	2013 Actual
School	\$1,784,506
Roads	2,254,329
Fire Rescue	602,037
Parks	442,197
Public Building	201,286
Library	106,919
Grand Total	\$5,391,274

Board of County Commissioners Detail Impact Fee Revenue Town of Jupiter Inlet Colony

Descriptions	2013 Actual
School I/F Zone 1	\$1,898
Parks I/F Zone 1	270
Public Building I/F	32
Library I/F Grand Total	35 \$2,235

Summary of Impact Fees	2013 Actual
School	\$1,898
Parks	270
Public Building	32
Library	35
Grand Total	\$2,235

Board of County Commissioners Detail Impact Fee Revenue Town of Lake Clarke Shores

Descriptions	2013 Actual
School I/F Zone 2	\$831
Roads I/F Zone 2	0
Fire Rescue I/F	0
Parks I/F Zone 2	146
Public Building I/F	32
Library I/F	34
Grand Total	\$1,043

Summary of Impact Fees	2013 Actual
School	\$831
Roads	\$0
Fire Rescue	0
Parks	146
Public Building	32
Library	34
Grand Total	\$1,043

Board of County Commissioners Detail Impact Fee Revenue Town of Lake Park

Descriptions	2013 Actual
School I/F Zone 1	\$1,193
Roads IF Zone 1	20,778
Parks I/F Zone 1	263
Public Building I/F	607
Grand Total	\$22,841

Summary of Impact Fees	2013 Actual
School	\$1,193
Roads	20,778
Parks	263
Public Building	607
Grand Total	\$22,841

Board of County Commissioners Detail Impact Fee Revenue City of Lake Worth

Descriptions	2013 Actual
School I/F Zone 2	\$260,970
Roads I/F Zone 2	418,138
Roads I/F Zone 4	180,561
Parks I/F Zone 2	56,386
Fire Rescue	13,884
Public Building I/F	21,149
Grand Total	\$951,088

Summary of Impact Fees	2013 Actual
School	\$260,970
Roads	598,699
Parks	56,386
Fire Rescue	7,865
Public Building	21,149
Grand Total	\$951,088

Board of County Commissioners Detail Impact Fee Revenue Town of Lantana

Descriptions	2013 Actual
School I/F Zone 2	\$930
Roads I/F Zone 4	84,319
Fire Rescue I/F	2,019
Parks I/F Zone 2	17,562
Public Building I/F Grand Total	2,962 \$107,792

Summary of Impact Fees	2013 Actual
School	\$930
Roads	84,319
Fire Rescue	2,019
Parks	17,562
Public Building	2,962
Grand Total	\$107,792

Board of County Commissioners Detail Impact Fee Revenue Town of Loxahatchee Groves

Descriptions	2013 Actual
School I/F Zone 4	\$7,242
Roads I/F Zone 3	15,137
Parks I/F Zone 2	3,362
Fire Rescue	1,021
Library	442
Law Enforcement	452
Public Building I/F	405
Grand Total	\$28,061

Summary of Impact Fees	2013 Actual
School	\$7,242
Roads	15,137
Parks	3,362
Fire Rescue	1,021
Library	442
Law Enforcement	452
Public Building	405
Grand Total	\$28,061

Board of County Commissioners Detail Impact Fee Revenue Town of Manalapan

Descriptions	2013 Actual
School I/F Zone 2	\$3,431
Roads I/F Zone 4	11,644
Parks I/F Zone 2	1,450
Public Building I/F Grand Total	391 \$16,916

Summary of Impact Fees	2013 Actual
School	\$3,431
Roads	11,644
Parks	1,450
Public Building	391
Grand Total	\$16,916

Board of County Commissioners Detail Impact Fee Revenue Town of Mangonia Park

Descriptions	2013 Actual
School I/F Zone 2	\$0
Roads I/F Zone 2	21,921
Parks I/F Zone 2	0
Public Building I/F	603
Library I/F	0
Grand Total	\$22,524

Summary of Impact Fees	2013 Actual
School	\$0
Roads	21,921
Parks	0
Public Building	603
Library	0
Grand Total	\$22,524

Board of County Commissioners Detail Impact Fee Revenue Village of North Palm Beach

Descriptions	2013 Actual
School I/F Zone 1	\$36,348
Roads I/F Zone 1	18,630
Parks I/F Zone 1	5,982
Public Building I/F Grand Total	958 \$61,918

Summary of Impact Fees	2013 Actual
School	\$36,348
Roads	18,630
Parks	5,982
Public Building	958
Grand Total	\$61,918

Board of County Commissioners Detail Impact Fee Revenue Town of Ocean Ridge

Descriptions	2013 Actual
School I/F Zone 2	\$918
School I/F Zone 3	9,738
Roads I/F Zone 4	9,315
Parks I/F Zone 2	161
Parks I/F Zone 3	3,186
Public Building I/F	353
Library I/F	385
Grand Total	\$24,056

Summary of Impact Fees	2013 Actual
School	\$10,656
Roads	9,315
Parks	3,347
Public Building	353
Library	385
Grand Total	\$24,056

Board of County Commissioners Detail Impact Fee Revenue City of Pahokee

Descriptions	2013 Actual
Public Building I/F	\$0
Library I/F	0
Grand Total	\$0

Summary of Impact Fees	2013 Actual
Public Building	\$0
Library	0
Grand Total	\$0

Board of County Commissioners Detail Impact Fee Revenue Town of Palm Beach

Descriptions	2013 Actual
School I/F Zone 2	\$16,462
Roads I/F Zone 1	8,151
Roads I/F Zone 2	4,658
Roads I/F Zone 4	0
Parks I/F Zone 2	2,343
Public Building I/F	746
Grand Total	\$32,360

Summary of Impact Fees	2013 Actual
School	\$16,462
Roads	12,809
Parks	2,343
Public Building	746
Grand Total	\$32,360

Board of County Commissioners Detail Impact Fee Revenue City of Palm Beach Gardens

Descriptions	2013 Actual
School I/F Zone 1	\$1,237,344
Roads I/F Zone 1 Roads I/F Zone 3	1,700,462 0
Parks I/F Zone 1	388,139
Public Building I/F	72,551
Library I/F Grand Total	65,266 \$3,463,762

Summary of Impact Fees	2013 Actual
School	\$1,237,344
Roads	1,700,462
Parks	388,139
Public Building	72,551
Library	65,266
Grand Total	\$3,463,762

Board of County Commissioners Detail Impact Fee Revenue Town of Palm Beach Shores

Descriptions	2013 Actual
School I/F Zone 1	\$0
Roads I/F Zone 1	0
Parks I/F Zone 1	0
Public Building I/F	0
Library I/F Grand Total	0 \$0

Summary of Impact Fees	2013 Actual
School	\$0
Roads	0
Parks	0
Public Building	0
Library	0
Grand Total	\$0

Board of County Commissioners Detail Impact Fee Revenue Village of Palm Springs

Descriptions	2013 Actual
School I/F Zone 2	\$95,607
Roads I/F Zone 2	232,357
Parks I/F Zone 2	39,870
Public Building	7,068
Fire Rescue	17,174
Grand Total	\$392,076

Summary of Impact Fees	2013 Actual
School	95,607
Roads	232,357
Parks	39,870
Public Building	7,068
Fire Rescue	17,174
Grand Total	\$392,076

Board of County Commissioners Detail Impact Fee Revenue City of Riviera Beach

Descriptions	2013 Actual
School I/F Zone 1	\$6,043
School I/F Zone 2	0
Roads I/F Zone 1	32,925
Roads I/F Zone 2	0
Parks I/F Zone 1	15,224
Parks I/F Zone 2	0
Public Building I/F	4,803
Grand Total	\$58,995

Summary of Impact Fees	2013 Actual
School	\$6,043
Roads	32,925
Parks	15,224
Public Building	4,803
Grand Total	\$58,995

Board of County Commissioners Detail Impact Fee Revenue Village of Royal Palm Beach

Descriptions	2013 Actual
School I/F Zone 4	360,408
Roads I/F Zone 3	1,138,202
Parks I/F Zone 2	97,821
Public Building I/F	39,867
Library I/F Grand Total	17,005 \$1,653,303

Summary of Impact Fees	2013 Actual
School	\$360,408
Roads	1,138,202
Parks	97,821
Public Building	39,867
Library	17,005
Grand Total	\$1,653,303

Board of County Commissioners Detail Impact Fee Revenue City of South Bay

Descriptions	2013 Actual
Public Building I/F	\$0
Library I/F	0
Grand Total	\$0

Summary of Impact Fees	2013 Actual
Public Building	\$0
Library	0
Grand Total	\$0

Board of County Commissioners Detail Impact Fee Revenue Town of South Palm Beach

Descriptions	2013 Actual
School I/F Zone 2	\$0
Roads I/F Zone 2	0
Roads I/F Zone 4	0
Fire Rescue	0
Parks I/F Zone 2	0
Public Building I/F	0
Grand Total	\$0

Summary of Impact Fees	2013 Actual
School	\$0
Roads	0
Fire Rescue	0
Parks	0
Public Building	0
Grand Total	\$0

Board of County Commissioners Detail Impact Fee Revenue Village of Tequesta

Descriptions	2013 Actual
School I/F Zone 1	\$3,560
Roads I/F Zone 1	102
Parks I/F Zone 1	333
Public Building I/F	684
Library I/F	65
Grand Total	\$4,744

Summary of Impact Fees	2013 Actual
School	\$3,560
Roads	102
Parks	333
Public Building	684
Library	65
Grand Total	\$4,744

Board of County Commissioners Detail Impact Fee Revenues Unincorporated Palm Beach County

Impact Fee Zones	2013 Actuals
School I/F Zone 1	\$370,523
School I/F Zone 2	1,834,457
School I/F Zone 3	2,355,094
School I/F Zone 4	329,564
Roads I/F Zone 1	915,238
Roads I/F Zone 2	167,675
Roads I/F Zone 3	850,010
Roads I/F Zone 4	2,457,068
Roads I/F Zone 5	2,757,395
Law Enforcement I/F Zone 2	224,956
Fire Rescue I/F	809,333
Parks I/F Zone 1	256,801
Parks I/F Zone 2	708,338
Parks I/F Zone 3	1,412,909
Public Building I/F	313,258
Library I/F	270,080
Grand Total	\$16,032,699

Summary of Unincorporated P.B. County	2013 Actual
School	\$4,889,638
Roads	7,147,386
Law	224,956
Fire Rescue	809,333
Parks	2,378,048
Public Building	313,258
Library	270,080
Grand Total	\$16,032,699

Board of County Commissioners Detail Impact Fee Revenue Village of Wellington

Descriptions	2013 Actual
School I/F Zone 4	\$627,554
Roads I/F Zone 3 Roads I/F Zone 4	1,056,855 0
Law Enforcement I/F	33,946
Fire Rescue	104,114
Parks I/F Zone 2	173,465
Public Building I/F	45,148
Library I/F Grand Total	28,817 \$2,069,899

Summary of Impact Fees	2013 Actual
School	\$627,554
Roads	1,056,855
Law	33,946
Fire Rescue	104,114
Parks	173,465
Public Building	45,148
Library	28,817
Grand Total	\$2,069,899

Board of County Commissioners Detail Impact Fee Revenue City of West Palm Beach

Descriptions	2013 Actual
School I/F Zone 2	\$160,070
School I/F Zone 4	24,003
Roads I/F Zone 2	435,885
Roads I/F Zone 3	91,290
Parks I/F Zone 1	6,162
Parks I/F Zone 2	95,154
Public Building I/F	25,947
Grand Total	\$838,511
Summary of Impact Fees	2013 Actual
School	\$184,073
Roads	527,175

n I	
Roads	527,175
Parks	101,316
Public Building	25,947
Grand Total	\$838,511

IMPACT FEE EXPENDITURES

BY BENEFIT ZONE

Project Name:	2013 Expenditures
Northlake Blvd & Military Tr Intersection	\$27,325
PGA Blvd & Military Trail Intersection	28,536
Old Dixie Hwy/Park Ave-Northlake	98,939
Congress Ave/Northlake To Alt.A1A	8,458
Garden Road Culvert	14,949
Jog Rd/Hood Rd to Donald Ross	14,173
Australian Ave W 10th to N of W 13th RB	19,192
Silver Bch Rd/E of Con-Old Dix	91,405
Toney Penna Dr & Old Dixie Hwy	103,828
Central Blvd/Indiantown Rd to Longshore	2,070,989
Blue Heron & Congress Intersect - FDOT	585,555
RCA Blvd & SR811(Alt A1A) Intersection	41,578
Park Ave West & Congress Ave Intersection	13,391
Jog Rd/Florida's Turnpike to Northlake Blvd	2,352,194
Hood Rd/E of Turnpike to W.Central Blvd	7,743
Blue Heron & Australian Intersection	1,254
Ellison Wilson Rd From S of Juno Isles	1,282
Central Blvd At Hood Rd	14,228
Blue Heron & Congress Intersection Imp	18,384
Grand Total	\$5,513,403

Project Name:	2013 Expenditures
Belvedere Rd/E of Jog to Military	\$184,615
Lake Worth Rd & Jog Rd Intersection	10,930
45th St & Congress Ave Intersection	19,759
Australian Ave/Okeechobee Blvd Ramp	13,700
Haverhill Rd - 45th St./Beeline Hwy.	1,438
Roebuck Rd & Haverhill Rd Intersection	59,085
Community Dr/Military To Village Blvd.	41,910
Military Tr & Forest Hill Blvd Intersection	386
10th Ave N & Military Trail Intersection	46,704
45th/Jog Rd to Haverhill	84,607
10th Ave N & Boutwell Rd Intersection	27,026
Haverhill Rd & Dyer Blvd	83,372
Australian Ave/Banyan Ave to 45th St	24,678
Lyons Rd/S of LWDD L-11 Canal to N of LWDD	6,599
Roebuck Rd/Jog Rd To Haverhill Rd	4,972
Haverhill Rd/N. Of Caribbean Blvd to Bee Line	4,602
Purdy Lane/Forest Hill Elem to E of Major Dr	4,402
Congress Ave & Palm Beach Lakes Blvd	7,564
Lake Worth Rd @ PBSC Entrance Intersection	1,669
Grand Total	\$628,018

Project Name:	2013 Expenditures
Northlake BL/Sem Pratt-Coconut	\$5,687
Jog Rd & Okeechobee Blvd-Right Turn Lane	72,815
Southern Blvd & Lyons Rd-Sansburys Way	206
Jog Rd/S. Of 45th St To N Of 45th St	14,715
Seminole Pratt - Northlake/Beeline	75,660
Persimmon-E End Connect/Okeechobee	15,017
Jog Rd - Roebuck Rd/45th St	219
Seminole Pratt-Okeechobee/Sycamore	2,677,055
Seminole PW - SR 80/Okeechobee	74,443
Seminole PW - Sycamore/Orange	2,137,411
Acreage Access Road - Persimmon Blvd to 6	2,553,512
Seminole PW - Orange/Northlake	19,531
Seminole Pratt/Sycamore Dr. to N of Sycamore	39,799
SR 7/S of LW Rd - No of Southern	2,298,097
Grand Total	\$9,984,167

	2013
Project Name:	Expenditures
Congress/Lantana To Melaleuca	\$53,420
Haverhill Rd/S Of LWDD-14 Canal To Lake Wo	144,142
Lawrence Rd 300' to 200'N of L-17 Canal	22,983
Congress - Hypoluxo - Lantana	87,375
Hypoluxo Rd/High Ridge To Seacrest Blvd	270,765
Hypoluxo Rd/Jog Rd to Military	142
Lyons Road/Lantana Road To Lake Worth Rd	293,562
Haverhill Rd/Lantana Rd To L-14 Canal	11,251
Grand Total	\$883,640

....

Project Name:	2013 Expenditures
Lyons Rd and Kimberly Blvd Intersection	\$79,985
Clint Moore Rd/Jog Rd To Military Trail	77
Lyons Rd/W Atlantic to S of Boynton	1,569,585
Lyons Rd - Glades Rd/Yamato Rd	5,216
Glades Rd & Florida Turnpike	19,137
Linton Blvd & Military Trail Intersection	6,765
Flavor Pict Rd/SR 7 to Lyons Rd	2,040
Lyons Rd/Clint Moore Rd To Atlantic Ave	3,122
Lyons Rd/Hillsboro Canal To SW 18th St	37,265
S.W. 3rd St From SR 7 To E of SR7	2,754
Sandalfoot Blvd From SR7 To E of SR7	3,091
Atlantic Ave From SR7 To W Of Lyons Rd	1,114
Grand Total	\$1,730,151

Board of County Commissioners Impact Fees Expenditures Law Enforcement

Project Name:

Grand Total

2013 Expenditures

\$0 \$0

Board of County Commissioners Impact Fees Expenditures Fire Rescue

Project Name:

Grand Total

2013 Expenditures

\$0

Board of County Commissioners Impact Fees Expenditures Parks & Recreation Zone 1

Project Name:	2013 Expenditures
Burt Reynolds Park Boat Ramp Parking	\$235
Riverbend Park Utility Connection	9,206
Carlin Park Improvements	22,618
Loggerhead Park Improvements FY2008	26,974
Grand Total	\$59,033

Board of County Commissioners Impact Fees Expenditures Parks & Recreation Zone 2

Project Name:	2013 Expenditures
Jim Brandon Equestrian Center	\$61,843
Okeeheelee South Park Dev Phase III	195,011
John Prince Golf Learning Center	51,236
Lake Lytal Park Improvements Phase 2	195,936
Grand Total	\$504,026

Board of County Commissioners Impact Fees Expenditures Parks & Recreation Zone 3

Project Name:	2013 Expenditures
Morikami Pk Entrance Improv.	\$1,840
Morikami Museum & Gardens Improv.	36,023
South County Regional Park Phase III 2008	51,803
Morikami Museum Lift Station	5,773
South County Regional Phase II	52,378
Caloosa Park Improvements Phase 2	82,553
Grand Total	\$230,370

Board of County Commissioners Impact Fees Expenditures Public Building

Project Name:	2013 Expenditures
Jail Expansion Project	\$17,077
Grand Total	\$17,077

Board of County Commissioners Impact Fees Expenditures Library

Project Name:	2013 Expenditures
Acreage Branch	\$203,675
Annex	\$151,935
Grand Total	\$355,610

	2013
Project Name:	Expenditures
Marsh Pointe Elementary	\$2,645,684
Grand Total	\$2,645,684

	2013
Project Name:	Expenditures
Okeeheelee Middle School	\$2,369,818
Grand Total	\$2,369,818

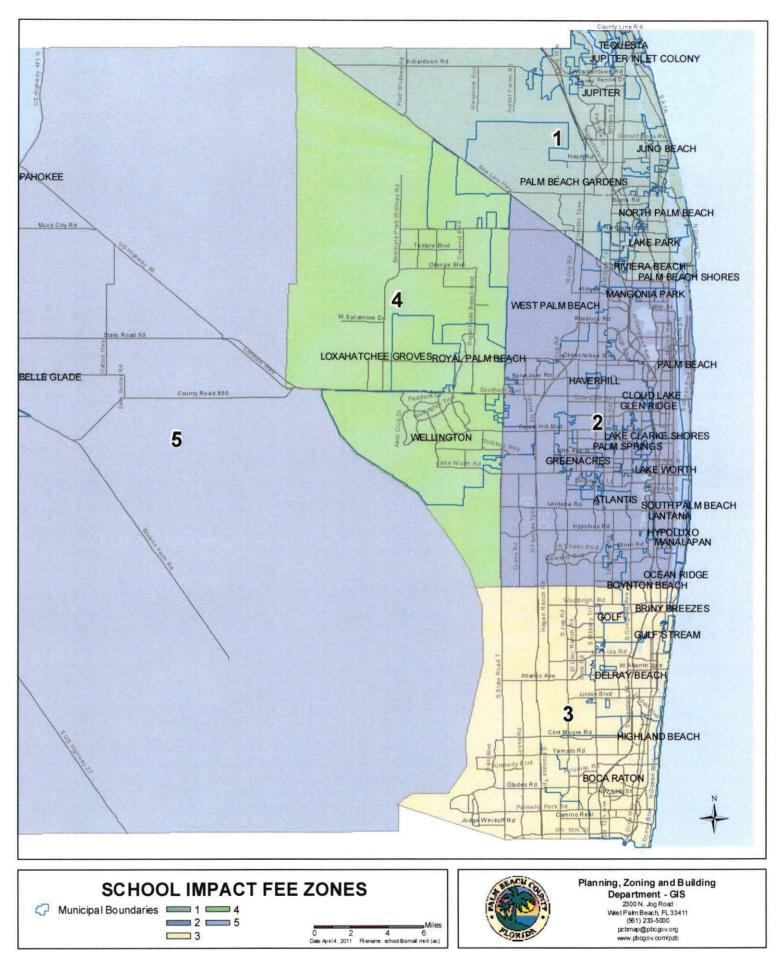
Project Name:

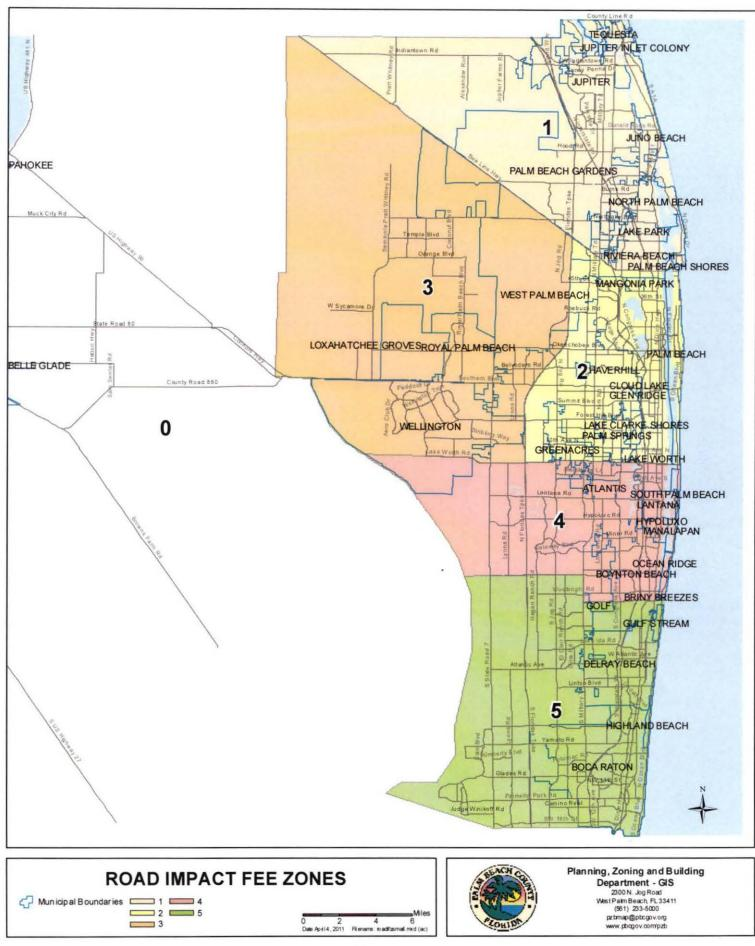
Sunset Palm Elementary Grand Total 2013 Expenditures \$4,820,548 \$4,820,548

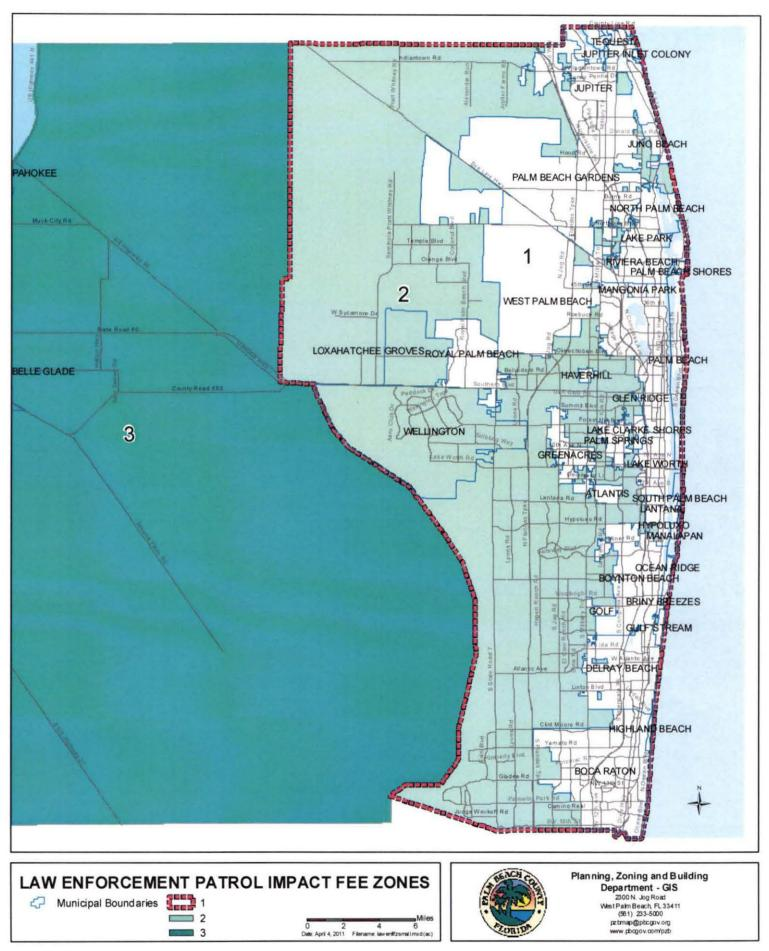
	2013
Project Name:	Expenditures
Royal Palm Beach High School	\$2,971,819
Grand Total	\$2,971,819

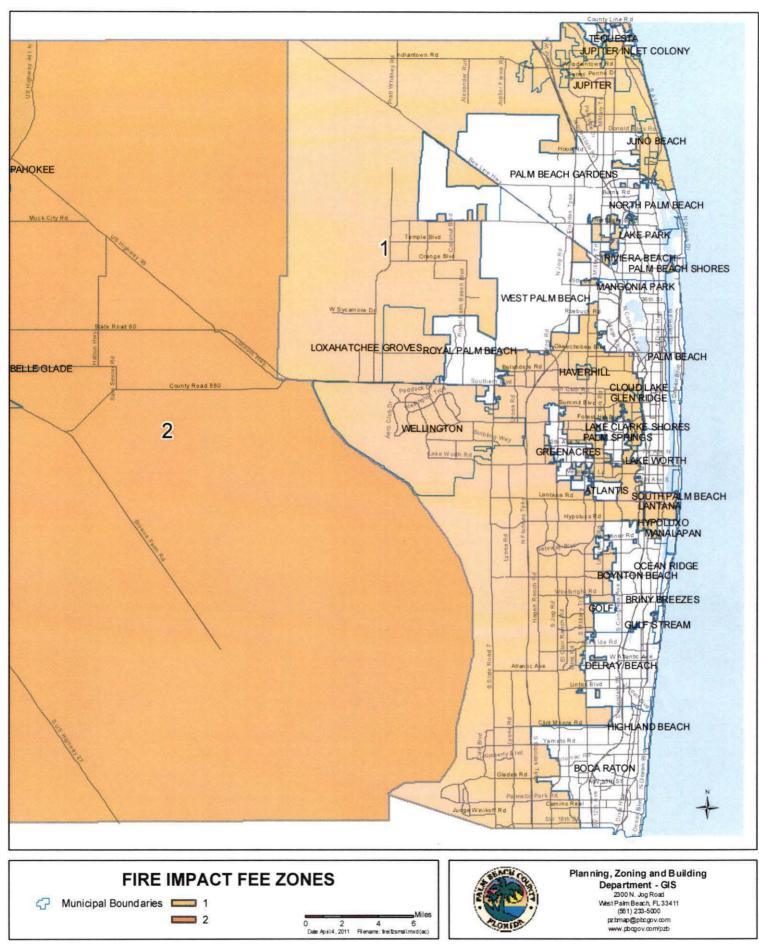
IMPACT FEE BENEFIT

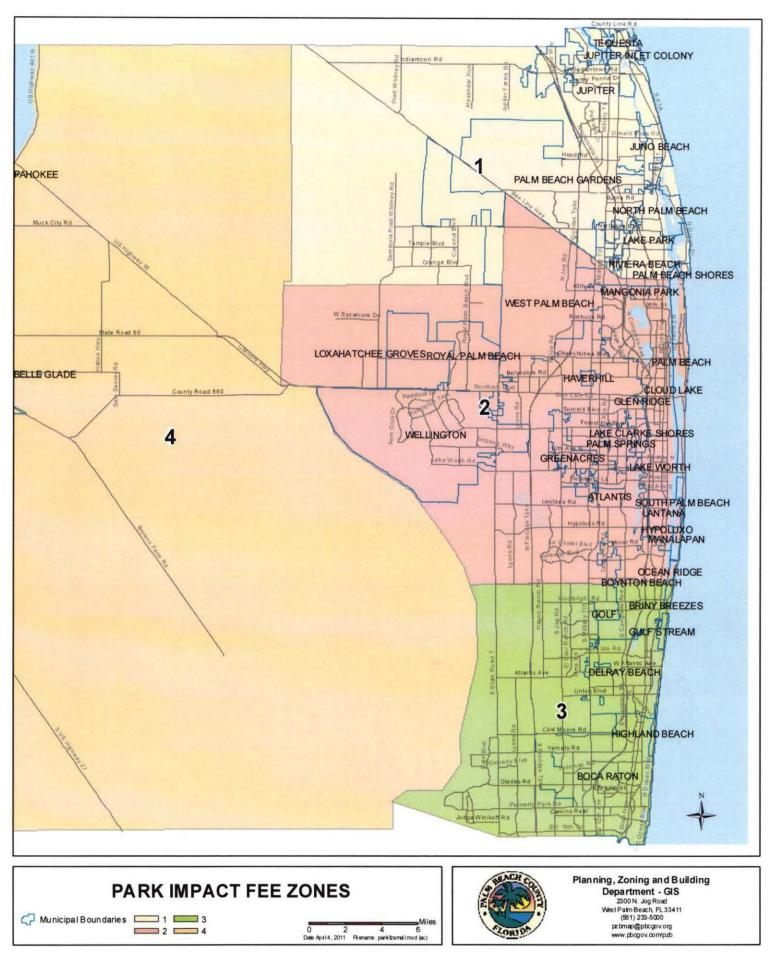
ZONE MAPS

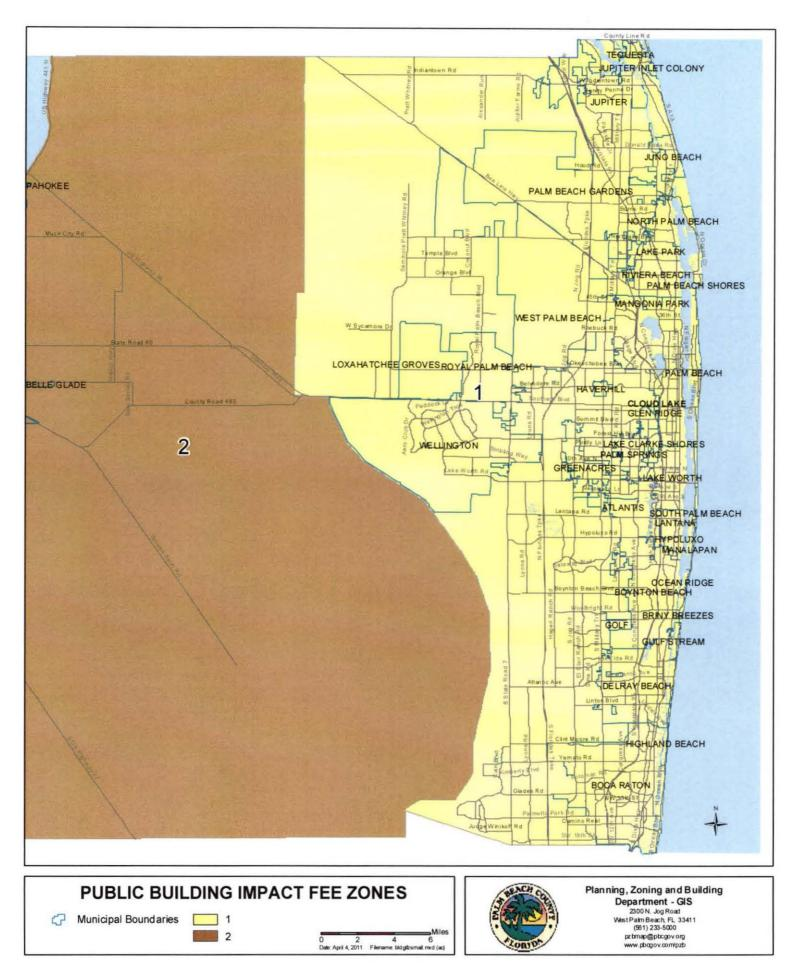


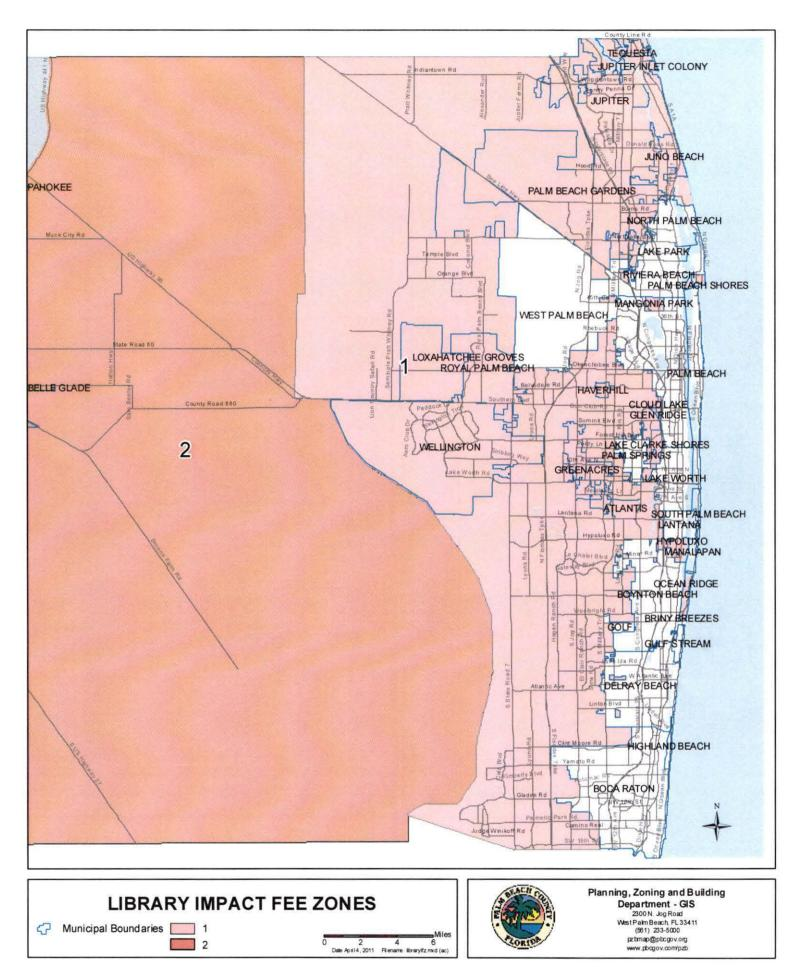












Page 71