

Board of County Commissioners
Impact Fee Report
For
Fiscal Year 2011

Board of County Commissioners Impact Fee Report For Fiscal Year 2011

INDEX

Page

1 Acknowledgments

Introduction

2 - Introductory Letter

Impact Fee Summary Highlights

- Impact Fee Revenues & Expenditures for Fiscal Year 2011
- 4 Summary of Impact Fee Revenues by Zone
- 5 Summary of Impact Fee Expenditures by Zone
- Summary of Impact Fee Revenues by Municipality
- 7 Credit Summary Report

Impact Fee Historical Trends

- Summary of Impact Fee Revenues by Fiscal Year 2006-2011
- Summary of Impact Fee Expenditures by Fiscal Year 2006-2011

Impact Fee Revenue by Municipality

10-48 - Detail Impact Fee Revenues by Municipality

Impact Fee Expenditures by Benefit Zone

- 49-53 Impact Fee Expenditures for Roads
 - Impact Fee Expenditures for Law Enforcement
 - Impact Fee Expenditures for Fire Rescue
- 56-58 Impact Fee Expenditures for Parks
 - Impact Fee Expenditures for Public Buildings
 - Impact Fee Expenditures for Libraries
- Impact Fee Expenditures for Schools

Impact Fee Benefit Zone Maps

- Impact Fee Benefit Zone Map for Schools
- Impact Fee Benefit Zone Map for Roads
- Impact Fee Benefit Zone Map for Law Enforcement
- Impact Fee Benefit Zone Map for Fire Rescue
- Impact Fee Benefit Zone Map for Parks
- 70 Impact Fee Benefit Zone Map for Public Buildings
- 71 Impact Fee Benefit Zone Map for Libraries

PALM BEACH COUNTY ACKNOWLEDGEMENTS

Special recognition should be given to the following individuals for their effort in coordinating and preparing the 2011 Impact Fee Report.

Office of Financial Management & Budget (in alphabetical order)

Liz Bloeser Michele A. Bonanni Richard lavarone Willie Swoope Director of OFMB Financial Analyst II

Director of Financial Management Division

Impact Fee Manager

Municipal Collecting Agents (in alphabetical order)

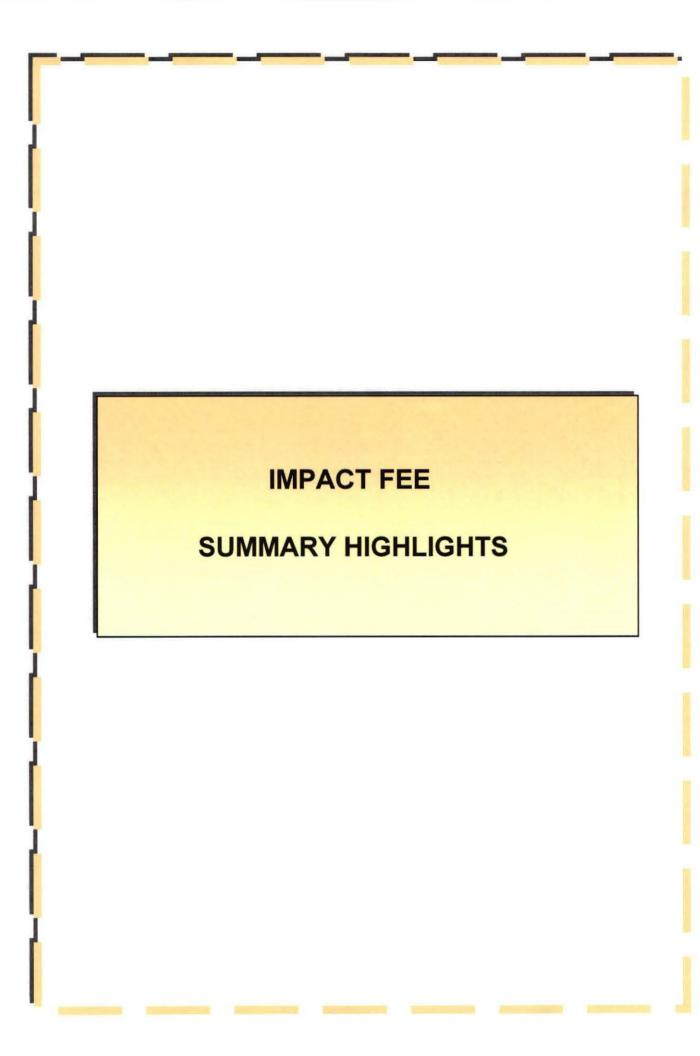
Boca Raton Boynton Beach Briny Breezes Delray Beach Golf Greenacres Juno Beach Jupiter Mangonia Park North Palm Beach Palm Beach Gardens Palm Springs Riviera Beach Royal Palm Beach Tequesta Wellington

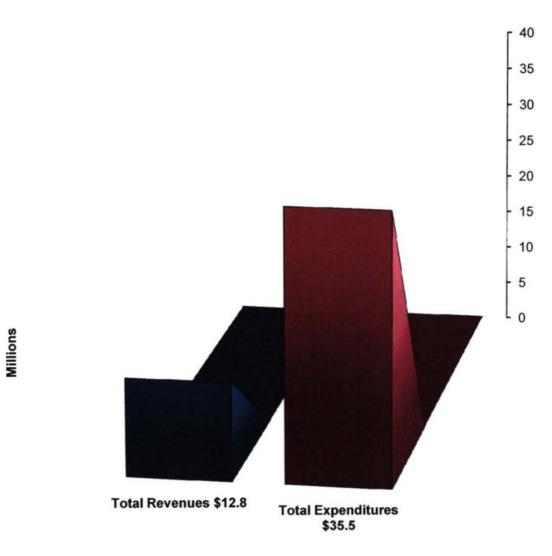
Special thanks to:

County Commissioners, County Administrator, Deputy County Administrator, and Assistant County Administrators for their continuous support of the Impact Fee Program.

Palm Beach County's PZ&B Building and Accounting Staff for their efforts in collection and accounting of Impact Fees.

Palm Beach County's Information System Services & Finance Department for their continued support of the Impact Fee program.





Board of County Commissioners Collection of Impact Fees By Zone

Descriptions	2011 Actual
School Program	01.140.10
Impact Fee Zone 1	\$1,168,487
Impact Fee Zone 2	904,438
Impact Fee Zone 3	1,487,273
Impact Fee Zone 4	885,172
Road Program	
Impact Fees Zone 1	779,298
Impact Fees Zone 2	1,016,410
Impact Fees Zone 3	1,231,816
Impact Fees Zone 4	672,441
Impact Fees Zone 5	1,327,497
Law Enforcement Program	
Law Enforcement Impact Fees	169,370
Fire Rescue Program	
Fire Rescue Impact Fees	843,070
•	
Parks Program	
Impact Fees Z-1	174,665
Impact Fees Z-2	620,844
Impact Fees Z-3	927,391
Other Programs	
Public Building Impact Fees	368,038
Library Impact Fees	201,137
Grand Total	\$12,777,347
Descriptions	2011 Actuals
	W VI PANCE NAME OF THE PARCE N
School	\$4,445,370
Road	5,027,462
Law Enforcement	169,370
Fire/Rescue	843,070
Parks	1,722,900
Public Building	368,038
Library	\$201,137
Grand Total	\$12,777,347

Board of County Commissioners Summary of Impact Fee Expenditures By Zone

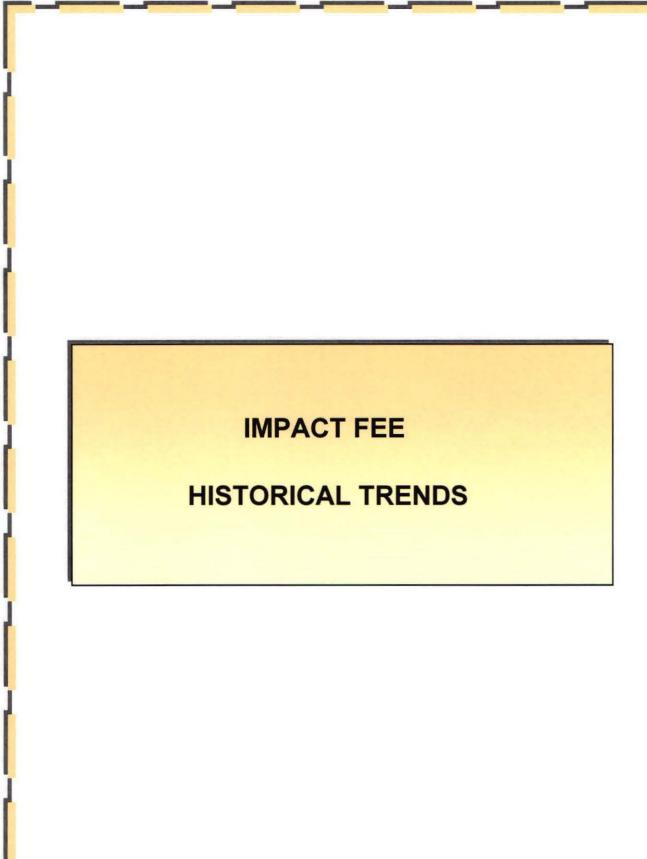
Descriptions	2011
Descriptions	Expenditures
Roads I/F - Zone 1	5,057,941
Roads I/F - Zone 2	7,333,296
Roads I/F - Zone 3	8,928,368
Roads I/F - Zone 4	4,782,760
Roads I/F - Zone 5	2,649,406
Law Enforcement	60,072
Fire Rescue I/F	0
Parks I/F Zone 1	459,827
Parks I/F Zone 2	470,612
Parks I/F Zone 3	1,271,456
Public Building I/F	893,482
Library I/F	574,279
School I/F Zone 1	\$871,000
School I/F Zone 2	768,000
School I/F Zone 3	1,046,000
School I/F Zone 4	347,000
Grand Total	\$35,513,499
Summary of Impact Fees	2011 Actual
School	\$3,032,000
Roads	28,751,771
Law	60,072
Fire Rescue	0
Parks	2,201,895
Public Building	893,482
Library	574,279
Grand Total	\$35,513,499

Board of County Commissioners Summary of Impact Fee Revenue By Municipality

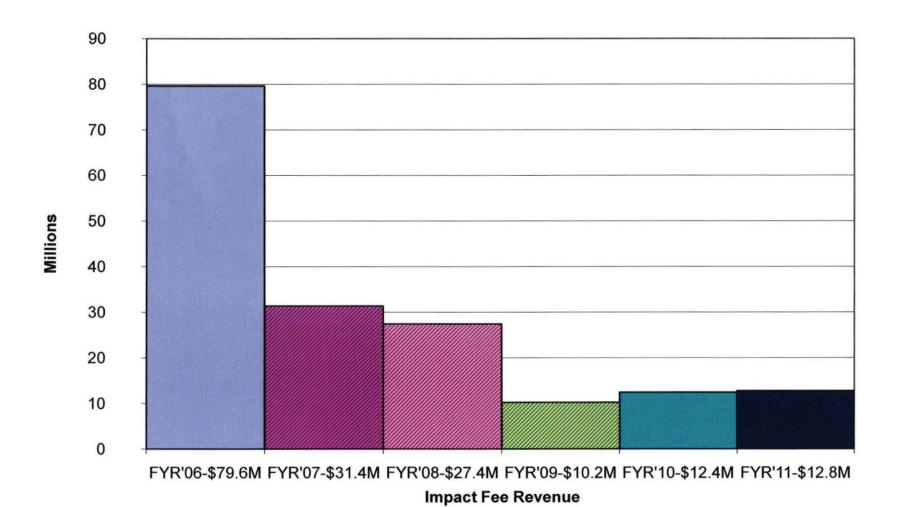
Atlantis Selle Glade Soca Raton Soynton Beach Sriny Breeze Cloud Lake Delray Beach Glen Ridge Golf Greenacres Gulfstream Haverhill Highland Beach Hypoluxo	\$50,734 0 476,813 261,886 0 0 549,717 0 11,304 202,936 0 11,986 16,574
Boca Raton Boynton Beach Briny Breeze Cloud Lake Delray Beach Glen Ridge Golf Greenacres Gulfstream Haverhill Highland Beach	476,813 261,886 0 0 549,717 0 11,304 202,936 0 11,986 16,574
Boynton Beach Briny Breeze Cloud Lake Delray Beach Glen Ridge Golf Greenacres Gulfstream Haverhill Highland Beach	261,886 0 0 549,717 0 11,304 202,936 0 11,986 16,574
Cloud Lake Cloud Lake Cleray Beach Glen Ridge Golf Greenacres Gulfstream Haverhill Highland Beach	0 0 549,717 0 11,304 202,936 0 11,986 16,574
Cloud Lake Delray Beach Glen Ridge Golf Greenacres Gulfstream Haverhill Highland Beach	0 549,717 0 11,304 202,936 0 11,986 16,574
Delray Beach Glen Ridge Golf Greenacres Gulfstream Haverhill Highland Beach	549,717 0 11,304 202,936 0 11,986 16,574
Glen Ridge Golf Greenacres Gulfstream Haverhill Highland Beach Hypoluxo	0 11,304 202,936 0 11,986 16,574
Golf Greenacres Gulfstream Haverhill Highland Beach Hypoluxo	11,304 202,936 0 11,986 16,574
Greenacres Gulfstream Haverhill Highland Beach Hypoluxo	202,936 0 11,986 16,574 0
Gulfstream Haverhill Highland Beach Hypoluxo	0 11,986 16,574 0
Iaverhill Iighland Beach Iypoluxo	11,986 16,574 0
lighland Beach Iypoluxo	16,574 0
Typoluxo	16,574 0
Typoluxo	0
	121
uno Beach	131
upiter	1,271,724
upiter Inlet Colony	0
ake Clarke Shores	0
ake Park	1,256
ake Worth	76,153
antana	0
oxahatchee Groves	10,979
Manalapan ()	23,060
Aangonia Park	1,595
North Palm Beach	32,495
Ocean Ridge	13,201
ahokee	0
alm Beach	106,855
Palm Beach Gardens	617,798
Palm Beach Shores	0
Palm Springs	689,261
Riviera Beach	98,264
Royal Palm Beach	553,292
outh Bay	0
outh Palm Beach	0
Sequesta Sequesta	92,591
Unincorporated P.B.C.	5,649,497
Vellington	1,722,869
Vest Palm Beach	234,376
Grand Total	\$12,777,347

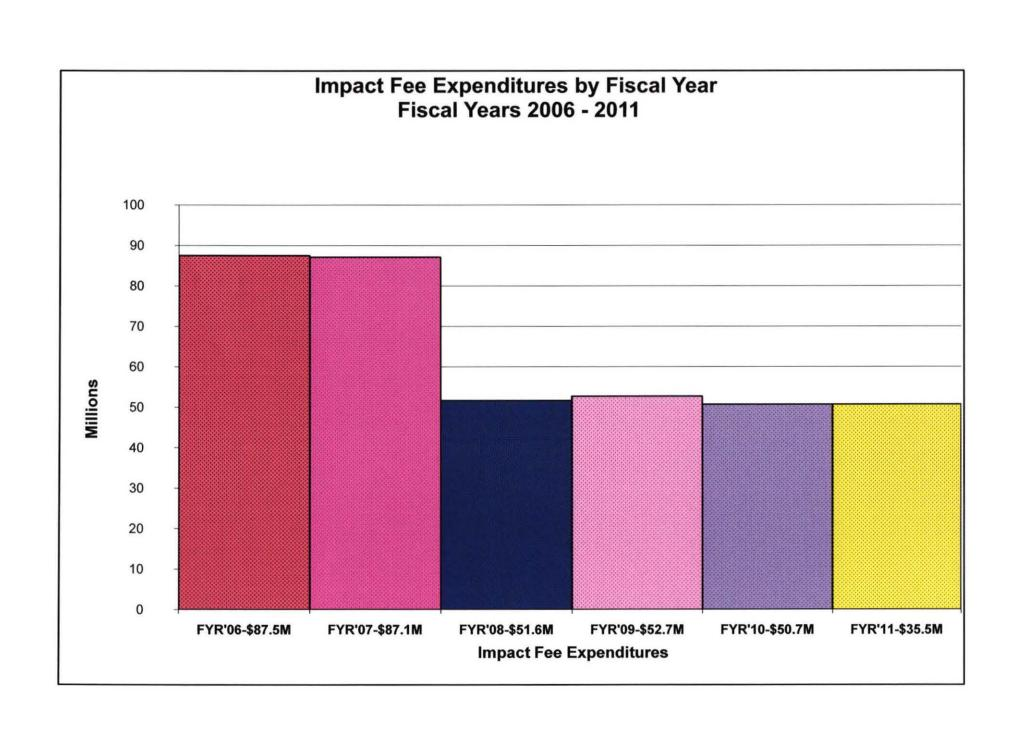
Palm Beach County Credit Summary Report Fiscal Year 2011

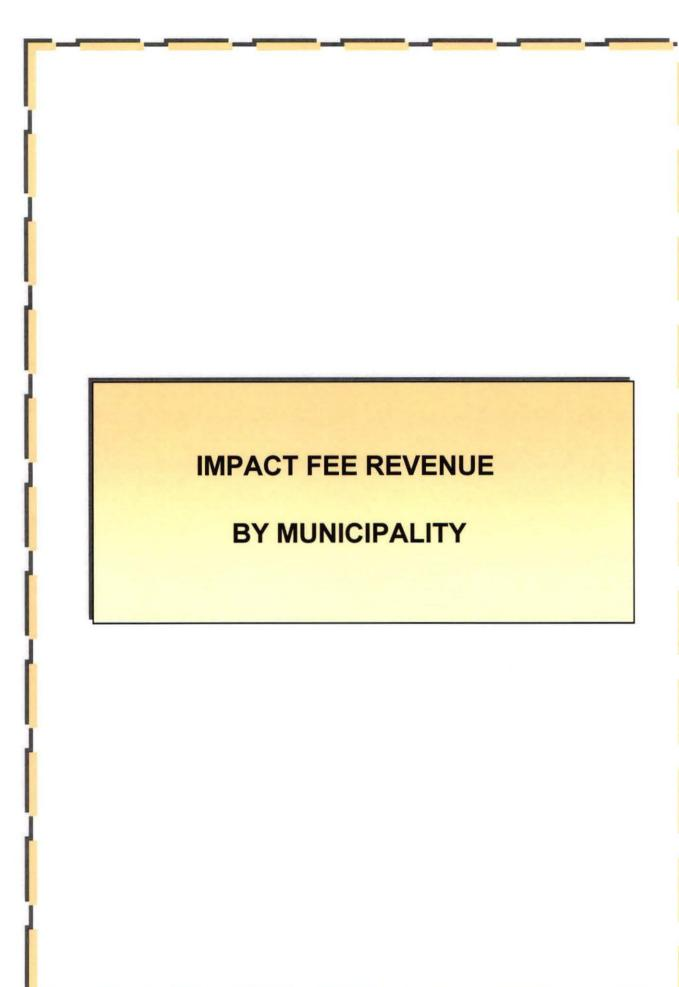
Impact Fee Components	< Monthly Credit	>	< Total	Credit>	Available Credit Balances as of
September-11	Allowed	Used	Authorized	Used	September 30, 2011
Fire Rescue	\$0.00	\$0.00	\$19,956.54	\$6,541.86	\$13,414.68
Parks	\$0.00	\$0.00	\$4,296,045.40	\$2,651,034.77	\$1,645,010.63
Schools	\$0.00	\$0.00	\$9,191,723.15	\$7,803,477.71	\$1,388,245.44
Roads	\$849,995.41	\$199,614.12	\$131,153,331.53	\$88,556,781.92	\$42,596,549.61
Libraries	\$0.00	\$0.00	\$8,213.94	\$3,604.64	\$4,609.30
Public Buildings	\$0.00	\$0.00	\$11,179.82	\$3,325.10	\$7,854.72
Law - County	\$0.00	\$0.00	\$4,079.14	\$1,379.14	\$2,700.00
Law - Patrol	\$0.00	\$0.00	\$411.50	\$8.04	\$403.46
Total	\$849,995.41	\$199,614.12	\$144,684,941.02	\$99,026,153.18	\$45,658,787.84



Impact Fee Revenue by Fiscal Year Fiscal Years 2006 - 2011







Board of County Commissioners Detail Impact Fee Revenue City of Atlantis

Descriptions	2011 Actual
School I/F Zone 2	\$0
Roads I/F Zone 4	49,095
Parks I/F Zone 2	0
Public Building I/F	1,639
Library I/F Grand Total	\$50,734

Summary of Impact Fees	2011 Actual
School	\$0
Roads	49,095
Parks	0
Public Building	1,639
Library	0
Grand Total	\$50,734

Board of County Commissioners Detail Impact Fee Revenue City of Belle Glade

Descriptions	2011 Actual
Public Building I/F	\$0
Library I/F Grand Total	<u>0</u> \$0

Summary of Impact Fees	2011 Actual
Public Building	\$0
Library	0
Grand Total	\$0

Board of County Commissioners Detail Impact Fee Revenue City of Boca Raton

Descriptions	2011 Actual
School I/F Zone 3	\$340,506
Roads I/F Zone 5	66,756
Parks I/F Zone 3	51,904
Library	0
Public Building I/F Grand Total	17,647 \$476,813

Summary of Impact Fees	2011 Actual
School	\$340,506
Roads	66,756
Parks	51,904
Library	0
Public Building	17,647
Grand Total	\$476,813

Board of County Commissioners Detail Impact Fee Revenue City of Boynton Beach

Descriptions	2011 Actual
School I/F Zone 2	\$65,411
School I/F Zone 3	6,879
Roads I/F Zone 4	123,214
Roads I/F Zone 5	47,109
Parks I/F Zone 2	12,746
Parks I/F Zone 3	371
Public Building I/F	6,156
Grand Total	\$261,886

Summary of Impact Fees	2011 Actual
School	\$72,290
Roads	170,323
Parks	13,117
Public Building	6,156
Grand Total	\$261,886

Board of County Commissioners Detail Impact Fee Revenue Town of Briny Breeze

Descriptions	2011 Actual
School I/F Zone 3	\$0
Roads I/F Zone 4	0
Parks I/F Zone 3	0
Public Building I/F	0
Grand Total	\$0

Summary of Impact Fees	2011 Actual
School	\$0
Roads	0
Parks	0
Public Building	0
Grand Total	\$0

Board of County Commissioners Detail Impact Fee Revenue Town of Cloud Lake

Descriptions	2011 Actual
School I/F Zone 2	\$0
Roads I/F Zone 2	0
Law Enforcement I/F	0
Fire Rescue I/F	0
Parks I/F Zone 2	0
Public Building I/F	0
Library I/F Grand Total	0 \$0

Summary of Impact Fees	2011 Actual
School	\$0
Roads	0
Law	0
Fire Rescue	0
Parks	0
Public Building	0
Library	0
Grand Total	\$0

Board of County Commissioners Detail Impact Fee Revenue City of Delray Beach

Descriptions	2011 Actual
School I/F Zone 3	\$169,387
Roads I/F Zone 5	343,347
Parks I/F Zone 3	27,738
Public Building I/F Grand Total	9,245 \$549,717

Summary of Impact Fees	2011 Actual
School	\$169,387
Roads	343,347
Parks	27,738
Public Building	9,245
Grand Total	\$549,717

Board of County Commissioners Detail Impact Fee Revenue Town of Glen Ridge

Descriptions	2011 Actual
School I/F Zone 2	\$0
Roads I/F Zone 2	0
Law Enforcement I/F	0
Fire Rescue I/F	0
Parks I/F Zone 2	0
Public Building I/F	0
Library I/F	0
Grand Total	\$0

Summary of Impact Fees	2011 Actual
School	\$0
Roads	0
Law	0
Fire Rescue	0
Parks	0
Public Building	0
Library	0
Grand Total	\$0

Board of County Commissioners Detail Impact Fee Revenue Village of Golf

Descriptions	2011 Actual
School I/F Zone 3	\$4,693
Roads I/F Zone 5	4,658
Law Enforcement I/F	164
Parks I/F Zone 3	1,633
Public Building I/F Grand Total	156 \$11,304

Summary of Impact Fees	2011 Actual
School	\$4,693
Roads	4,658
Law	164
Parks	1,633
Public Building	156
Grand Total	\$11,304

Board of County Commissioners Detail Impact Fee Revenue City of Greenacres

Descriptions	2011 Actual
School I/F Zone 2	\$66,699
Roads I/F Zone 2 Roads I/F Zone 4	92,066 9,315
Parks I/F Zone 2	27,903
Public Building I/F	3,784
Library I/F Grand Total	3,169 \$202,936

Summary of Impact Fees	2011 Actual
School	\$66,699
Roads	101,381
Parks	27,903
Public Building	3,784
Library	3,169
Grand Total	\$202,936

Board of County Commissioners Detail Impact Fees Revenue Town of Gulfstream

Descriptions	2011 Actual
School I/F Zone 3	\$0
Road I/F Zone 5	0
Parks I/F Zone 3	0
Public Buildings Grand Total	<u>0</u> \$0

Summary of Impact Fees	2011 Actual
School	\$0
Roads	0
Parks	0
Public Buildings	0
Grand Total	\$0

Board of County Commissioners Detail Impact Fee Revenue Town of Haverhill

Descriptions	2011 Actual
School I/F Zone 2	\$4,693
Roads I/F Zone 2	4,658
Law Enforcement I/F	164
Fire Rescue I/F	510
Parks I/F Zone 2	1,633
Public Building I/F	157
Library I/F Grand Total	171 \$11,986

Summary of Impact Fees	2011 Actual
School	\$4,693
Roads	4,658
Law	164
Fire Rescue	510
Parks	1,633
Public Building	157
Library	171
Grand Total	\$11,986

Board of County Commissioners Detail Impact Fee Revenue Town of Highland Beach

Descriptions	2011 Actual
School I/F Zone 3	\$9,379
Roads I/F Zone 5	4,658
Parks I/F Zone 3	2,302
Public Building I/F Grand Total	235 \$16,574

Summary of Impact Fees	2011 Actual
School	\$9,379
Roads	4,658
Parks	2,302
Public Building	235
Grand Total	\$16,574

Board of County Commissioners Detail Impact Fee Revenue Town of Hypoluxo

Descriptions	2011 Actual
School I/F Zone 2	\$0
Roads I/F Zone 4	0
Parks I/F Zone 2	0
Public Building I/F	0
Library I/F Grand Total	0 \$0

Summary of Impact Fees	2011 Actual
School	\$0
Roads	0
Parks	0
Public Building	0
Library	0
Grand Total	\$0

Board of County Commissioners Detail Impact Fee Revenue Town of Juno Beach

Descriptions	2011 Actual
School I/F Zone 1	\$0
Roads I/F Zone 1	0
Fire Rescue I/F	0
Parks I/F Zone 1	0
Public Building I/F	0
Library I/F Grand Total	131 \$131

Summary of Impact Fees	2011 Actual
School	\$0
Roads	0
Fire Rescue	0
Parks	0
Public Building	0
Library	131
Grand Total	\$131

Board of County Commissioners Detail Impact Fee Revenue Town of Jupiter

Descriptions	2011 Actual
School I/F Zone 1	\$649,153
Roads I/F Zone 1	197,805
Fire Rescue I/F	226,991
Parks I/F Zone 1	107,051
Public Building I/F	64,192
Library I/F Grand Total	26,532 \$1,271,724

Summary of Impact fees	2011 Actual
School	\$649,153
Roads	197,805
Fire Rescue	226,991
Parks	107,051
Public Building	64,192
Library	26,532
Grand Total	\$1,271,724

Board of County Commissioners Detail Impact Fee Revenue Town of Jupiter Inlet Colony

Descriptions	2011 Actual	
School I/F Zone 1	\$0	
Parks I/F Zone 1	0	
Public Building I/F	0	
Library I/F Grand Total	<u>0</u> \$0	

Summary of Impact Fees	2011 Actual
School	\$0
Parks	0
Public Building	0
Library	0
Grand Total	\$0

Board of County Commissioners Detail Impact Fee Revenue Town of Lake Clarke Shores

Descriptions	2011 Actual
School I/F Zone 2	\$0
Roads I/F Zone 2	0
Fire Rescue I/F	0
Parks I/F Zone 2	0
Public Building I/F	0
Library I/F Grand Total	<u>0</u> \$0

Summary of Impact Fees	2011 Actual
School	\$0
Roads	\$0
Fire Rescue	0
Parks	0
Public Building	0
Library	0
Grand Total	\$0

Board of County Commissioners Detail Impact Fee Revenue Town of Lake Park

Descriptions	2011 Actual
School I/F Zone 1	\$1,066
Roads IF Zone 1	0
Parks I/F Zone 1	172
Public Building I/F Grand Total	18 \$1,256

Summary of Impact Fees	2011 Actual
School	\$1,066
Roads	0
Parks	172
Public Building	18
Grand Total	\$1,256

Board of County Commissioners Detail Impact Fee Revenue City of Lake Worth

Descriptions	2011 Actual
School I/F Zone 2	\$31,784
Roads I/F Zone 2	29,729
Roads I/F Zone 4	6,521
Parks I/F Zone 2	3,995
Fire Rescue	2,719
Public Building I/F	1,405
Grand Total	\$76,153

Summary of Impact Fees	2011 Actual
School	\$31,784
Roads	36,250
Parks	3,995
Fire Rescue	7,865
Public Building	1,405
Grand Total	\$76,153

Board of County Commissioners Detail Impact Fee Revenue Town of Lantana

Descriptions	2011 Actual
School I/F Zone 2	\$0
Roads I/F Zone 4	0
Fire Rescue I/F	0
Parks I/F Zone 2	0
Public Building I/F Grand Total	0 \$0

Summary of Impact Fees	2011 Actual
School	\$0
Roads	0
Fire Rescue	0
Parks	0
Public Building	0
Grand Total	\$0

Board of County Commissioners Detail Impact Fee Revenue Town of Loxahatchee Groves

Descriptions	2011 Actual
School I/F Zone 4	\$3,862
Roads I/F Zone 3	4,658
Parks I/F Zone 2	1,487
Fire Rescue	510
Library	155
Law Enforcement	164
Public Building I/F Grand Total	143 \$10,979

Summary of Impact Fees	2011 Actual
School	\$3,862
Roads	4,658
Parks	1,487
Fire Rescue	510
Library	155
Law Enforcement	164
Public Building	143
Grand Total	\$10,979

Board of County Commissioners Detail Impact Fee Revenue Town of Manalapan

Descriptions	2011 Actual
School I/F Zone 2	\$10,218
Roads I/F Zone 4	9,315
Parks I/F Zone 2	3,200
Public Building I/F Grand Total	327 \$23,060

Summary of Impact Fees	2011 Actual
School	\$10,218
Roads	9,315
Parks	3,200
Public Building	327
Grand Total	\$23,060

Board of County Commissioners Detail Impact Fee Revenue Town of Mangonia Park

Descriptions	2011 Actual
School I/F Zone 2	\$0
Roads I/F Zone 2	776
Parks I/F Zone 2	0
Public Building I/F	819
Library I/F Grand Total	0 \$1,595
Grand Total	\$1,37.

Summary of Impact Fees	2011 Actual
School	\$0
Roads	776
Parks	0
Public Building	819
Library	0
Grand Total	\$1,595

Board of County Commissioners Detail Impact Fee Revenue Village of North Palm Beach

Descriptions	2011 Actual
School I/F Zone 1	\$13,183
Roads I/F Zone 1	15,753
Parks I/F Zone 1	2,631
Public Building I/F Grand Total	928 \$32,495

Summary of Impact Fees	2011 Actual
School	\$13,183
Roads	15,753
Parks	2,631
Public Building	928
Grand Total	\$32,495

Board of County Commissioners Detail Impact Fee Revenue Town of Ocean Ridge

Descriptions	2011 Actual
School I/F Zone 2	\$5,623
School I/F Zone 3	831
Roads I/F Zone 4	4,658
Parks I/F Zone 2	1,572
Parks I/F Zone 3	128
Public Building I/F	186
Library I/F	203
Grand Total	\$13,201

Summary of Impact Fees	2011 Actual
School	\$6,454
Roads	4,658
Parks	1,700
Public Building	186
Library	203
Grand Total	\$13,201

Board of County Commissioners Detail Impact Fee Revenue City of Pahokee

Descriptions	2011 Actual
Public Building I/F	\$0
Library I/F Grand Total	0 \$0

Summary of Impact Fees	2011 Actual
Public Building	\$0
Library	0
Grand Total	\$0

Board of County Commissioners Detail Impact Fee Revenue Town of Palm Beach

Descriptions	2011 Actual
School I/F Zone 2	\$21,764
Roads I/F Zone 1	0
Roads I/F Zone 2	78,243
Roads I/F Zone 4	0
Parks I/F Zone 2	3,602
Public Building I/F	3,246
Grand Total	\$106,855

Summary of Impact Fees	2011 Actual
School	\$21,764
Roads	78,243
Parks	3,602
Public Building	3,246
Grand Total	\$106,855

Board of County Commissioners Detail Impact Fee Revenue City of Palm Beach Gardens

Descriptions	2011 Actual
School I/F Zone 1	\$332,456
Roads I/F Zone 1 Roads I/F Zone 3	166,495 0
Parks I/F Zone 1	85,284
Public Building I/F	13,897
Library I/F Grand Total	19,666 \$617,798

Summary of Impact Fees	2011 Actual
School	\$332,456
Roads	166,495
Parks	85,284
Public Building	13,897
Library	19,666
Grand Total	\$617,798

Board of County Commissioners Detail Impact Fee Revenue Town of Palm Beach Shores

Descriptions	2011 Actual
School I/F Zone 1	\$0
Roads I/F Zone 1	0
Parks I/F Zone 1	0
Public Building I/F	0
Library I/F Grand Total	0 \$0

Summary of Impact Fees	2011 Actual
School	\$0
Roads	0
Parks	0
Public Building	0
Library	0
Grand Total	\$0

Board of County Commissioners Detail Impact Fee Revenue Village of Palm Springs

Descriptions	2011 Actual
School I/F Zone 2	\$45,792
Roads I/F Zone 2	564,177
Parks I/F Zone 2	19,313
Public Building	20,746
Fire Rescue	39,233
Grand Total	\$689,261

Summary of Impact Fees	2011 Actual
School	\$45,792
Roads	564,177
Parks	19,313
Public Building	20,746
Fire Rescue	39,233
Grand Total	\$689,261

Board of County Commissioners Detail Impact Fee Revenue City of Riviera Beach

Descriptions	2011 Actual
School I/F Zone 1	\$3,856
School I/F Zone 2	930
Roads I/F Zone 1	91,668
Roads I/F Zone 2	0
Deales I/E Zarra 1	150
Parks I/F Zone 1 Parks I/F Zone 2	150 140
Public Building I/F	1,520
Grand Total	\$98,264

Summary of Impact Fees	2011 Actual
School	\$4,786
Roads	91,668
Parks	290
Public Building	1,520
Grand Total	\$98,264

Board of County Commissioners Detail Impact Fee Revenue Village of Royal Palm Beach

Descriptions	2011 Actual
School I/F Zone 4	185,978
Roads I/F Zone 3	302,149
Parks I/F Zone 2	49,579
Public Building I/F	7,962
Library I/F Grand Total	7,624 \$553,292

Summary of Impact Fees	2011 Actual
School	\$185,978
Roads	302,149
Parks	49,579
Public Building	7,962
Library	7,624
Grand Total	\$553,292

Board of County Commissioners Detail Impact Fee Revenue City of South Bay

Descriptions	2011 Actual
Public Building I/F	\$0
Library I/F Grand Total	<u>0</u> \$0

Summary of Impact Fees	2011 Actual
Public Building	\$0
Library	0
Grand Total	\$0

Board of County Commissioners Detail Impact Fee Revenue Town of South Palm Beach

Descriptions	2011 Actual
School I/F Zone 2	\$0
Roads I/F Zone 2 Roads I/F Zone 4	0 0
Fire Rescue	0
Parks I/F Zone 2	0
Public Building I/F Grand Total	0 \$0

Summary of Impact Fees	2011 Actual
School	\$0
Roads	0
Fire Rescue	0
Parks	0
Public Building	0
Grand Total	\$0

Board of County Commissioners Detail Impact Fee Revenue Village of Tequesta

Descriptions	2011 Actual
School I/F Zone 1	\$8,588
Roads I/F Zone 1	80,872
Parks I/F Zone 1	1,614
Public Building I/F	1,275
Library I/F Grand Total	242 \$92,591

Summary of Impact Fees	2011 Actual
School	\$8,588
Roads	80,872
Parks	1,614
Public Building	1,275
Library	242
Grand Total	\$92,591

Board of County Commissioners Detail Impact Fee Revenues Unincorporated Palm Beach County

Impact Fee Zones	2011 Actuals
School I/F Zone 1	\$159,355
School I/F Zone 2	597,131
School I/F Zone 3	955,598
School I/F Zone 4	31,603
Roads I/F Zone 1	233,143
Roads I/F Zone 2	117,450
Roads I/F Zone 3	197,655
Roads I/F Zone 4	470,323
Roads I/F Zone 5	866,366
Law Enforcement I/F Zone 2	139,100
Fire Rescue I/F	466,282
Parks I/F Zone 1	63,633
Parks I/F Zone 2	232,869
Parks I/F Zone 3	837,966
Public Building I/F	163,563
Library I/F	117,460
Grand Total	\$5,649,497

Summary of Unincorporated P.B. County	2011 Actual
School	\$1,743,687
Roads	1,884,937
Law	139,100
Fire Rescue	466,282
Parks	1,134,468
Public Building	163,563
Library	117,460
Grand Total	\$5,649,497

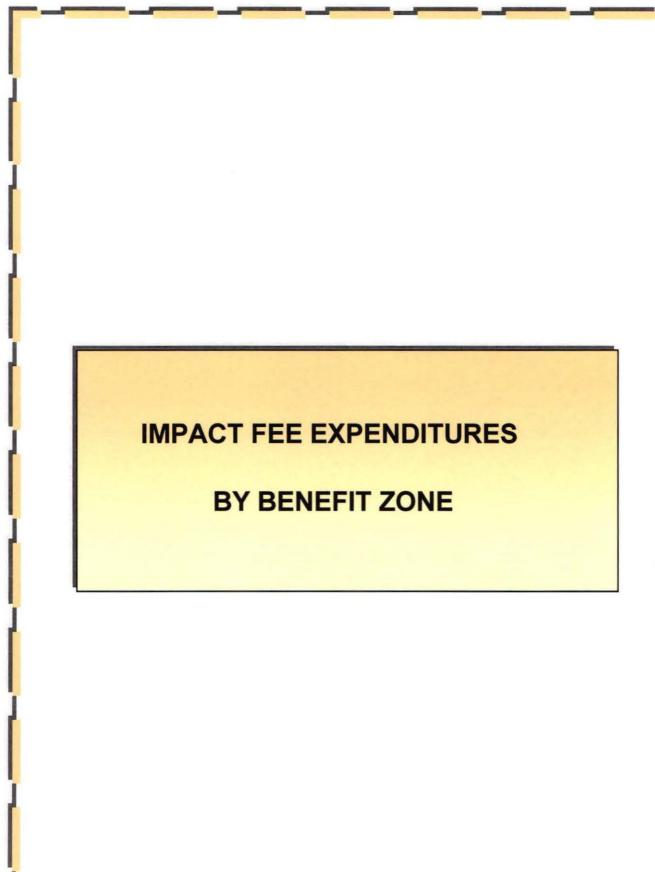
Board of County Commissioners Detail Impact Fee Revenue Village of Wellington

Descriptions	2011 Actual
School I/F Zone 4	\$644,957
Roads I/F Zone 3 Roads I/F Zone 4	705,657 0
Law Enforcement I/F	29,778
Fire Rescue	106,823
Parks I/F Zone 2	166,975
Public Building I/F	42,893
Library I/F Grand Total	25,786 \$1,722,869

Summary of Impact Fees	2011 Actual
School	\$644,957
Roads	705,657
Law	29,778
Fire Rescue	106,823
Parks	166,975
Public Building	42,893
Library	25,786
Grand Total	\$1,722,869

Board of County Commissioners Detail Impact Fee Revenue City of West Palm Beach

Descriptions	2011 Actual
School I/F Zone 2	\$55,223
School I/F Zone 4	18,773
Roads I/F Zone 2	122,872
Roads I/F Zone 3	16,302
Parks I/F Zone 1	4,438
Parks I/F Zone 2	10,867
Public Building I/F	5,901
Grand Total	\$234,376
Summary of Impact Fees	2011 Actual
School	\$73,996
Roads	139,174
Parks	15,305
Public Building	5,901
Grand Total	\$234,376



2011

Project Name:	Expenditures
Northlake Blvd & Military Tr Intersection	37,197
Roosevelt-Indiantown/Martin Co	0
Old Dixie Hwy/Park Ave-Northlake	177,875
Donald Ross Rd/Alternate A1A	0
Donald Ross Rd and I95 Interchange Mod	12,902
Indiantown Rd/I-95 Interchange Study	0
Alt A1A/T Penna Dr to Indntwn	99,847
Jog Rd/Hood Rd to Donald Ross	50,078
Alt A1A/F Small Rd-Toney Penna	3,820,991
Silver Bch Rd/E of Con-Old Dix	19,367
Toney Penna Dr & Old Dixie Hwy	21,719
Indiantown Rd/Jupiter Farms Rd to W of Tur	0
Central Blvd/Indiantown Rd to Longshore	151,622
Blue Heron & Congress Intersect - FDOT	89,928
RCA Blvd & SR811(Alt A1A) Intersection	38,070
Park Ave West & Congress Ave Intersection	209,640
Jog Rd/Florida's Turnpike to Northlake Blvd	328,705
Grand Total	\$5,057,941

Project Name:	2011 Expenditures
21.1.2.2.2.2.2.2.2.2.2.2.2.2.2.2.2.2.2.	
Belvedere Rd/E of Jog to Military	\$21,937
Haverhill Rd/Okeechobee to Community	10,510
45th St/Pinewood Ave to U.S. 1	2,210
Okee Blvd & Tamarind Ave	1,406,067
Haverhill Rd - 45th St./Beeline Hwy.	28,595
Australian ave-I95/Mercer to Okeechobee E	559,343
Community Dr/Military To Village Blvd.	115,765
Forest Hill Blvd @ Jog Road	443
Haverhill Rd/N of Caribbean To Beeline Hwy	479
45th/Jog Rd to Haverhill	5,070,140
Westgate Ave/Congress Ave to Australian	167
Haverhill Rd & Dyer Blvd	11,652
Australian Ave/Banyan Ave to 45th St	45,581
Lyons Rd/S of LWDD L-11 Canal to N of LWDD	60,407
Grand Total	\$7,333,296

Project Name:	2011 Expenditures
Northlake BL/Sem Pratt-Coconut	\$60,284
Northlake-Coconut Blvd/Ibis	\$639
Okeechobee-W of SR7/E of Jog	211,427
Okeechobee-E of Jog/E of Tpike	1,779,864
Roebuck Rd/SR 7 to Jog Rd	4,603
Okeechobee Blvd/Seminole Pratt to E of FC	48,745
Jog Rd/S. Of 45th St To N Of 45th St	1,520,012
Seminole Pratt - Northlake/Beeline	52,846
Persimmon-E End Connect/Okeechobee	381,318
Jog Rd - Roebuck Rd/45th St	82,722
Seminole Pratt-Okeechobee/Sycamore	1,107,576
Seminole PW - SR 80/Okeechobee	2,579,624
Seminole PW - Sycamore/Orange	299,529
Acreage Access Road - Persimmon Blvd to 6	342,666
Seminole PW - Orange/Northlake	11,101
Seminole Pratt/Sycamore Dr. to N of Sycamore	307,272
SR 7/S of LW Rd - No of Southern	138,140
Grand Total	\$8,928,368

Project Name:	2011 Expenditures
Congress/Lantana To Melaleuca	2,982,151
Lantana Rd/High Ridge Rd to Redding R	446,589
Haverhill Rd/S Of LWDD-14 Canal To Lake Wo	485,063
Woolbright Rd/Corporate Dr-Seacrest Blvd	269,167
Hypoluxo Rd/W of Lyons Rd To W of Hagen Ranch Rd	27,188
Melaleuca Lane - Jog/Haverhill	516
Congress - Hypoluxo - Lantana	14,440
Hypoluxo Rd/High Ridge To Seacrest Blvd	44,263
Hypoluxo Rd/Jog Rd to Military	362,801
Lawrence Rd Bridge Over LWDD Boynton Ca	19,989
Lyons Road/Lantana Road To Lake Worth Rd	24,808
Haverhill Rd/Lantana Rd To L-14 Canal	105,785
Grand Total	\$4,782,760

Project Name:	2011 Expenditures
Boca Rio-Palmetto Park/Glades	\$70,108
Clint Moore Rd/Jog Rd To Military Trail	6,623
Lyons Rd/W Atlantic to S of Boynton	1,468,917
Lyons Rd - Glades Rd/Yamato Rd	798,933
Boca Rio Rd/SW 18th St to Palmetto P	30,905
Jog - Glades/Clintmoore	517
Palmetto Pk Rd/W of Pwrlne-I95	273,403
Grand Total	\$2,649,406

Board of County Commissioners Impact Fees Expenditures Law Enforcement

Project Name:

Project Name:

Expenditures

PBSO Marine Unit

Grand Total

\$60,072

Board of County Commissioners Impact Fees Expenditures Fire Rescue

Project Name:	2011 Expenditures
Grand Total	\$0

Board of County Commissioners Impact Fees Expenditures Parks & Recreation Zone 1

Project Name:

2011 Expenditures

Riverbend/Reese Grove Pk Ph 3 Jupiter Farms Park Improvement Dubois Park Expansion FY2010 Grand Total \$25,148 318,153 116,526 \$459,827

Board of County Commissioners Impact Fees Expenditures Parks & Recreation Zone 2

Project Name:	2011 Expenditures
Santaluces Ath Cmplx-Fld Lghts	\$10,408
John Prince Park Improvements Phase IV	11,579
District Park "F" (Acreage) Design & D	13,513
Okeeheelee South Park Dev Phase III	435,112
Grand Total	\$470,612

Board of County Commissioners Impact Fees Expenditures Parks & Recreation Zone 3

Project Name:	2011 Expenditures
West Delray/Boynton District Park	\$174,052
South County Regional Park Phase III 2008	129,048
Milani Park	198,745
South County Regional Phase II	769,611
Grand Total	\$1,271,456

Board of County Commissioners Impact Fees Expenditures Public Building

Project Name:

Zol1
Expenditures

Jail Expansion Project

Grand Total

\$893,482

Board of County Commissioners Impact Fees Expenditures Library

Project Name:	2011 Expenditures
Acreage Branch	\$574,279
Grand Total	\$574,279

Project Name: Expenditures
Independence Middle \$871,000
Grand Total \$871,000

Project Name:

Okeeheelee Middle School

Grand Total

2011 Expenditures

\$768,000

\$768,000

Project Name:

Expenditures

Boynton Delray Area Middle (Odyssey)

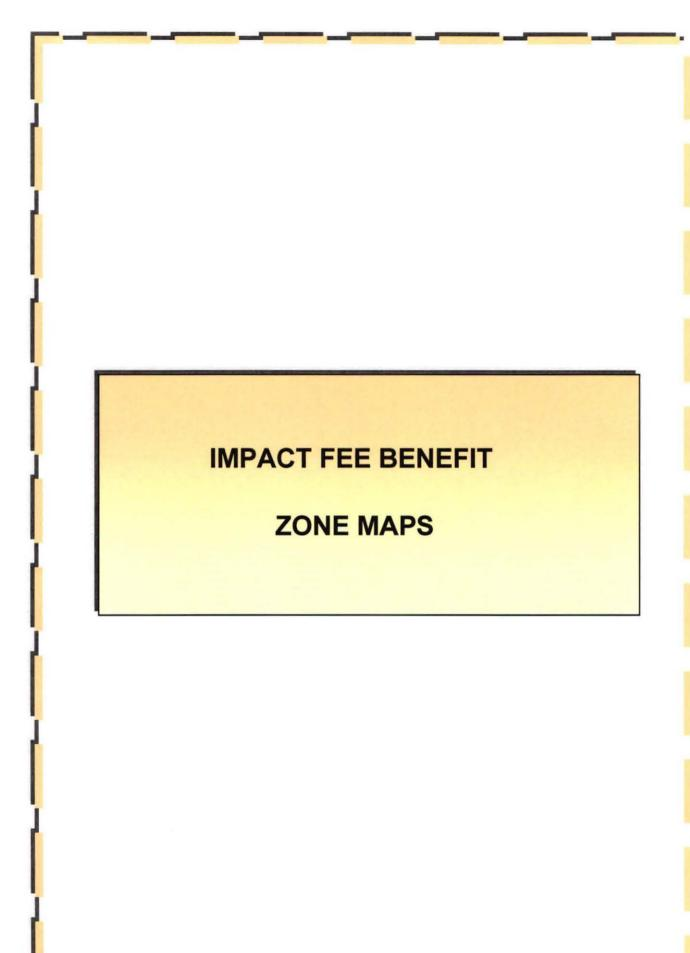
\$1,046,000

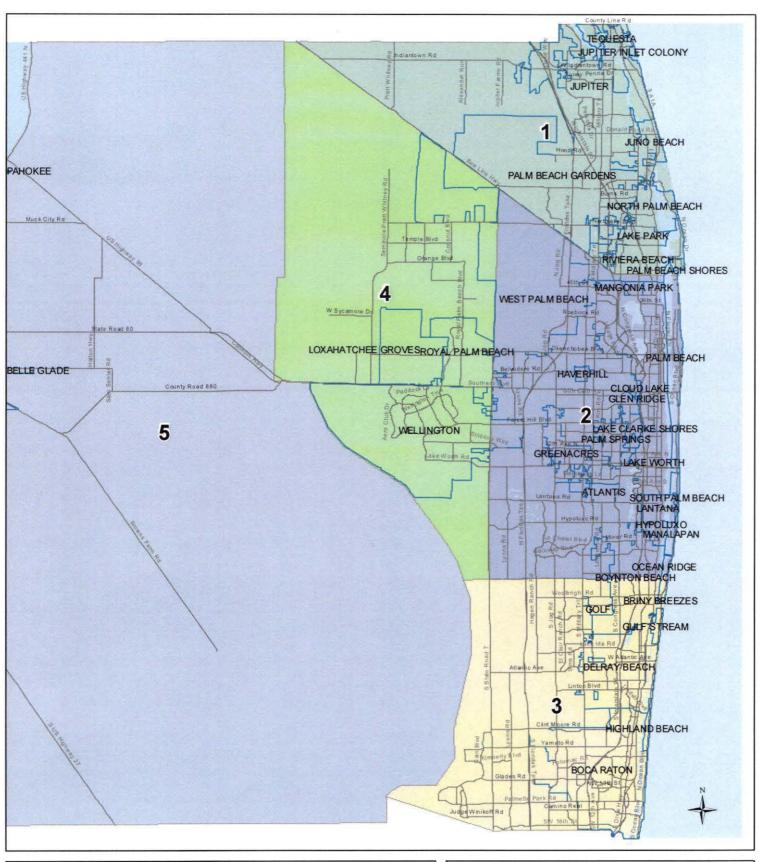
Grand Total

Project Name: Expenditures

Royal Palm Beach High School \$347,000

Grand Total \$347,000



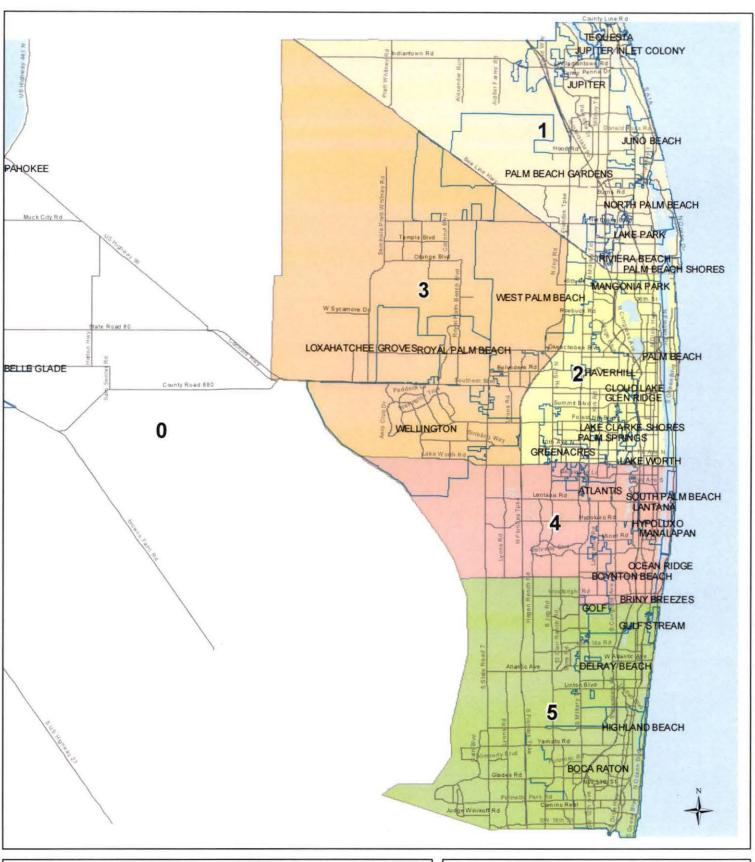






Planning, Zoning and Building Department - GIS 2300 N. Jog Road

2300 N. Jog Road West Palm Beach, FL 33411 (551) 233-5000 pz bmap@pbcgov.org www.pbcgov.com/pzb

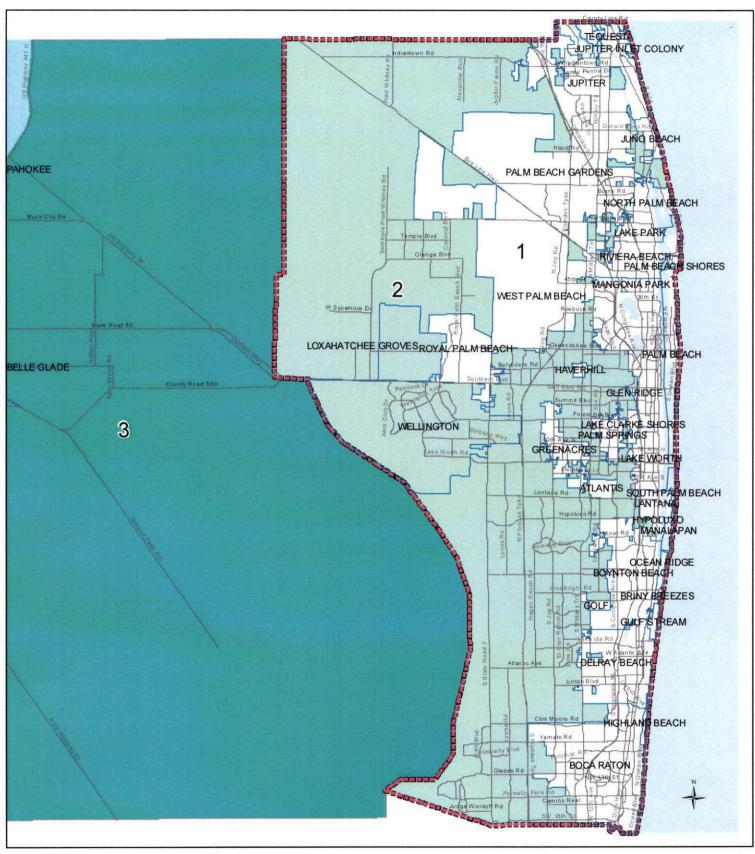


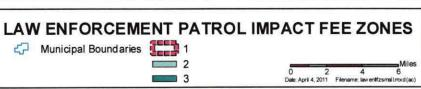




Planning, Zoning and Building Department - GIS

2300 N. Jog Road
West Paim Beach, Ft. 33411
(561) 233-5000
pz bmap@pbcgov.org
www.pbcgov.com/pzb

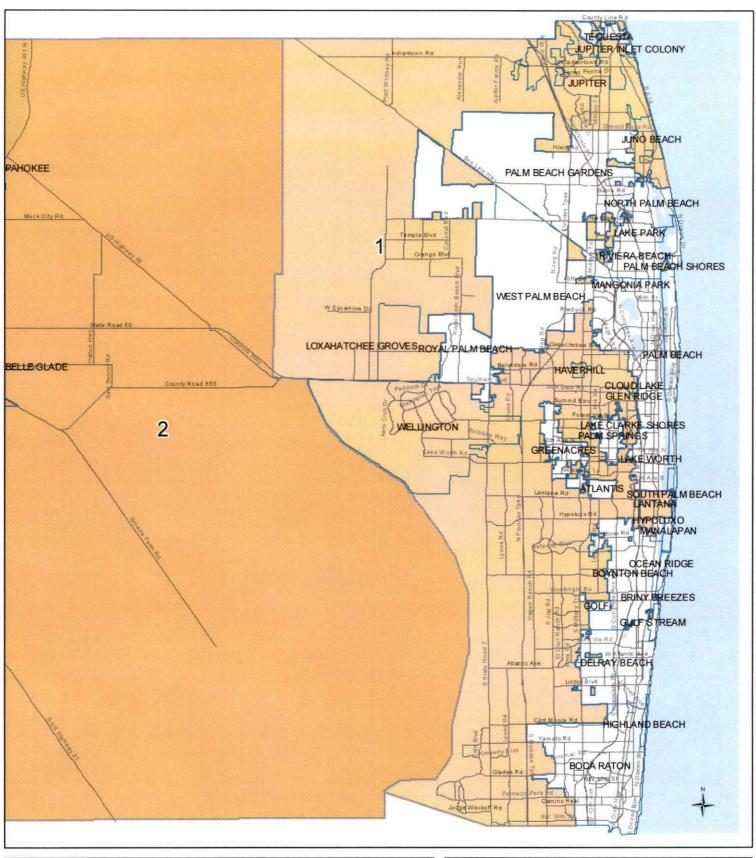






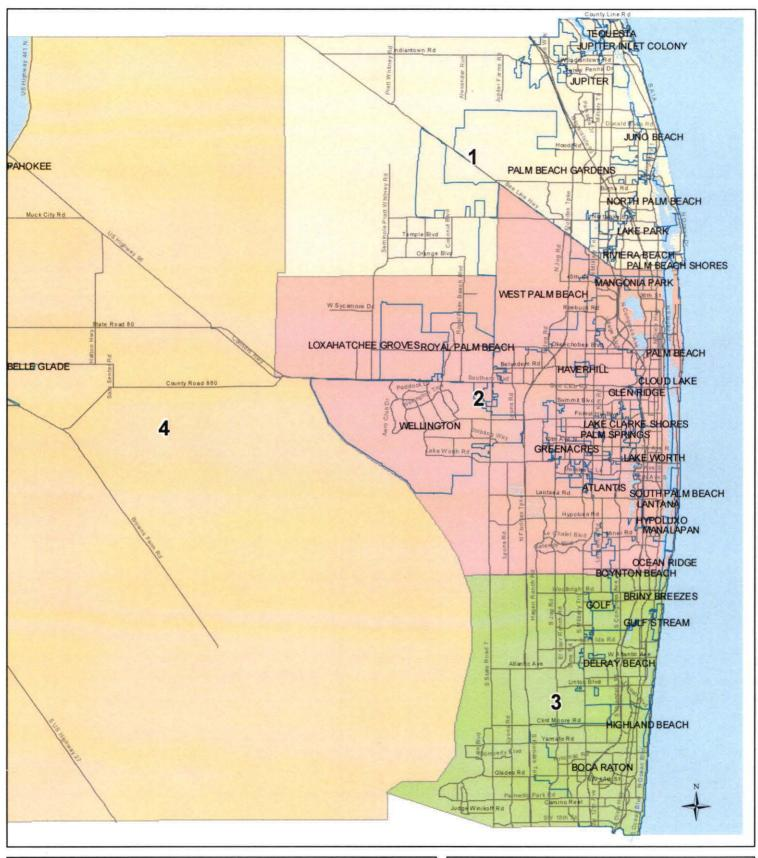
Planning, Zoning and Building Department - GIS

WestPalm Beach, FL 33411 (561) 233-5000 pz.bmap@pbcgov.org www.pbcgov.com/pzb













Planning, Zoning and Building Department - GIS 2300 N. Jog Road West Palm Beach, FL 33411 (551) 233-5000

(561) 233-5000 pz.bmap@pbcgov.org www.pbcgov.com/pzb

