

Board of County Commissioners
Impact Fee Report
For

Fiscal Year 2004

Board of County Commissioners Impact Fee Report For Fiscal Year 2004

INDEX

Page

1 Acknowledgments

Introduction

2 - Introductory Letter

Impact Fee Summary Highlights

- Impact Fee Revenues & Expenditures for Fiscal Year 2004
- 4 Summary of Impact Fee Revenues by Zone
- Summary of Impact Fee Expenditures by Zone
- 6 Summary of Impact Fee Revenues by Municipality
- 7 Credit Summary Report

Impact Fee Historical Trends

- 8 Summary of Impact Fee Revenues by Fiscal Year 1999-2004
- Summary of Impact Fee Expenditures by Fiscal Year 1999-2004

Impact Fee Revenue by Municipality

10-47 - Detail Impact Fee Revenues by Municipality

Impact Fee Expenditures by Benefit Zone

- 48-52 Impact Fee Expenditures for Roads
 - Impact Fee Expenditures for Law Enforcement
 - Impact Fee Expenditures for Fire Rescue
- **55-57** Impact Fee Expenditures for Parks
 - Impact Fee Expenditures for Public Buildings
 - Impact Fee Expenditures for Libraries
- Impact Fee Expenditures for Schools

Impact Fee Benefit Zone Maps

- Impact Fee Benefit Zone Map for Schools
- Impact Fee Benefit Zone Map for Roads
- Impact Fee Benefit Zone Map for Law Enforcement
- Impact Fee Benefit Zone Map for Fire Rescue
- Impact Fee Benefit Zone Map for Parks
- Impact Fee Benefit Zone Map for Public Buildings
- Impact Fee Benefit Zone Map for Libraries

PALM BEACH COUNTY ACKNOWLEDGEMENTS

Special recognition should be given to the following individuals for their effort in coordinating and preparing the 2004 Impact Fee Report.

Office of Financial Management & Budget (in alphabetical order)

Michele A. Bonanni Walter Munchheimer Richard Roberts Willie Swoope Financial Analyst II
Director of Financial Management Division
Director of OFMB

Impact Fee Coordinator

Municipal Collecting Agents (in alphabetical order)

Belle Glade Boca Raton Boynton Beach Briny Breezes Delray Beach Golf Greenacres Juno Beach Jupiter Mangonia Park North Palm Beach **Pahokee** Palm Beach Gardens **Palm Springs** Riviera Beach Royal Palm Beach **South Bay Tequesta** Wellington

Special thanks to:

County Commissioners, County Administrator, and Assistant County Administrators for their continuous support of the Impact Fee Program.

Palm Beach County's PZ&B Building and Accounting Staff for their efforts in collection and accounting of Impact Fees.

Palm Beach County's Information System Services & Finance Department for their continued support of the Impact Fee program.



Office of Financial Management & Budget

100 Australian Avenue West Palm Beach, FL 33406 (561) 233-5025 FAX: (561) 233-5167 www.pbcgov.com

Palm Beach County Board of County Commissioners

Tony Masilotti, Chairman Addie L. Greene, Vice Chairperson Karen T. Marcus Jeff Koons Warren H. Newell Mary McCarty

County Administrator

Burt Aaronson

Robert Weisman

"An Equal Opportunity Affirmative Action Employer

INTEROFFICE MEMORANDUM

TO:

Tony Masilotti, Chair and Members of the

Board of County Commissioners

FROM:

Robert Weisman, P.E.
County Administrator

DATE:

August 11, 2005

SUBJECT: Palm Beach County Impact Fee Report

In accordance with the requirements of the Impact Fee Ordinance, OFMB has prepared the Palm Beach County Impact Fee Report. This year the report is available for review on the Impact Fee Office website. The site may be accessed at www.pbcgov.com/pzb/impact fees/impactfees.htm. On this page, select the Financial Report for Fiscal Year 2004 located along the left side of the page. This report reflects revenues and expenditures for Fiscal Year 2004.

Palm Beach County first established a road impact fee for portions of the County in 1979. In 1988, the Palm Beach County Charter was amended to authorize the County to impose county-wide impact fees. On July 1, 1989, the County made the road impact fee county-wide and on October 1, 1989 imposed additional county-wide impact fees for parks, libraries, law enforcement, fire and rescue, public buildings and schools.

For fiscal year 2004, impact fees generated \$86.8 Million. This report reflects revenue collections by impact fee zone, municipality and fiscal year. It also shows expenditures by project and zone by fiscal year. Funds were only expended on growth-related, new, or expanded capital facilities as shown in the expenditure section of this report.

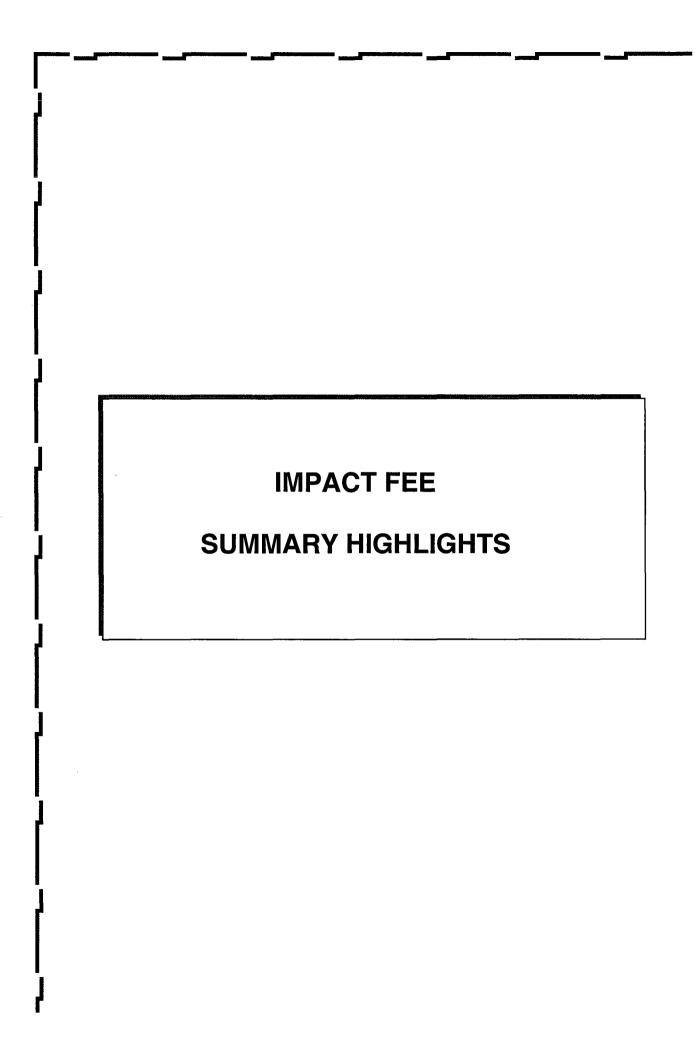
Should you have any questions regarding the report or impact fees in general, please contact Willie M. Swoope at the Palm Beach County Impact Fee Office at (561) 233-5025.

Richard Roberts, Director, OFMB cc:

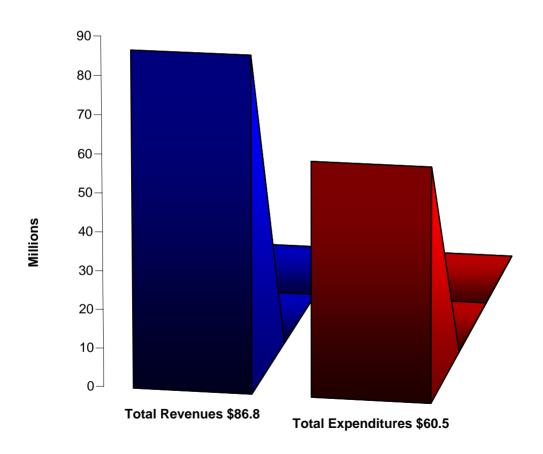
Walter Munchheimer, Director Financial Management Div.

Willie M. Swoope, Impact Fee Coordinator Michele A. Bonanni, Financial Analyst II

City Managers



Impact Fee Revenues & Expenditures For Fiscal Year 2004



Board of County Commissioners Collection of Impact Fees By Zone

| Descriptions | 2004 Actual |
|-----------------------------|----------------|
| School Program | |
| Impact Fee Zone 1 | \$6,064,644 |
| Impact Fee Zone 2 | 4,783,221 |
| Impact Fee Zone 3 | 1,796,733 |
| Impact Fee Zone 4 | 4,362,737 |
| Road Program | |
| Impact Fees Zone 1 | 10,232,780 |
| Impact Fees Zone 2 | 8,177,036 |
| Impact Fees Zone 3 | 13,392,674 |
| Impact Fees Zone 4 | 8,837,294 |
| Impact Fees Zone 5 | 5,725,179 |
| Law Enforcement Program | |
| Law Enforcement Impact Fees | 1,027,644 |
| Fire Rescue Program | |
| Fire Rescue Impact Fees | 3,631,027 |
| Parks Program | |
| Impact Fees Z-1 | 3,939,403 |
| Impact Fees Z-2 | 8,356,399 |
| Impact Fees Z-3 | 1,600,610 |
| Other Programs | |
| Public Building Impact Fees | 2,742,183 |
| Library Impact Fees | 2,096,464 |
| Grand Total | \$86,766,028 |
| Descriptions | 2004 Actuals |
| School | \$17,007,335 |
| Road | 46,364,963 |
| Law Enforcement | 1,027,644 |
| Fire/Rescue | 3,631,027 |
| Parks | 13,896,412 |
| Public Building | 2,742,183 |
| Library | \$2,096,464 |
| Grand Total | \$86,766,028 |

Board of County Commissioners Summary of Impact Fee Expenditures By Zone

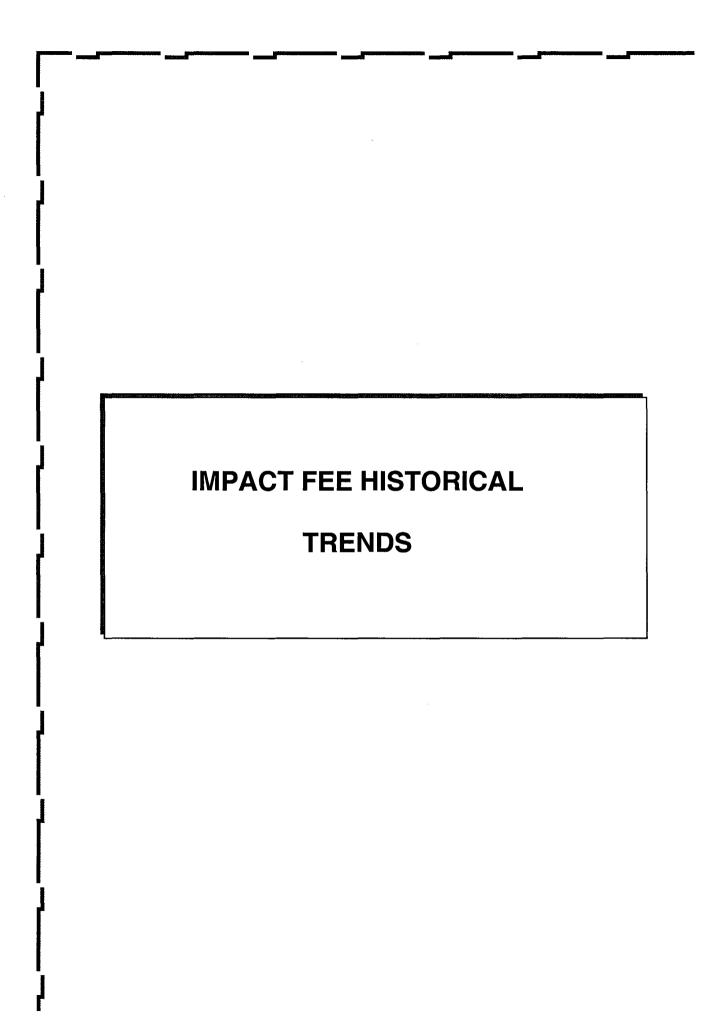
| | 2004 |
|---------------------------------------|--------------|
| Descriptions | Expenditures |
| Roads I/F - Zone 1 | 5,704,062 |
| Roads I/F - Zone 2 | 5,711,454 |
| Roads I/F - Zone 3 | 5,433,689 |
| Roads I/F - Zone 4 | 3,037,128 |
| Roads I/F - Zone 5 | 12,541,543 |
| Law Enforcement | 94,532 |
| Fire Rescue I/F | 1,770,084 |
| Parks I/F Zone 1 | 1,565,808 |
| Parks I/F Zone 2 | 7,201,142 |
| Parks I/F Zone 3 | 5,525,214 |
| Public Building I/F | 2,010,279 |
| Library I/F | 400,794 |
| School I/F Zone 1 | \$1,780,000 |
| School I/F Zone 2 | 3,650,000 |
| School I/F Zone 3 | 1,290,000 |
| School I/F Zone 4 | 2,790,000 |
| Grand Total | \$60,505,729 |
| Summary of Impact Fees | 2004 Actual |
| T T T T T T T T T T T T T T T T T T T | |
| School | \$9,510,000 |
| Roads | 32,427,876 |
| Law | 94,532 |
| Fire Rescue | 1,770,084 |
| Parks | 14,292,164 |
| Public Building | 2,010,279 |
| Library | 400,794 |
| Grand Total | \$60,505,729 |

Board of County Commissioners Summary of Impact Fee Revenue By Municipality

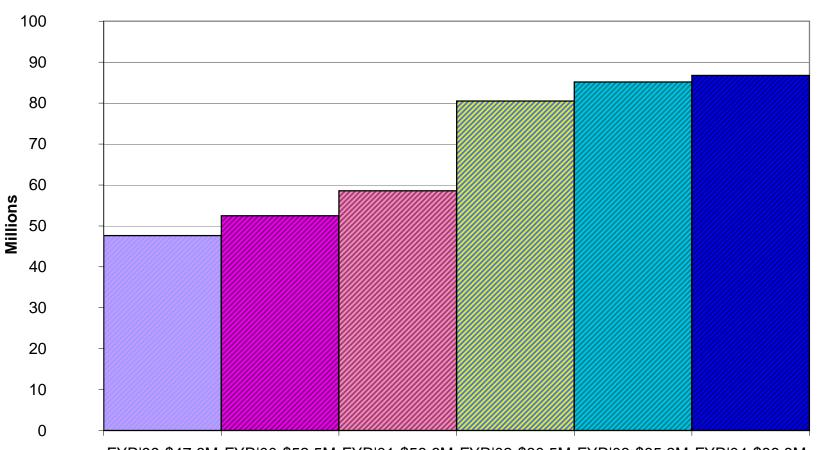
| Descriptions | 2004 Actual |
|-----------------------|----------------|
| A4141- | ΦCC C07 |
| Atlantis | \$66,607 |
| Belle Glade | 3,187 |
| Boca Raton | 582,403 |
| Boynton Beach | 5,144,613 |
| Briny Breeze | 0 |
| Cloud Lake | 0 |
| Delray Beach | 1,771,682 |
| Glen Ridge | 884 |
| Golf | 8,432 |
| Greenacres | 2,057,643 |
| Gulfstream | 14,830 |
| Haverhill | 20,568 |
| Highland Beach | 85,866 |
| Hypoluxo | 186,454 |
| Juno Beach | 239,977 |
| Jupiter | 3,388,799 |
| Jupiter Inlet Colony | 0 |
| Lake Clarke Shores | 2,024 |
| Lake Park | 248,336 |
| Lake Worth | 1,024,907 |
| Lantana | 428,444 |
| Manalapan | 0 |
| Mangonia Park | 32,956 |
| North Palm Beach | 185,653 |
| Ocean Ridge | 20,828 |
| Pahokee | 0 |
| Palm Beach | 19,479 |
| Palm Beach Gardens | 11,945,634 |
| Palm Beach Shores | 1,054 |
| Palm Springs | 1,034,366 |
| Riviera Beach | 2,953,865 |
| Royal Palm Beach | 3,274,199 |
| South Bay | 0 |
| South Palm Beach | 0 |
| Tequesta | 278,297 |
| Unincorporated P.B.C. | 37,214,223 |
| Wellington | 6,780,323 |
| West Palm Beach | 7,749,495 |
| Grand Total | \$86,766,028 |

Palm Beach County Credit Summary Report Fiscal Year 2004

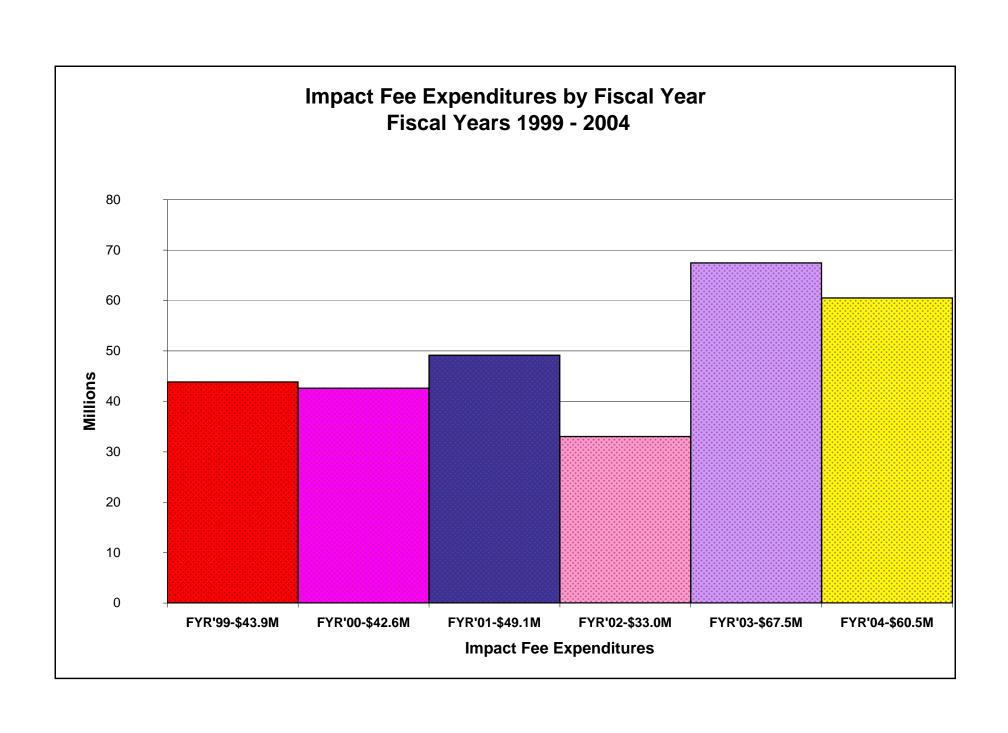
| Impact Fee Components | < Monthly C | redit> | <total< th=""><th>Credit></th><th>Available Credit Balances as of</th></total<> | Credit> | Available Credit Balances as of |
|--------------------------|-------------|--------------|--|-----------------|------------------------------------|
| September 2004 | Allowed | Used | Authorized | Used | September 30, 2004 |
| | | | , | , | |
| Fire Rescue | 0.00 | 0.00 | \$68,666.87 | \$56,482.56 | \$12,184.31 |
| Parks | 0.00 | 0.00 | 4,648,889.36 | 2,960,683.91 | \$1,688,205.45 |
| Schools | 0.00 | 0.00 | 7,509,208.93 | 6,092,089.70 | \$1,417,119.23 |
| Roads | 0.00 | 380,216.49 | 85,174,536.66 | 66,137,634.57 | \$19,036,902.09 |
| Libraries | 0.00 | 0.00 | 6,952.66 | 5,156.98 | \$1,795.68 |
| Public Buildings | 0.00 | 0.00 | 218,483.98 | 181,322.13 | \$37,161.85 |
| Law - County | 0.00 | 0.00 | 1,084.09 | 303.20 | \$780.89 |
| Law - Patrol | 0.00 | 0.00 | 114,323.04 | 93,270.08 | \$21,052.96 |
| Total | \$0.00 | \$380,216.49 | \$97,742,145.59 | \$75,526,943.13 | \$22,215,202.46 |



Impact Fee Revenue by Fiscal Year Fiscal Years 1999 - 2004



FYR'99-\$47.6M FYR'00-\$52.5M FYR'01-\$58.6M FYR'02-\$80.5M FYR'03-\$85.2M FYR'04-\$86.8M **Impact Fee Revenue**



IMPACT FEE REVENUE BY **MUNICIPALITY**

Board of County Commissioners Detail Impact Fee Revenue City of Atlantis

| Descriptions | 2004 Actual |
|----------------------------|--------------------------|
| School I/F Zone 2 | \$8,814 |
| Roads I/F Zone 4 | 47,814 |
| Parks I/F Zone 2 | 7,111 |
| Public Building I/F | 1,735 |
| Library I/F Grand Total | 1,133 \$66,607 |

| Summary of Impact Fees | 2004 Actual |
|------------------------|-------------|
| School | \$8,814 |
| Roads | 47,814 |
| Parks | 7,111 |
| Public Building | 1,735 |
| Library | 1,133 |
| Grand Total | \$66,607 |

Board of County Commissioners Detail Impact Fee Revenue City of Belle Glade

| Descriptions | 2004 Actual |
|----------------------------|-------------------------|
| Public Building I/F | 1,643 |
| Library I/F Grand Total | 1,544 \$3,187 |

| Summary of Impact Fees | 2004 Actual |
|------------------------|-------------|
| | |
| Public Building | 1,643 |
| Library | 1,544 |
| Grand Total | \$3,187 |

Board of County Commissioners Detail Impact Fee Revenue City of Boca Raton

| Descriptions | 2004 Actual |
|---------------------------------|-------------|
| School I/F Zone 3 | \$144,289 |
| Roads I/F Zone 5 | 353,178 |
| Parks I/F Zone 3 | 40,018 |
| Public Building I/F Grand Total | \$582,403 |

| Summary of Impact Fees | 2004 Actual |
|------------------------|-------------|
| School | \$144,289 |
| Roads | 353,178 |
| Parks | 40,018 |
| Public Building | 44,918 |
| Grand Total | \$582,403 |

Board of County Commissioners Detail Impact Fee Revenue City of Boynton Beach

| Descriptions | 2004 |
|---------------------|-------------|
| Descriptions | Actual |
| School I/F Zone 2 | \$755,121 |
| School I/F Zone 3 | 279,754 |
| Roads I/F Zone 4 | 3,026,958 |
| Roads I/F Zone 5 | 312,407 |
| Parks I/F Zone 2 | 395,719 |
| Parks I/F Zone 3 | 160,505 |
| Public Building I/F | 214,149 |
| Grand Total | \$5,144,613 |

| Summary of Impact Fees | 2004 Actual |
|------------------------|-------------|
| School | \$1,034,875 |
| Roads | 3,339,365 |
| Parks | 556,224 |
| Public Building | 214,149 |
| Grand Total | \$5,144,613 |

Board of County Commissioners Detail Impact Fee Revenue Town of Briny Breeze

| Descriptions | 2004 Actual |
|---------------------|----------------|
| School I/F Zone 3 | \$0 |
| Roads I/F Zone 4 | 0 |
| Parks I/F Zone 3 | 0 |
| Public Building I/F | 0 |
| Grand Total | <u></u> |

| Summary of Impact Fees | 2004 Actual |
|------------------------|-------------|
| | |
| School | 0 |
| Roads | . 0 |
| Parks | 0 |
| Public Building | 0 |
| Grand Total | \$0 |

Board of County Commissioners Detail Impact Fee Revenue Town of Cloud Lake

| Descriptions | 2004 Actual |
|----------------------------|-----------------|
| School I/F Zone 2 | \$0 |
| Roads I/F Zone 2 | 0 |
| Law Enforcement I/F | 0 |
| Fire Rescue I/F | 0 |
| Parks I/F Zone 2 | 0 |
| Public Building I/F | 0 |
| Library I/F Grand Total | 0 \$0 |

| Summary of Impact Fees | 2004 Actual |
|------------------------|-------------|
| School | \$0 |
| Roads | 0 |
| Law | 0 |
| Fire Rescue | 0 |
| Parks | 0 |
| Public Building | 0 |
| Library | 0 |
| Grand Total | |

Board of County Commissioners Detail Impact Fee Revenue City of Delray Beach

| Descriptions | 2004 Actual |
|------------------------------------|------------------------------|
| School I/F Zone 3 | \$366,904 |
| Roads I/F Zone 5 | 1,175,848 |
| Parks I/F Zone 3 | 161,495 |
| Public Building I/F Grand Total | 67,435 \$1,771,682 |

| Summary of Impact Fees | 2004 Actual |
|------------------------|-------------|
| School | \$366,904 |
| Roads | 1,175,848 |
| Parks | 161,495 |
| Public Building | 67,435 |
| Grand Total | \$1,771,682 |

Board of County Commissioners Detail Impact Fee Revenue Town of Glen Ridge

| Descriptions | 2004 Actual |
|-------------------------|--------------------|
| School I/F Zone 2 | \$632 |
| Roads I/F Zone 2 | 0 |
| Law Enforcement I/F | 0 |
| Fire Rescue I/F | 0 |
| Parks I/F Zone 2 | 199 |
| Public Building I/F | 19 |
| Library I/F Grand Total | 34 \$884 |

| Summary of Impact Fees | 2004 Actual |
|------------------------|-------------|
| School | \$632 |
| Roads | 0 |
| Law | 0 |
| Fire Rescue | 0 |
| Parks | 199 |
| Public Building | 19 |
| Library | 34 |
| Grand Total | \$884 |

Board of County Commissioners Detail Impact Fee Revenue Village of Golf

| Descriptions | 2004 Actual |
|------------------------------------|----------------|
| School I/F Zone 3 | \$2,723 |
| Roads I/F Zone 5 | 3,532 |
| Law Enforcement I/F | 112 |
| Parks I/F Zone 3 | 1,848 |
| Public Building I/F Grand Total | 217 \$8,432 |

| Summary of Impact Fees | 2004 Actual |
|------------------------|-------------|
| School | \$2,723 |
| Roads | \$3,532 |
| Law | 112 |
| Parks | 1,848 |
| Public Building | 217 |
| Grand Total | \$8,432 |

Board of County Commissioners Detail Impact Fee Revenue City of Greenacres

| Descriptions | 2004Actual |
|-----------------------------------|------------------------------|
| School I/F Zone 2 | \$346,480 |
| Roads I/F Zone 2 Roads I/F Zone 4 | 581,516 651,808 |
| Parks I/F Zone 2 | 372,350 |
| Public Building I/F | 43,747 |
| Library I/F Grand Total | 61,742 \$2,057,643 |

| Summary of Impact Fees | 2004 Actual |
|------------------------|-------------|
| School | \$346,480 |
| Roads | 1,233,324 |
| Parks | 372,350 |
| Public Building | 43,747 |
| Library | 61,742 |
| Grand Total | \$2,057,643 |

Board of County Commissioners Detail Impact Fees Revenue Town of Gulfstream

| Descriptions | 2004 Actual |
|---------------------------------|------------------------|
| School I/F Zone 3 | \$4,173 |
| Road I/F Zone 5 | 7,524 |
| Parks I/F Zone 3 | 2,801 |
| Public Buildings Grand Total | 332 \$14,830 |

| Summary of Impact Fees | 2004 Actual |
|------------------------|-------------|
| School | \$4,173 |
| Roads | 7,524 |
| Parks | 2,801 |
| Public Buildings | 332 |
| Grand Total | \$14,830 |

Board of County Commissioners Detail Impact Fee Revenue Town of Haverhill

| Descriptions | 2004 Actual |
|---------------------|-------------|
| School I/F Zone 2 | \$3,564 |
| Roads I/F Zone 2 | 10,595 |
| Law Enforcement I/F | 338 |
| Fire Rescue I/F | 1,256 |
| Parks I/F Zone 2 | 3,782 |
| Public Building I/F | 461 |
| Library I/F | 572 |
| Grand Total | \$20,568 |

| Summary of Impact Fees | 2004 Actual |
|------------------------|-------------|
| | |
| School | \$3,564 |
| Roads | 10,595 |
| Law | 338 |
| Fire Rescue | 1,256 |
| Parks | 3,782 |
| Public Building | 461 |
| Library | 572 |
| Grand Total | \$20,568 |

Board of County Commissioners Detail Impact Fee Revenue Town of Highland Beach

| Descriptions | 2004 Actual |
|------------------------------------|--------------------------|
| School I/F Zone 3 | \$19,943 |
| Roads I/F Zone 5 | 45,911 |
| Parks I/F Zone 3 | 17,645 |
| Public Building I/F Grand Total | 2,367 \$85,866 |

| Summary of Impact Fees | 2004 Actual |
|------------------------|-------------|
| School | \$19,943 |
| Roads | \$45,911 |
| Parks | 17,645 |
| Public Building | 2,367 |
| Grand Total | \$85,866 |

Board of County Commissioners Detail Impact Fee Revenue Town of Hypoluxo

| Descriptions | 2004 Actual |
|----------------------------|---------------------------|
| School I/F Zone 2 | \$35,783 |
| Roads I/F Zone 4 | 93,942 |
| Parks I/F Zone 2 | 44,551 |
| Public Building I/F | 5,492 |
| Library I/F Grand Total | 6,686 \$186,454 |

| Summary of Impact Fees | 2004 Actual |
|------------------------|-------------|
| School | \$35,783 |
| Roads | 93,942 |
| Parks | 44,551 |
| Public Building | 5,492 |
| Library | 6,686 |
| Grand Total | \$186,454 |

Board of County Commissioners Detail Impact Fee Revenue Town of Juno Beach

| Descriptions | 2004 Actual |
|-------------------------|---------------------------|
| School I/F Zone 1 | \$41,423 |
| Roads I/F Zone 1 | 123,789 |
| Fire Rescue I/F | 17,111 |
| Parks I/F Zone 1 | 42,549 |
| Public Building I/F | 6,770 |
| Library I/F Grand Total | 8,335 \$239,977 |

| Summary of Impact Fees | 2004 Actual |
|------------------------|------------------|
| School | \$41 ,423 |
| Roads | 123,789 |
| Fire Rescue | 17,111 |
| Parks | 42,549 |
| Public Building | 6,770 |
| Library | 8,335 |
| Grand Total | \$239,977 |

Board of County Commissioners Detail Impact Fee Revenue Town of Jupiter

| Descriptions | 2004 Actual |
|----------------------------|-------------------------------|
| School I/F Zone 1 | \$536,207 |
| Roads I/F Zone 1 | 1,866,875 |
| Fire Rescue I/F | 364,429 |
| Parks I/F Zone 1 | 324,753 |
| Public Building I/F | 167,185 |
| Library I/F Grand Total | 129,350 \$3,388,799 |

| Summary of Impact fees | 2004 Actual |
|------------------------|-------------|
| | 0.53 < 305 |
| School | \$536,207 |
| Roads | 1,866,875 |
| Fire Rescue | 364,429 |
| Parks | 324,753 |
| Public Building | 167,185 |
| Library | 129,350 |
| Grand Total | \$3,388,799 |

Board of County Commissioners Detail Impact Fee Revenue Town of Jupiter Inlet Colony

| Descriptions | 2004 Actual |
|----------------------------|-----------------|
| School I/F Zone 1 | \$0 |
| Parks I/F Zone 1 | 0 |
| Public Building I/F | 0 |
| Library I/F Grand Total | 0 \$0 |

| Summary of Impact Fees | 2004 Actual |
|------------------------|-------------|
| School | \$0 |
| Parks | 0 |
| Public Building | 0 |
| Library | 0 |
| Grand Total | \$0 |

Board of County Commissioners Detail Impact Fee Revenue Town of Lake Clarke Shores

| Descriptions | 2004 Actual |
|----------------------------|----------------------|
| School I/F Zone 2 | \$1,320 |
| Roads I/F Zone 2 | 0 |
| Fire Rescue I/F | 0 |
| Parks I/F Zone 2 | 554 |
| Public Building I/F | 63 |
| Library I/F Grand Total | 87 \$2,024 |

| Summary of Impact Fees | 2004 Actual |
|------------------------|-------------|
| School | \$1,320 |
| Roads | \$0 |
| Fire Rescue | 0 |
| Parks | 554 |
| Public Building | 63 |
| Library | 87 |
| Grand Total | \$2,024 |

Board of County Commissioners Detail Impact Fee Revenue Town of Lake Park

| Descriptions | 2004 Actual |
|------------------------------------|---------------------------|
| School I/F Zone 1 | \$2,445 |
| Roads IF Zone 1 | 235,176 |
| Parks I/F Zone 1 | 1,585 |
| Public Building I/F Grand Total | 9,130 \$248,336 |

| Summary of Impact Fees | 2004 Actual |
|------------------------|-------------|
| School | \$2,445 |
| Roads | 235,176 |
| Parks | 1,585 |
| Public Building | 9,130 |
| Grand Total | \$248,336 |

Board of County Commissioners Detail Impact Fee Revenue City of Lake Worth

| Descriptions | 2004 Actual |
|--------------------------------------|------------------------------|
| School I/F Zone 2 | \$244,436 |
| Roads I/F Zone 2 Roads I/F Zone 4 | 499,370 148,774 |
| Fire Rescue | 2,348 |
| Parks I/F Zone 2 | 99,109 |
| Public Building I/F Grand Total | 30,870 \$1,024,907 |

| Summary of Impact Fees | 2004 Actual |
|------------------------|-------------|
| School | \$244,436 |
| Roads | 648,144 |
| Parks | 99,109 |
| Public Building | 30,870 |
| Grand Total | \$1,024,907 |

Board of County Commissioners Detail Impact Fee Revenue Town of Lantana

| Descriptions | 2004 <u>Actual</u> |
|---------------------------------|----------------------------|
| School I/F Zone 2 | \$76,987 |
| Roads I/F Zone 4 | 291,055 |
| Fire Rescue I/F | 19,726 |
| Parks I/F Zone 2 | 30,332 |
| Public Building I/F Grand Total | 10,344 \$428,444 |

| Summary of Impact Fees | 2004 Actual |
|------------------------|-------------|
| School | \$76,987 |
| Roads | 291,055 |
| Fire Rescue | 19,726 |
| Parks | 30,332 |
| Public Building | 10,344 |
| Grand Total | \$428,444 |

Board of County Commissioners Detail Impact Fee Revenue Town of Manalapan

| Descriptions | 2004 Actual |
|---------------------------------|-----------------|
| School I/F Zone 2 | \$0 |
| Roads I/F Zone 4 | 0 |
| Parks I/F Zone 2 | 0 |
| Public Building I/F Grand Total | 0 \$0 |

| Summary of Impact Fees | 2004 Actual |
|------------------------|-------------|
| School | \$0 |
| Roads | 0 |
| Parks | 0 |
| Public Building | 0 |
| Grand Total | <u>\$0</u> |

Board of County Commissioners Detail Impact Fee Revenue Town of Mangonia Park

| Descriptions | 2004 Actual |
|----------------------------|-------------|
| School I/F Zone 2 | \$0 |
| Roads I/F Zone 2 | 31,960 |
| Parks I/F Zone 2 | 0 |
| Public Building I/F | 996 |
| Library I/F Grand Total | \$32,956 |

| Summary of Impact Fees | 2004 Actual |
|------------------------|-------------|
| School | \$0 |
| Roads | 31,960 |
| Parks | 0 |
| Public Building | 996 |
| Library | 0 |
| Grand Total | \$32,956 |

Board of County Commissioners Detail Impact Fee Revenue Village of North Palm Beach

| Descriptions | 2004 Actual |
|------------------------------------|---------------------------|
| School I/F Zone 1 | \$22,626 |
| Roads I/F Zone 1 | 147,472 |
| Parks I/F Zone 1 | 11,664 |
| Public Building I/F Grand Total | 3,891 \$185,653 |

| Summary of Impact Fees | 2004 Actual |
|------------------------|-------------|
| School | \$22,626 |
| Roads | 147,472 |
| Parks | 11,664 |
| Public Building | 3,891 |
| Grand Total | \$185,653 |

Board of County Commissioners Detail Impact Fee Revenue Town of Ocean Ridge

| Descriptions | 2004 Actual |
|---------------------|-------------|
| School I/F Zone 2 | \$637 |
| School I/F Zone 3 | 7,308 |
| Roads I/F Zone 4 | 7,985 |
| Parks I/F Zone 2 | 275 |
| Parks I/F Zone 3 | 3,415 |
| Public Building I/F | 477 |
| Library I/F | 731 |
| Grand Total | \$20,828 |

| Summary of Impact Fees | 2004 Actual |
|------------------------|-------------|
| | |
| School | \$7,945 |
| Roads | 7,985 |
| Parks | 3,690 |
| Public Building | 477 |
| Library | 731 |
| Grand Total | \$20,828 |

Board of County Commissioners Detail Impact Fee Revenue City of Pahokee

| Descriptions | 2004 Actual |
|----------------------------|-----------------|
| Public Building I/F | 0 |
| Library I/F Grand Total | 0 \$0 |

| Summary of Impact Fees | 2004 Actual |
|------------------------|-------------|
| D 11: D 31: | |
| Public Building | 0 |
| Library | 0 |
| Grand Total | \$0 |

Board of County Commissioners Detail Impact Fee Revenue Town of Palm Beach

| Descriptions | 2004 <u>Actual</u> |
|---------------------|-----------------------|
| School I/F Zone 2 | \$8,865 |
| Roads I/F Zone 1 | 0 |
| Roads I/F Zone 2 | 7,985 |
| Roads I/F Zone 4 | 0 |
| Parks I/F Zone 2 | 2,151 |
| Public Building I/F | 478 |
| Grand Total | \$19,479 |

| Summary of Impact Fees | 2004 Actual |
|------------------------|-------------|
| School | \$8,865 |
| Roads | 7,985 |
| Parks | 2,151 |
| Public Building | 478 |
| Grand Total | \$19,479 |

Board of County Commissioners Detail Impact Fee Revenue City of Palm Beach Gardens

| Descriptions | 2004 Actual |
|----------------------------|--------------------------------|
| School I/F Zone 1 | \$4,311,745 |
| Roads I/F Zone 1 | 4,655,039 |
| Parks I/F Zone 1 | 2,090,447 |
| Public Building I/F | 425,608 |
| Library I/F Grand Total | 462,795 \$11,945,634 |

| Summary of Impact Fees | 2004 Actual |
|------------------------|--------------|
| School | \$4,311,745 |
| Roads | 4,655,039 |
| Parks | 2,090,447 |
| Public Building | 425,608 |
| Library | 462,795 |
| Grand Total | \$11,945,634 |

Board of County Commissioners Detail Impact Fee Revenue Town of Palm Beach Shores

| Descriptions | 2004 Actual |
|----------------------------|----------------------|
| School I/F Zone 1 | \$689 |
| Roads I/F Zone 1 | 0 |
| Parks I/F Zone 1 | 268 |
| Public Building I/F | 44 |
| Library I/F Grand Total | 53 \$1,054 |

| Summary of Impact Fees | 2004 Actual |
|------------------------|-------------|
| School | \$689 |
| Roads | 0 |
| Parks | 268 |
| Public Building | 44 |
| Library | 53 |
| Grand Total | \$1,054 |

Board of County Commissioners Detail Impact Fee Revenue Village of Palm Springs

| Descriptions | 2004 Actual |
|-------------------|----------------|
| School I/F Zone 2 | \$169,571 |
| Roads I/F Zone 2 | 664,359 |
| Parks I/F Zone 2 | 176,020 |
| Public Building | 24,416 |
| Grand Total | \$1,034,366 |

| Summary of Impact Fees | 2004 Actual |
|------------------------|-------------|
| School | \$169,571 |
| Roads | 664,359 |
| Parks | 176,020 |
| Public Building | 24,416 |
| Grand Total | \$1,034,366 |

Board of County Commissioners Detail Impact Fee Revenue City of Riviera Beach

| Descriptions | 2004 Actual |
|---------------------|-------------|
| School I/F Zone 1 | \$691,622 |
| School I/F Zone 2 | 6,488 |
| Roads I/F Zone 1 | 1,857,491 |
| Roads I/F Zone 2 | 17,360 |
| | |
| Parks I/F Zone 1 | 293,910 |
| Parks I/F Zone 2 | 3,683 |
| Public Building I/F | 83,311 |
| Grand Total | \$2,953,865 |

| Summary of Impact Fees | 2004 Actual |
|------------------------|-------------|
| School | \$698,110 |
| Roads | 1,874,851 |
| Parks | 297,593 |
| Public Building | 83,311 |
| Grand Total | \$2,953,865 |

Board of County Commissioners Detail Impact Fee Revenue Village of Royal Palm Beach

| Descriptions | 2004 Actual |
|----------------------------|-------------------------------|
| School I/F Zone 4 | \$862,100 |
| Roads I/F Zone 3 | 1,677,861 |
| Parks I/F Zone 2 | 522,788 |
| Public Building I/F | 94,189 |
| Library I/F Grand Total | 117,261 \$3,274,199 |

| Summary of Impact Fees | 2004 Actual |
|------------------------|-------------|
| School | \$862,100 |
| Roads | 1,677,861 |
| Parks | 522,788 |
| Public Building | 94,189 |
| Library | 117,261 |
| Grand Total | \$3,274,199 |

Board of County Commissioners Detail Impact Fee Revenue City of South Bay

| Descriptions | 2004 Actual |
|----------------------------|--------------|
| Public Building I/F | 0 |
| Library I/F Grand Total | <u>0</u> |
| | |
| Summary of Impact Fees | 2004 Actual |

Board of County Commissioners Detail Impact Fee Revenue Town of South Palm Beach

| Descriptions | 2004 Actual |
|--------------------------------------|----------------|
| School I/F Zone 2 | \$0 |
| Roads I/F Zone 2 Roads I/F Zone 4 | 0 0 |
| Fire Rescue | 0 |
| Parks I/F Zone 2 | 0 |
| Public Building I/F Grand Total | <u>0</u> |

| Summary of Impact Fees | 2004 Actual |
|------------------------|-------------|
| School | \$0 |
| Roads | 0 |
| Fire Rescue | 0 |
| Parks | 0 |
| Public Building | 0 |
| Grand Total | |

Board of County Commissioners Detail Impact Fee Revenue Village of Tequesta

| Descriptions | 2004 Actual |
|----------------------------|---------------------------|
| School I/F Zone 1 | \$23,245 |
| Roads I/F Zone 1 | 230,701 |
| Parks I/F Zone 1 | 14,539 |
| Public Building I/F | 6,596 |
| Library I/F Grand Total | 3,216 \$278,297 |

| Summary of Impact Fees | 2004 Actual |
|------------------------|-------------|
| School | \$23,245 |
| Roads | 230,701 |
| Parks | 14,539 |
| Public Building | 6,596 |
| Library | 3,216 |
| Grand Total | \$278,297 |

Board of County Commissioners Detail Impact Fee Revenues Unincorporated Palm Beach County

| Impact Fee Zones | 2004 Actuals |
|----------------------------|-----------------|
| | |
| School I/F Zone 1 | \$404,592 |
| School I/F Zone 2 | 2,208,308 |
| School I/F Zone 3 | 1,001,688 |
| School I/F Zone 4 | 1,210,800 |
| Roads I/F Zone 1 | 1,116,238 |
| Roads I/F Zone 2 | 3,087,541 |
| Roads I/F Zone 3 | 8,241,045 |
| Roads I/F Zone 4 | 4,411,268 |
| Roads I/F Zone 5 | 3,826,780 |
| Law Enforcement I/F Zone 2 | 827,588 |
| Fire Rescue I/F | 2,541,670 |
| Parks I/F Zone 1 | 982,766 |
| Parks I/F Zone 2 | 4,146,101 |
| Parks I/F Zone 3 | 1,212,885 |
| Public Building I/F | 1,005,563 |
| Library I/F | 989,390 |
| Grand Total | \$37,214,223 |

| Summary of Unincorporated P.B. County | 2004 Actual |
|---------------------------------------|--------------|
| | |
| School | \$4,825,388 |
| Roads | 20,682,872 |
| Law | 827,588 |
| Fire Rescue | 2,541,670 |
| Parks | 6,341,752 |
| Public Building | 1,005,563 |
| Library | 989,390 |
| Grand Total | \$37,214,223 |

Board of County Commissioners Detail Impact Fee Revenue Village of Wellington

| Descriptions | 2004 Actual |
|-----------------------------------|-------------------------------|
| School I/F Zone 4 | \$1,958,827 |
| Roads I/F Zone 3 Roads I/F Zone 4 | 1,889,851 157,689 |
| Law Enforcement I/F | 199,605 |
| Fire Rescue | 684,488 |
| Parks I/F Zone 2 | 1,345,541 |
| Public Building I/F | 230,788 |
| Library I/F Grand Total | 313,534 \$6,780,323 |

| Summary of Impact Fees | 2004 Actual |
|------------------------|-------------|
| School | \$1,958,827 |
| Roads | 2,047,540 |
| Law | 199,605 |
| Fire Rescue | 684,488 |
| Parks | 1,345,541 |
| Public Building | 230,788 |
| Library | 313,534 |
| Grand Total | \$6,780,323 |

Board of County Commissioners Detail Impact Fee Revenue City of West Palm Beach

| | 2004 |
|------------------------|-------------|
| Descriptions | Actual |
| School I/F Zone 2 | \$916,215 |
| School I/F Zone 4 | 331,009 |
| Roads I/F Zone 2 | 3,276,349 |
| Roads I/F Zone 3 | 1,583,918 |
| Parks I/F Zone 1 | 176,921 |
| Parks I/F Zone 2 | 1,206,133 |
| Public Building I/F | 258,950 |
| Grand Total | \$7,749,495 |
| Summary of Impact Fees | 2004 Actual |
| School | \$1,247,224 |
| Roads | 4,860,267 |
| Parks | 1,383,054 |
| Public Building | 258,950 |
| Grand Total | \$7,749,495 |

IMPACT FEE EXPENDITURES BY **BENEFIT ZONE**

| Project Name: | 2004 Expenditures |
|--------------------------------------|----------------------|
| 13th St/Old Dixie Hwy To US1 | \$688,188 |
| Donald Ross-Prosp FMS/US1 Mitg | 117 |
| Northlake Reliever-Garden/Congr | 838 |
| Roosevelt-Indiantown/Martin Co | 1,703,859 |
| Water Tower-Congress/Old Dixie | 33,245 |
| Northlake Reliever - Military/Grdn | 2,423,864 |
| Park Ave W/13th St To Old Dixie Hwy | 2,736 |
| Old Dixie Hwy/Park Ave-Northlake | 450,229 |
| Donald Ross Rd/Alternate A1A | 226,849 |
| Indiantown Rd/I-95 Interchange Study | 2,336 |
| Alt A1A/T Penna Dr to Indntwn | 3,600 |
| Jog Rd/Hood Rd to Donald Ross | 66,560 |
| Alt A1A/F Small Rd-Toney Penna | 22,340 |
| Silver Bch Rd/E of Con-Old Dix | 79,301 |
| Grand Total | \$5,704,062 |

2004

| Project Name: | Expenditures |
|---|--------------|
| | |
| 45th St @ Australian | \$85,162 |
| Gun Club Rd-Kirk Rd/Congress | 90,000 |
| Roebuck Rd - Jog Rd /Haverhill | 2,357,681 |
| 10th Ave N-Military/Congress | 988,378 |
| Haverhill Rd - 45th St./Beeline Hwy. | 72,789 |
| Okeechobee Blvd & Australian Blvd Int | 106,115 |
| Summit Blvd @ Haverhill Rd | 31,810 |
| Summit Blvd @ Congress Ave | 47,872 |
| Forest Hill Blvd @ Jog Road | 24,704 |
| 10th Ave N/Congress To I-95 | 242,724 |
| Lyons/N of Frst Hll to S of 80 | 1,456,123 |
| 45th/Jog Rd to Haverhill | 194,811 |
| Westgate Ave/Congress Ave to Australian | 2,545 |
| Australian Ave/Blue Heron Dr To Old Dixie Hwy | 2,312 |
| Haverhill Rd/N of Caribbean To Beeline Hwy | 8,428 |
| Grand Total | \$5,711,454 |

| Project Name: | 2004 Expenditures |
|--|----------------------|
| | |
| Northlake BI/Sem Pratt-Coconut | \$8,476 |
| Okeechobee Blvd/Seminole Pratt to E of Folsom | 2,515 |
| Lake Worth Rd/Lyons Rd Inter. | 675,317 |
| Jog Rd - Okeechobee/Roebuck | 300 |
| Roebuck Rd - Jog Rd/Haverhill | 3,128,356 |
| Northlake - Coconut Blvd/Ibis | 3,575 |
| Seminole Pratt - Northlake/Beeline | 501,003 |
| Persimmon-E End Connect/Okeechobee | 485,958 |
| Jog Rd - Roebuck Rd/45th St | 156,832 |
| Seminole Pratt-Okeechobee/Sycamore | 132,605 |
| Seminole PW - SR 80/Okeechobee | 35,801 |
| Seminole PW - Sycamore/Orange | 56,558 |
| Seminole PW - Orange/Northlake | 13,684 |
| Okeechobee-W of SR7/E of Jog | 2,355 |
| Forest Hill Blvd/Wellington Trace to SR80 | 22,924 |
| Roebuck Rd-1 Mile West of Jog Rd to Jog Rd | 9,000 |
| Grnview Shr/S Shore to Well Tr | 31,101 |
| SR 7/S of LW Rd - No of Southern | 161,661 |
| Persimmon Blvd North Ext/110th Ave to Northlake Blvd | 5,668 |
| Grand Total | \$5,433,689 |

| Project Name: | 2004 Expenditures |
|--|----------------------|
| Fearnley Rd@Hagen Ranch Align | \$31,017 |
| Gateway BlvdMilitary Trl./Congress | 208 |
| Congress/Lantana To Melaleuca | 26,161 |
| Lantana-Military /Congress 6 Ln | 18,529 |
| Lawrence Rd-Gateway/Hypoluxo | 1,080 |
| Lantana Rd - SR 7/Grand Lacuna | 251,394 |
| Haverhill Rd/LWDD L-19 Canal To Hypoluxo | 2,478 |
| Lawrence - Boynton Beach/Gateway | 52,986 |
| Jog Rd-Hypoluxo/Melaleuca | 5,566 |
| Lantana Rd - Jog Rd/Military Trl | 1,314,109 |
| Haverhill Rd - Hypoluxo/L17 Canal | 904,912 |
| Hypoluxo Rd/E of Lyons Rd To W of Hagen Ranch Rd | 2,525 |
| Hypoluxo - Military Trl./Congress | 20,024 |
| Melaleuca Lane - Jog/Haverhill | 14,440 |
| Congress - Hypoluxo - Lantana | 131,100 |
| Lake Worth and Military Trail | 454 |
| Congress-Melaleuca/Lake Worth | 127,814 |
| Hypoluxo Rd/Jog Rd to Military | 132,331 |
| Grand Total | \$3,037,128 |

2004

| Project Name: | Expenditures |
|--|--------------|
| Linton Blvd-Military/Congress | \$2,417,531 |
| Jog-W Atlantic Ave/S of Lk Ida | 96,228 |
| Clint Moore@Cong Rt Turn Lns C | 50 |
| Hagen Ranch - W Atlantic/Boynton Bch | 1,425,639 |
| Old Dixie Hwy/Yamato Rd To Linton Blvd | 1,764 |
| Cain Blvd/Glades Rd to Yamato | 4,957 |
| Lake Ida - Military Tr/Congress | 37 |
| Woolbright - Jog Rd to Military | 25,397 |
| Clint Moore - SR 7/Jog Rd | 7,116,628 |
| Lyons Rd - Glades Rd/Yamato Rd | 33,235 |
| Boca Rio - Palmetto Park/Glades | 33,979 |
| Jog - Glades/Clintmoore | 48,403 |
| Glades/W of Powerline to E | 45,506 |
| Woolbright/Hagen Ranch to Jog Rd | 955,856 |
| Lyons Rd/Brwd - PBC Ln to SW 18 | 196,550 |
| Hagen Ranch @ West Atlantic | 29,327 |
| Palmetto Pk Rd/W of Pwrlne-I95 | 110,456 |
| Grand Total | \$12,541,543 |

Board of County Commissioners Impact Fees Expenditures Law Enforcement

Project Name:

2004 Expenditures

PBSO West Acreage Substation **PBSO** W Boynton Regional Center Grand Total

36,345 58,187 \$94,532

Board of County Commissioners Impact Fees Expenditures Fire Rescue

2004
Project Name: Expenditures

Training Facility
West Lantana Station
Stations 36 Replacement
W. Boynton Sta Emerg Apparatus
Station 22 Replacement
Station 56
Minto Station
Grand Total

\$341 308,148 482,211 447,397 51,850 8,572 471,565 \$1,770,084

Board of County Commissioners Impact Fees Expenditures Parks & Recreation Zone 1

| Project Name: | 2004 Expenditures |
|----------------------------------|----------------------|
| Riverbend/Reese Grove Pk -I | 234,192 |
| Riverbend/Reese Grove Pk Ph II | \$448,945 |
| Ocean Cay Park | 9,311 |
| Dubois Park Restroom Replacement | 243 |
| Jupiter Farms Park Improvement | 75,894 |
| District Park "F" Phase II | 6,919 |
| Jupiter Beach Restroom Replace | 130,847 |
| Diamondhead/Radnor Park | 3,340 |
| Jupiter Farms Community Park | 572,341 |
| Jup. Farms Park Equestrian Fac | 7 |
| Phil Foster Park Renovation | 37,853 |
| Jupiter Park Beach Expansion | 3,994 |
| Ocean Cay Park Phase I | 41,922 |
| Grand Total | \$1,565,808 |

Board of County Commissioners Impact Fees Expenditures Parks & Recreation Zone 2

| Project Name: | 2004 Expenditures |
|---------------------------------------|----------------------|
| District Park B-Acquisition & Devel | \$92,013 |
| Junior Golf Course | 119,205 |
| Santaluces Ath Cmplx - Fld Lghts | 73,477 |
| Okeeheelee Park Nature Center Exhib | 718 |
| Okeeheelee Golf Course Improvements | 75,215 |
| John Prince Park Improvements | 371,707 |
| John Prince Park Admin Bldg | 141,752 |
| Cholee Park | 218,893 |
| Peanut Island Design & Development | 2,629,499 |
| Ocean Inlet Park Improvements | 194,382 |
| John Prince Park/LW Rd Phase I | 102,700 |
| John Prince Park/LW Rd Area | 112,333 |
| Lake Lytal Pool - Face Enhancement | 13,776 |
| Lake Lytal Park Improvements | 69,278 |
| Sansbury Way Park | 1,358 |
| Therapeutic Recreation Complex | 340,699 |
| Okeeheelee Park Improvements | 51,106 |
| Calypso Bay Wtrpk Improve/Ph I | 17,279 |
| Okeeheelee Park Improvements Phase II | 396,461 |
| Okeeheelee Park Boat Ramp | 87,050 |
| Okeeheelee Dog Park | 290,092 |
| R.G. Kreusler Park Improve | 2,865 |
| District Park "F" Phase II | 295,735 |
| Jim Brandon Equestrian Center | 1,323,010 |
| John Prince Park Campgrounds Improve | 10,055 |
| J Prince Pk Admin. Bldg Ph II | 92,457 |
| Peanut Island Wastewater Syst | 23,887 |
| J. Prince Park North Restroom | 18,385 |
| Okeeheelee Parking Lot & Lghtg | 15,288 |
| Lantana Landfill Dist Pk Ph I | 410 |
| Seminole Palms Park Improvement | 20,057 |
| Grand Total | \$7,201,142 |

Board of County Commissioners Impact Fees Expenditures Parks & Recreation Zone 3

| Project Name: | 2004 Expenditures |
|------------------------------------|----------------------|
| | |
| Aquacrest Pool-Facilty Enhance | \$14,077 |
| Gulfstream Development | 5,050 |
| Green Cay Nature Center | 1,108,145 |
| S. County Regional Tennis Ctr. | 367,805 |
| Morakami Park Rsrc Ctr & Infra Imp | 28,556 |
| Morakami Pk Entrance Improve | 58,079 |
| Morakami Museum Kiosk | 6,545 |
| Coconut Cove Waterpark Improv | 14,357 |
| South County Regional Park | 225,978 |
| Caloosa Park Improvements | 12,909 |
| Southwinds GC/Clubhouse Expntn | 5,969 |
| District Park E Design & Dev | 289,687 |
| Milani Park | 3,570 |
| S. County Regional Park Parcel A | 3,384,487 |
| Grand Total | \$5,525,214 |

Board of County Commissioners Impact Fees Expenditures Public Building

Project Name:

Field Operations & Support Ctr S. Cnty Courthouse Expansion County Industrial Facility Vista Center Parcel 22 Bldg N. County Gov Ctr-Phase II Grand Total

| Expenditures |
|--------------|
| \$395,321 |
| 80,580 |
| 207,199 |
| 1,302,978 |
| 24,201 |
| \$2,010,279 |

2004

Board of County Commissioners Impact Fees Expenditures Library

Project Name:

2004 Expenditures

Acreage Branch
Jupiter Branch/Expansion
Grand Total

\$263,972 136,822 \$400,794

Project Name:

2004 Expenditures

Beacon Cove Elementary

\$1,780,000

Grand Total

\$1,780,000

Project Name:
Expenditures

Boynton Beach High School
\$3,650,000

Project Name:

2004 Expenditures

Eagles Landing Middle

Grand Total

\$1,290,000 \$1,290,000

Project Name:

Royal Palm Beach High School

Grand Total

2004

Expenditures

\$2,790,000

\$2,790,000

