PALM BEACH COUNTY INFRASTRUCTURE SURTAX REVENUES As of October 10, 2018

	Interest	Sales Tax	TOTAL	BUDGET	Overage/(Shortfall)
FY 2017	\$ 185,642.45	5 \$ 57,708,049.23	\$ \$ 57,893,691.68	\$ 50,398,384.00	\$ 7,495,307.68
FY 2018	1,217,519.52	70,852,345.97	72,069,865.49	\$ 68,804,213.00	\$ 3,265,652.49
FY 2019			-		
FY 2020			-		
FY 2021			-		
FY 2022			_		
FY 2023			-		
FY 2024			-		
FY 2025			_		
FY 2026			-		
FY 2027			-		
Cummulative	\$ 1,403,161.97	\$ 128,560,395.20	\$ 129,963,557.17	\$ 119,202,597.00	\$ 10,760,960.17

SURTAX - RVSC 3520

FISCAL YEAR 2018						
3520 REVENUE		BUDGETED	ACTUAL	SURPLUS /	% of	
MONTH				(SHORTFALL)	Budget	
	_					
OCT	1	5,399,789.71	6,051,591.61	651,801.90	8.9%	
NOV	2	5,270,589.08	6,526,804.09	1,256,215.01	9.6%	
DEC	3	5,690,354.91	7,687,306.98	1,996,952.07	11.3%	
JAN	4	6,946,920.95	6,517,164.00	-429,756.95	9.5%	
FEB	5	5,767,431.69	6,508,799.77	741,368.08	9.5%	
MAR	6	5,791,585.21	7,211,112.64	1,419,527.43	10.6%	
APR	7	6,394,914.25	6,333,602.78	-61,311.47	9.3%	
MAY	8	5,750,981.52	5,888,356.37	137,374.85	8.6%	
JUN	9	5,550,194.76	5,978,413.10	428,218.34	8.8%	
JUL	10	5,302,771.24	5,705,507.15	402,735.91	8.4%	
AUG	11	5,274,543.59	0.00	-5,274,543.59	0.0%	
SEP	12	5,174,136.08	0.00	-5,174,136.08	0.0%	
Q1 Adj	13		2,069,612.13	2,069,612.13	3.0%	
Q2 Adj	14		2,232,017.50	2,232,017.50	3.3%	
Q3 Adj	15		2,142,057.85	2,142,057.85	3.1%	
Q4 Adj	16				0.0%	
		68,314,213.00	70,852,345.97	2,538,132.97		

VARIANCE FROM PRIOR YEAR	
10.0% 6.3% 6.2% 5.5% 2.3% 7.1% 2.6% -100.0%	
65.3% 8.4%	

	FISCAL YEAR 2017							
	BUDGETED ACTUAL SURPLUS / % of (SHORTFALL) Actual							
OCT								
OCT								
NOV								
DEC								
JAN	6,738,982.54	5,923,788.81	-815,193.73	10.3%				
FEB	5,594,798.29	6,122,440.87	527,642.58	10.6%				
MAR	5,618,228.83	6,788,738.74	1,170,509.91	11.8%				
APR	6,203,498.76	6,001,540.71	-201,958.05	10.4%				
MAY	5,578,840.51	5,758,607.95	179,767.44	10.0%				
JUN	5,384,063.80	5,583,373.23	199,309.43	9.7%				
JUL	5,144,046.26	5,562,231.92	418,185.66	9.6%				
AUG	5,116,663.54	5,362,850.97	246,187.43	9.3%				
SEP	5,019,261.48	5,376,057.77	356,796.29	9.3%				
Q1 Adj								
Q2 Adj		1,350,568.13	1,350,568.13	2.3%				
Q3 Adj		1,976,250.59	1,976,250.59	3.4%				
Q4 Adj		1,901,599.54	1,901,599.54	3.3%				
•	50,398,384.00	57,708,049.23	7,309,665.23	100.0%				

2017 Collected vs. Budgeted

114.5%

Program Summary
Data Date: 09/20/2018

Project #	Description	Original Budget	Amended Budget	Committed Costs	Expended Costs
		Engineering			
1	Belvedere Rd. Canal Piping	1,000,000	1,000,000		
10	Bridge Modifications	12,200,000	12,200,000	\$284,795	\$134,729
17	Bridge Replacements	31,200,000	31,200,000	\$268,227	\$201,278
1	CR 880 Canal Bank Stabilization	5,000,000	5,000,000	\$1,511,489	\$854,998
4	Drainage (Pipe Replacements)	3,000,000	2,913,014	\$1,075,033	\$665,903
8	Drainage Improvements	25,000,000	25,000,000		
8	Pathways	5,000,000	5,000,000	\$2,026	\$2,026
121	Resurfacing	77,600,000	76,255,381	\$15,460,088	\$13,053,956
29	Signals and Signal Systems	15,000,000	15,000,000	\$685,128	\$74,172
86	Street Lighting	12,000,000	12,000,000	\$26,399	\$25,816
27	Striping	9,000,000	9,075,000	\$1,221,043	\$911,072
1	Department Reserves	0	1,356,605		
l for Engir	neering:	196,000,000	196,000,000	\$20,534,228	\$15,923,950
	Facilitie	es Development & Operation	IS		
8	General Government Facilities	95,922,200	95,922,200	\$879,665	\$879,664
2	Housing	31,200,000	31,200,000	\$26,353	\$26,35
3	Judicial	74,026,527	74,026,527	\$83,044	\$83,044
4	Sheriff	42,188,397	42,188,397	\$10,695,326	\$10,695,320
8	Sheriff - FDO	144,702,000	144,702,000	\$17,936,434	\$1,836,074
1	Department Reserves	0	0		
al for Facili	ities Development & Operations:	388,039,124	388,039,124	\$29,620,822	\$13,520,461
		Parks and Recreation			
7	Aquatic Facility Repair and Replacement	17,144,500	17,144,500	\$629,741	\$364,351
32	Asphalt Paving & Striping	990,550	990,550	\$288,000	\$288,000
7	Athletic Field Renovations	22,820,000	20,320,000	\$11,658	\$11,65
3	Bridge or Boardwalk Replacement	535,000	475,000	\$25,576	\$25,57
6	Existing Park Redevelopment or Expansion	13,400,000	13,400,000	\$512	\$512
1	Fencing Replacement	500,000	500,000		
3	Fresh Water Boat Ramps	1,050,000	1,050,000		
6	Group Pavilion Replacement	1,200,000	1,200,000	\$384	\$384
3	New Park Development	22,900,000	22,900,000	\$18,397	\$17,59
15	Parking Lot Lighting Replacement	3,202,000	3,202,000		
	Playground Replacement	2,260,000	2,243,891	\$335,172	\$327,20
33		21,330,000	23,830,000	\$7,637	\$7,63
	Public Building Repair Replacement & Expansion	,,,,,,,,			
33	Public Building Repair Replacement & Expansion Restroom Replacement	3,690,000	3,690,000	\$65,399	\$65,399
33 22			3,690,000 1,000,000	\$65,399 \$54,237	
33 22 12	Restroom Replacement	3,690,000			\$39,339
33 22 12 13	Restroom Replacement Sanitary Sewer/Septic Systems	3,690,000 950,000	1,000,000	\$54,237	\$65,399 \$39,339 \$12,692 \$119,342

Project #	Description	Original Budget	Amended Budget	Committed Costs	Expended Costs
		Program			
1	Department Reserves	0	0		
Total for Progr	ram:	0	0		
Grand Totals:		709.378.174	709.378.174	\$52.902.080	\$30.868.245



FY 2017 Projects

	F1 2017 Projects					
	Project Name	Category				
	Engineeri	Engineering Bridge Modifications Bridge Modifications Bridge Modifications Bridge Replacements Bridge Replacements CR 880 Canal Bank Stabilization Resurfacing Resurfacing Striping Resurfacing Resurfacing Resurfacing Resurfacing Resurfacing Resurfacing Resurfacing				
Sta	rted Projects					
	Lake Osborne Dr. over Lake Bass Canal	Bridge Modifications				
	Palm Beach Lakes Blvd over FEC R/R	Bridge Modifications				
	Smith Sundy Rd. over LWDD Lat. 33 Canal	Bridge Modifications				
	Kudza Rd. over LWDD Lat. 8 Canal	Bridge Replacements				
	Prairie Rd. over LWDD Lat. 8 Canal	Bridge Replacements				
	CR 880 Canal Bank Stabilization	CR 880 Canal Bank Stabilization				
	Brown's Farms Road	Resurfacing				
	CR 880	Resurfacing				
	Sections of Clint Moore Road	Striping				
	Sections of Congress Avenue	Striping				
	Sections of Gateway Blvd.	Striping				
	Sections of Hagen Ranch Road	Striping				
	Sections of Jog Road	Striping				
	Sections of Military Trail	Striping				
	Sections of Old Dixie Hwy.	Striping				
	Sections of Palm Beach Lakes Blvd.	Striping				
	Sections of Seacrest Blvd.	Striping				
Fut	ure Projects					
	None					
Cor	npleted Projects					
	Sections of Kirk Road	Drainage (Pipe Replacements)				
	CR A1A from Donald Ross Rd. to Marcinski	Resurfacing				
	Gun Club Rd. from Jog Rd. to Congress Ave.	Resurfacing				
	Haverhill Rd.from Okeechobee Blvd. to Roebuck Rd.	Resurfacing				
	Lantana Rd. from west of SR7 to Turnpike	Resurfacing				

Facilities Development & Operations

Resurfacing

Resurfacing

Started Projects

Military Trail from PGA Blvd. to Donald Ross Rd.

Woolbright Road from Military Trail to Lawrence Road

Countywide ADA Renovations

Countywide Radio Replacement

General Government Facilities

General Government Facilities

Housing Units for Homeless, Extremely Low Income, & Low Income

Courthouse Electronics System R&R/Command Center

Judicial

Radios Replacement

Evidence Building

Headquarters R&R

Sheriff - FDO

Headquarters R&RSheriff - FDOMain Detention Center ElectronicsSheriff - FDO

Future Projects

None

Completed Projects

None



FY 2017 Projects

	Project Name	Category
	Parks and Recre	ation
Star	ted Projects	
	Lake Lytal Pool Facility Replacement	Aquatic Facility Repair and Replacement
	Santaluces Pool Facility Renovation	Aquatic Facility Repair and Replacement
	Lake Lytal Park Activity Building Playground Replacement	Playground Replacement
	Canal Point Community Center Septic System Replacement Playground Replacement - Countywide	Sanitary Sewer and Septic System Replacement Playground Replacement
	Loxahatchee Groves Septic System Replacement	Sanitary Sewer and Septic System Replacement
	Kreusler Park Restroom Replacement	Restroom Replacement
	Community Park New Development (Paulette Burdick Park) Sunset Cove Amphitheater Sound System Replacement Sports Field Lighting Replacement - Countywide FY17	New Park Development Public Building Repair Replacement and Expansion Sports Lighting Replacement
Futu	ure Projects	
	Buttonwood Park Athletic Field Renovation	Athletic Field Renovations
	West Boynton Park Athletic Field Renovation	Athletic Field Renovations

Aquatic Facility Repair and Replacement

Completed Projects

Therapeutic Recreation Pool Resurfacing

West Boynton Park Playground Surface Replacement

JPP Osborne Boundless Playground Surface Replacement

Playground Replacement

Playground Replacement



FY 2018 Projects

Project Name	Category
Engineering	
Started Projects	
-	Drainage (Dine Benjacements)
Sections of Randolph Siding Rd. Various other locations Countywide	Drainage (Pipe Replacements) Drainage (Pipe Replacements)
Sections of Indiantown Road Pipe	Drainage (Pipe Replacements)
Hood Road from Briarlake Dr. to W. of Turnpike	Pathways
Cannon Gate (residential roads)	Resurfacing
Congress Ave. from Lake Ida Rd. to Summit Dr.	Resurfacing
Congress Ave. from Miner Rd. to south of Hypoluxo Rd.	Resurfacing
Community Dr. from Haverhill Rd. to Military Trail	Resurfacing
Duda Extension from C.R. 880 to Gator Blvd.	Resurfacing
Military Tr. from Hypoluxo Rd. to Lake Worth Rd.	Resurfacing
Military Trail from County Line to Palmetto Park Rd	Resurfacing
Northlake Blvd. from Military Trail to Beeline Hwy.	Resurfacing
Okeechobee Blvd. from Sem. Pratt Whitney Rd to Royal Palm Beach Blvd.	Resurfacing
Lawerence Rd. from Boynton Beach Blvd. to Lantana Rd.	Resurfacing
Randolph Siding Rd. from 110th to Jupiter Farms Rd.	Resurfacing
Old Boynton Rd. from Knuth Rd. to Congress Ave.	Resurfacing
Pratt Whitney Rd. from Indiantown Rd. to north County line	Resurfacing
Sam Center Rd. from C.R. 880 to Gator Blvd.	Resurfacing
Summit Blvd from Military Tr to Congress Ave.	Resurfacing
Golf Road from Military Trail to Congress Ave.	Resurfacing
Blue Heron Blvd. & Riviera FS # 2	Signals and Signal Systems
Video Detection (80 +/- intersection)	Signals and Signal Systems
School Zone System Upgrade	Signals and Signal Systems
Street Lighting LED replacements - Countywide	Street Lighting
Sections of 10th Avenue North	Striping
Sections of 45th Street	Striping
Sections of Australian Avenue	Striping
Sections of Belvedere Road	Striping
Sections of Haverhill Road	Striping
Sections of Hypoluxo Road	Striping
Sections of Indiantown Road Striping	Striping
Sections of Lyons Road	Striping
Sections of Okeechobee Blvd.	Striping
Sections of Palmetto Park Road Sections of Summit Blvd.	Striping
Sections of Summit Bivd. Sections of Yamato Road	Stricping
Wabasso Dr. over LWDD Lat. 2 Canal	Striping Pridge People Company
	Bridge Replacements
Future Projects	
Belvedere Rd over E-3 canal	Bridge Replacements
Prosperity Farms Rd. over SFWMD C-17 Canal	Bridge Replacements
Boynton Beach Blvd. & Seacrest Blvd.	Signals and Signal Systems
Sections of Lantana Road	Striping

Completed Projects

None

Facilities Development & Operations

Printed on: 10/10/2018 Palm_Beach Page 3



FY 2018 Projects

Project Name

Started Projects

Four Points

Vehicle Replacement

Detention Center Facilities R/R (Phases 3-5)

Future Projects

None

Completed Projects

None

Parks and Recreation

Started Projects

Ocean Inlet Park and Marina Renovation

Beach Access Dune Crossover and Dock Repair and Replacement

Veterans Park Irrigation Well Replacement

Sports Field Lighting Replacement - Countywide FY18

Triangle Park Septic System Replacement

Future Projects

BASCR Nature Trail Boardwalk Replacement

Bert Winters Park Redevelopment

Jupiter Island Pavilion Replacement

Playground Replacement - Countywide FY18

West Boynton Skate Park Repair and Renovation

JBE Barn Painting and Rust Treatment

JBE Sound System Replacement

Ocean Rescue Wooden Guard Tower Repair and Renovation

Jupiter Farms Park Septic System Replacement

Lake Ida West Park Septic System Replacement

Okeeheelee Caretaker Septic System Replacement

Haverhill Park Racquetball Court Replacement

Completed Projects

BASCR Dog Park Pathway Repairs

BASCR Pathway Repairs

Cabana Colony Pathway Repairs

Caloosa Park Pathway Repairs

Dyer Park Pathway Repairs

Glades Pioneer Pathway Repairs

JPP Pathway Repairs

Lake Ida Dog Park Pathway Repairs

Okeeheelee Nature Center Pathway Repairs

Okeeheelee North Pathway Repairs

Dubois Park Pedestrian Bridge Deck Replacement

Cabana Colony Basketball Court Resurfacing

Sheriff

General Government Facilities

Category

Sheriff - FDO

Public Building Repair Replacement and Expansion Bridge or Boardwalk Replacement

Sanitary Sewer and Septic System Replacement

Sports Lighting Replacement

Sanitary Sewer and Septic System Replacement

Bridge or Boardwalk Replacement

Existing Park Redevelopment or Expansion

Group Pavilion Replacement

Playground Replacement

Playground Replacement

Public Building Repair Replacement and Expansion

Public Building Repair Replacement and Expansion

Public Building Repair Replacement and Expansion

Sanitary Sewer and Septic System Replacement

Sanitary Sewer and Septic System Replacement

Sanitary Sewer and Septic System Replacement

Sport Court Replacement and Resurfacing

Asphalt Paving and Striping

Asphalt Paving and Striping

Asphalt Paving and Striping

Asphalt Paving and Striping

Asphalt Paving and Striping

Asphalt Paving and Striping

Bridge or Boardwalk Replacement

Sport Court Replacement and Resurfacing

Appropriated - Summary

Data Date: 09/20/2018

FY17 AND FY18 IST FUNDING ONLY

Project #	Description	Original Budget	Amended Budget	Committed Costs	Expended Costs
		Engineering			
3	Bridge Modifications	1,800,000	1,800,000	\$284,795	\$134,72
5	Bridge Replacements	1,400,000	1,400,000	\$268,227	\$201,27
1	CR 880 Canal Bank Stabilization	3,000,000	3,000,000	\$1,511,489	\$854,99
4	Drainage (Pipe Replacements)	1,500,000	1,413,014	\$1,075,033	\$665,90
1	Pathways	200,000	200,000	\$2,026	\$2,02
24	Resurfacing	19,400,000	18,055,381	\$15,460,088	\$13,053,95
4	Signals and Signal Systems	1,000,000	1,000,000	\$685,128	\$74,17
16	Street Lighting	1,950,000	1,950,000	\$26,399	\$25,81
22	Striping	2,000,000	2,075,000	\$1,221,043	\$911,07
1	Department Reserves	0	1,356,605		
tal for Engir	eering:	32,250,000	32,250,000	\$20,534,228	\$15,923,9
	Facilit	ies Development & Operation	S		
3	General Government Facilities	1,570,000	1,570,000	\$879,665	\$879,60
1	Housing	5,100,000	5,100,000	\$26,353	\$26,3
1	Judicial	9,999,700	9,999,700	\$83,044	\$83,0
2	Sheriff	11,082,897	11,082,897	\$10,695,326	\$10,695,3
4	Sheriff - FDO	37,997,000	37,997,000	\$17,936,434	\$1,836,0
1	Department Reserves	0	0		
tal for Facili	ties Development & Operations:	65,749,597	65,749,597	\$29,620,822	\$13,520,4
		Parks and Recreation			
3	Aquatic Facility Repair and Replacement	6,914,500	6,914,500	\$629,741	\$364,3
10	Asphalt Paving & Striping	288,000	288,000	\$288,000	\$288,0
2	Athletic Field Renovations	3,500,000	1,000,000	\$11,658	\$11,6
3	Bridge or Boardwalk Replacement	310,000	250,000	\$25,576	\$25,5
1	Existing Park Redevelopment or Expansion	200,000	200,000	\$512	\$5
1	Group Pavilion Replacement	150,000	150,000	\$384	\$3
1	New Park Development	1,000,000	1,000,000	\$18,397	\$17,5
24	Playground Replacement	1,698,500	1,682,391	\$335,172	\$327,2
5	Public Building Repair Replacement & Expansion	540,000	3,040,000	\$7,637	\$7,6
1	Restroom Replacement	200,000	200,000	\$65,399	\$65,3
8	Sanitary Sewer/Septic Systems	450,000	500,000	\$54,237	\$39,3
2	Sport Court Replacement/ Resurfacing	282,000	282,000	\$12,692	\$12,6
		5,400,000	5,400,000	\$124,493	\$119,3
17	Sports Lighting Replacement	0, 100,000			

Appropriated - Summary

Project # Description	Original Budget	Amended Budget	Committed Costs	Expended Costs
Total for Parks and Recreation:	20,933,000	20,933,000	\$1,573,899	\$1,279,693
	Program			
1 Department Reserves	0	0		
Total for Program:	0	0		
Grand Totals:	118,932,597	118,932,597	\$52,902,080	\$30,868,245
	,	,	, ,,,,,,,,,,,,,,,,,,,,,,,,,,,,,,,,,,,,	700,000,210

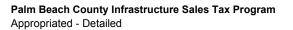


Appropriated - Detailed

Data Date: 09/20/2018

FY17 AND FY18 IST FUNDING ONLY

Description	Original Budget	Amended Budget	Committed Costs	Expended Costs
E CONTRACTOR DE CONTRACTOR	Engineering			
B04 - Bridge Modifications				
Smith Sundy Rd. over LWDD Lat. 33 Canal (PB934411)	150,000	150,000	\$142,626	\$21,809
Palm Beach Lakes Blvd over FEC R/R (937709)	1,500,000	1,500,000	\$18,556	\$18,556
Lake Osborne Dr. over Lake Bass Canal (PB934354)	150,000	150,000	\$123,613	\$94,364
Subtotal for Bridge Modifications :	1,800,000	1,800,000	\$284,795	\$134,729
B08 - Bridge Replacements				
Prairie Rd. over LWDD Lat. 8 Canal (PB934334)	150,000	150,000	\$149,992	\$121,228
Kudza Rd. over LWDD Lat. 8 Canal (934312)	150,000	150,000	\$111,517	\$73,332
Prosperity Farms Rd. over SFWMD C-17 Canal (934116)	500,000	500,000	\$2,694	\$2,694
Belvedere Rd over E-3 canal (934205 & 934206)	450,000	450,000	\$1,153	\$1,153
Wabasso Dr. over LWDD Lat. 2 Canal (934237)	150,000	150,000	\$2,871	\$2,871
Subtotal for Bridge Replacements :	1,400,000	1,400,000	\$268,227	\$201,278
C02 - CR 880 Canal Bank Stabilization				
CR 880 Canal Bank Stabilization	3,000,000	3,000,000	\$1,511,489	\$854,998
Subtotal for CR 880 Canal Bank Stabilization :	3,000,000	3,000,000	\$1,511,489	\$854,998
D02 - Drainage (Pipe Replacements)				
Sections of Kirk Road	500,000	413,014	\$413,014	\$413,014
Various other locations Countywide	500,000	500,000	\$463,896	\$175,486
Sections of Randolph Siding Rd.	300,000	300,000	\$76,891	\$76,891
Sections of Indiantown Road Pipe	200,000	200,000	\$121,232	\$512
Subtotal for Drainage (Pipe Replacements) :	1,500,000	1,413,014	\$1,075,033	\$665,903
P04 - Pathways				
Hood Road from Briarlake Dr. to W. of Turnpike	200,000	200,000	\$2,026	\$2,026
Subtotal for Pathways :	200,000	200,000	\$2,026	\$2,026
R04 - Resurfacing				
Woolbright Road from Military Trail to Lawrence Road	1,000,000	792,152	\$792,153	\$792,153
Prolog Manager Printed on: 10/12/2018 Palm_Beach				Page





R04 - Resurfacing Military Trail from PGA Blvd. to Donald Ross Rd. Gun Club Rd. from Jog Rd. to Congress Ave. Haverhill Rd.from Okeechobee Blvd. to Roebuck Rd. Lantana Rd. from west of SR7 to Turnpike CR A1A from Donald Ross Rd. to Marcinski CR 880 Brown's Farms Road Military Tr. from Hypoluxo Rd. to Lake Worth Rd. Lawerence Rd. from Boynton Beach Blvd. to Lantana Rd. Northlake Blvd. from Military Trail to Beeline Hwy. Okeechobee Blvd. from Sem. Pratt Whitney Rd to Royal Palm Beach Blvd. Military Trail from County Line to Palmetto Park Rd Summit Blvd from Military Tr to Congress Ave. Congress Ave. from Miner Rd. to south of Hypoluxo Rd. Golf Road from Military Trail to Congress Ave. Congress Ave. from Lake Ida Rd. to Summit Dr.	1,800,000 1,400,000 1,200,000 900,000 300,000 400,000 1,500,000 1,500,000 900,000 700,000 600,000 600,000 400,000	1,576,226 841,011 707,123 850,873 237,996 600,000 400,000 1,600,000 1,500,000 1,500,000 900,000 700,000 600,000 850,000	\$1,576,226 \$841,011 \$707,123 \$850,873 \$237,997 \$534,835 \$363,705 \$1,757,029 \$1,577,783 \$1,294,877 \$1,173,134 \$606,037 \$582,088 \$448,629 \$327,915	\$1,576,2 \$841,0 \$707,1 \$850,8 \$237,9 \$514,6 \$347,1 \$1,513,0 \$168,8 \$1,294,8 \$1,117,4 \$478,0 \$523,5
Military Trail from PGA Blvd. to Donald Ross Rd. Gun Club Rd. from Jog Rd. to Congress Ave. Haverhill Rd.from Okeechobee Blvd. to Roebuck Rd. Lantana Rd. from west of SR7 to Turnpike CR A1A from Donald Ross Rd. to Marcinski CR 880 Brown's Farms Road Military Tr. from Hypoluxo Rd. to Lake Worth Rd. Lawerence Rd. from Boynton Beach Blvd. to Lantana Rd. Northlake Blvd. from Military Trail to Beeline Hwy. Okeechobee Blvd. from Sem. Pratt Whitney Rd to Royal Palm Beach Blvd. Military Trail from County Line to Palmetto Park Rd Summit Blvd from Military Tr to Congress Ave. Congress Ave. from Miner Rd. to south of Hypoluxo Rd. Golf Road from Military Trail to Congress Ave.	1,400,000 1,200,000 900,000 300,000 600,000 400,000 1,600,000 1,500,000 900,000 700,000 600,000 500,000	841,011 707,123 850,873 237,996 600,000 400,000 2,200,000 1,600,000 1,500,000 900,000 700,000 600,000 850,000	\$841,011 \$707,123 \$850,873 \$237,997 \$534,835 \$363,705 \$1,757,029 \$1,577,783 \$1,294,877 \$1,173,134 \$606,037 \$582,088 \$448,629	\$841,0 \$707,1 \$850,8 \$237,9 \$514,6 \$347,1 \$1,513,0 \$168,8 \$1,294,8 \$1,117,4 \$478,0 \$523,5
Gun Club Rd. from Jog Rd. to Congress Ave. Haverhill Rd.from Okeechobee Blvd. to Roebuck Rd. Lantana Rd. from west of SR7 to Turnpike CR A1A from Donald Ross Rd. to Marcinski CR 880 Brown's Farms Road Military Tr. from Hypoluxo Rd. to Lake Worth Rd. Lawerence Rd. from Boynton Beach Blvd. to Lantana Rd. Northlake Blvd. from Military Trail to Beeline Hwy. Dekechobee Blvd. from Sem. Pratt Whitney Rd to Royal Palm Beach Blvd. Military Trail from County Line to Palmetto Park Rd Summit Blvd from Military Tr to Congress Ave. Congress Ave. from Miner Rd. to south of Hypoluxo Rd. Bolf Road from Military Trail to Congress Ave.	1,400,000 1,200,000 900,000 300,000 600,000 400,000 1,600,000 1,500,000 900,000 700,000 600,000 500,000	841,011 707,123 850,873 237,996 600,000 400,000 2,200,000 1,600,000 1,500,000 900,000 700,000 600,000 850,000	\$841,011 \$707,123 \$850,873 \$237,997 \$534,835 \$363,705 \$1,757,029 \$1,577,783 \$1,294,877 \$1,173,134 \$606,037 \$582,088 \$448,629	\$841,0 \$707,1 \$850,8 \$237,9 \$514,6 \$347,1 \$1,513,0 \$168,8 \$1,294,8 \$1,117,4 \$478,0 \$523,5
Averhill Rd.from Okeechobee Blvd. to Roebuck Rd. Lantana Rd. from west of SR7 to Turnpike CR A1A from Donald Ross Rd. to Marcinski CR 880 Brown's Farms Road Alilitary Tr. from Hypoluxo Rd. to Lake Worth Rd. Lawerence Rd. from Boynton Beach Blvd. to Lantana Rd. Northlake Blvd. from Military Trail to Beeline Hwy. Deechobee Blvd. from Sem. Pratt Whitney Rd to Royal Palm Beach Blvd. Alilitary Trail from County Line to Palmetto Park Rd Summit Blvd from Military Tr to Congress Ave. Congress Ave. from Miner Rd. to south of Hypoluxo Rd. Bolf Road from Military Trail to Congress Ave.	1,200,000 900,000 300,000 600,000 400,000 1,600,000 1,500,000 900,000 700,000 600,000 500,000	707,123 850,873 237,996 600,000 400,000 2,200,000 1,600,000 1,500,000 900,000 700,000 600,000 850,000	\$707,123 \$850,873 \$237,997 \$534,835 \$363,705 \$1,757,029 \$1,577,783 \$1,294,877 \$1,173,134 \$606,037 \$582,088 \$448,629	\$707,1 \$850,8 \$237,9 \$514,6 \$347,1 \$1,513,0 \$168,8 \$1,294,8 \$1,117,4 \$478,0 \$523,5
CR A1A from West of SR7 to Turnpike CR A1A from Donald Ross Rd. to Marcinski CR 880 Brown's Farms Road Allitary Tr. from Hypoluxo Rd. to Lake Worth Rd. Lawerence Rd. from Boynton Beach Blvd. to Lantana Rd. Northlake Blvd. from Military Trail to Beeline Hwy. Discechobee Blvd. from Sem. Pratt Whitney Rd to Royal Palm Beach Blvd. Military Trail from County Line to Palmetto Park Rd Summit Blvd from Military Tr to Congress Ave. Congress Ave. from Miner Rd. to south of Hypoluxo Rd. Bolf Road from Military Trail to Congress Ave.	900,000 300,000 600,000 400,000 1,600,000 1,500,000 900,000 700,000 600,000 500,000	850,873 237,996 600,000 400,000 2,200,000 1,600,000 1,500,000 900,000 700,000 600,000 850,000	\$850,873 \$237,997 \$534,835 \$363,705 \$1,757,029 \$1,577,783 \$1,294,877 \$1,173,134 \$606,037 \$582,088 \$448,629	\$850,8 \$237,\$ \$514,6 \$347,1 \$1,513,0 \$168,8 \$1,294,8 \$1,117,4 \$478,0 \$523,5
CR A1A from Donald Ross Rd. to Marcinski CR 880 Brown's Farms Road Military Tr. from Hypoluxo Rd. to Lake Worth Rd. Lawerence Rd. from Boynton Beach Blvd. to Lantana Rd. Northlake Blvd. from Military Trail to Beeline Hwy. Dkeechobee Blvd. from Sem. Pratt Whitney Rd to Royal Palm Beach Blvd. Military Trail from County Line to Palmetto Park Rd Summit Blvd from Military Tr to Congress Ave. Congress Ave. from Miner Rd. to south of Hypoluxo Rd. Golf Road from Military Trail to Congress Ave.	300,000 600,000 400,000 2,200,000 1,600,000 1,500,000 900,000 700,000 600,000 500,000	237,996 600,000 400,000 2,200,000 1,600,000 1,500,000 900,000 700,000 600,000 850,000	\$237,997 \$534,835 \$363,705 \$1,757,029 \$1,577,783 \$1,294,877 \$1,173,134 \$606,037 \$582,088 \$448,629	\$237,\$ \$514,6 \$347,1 \$1,513,0 \$168,6 \$1,294,6 \$1,117,4 \$478,0
Rrown's Farms Road Allilitary Tr. from Hypoluxo Rd. to Lake Worth Rd. .awerence Rd. from Boynton Beach Blvd. to Lantana Rd. Northlake Blvd. from Military Trail to Beeline Hwy. Dikeechobee Blvd. from Sem. Pratt Whitney Rd to Royal Palm Beach Blvd. Allilitary Trail from County Line to Palmetto Park Rd Summit Blvd from Military Tr to Congress Ave. Congress Ave. from Miner Rd. to south of Hypoluxo Rd. Bolf Road from Military Trail to Congress Ave.	600,000 400,000 2,200,000 1,600,000 1,500,000 900,000 700,000 600,000 500,000	600,000 400,000 2,200,000 1,600,000 1,500,000 900,000 700,000 600,000 850,000	\$534,835 \$363,705 \$1,757,029 \$1,577,783 \$1,294,877 \$1,173,134 \$606,037 \$582,088 \$448,629	\$514,6 \$347,1 \$1,513,0 \$168,8 \$1,294,8 \$1,117,4 \$478,0 \$523,5
Brown's Farms Road Military Tr. from Hypoluxo Rd. to Lake Worth Rd. Lawerence Rd. from Boynton Beach Blvd. to Lantana Rd. Northlake Blvd. from Military Trail to Beeline Hwy. Dikeechobee Blvd. from Sem. Pratt Whitney Rd to Royal Palm Beach Blvd. Military Trail from County Line to Palmetto Park Rd Summit Blvd from Military Tr to Congress Ave. Congress Ave. from Miner Rd. to south of Hypoluxo Rd. Bolf Road from Military Trail to Congress Ave.	400,000 2,200,000 1,600,000 1,500,000 900,000 700,000 600,000 500,000	400,000 2,200,000 1,600,000 1,500,000 1,500,000 900,000 700,000 600,000 850,000	\$363,705 \$1,757,029 \$1,577,783 \$1,294,877 \$1,173,134 \$606,037 \$582,088 \$448,629	\$347,1 \$1,513,0 \$168,8 \$1,294,8 \$1,117,4 \$478,0 \$523,5
Allilitary Tr. from Hypoluxo Rd. to Lake Worth Rd. Lawerence Rd. from Boynton Beach Blvd. to Lantana Rd. Northlake Blvd. from Military Trail to Beeline Hwy. Disechobee Blvd. from Sem. Pratt Whitney Rd to Royal Palm Beach Blvd. Allilitary Trail from County Line to Palmetto Park Rd Summit Blvd from Military Tr to Congress Ave. Congress Ave. from Miner Rd. to south of Hypoluxo Rd. Bolf Road from Military Trail to Congress Ave.	2,200,000 1,600,000 1,500,000 900,000 700,000 600,000 500,000	2,200,000 1,600,000 1,500,000 1,500,000 900,000 700,000 600,000 850,000	\$1,757,029 \$1,577,783 \$1,294,877 \$1,173,134 \$606,037 \$582,088 \$448,629	\$1,513,0 \$168,6 \$1,294,6 \$1,117,4 \$478,0 \$523,5
Awerence Rd. from Boynton Beach Blvd. to Lantana Rd. Northlake Blvd. from Military Trail to Beeline Hwy. Dkeechobee Blvd. from Sem. Pratt Whitney Rd to Royal Palm Beach Blvd. Military Trail from County Line to Palmetto Park Rd Summit Blvd from Military Tr to Congress Ave. Congress Ave. from Miner Rd. to south of Hypoluxo Rd. Golf Road from Military Trail to Congress Ave.	1,600,000 1,500,000 1,500,000 900,000 700,000 600,000 500,000	1,600,000 1,500,000 1,500,000 900,000 700,000 600,000 850,000	\$1,577,783 \$1,294,877 \$1,173,134 \$606,037 \$582,088 \$448,629	\$168,8 \$1,294,8 \$1,117,4 \$478,0 \$523,5
Northlake Blvd. from Military Trail to Beeline Hwy. Dikeechobee Blvd. from Sem. Pratt Whitney Rd to Royal Palm Beach Blvd. Military Trail from County Line to Palmetto Park Rd Summit Blvd from Military Tr to Congress Ave. Congress Ave. from Miner Rd. to south of Hypoluxo Rd. Solf Road from Military Trail to Congress Ave.	1,500,000 1,500,000 900,000 700,000 600,000 500,000	1,500,000 1,500,000 900,000 700,000 600,000 850,000	\$1,294,877 \$1,173,134 \$606,037 \$582,088 \$448,629	\$1,294,6 \$1,117,4 \$478,0 \$523,5
Okeechobee Blvd. from Sem. Pratt Whitney Rd to Royal Palm Beach Blvd. Military Trail from County Line to Palmetto Park Rd Summit Blvd from Military Tr to Congress Ave. Congress Ave. from Miner Rd. to south of Hypoluxo Rd. Golf Road from Military Trail to Congress Ave.	1,500,000 900,000 700,000 600,000 500,000	1,500,000 900,000 700,000 600,000 850,000	\$1,173,134 \$606,037 \$582,088 \$448,629	\$1,117,4 \$478,0 \$523,5
Military Trail from County Line to Palmetto Park Rd Summit Blvd from Military Tr to Congress Ave. Congress Ave. from Miner Rd. to south of Hypoluxo Rd. Golf Road from Military Trail to Congress Ave.	900,000 700,000 600,000 600,000 500,000	900,000 700,000 600,000 850,000	\$606,037 \$582,088 \$448,629	\$478,0 \$523,5
Summit Blvd from Military Tr to Congress Ave. Congress Ave. from Miner Rd. to south of Hypoluxo Rd. Golf Road from Military Trail to Congress Ave.	700,000 600,000 600,000 500,000	700,000 600,000 850,000	\$582,088 \$448,629	\$523,5
Congress Ave. from Miner Rd. to south of Hypoluxo Rd. Solf Road from Military Trail to Congress Ave.	600,000 600,000 500,000	600,000 850,000	\$448,629	
Golf Road from Military Trail to Congress Ave.	600,000 500,000	850,000		6400
	500,000		\$327,915	\$420,7
Congress Ave. from Lake Ida Rd. to Summit Dr.		500 000		\$2,9
	400,000	300,000	\$499,999	\$442,
Cannon Gate (residential roads)		400,000	\$238,086	\$238,0
Ouda Extension from C.R. 880 to Gator Blvd.	300,000	300,000	\$211,712	\$211,7
Sam Center Rd. from C.R. 880 to Gator Blvd.	200,000	200,000	\$180,936	\$168,2
Community Dr. from Haverhill Rd. to Military Trail	200,000	200,000	\$188,085	\$169,6
Pratt Whitney Rd. from Indiantown Rd. to north County line	200,000	200,000	\$132,871	\$132,8
Old Boynton Rd. from Knuth Rd. to Congress Ave.	200,000	200,000	\$194,996	\$174,5
Randolph Siding Rd. from 110th to Jupiter Farms Rd.	200,000	200,000	\$141,989	\$129,9
Subtotal for Resurfacing :	19,400,000	18,055,381	\$15,460,088	\$13,053,9
808 - Signals and Signal Systems				
Boynton Beach Blvd. & Seacrest Blvd.	400,000	400,000	\$1,025	\$1,0
Blue Heron Blvd. & Riviera FS # 2	400,000	400,000	\$44,254	\$5,4
/ideo Detection (80 +/- intersection)	200,000	200,000	\$199,627	\$67,2
School Zone System Upgrade	0	500,000	\$440,223	\$4
Subtotal for Signals and Signal Systems :	1,000,000	1,500,000	\$685,128	\$74,
S14 - Street Lighting				
Street Lighting LED Replacements Countywide FY18	1,950,000	1,950,000	\$26,399	\$25,8
acost Eignang EED (replacements countrywide) 110	, ,			
Subtotal for Street Lighting :	1,950,000	1,950,000	\$26,399	\$25,
S16 - Striping				
Sections of Jog Road	350,000	350,000	\$309,430	\$243,2
Sections of Military Trail	200,000	200,000	\$136,687	\$136,6
Sections of Congress Avenue	100,000	100,000	\$50,227	\$50,2

Palm Beach County Infrastructure Sales Tax Program Appropriated - Detailed

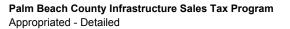


Description	Original Budget	Amended Budget	Committed Costs	Expended Costs
	Engineering			
S16 - Striping				
Sections of Gateway Blvd.	100,000	100,000	\$76,915	\$76,9°
Sections of Seacrest Blvd.	50,000	50,000	\$31,589	\$31,5
Sections of Old Dixie Hwy.	50,000	50,000	\$16,285	\$16,2
Sections of Clint Moore Road	50,000	50,000	\$34,182	\$34,1
Sections of Hagen Ranch Road	50,000	50,000	\$49,596	\$49,5
Sections of Palm Beach Lakes Blvd.	50,000	50,000	\$29,252	\$29,2
Sections of Lyons Road	200,000	200,000	\$105,870	\$105,8
Sections of Haverhill Road	100,000	100,000	\$21,324	\$21,3
Sections of Belvedere Road	100,000	100,000	\$22,921	\$2
Sections of Yamato Road	75,000	75,000	\$66,563	\$19
Sections of Indiantown Road Striping	75,000	75,000	\$28,654	\$1
Sections of Palmetto Park Road	75,000	75,000	\$52,528	\$52,5
Sections of Hypoluxo Road	75,000	75,000	\$53,154	\$1
Sections of Australian Avenue	75,000	75,000	\$11,015	\$19
Sections of Lantana Road	75,000	75,000	\$192	\$1
Sections of Okeechobee Blvd.	50,000	50,000	\$44,617	\$44,6
Sections of 10th Avenue North	50,000	50,000	\$17,434	\$17,4
Sections of 45th Street	50,000	50,000	\$11,551	\$1.
Sections of Summit Blvd.	0	75,000	\$51,058	
Subtotal for Striping :	2,000,000	2,075,000	\$1,221,043	\$911,0
Z90 - Department Reserves				
Engineering Department Reserves	0	856,605		
Subtotal for Department Reserves :	0	856,605		
Total for Engineering:	32,250,000	32,250,000	\$20,534,228	\$15,923,9
	Development & Operation		, ,,,,	1 77 77
G02 - General Government Facilities				
Four Points	450,000	450,000	\$6,878	\$6,8
Countywide ADA Renovations	250,000	250,000	\$18,277	\$18,2
Countywide Radio Replacement	870,000	870,000	\$861,388	\$861,3
Subtotal for General Government Facilities :	1,570,000	1,570,000	\$879,665	\$879,6
H02 - Housing				
	5,100,000	5,100,000	\$26,353	\$26,3
Housing Units for Homeless, Extremely Low Income, & Low Income	3,100,000			

Palm Beach County Infrastructure Sales Tax Program Appropriated - Detailed




Description	Original Budget	Amended Budget	Committed Costs	Expended Costs
Facilit	es Development & Operation	18		
102 - Judicial				
Courthouse Electronics System R&R/Command Center	9,999,700	9,999,700	\$83,044	\$83,0
Subtotal for Judicial :	9,999,700	9,999,700	\$83,044	\$83,0
S04 - Sheriff				
Radios Replacement	7,432,384	7,432,384	\$7,432,329	\$7,432,3
Vehicle Replacement	3,650,513	3,650,513	\$3,262,997	\$3,262,9
Subtotal for Sheriff :	11,082,897	11,082,897	\$10,695,326	\$10,695,3
S06 - Sheriff - FDO				
Evidence Building	17,597,000	17,597,000	\$506,387	\$171,7
Headquarters R&R	1,600,000	1,600,000	\$1,376,940	\$351,5
Main Detention Center Electronics	10,300,000	10,300,000	\$8,399,343	\$804,8
Detention Center Facilities R/R (Phases 3-5)	8,500,000	8,500,000	\$7,653,765	\$507,8
Subtotal for Sheriff - FDO :	37,997,000	37,997,000	\$17,936,434	\$1,836,0
Z90 - Department Reserves				
	0	0		
FDO Department Reserves	0 0	0 0		
Z90 - Department Reserves FDO Department Reserves Subtotal for Department Reserves : Total for Facilities Development & Operations:			\$29,620,822	\$13,520,
DO Department Reserves Subtotal for Department Reserves :	0	0	\$29,620,822	\$13,520,4
FDO Department Reserves Subtotal for Department Reserves :	65,749,597	0	\$29,620,822	\$13,520,4
FDO Department Reserves Subtotal for Department Reserves : Fotal for Facilities Development & Operations: A02 - Aquatic Facility Repair and Replacement	65,749,597	0	\$29,620,822 \$61,105	\$13, 520 , <i>4</i>
FDO Department Reserves Subtotal for Department Reserves: Fotal for Facilities Development & Operations: A02 - Aquatic Facility Repair and Replacement Lake Lytal Pool Facility Replacement	65,749,597 Parks and Recreation	65,749,597		\$37,
FDO Department Reserves Subtotal for Department Reserves : Fotal for Facilities Development & Operations:	65,749,597 Parks and Recreation 6,000,000	65,749,597 6,000,000	\$61,105	
FDO Department Reserves Subtotal for Department Reserves : Fotal for Facilities Development & Operations: A02 - Aquatic Facility Repair and Replacement Lake Lytal Pool Facility Replacement Santaluces Pool Facility Renovation	65,749,597 Parks and Recreation 6,000,000 850,000	65,749,597 6,000,000 850,000	\$61,105 \$568,134	\$37,4 \$326,5 \$8
Subtotal for Department Reserves : Subtotal for Department Reserves : Fotal for Facilities Development & Operations: A02 - Aquatic Facility Repair and Replacement Lake Lytal Pool Facility Replacement Santaluces Pool Facility Renovation Therapeutic Recreation Pool Resurfacing	65,749,597 Parks and Recreation 6,000,000 850,000 64,500	65,749,597 6,000,000 850,000 64,500	\$61,105 \$568,134 \$501	\$37,4 \$326,3 \$8
Subtotal for Department Reserves : Subtotal for Department Reserves : Solution of Subtotal for Facilities Development & Operations: A02 - Aquatic Facility Repair and Replacement ake Lytal Pool Facility Replacement santaluces Pool Facility Renovation therapeutic Recreation Pool Resurfacing Subtotal for Aquatic Facility Repair and Replacement : A04 - Asphalt Paving & Striping	65,749,597 Parks and Recreation 6,000,000 850,000 64,500 6,914,500	6,000,000 850,000 64,500 6,914,500	\$61,105 \$568,134 \$501 \$629,741	\$37,4 \$326,3 \$5 \$364,4
Subtotal for Department Reserves : Subtotal for Department Reserves : Sotal for Facilities Development & Operations: A02 - Aquatic Facility Repair and Replacement sake Lytal Pool Facility Replacement santaluces Pool Facility Renovation Cherapeutic Recreation Pool Resurfacing Subtotal for Aquatic Facility Repair and Replacement : A04 - Asphalt Paving & Striping A04 - Asphalt Paving & Striping	65,749,597 Parks and Recreation 6,000,000 850,000 64,500	6,000,000 850,000 64,500 6,914,500	\$61,105 \$568,134 \$501 \$629,741	\$37,4 \$326,3 \$8 \$364,5
Subtotal for Department Reserves : Subtotal for Department Reserves : Sotal for Facilities Development & Operations: A02 - Aquatic Facility Repair and Replacement sake Lytal Pool Facility Replacement santaluces Pool Facility Renovation Therapeutic Recreation Pool Resurfacing Subtotal for Aquatic Facility Repair and Replacement : A04 - Asphalt Paving & Striping APP Pathway Repairs Okeeheelee North Pathway Repairs	65,749,597 Parks and Recreation 6,000,000 850,000 64,500 6,914,500	6,000,000 850,000 64,500 6,914,500	\$61,105 \$568,134 \$501 \$629,741	\$37,4 \$326,3
Subtotal for Department Reserves : Subtotal for Department Reserves : Social for Facilities Development & Operations: A02 - Aquatic Facility Repair and Replacement Santaluces Pool Facility Replacement Santaluces Pool Facility Renovation Therapeutic Recreation Pool Resurfacing Subtotal for Aquatic Facility Repair and Replacement : A04 - Asphalt Paving & Striping TPP Pathway Repairs Disease North Pathway Repairs Disease North Pathway Repairs Disease North Pathway Repairs Disease North Pathway Repairs	65,749,597 Parks and Recreation 6,000,000 850,000 64,500 6,914,500	65,749,597 6,000,000 850,000 64,500 6,914,500	\$61,105 \$568,134 \$501 \$629,741 \$50,000 \$44,000	\$37,4 \$326,3 \${ \$364,4 \$50,4 \$44,
Subtotal for Department Reserves : Fotal for Facilities Development & Operations: A02 - Aquatic Facility Repair and Replacement Eake Lytal Pool Facility Replacement Estantaluces Pool Facility Renovation Therapeutic Recreation Pool Resurfacing Subtotal for Aquatic Facility Repair and Replacement :	65,749,597 Parks and Recreation 6,000,000 850,000 64,500 6,914,500 50,000 44,000 40,000	65,749,597 6,000,000 850,000 64,500 6,914,500 50,000 44,000 40,000	\$61,105 \$568,134 \$501 \$629,741 \$50,000 \$44,000	\$37,4 \$326,3 \$8 \$364,5 \$50,6
Subtotal for Department Reserves : Subtotal for Department Reserves : Solution of Facilities Development & Operations: A02 - Aquatic Facility Repair and Replacement Santaluces Pool Facility Replacement Santaluces Pool Facility Renovation Therapeutic Recreation Pool Resurfacing Subtotal for Aquatic Facility Repair and Replacement : A04 - Asphalt Paving & Striping IPP Pathway Repairs Dikeeheelee North Pathway Repairs SASCR Pathway Repairs Dikeeheelee Nature Center Pathway Repairs	65,749,597 Parks and Recreation 6,000,000 850,000 64,500 6,914,500 50,000 44,000 40,000 35,000	65,749,597 6,000,000 850,000 64,500 6,914,500 50,000 44,000 40,000 35,000	\$61,105 \$568,134 \$501 \$629,741 \$50,000 \$44,000 \$40,000 \$35,000	\$37,4 \$326,5 \$1 \$364,4 \$50,6 \$44,6 \$40,6 \$35,6





Description	Original Budget	Amended Budget	Committed Costs	Expended Costs
	Parks and Recreation			
A04 - Asphalt Paving & Striping				
Glades Pioneer Pathway Repairs	20,000	20,000	\$20,000	\$20,00
Caloosa Park Pathway Repairs	16,000	16,000	\$16,000	\$16,0
Cabana Colony Pathway Repairs	8,000	8,000	\$8,000	\$8,0
Subtotal for Asphalt Paving & Striping :	288,000	288,000	\$288,000	\$288,00
A06 - Athletic Field Renovations				
West Boynton Park Athletic Field Renovation	2,000,000	988,342	\$0	:
Buttonwood Park Athletic Field Renovation	1,500,000	11,658	\$11,658	\$11,6
Subtotal for Athletic Field Renovations :	3,500,000	1,000,000	\$11,658	\$11,6
B06 - Bridge or Boardwalk Replacement				
BASCR Nature Trail Boardwalk Replacement	225,000	225,000	\$576	\$5
Dubois Park Pedestrian Bridge Deck Replacement	60,000	0	\$0	
Beach Access Dune Crossover and Dock Repair and Replacement	25,000	25,000	\$25,000	\$25,0
Subtotal for Bridge or Boardwalk Replacement :	310,000	250,000	\$25,576	\$25,5
E02 - Existing Park Redevelopment or Expansion				
Bert Winters Park Redevelopment	200,000	200,000	\$512	\$5
Subtotal for Existing Park Redevelopment or Expansion :	200,000	200,000	\$512	\$5
G04 - Group Pavilion Replacement				
Jupiter Island Pavilion Replacement	150,000	150,000	\$384	\$3
Subtotal for Group Pavilion Replacement :	150,000	150,000	\$384	\$3
N02 - New Park Development				
Community Park New Development	1,000,000	1,000,000	\$18,397	\$17,5
Subtotal for New Park Development :	1,000,000	1,000,000	\$18,397	\$17,5
P06 - Playground Replacement				
JPP Osborne Boundless Playground Surface Replacement	175,000	166,839	\$166,839	\$166,8
Playground Replacement Countywide FY17	398,750	398,750	\$11,066	\$3,0
West Boynton Park Playground Surface Replacement	85,000	77,052	\$77,052	\$77,0
Lake Lytal Park Activity Building Playground Replacement	77,750	77,750	\$77,750	\$77,7
Playground Replacement Countywide FY18	812,000	812,000	\$2,080	\$2,0





150,000 1,698,500 150,000 250,000	150,000 1,682,391 150,000	\$384 \$335,172	\$38 \$327,2 0
1,698,500 150,000	1,682,391		
1,698,500 150,000	1,682,391		
150,000		\$335,172	\$327,20
	150.000		
	150.000		
	150.000	****	
250,000		\$3,216	\$3,2
	250,000	\$641	\$6
120,000	120,000	\$307	\$3
20,000	20,000	\$1,335	\$1,3
0 540,000	2,500,000 3,040,000	\$2,138 \$7,637	\$2,1 \$7,6
200 000	200 000	\$65,399	\$65,3
200,000	200,000	\$65,333	\$65 ,3
50,000	50,000	\$389	\$3
50,000	50,000	\$13,901	\$13,9
150,000	150,000	\$384	\$3
50,000	50,000	\$128	\$1
50,000	50,000	\$128	\$1
50,000	50,000	\$128	\$^
50,000	50,000	\$15,027	\$1
0	50,000	\$24,153	\$24,1
450,000	500,000	\$54,237	\$39,
270,000	270,000	\$692	\$6
12,000	12,000	\$12,000	\$12,0
282,000	282,000	\$12,692	\$12,6
4.200.000	4,200.000	\$121.419	\$116,2
1,200,000	1,200,000	\$3,074	\$3,0
5,400,000	5,400,000	\$124,493	\$119,3
	540,000 200,000 200,000 50,000 50,000 50,000 50,000 0 450,000 12,000 282,000	540,000 3,040,000 200,000 200,000 200,000 50,000 50,000 50,000 50,000 50,000 50,000 50,000 50,000 50,000 50,000 50,000 50,000 50,000 50,000 50,000 450,000 500,000 270,000 270,000 12,000 12,000 282,000 282,000	540,000 3,040,000 \$7,637 200,000 200,000 \$65,399 200,000 200,000 \$65,399 50,000 50,000 \$13,901 150,000 50,000 \$128 50,000 50,000 \$128 50,000 50,000 \$128 50,000 50,000 \$128 50,000 50,000 \$128 50,000 50,000 \$15,027 0 50,000 \$24,153 450,000 500,000 \$54,237





Appropriated - Detailed

Parks and Recreation Z90 - Department Reserves Parks Department Reserves 0 26,109 Subtotal for Department Reserves: 0 26,109	
Parks Department Reserves 0 26,109	
Parks Department Reserves 0 26,109	
Subtotal for Department Reserves : 0 26,109	
Total for Parks and Recreation: 20,933,000 20,933,000 \$	\$1,573,899 \$1,279,693
Program	
Z90 - Department Reserves	
Program Reserves 0 0	
Subtotal for Department Reserves : 0 0	
Total for Program: 0 0	
440,000,007	F4 70F 000
Grand Totals: 118,932,597 \$8	51,735,828 \$30,730,982

	PALM BEACH			
	INFRASTRUCTURE SALES	TAX TYPE 1 TRAN	SFER	
PROJECT:	PBSO Radios Replacement	CATEGORY:		Sheriff
PROJECT NO.:	Q005	DISTRICT NO:		Countywide
CONSTRUCTION DEPARTMENT:	Facilities Development & Operations	DEPT. TRANSFER	#:	18-01
OPERATING DEPARTMENT:	FD&O on behalf of PBSO			
A Type 1 Transfer authorizes the transfe	er sweep of Residual Funds from the App	roved Project Budget to	the Departme	nt Reserve.
Summary of Transfer Details:	Procurement of all radio equipment has l	been completed.		
		7/16/2010		
Date of Project Close-C		7/16/2018		
Approved Project Budg	et:	\$7,432,384		
Total Project Cost:		\$7,432,328		
Amount to be Transferr		\$56 \$0		
Department Reserve before this Transfer: Department Reserve after this Transfer:		\$56		
Department Reserve an	ter this Transfer:	\$30		
PALM BEACH COUNTY Requested by Operating Dept.: By: Zar Annua Way Title: dn facultures Date: 711118	Recommended by Jacobs P By: Title: Project Manager Date:		Title:	y OFMB:
PALM BEACH COUNTY Requested by Construction Dept.: By: Same as above Title: 1/16 Date:	/18			

Rev. 2/20/18

	PALM BEA	CH COUNTY		
	INFRASTRUCTURE SALE	·	NSFER	
PROJECT:	Northtree (residential roads)	CATEGORY:		Resurfacing
PROJECT NO.:	2019814	DISTRICT NO:		3
CONSTRUCTION DEPARTMENT:	Engineering and Public Works	DEPT. TRANSFER	R #:	19-01
OPERATING DEPARTMENT:	Engineering and Public Works			
A Type 2 Transfer authorizes; 1) change prioritization of an Approved Project.	es in an Approved Project Budget either by tra	ansfer to or from Departme	ent Reserves or anoth	her funding source or 2) re-
Summary of Transfer Details:				
resurfacing all the County owned/mainta another \$100k in FY 2020. This original project in 2017 with County reimbursem wait on the County's schedule to comple into two years but started and completed In summary, the funding for the entire pr	the the entire funding for the "Northtree (reside alined streets within the Northtree subdivision. I schedule was set based on the premise that the nent to follow (half in FY 2019 and half in FY ete the project. Due to many reasons (including in one time period. Project will remain at \$200,000 but the funding its reserves will be replenished by \$100,000 in	n. This project is currently the Northtree Homeowners Y 2020). Subsequently, the ng logistics and minimizing on in FY 2020 (\$100k) will	funded in two separas Association (HOA) e Northtree HOA decage community disruption of the decage community disruption of the decage of the de	ate years - \$100k in FY 2019 and) would front the money to complete the cided to not advance the resurfacing and stion), the project should not be split gh Engineering's IST Reserve account)
<u>x</u> FINANCIAL	pe 2 transfer will: (check all that apply) Authorize transfer to/from Departmental Res Authorize from a non-IST funding source to Document reprioritization of IST funded pro Transfer funds from an Approved Project Bu Project Plan date with 100% non-IST funds.	o supplement the Approved to be a supplement the Approved to be a supplemental Research.	d Project Budget.	t being completed prior to the IST
	sed/decreased to Project/Budget:	\$200,000 \$0		
Funding Source for N BCC or OFMB Appr	Non-IST Funds: roval Date for Non-IST Funds:			
Project Budget after	this Transfer:	\$200,000		
Department Reserve Department Reserve		\$856,605 \$756,605		
ŕ		•/		
SCHEDULE (For Transfers : Name of Approved P	,	Northtree (residential	roads)	
Approved Project Fu	anding Year;	FY 2019 and FY 2020		
Funding Year After t		FY 2019		
Name of Approved P Approved Project Fu				
Funding Year After t				
PALM BEACH COUNTY Requested by Engineering Dept.: By: Title: Steve Carrier, P.E. Assistant County Engineer	Recommended by Jacobs Projet By: Title: Project Manager Date: 9 27/8	et Management:	Recommended by Briting	2 Drector
PALM BEACH COUNTY Recommended by Engineering Dept.: By: Title: David Picks, P. F.	Recommended by Administrat By: Title: Patrick Rutter		Recommended by	
Title: <u>David Ricks, P.E.</u> County Engineer	Assistant County Adminis	trator	Date:	

Rev. 2/20/18

PALM BEACH COUNTY INFRASTRUCTURE SURTAX INDEPENDENT CITIZEN OVERSIGHT COMMITTEE

Proposed 2019 Meeting Dates

anuary 17, 2019	
ebruary 21, 2019	
March 21, 2019	
pril 18, 2019	
May 16, 2019	
une 20, 2019	
uly 18, 2019	
august 15, 2019	
eptember 19, 2019	
October 17, 2019	
lovember 21, 2019	
December 19, 2019	