PALM BEACH COUNTY INFRASTRUCTURE SURTAX REVENUES As of November 01, 2018

	Int	erest	Sale	s Tax	тот	AL	BUD	GET	Ove	rage/(Shortfall)
FY 2017	\$	185,642.45	\$	57,708,049.23	\$	57,893,691.68	\$	50,398,384.00	\$	7,495,307.68
FY 2018		1,217,519.52		76,457,846.74		77,675,366.26	\$	68,804,213.00	\$	8,871,153.26
FY 2019						-				
FY 2020						-				
FY 2021						-				
FY 2022						-				
FY 2023						-				
FY 2024						-				
FY 2025						-				
FY 2026						-				
FY 2027						-				
Cummulative	\$	1,403,161.97	\$	134,165,895.97	\$	135,569,057.94	\$	119,202,597.00	\$	16,366,460.94

SURTAX - RVSC 3520

FISCAL YEAR 2018								
3520								
REVENUE		BUDGETED	ACTUAL	SURPLUS /	% of			
MONTH				(SHORTFALL)	Budget			
OCT	1	5,399,789.71	6,051,591.61	651,801.90	8.9%			
NOV	2	5,270,589.08	6,526,804.09	1,256,215.01	9.6%			
DEC	3	5,690,354.91	7,687,306.98	1,996,952.07	11.3%			
JAN	4	6,946,920.95	6,517,164.00	-429,756.95	9.5%			
FEB	5	5,767,431.69	6,508,799.77	741,368.08	9.5%			
MAR	6	5,791,585.21	7,211,112.64	1,419,527.43	10.6%			
APR	7	6,394,914.25	6,333,602.78	-61,311.47	9.3%			
MAY	8	5,750,981.52	5,888,356.37	137,374.85	8.6%			
JUN	9	5,550,194.76	5,978,413.10	428,218.34	8.8%			
JUL	10	5,302,771.24	5,705,507.15	402,735.91	8.4%			
AUG	11	5,274,543.59	5,605,500.77	330,957.18	8.2%			
SEP	12	5,174,136.08	0.00	-5,174,136.08	0.0%			
Q1 Adj	13		2,069,612.13	2,069,612.13	3.0%			
Q2 Adj	14		2,232,017.50	2,232,017.50	3.3%			
Q3 Adj	15		2,142,057.85	2,142,057.85	3.1%			
Q4 Adj	16				0.0%			
		68,314,213.00	76,457,846.74	8,143,633.74				

F	VARIANCE FROM PRIOR YEAR
	10.0% 6.3% 6.2% 5.5% 2.3% 7.1% 2.6% 4.5% -100.0% 65.3% 8.4%

	FISCAL YEAR 2017						
	BUDGETED	ACTUAL	SURPLUS / (SHORTFALL)	% of Actual			
OCT NOV							
DEC							
JAN	6,738,982.54	5,923,788.81	-815,193.73	10.3%			
FEB	5,594,798.29	6,122,440.87	527,642.58	10.6%			
MAR	5,618,228.83	6,788,738.74	1,170,509.91	11.8%			
APR	6,203,498.76	6,001,540.71	-201,958.05	10.4%			
MAY	5,578,840.51	5,758,607.95	179,767.44	10.0%			
JUN	5,384,063.80	5,583,373.23	199,309.43	9.7%			
JUL	5,144,046.26	5,562,231.92	418,185.66	9.6%			
AUG	5,116,663.54	5,362,850.97	246,187.43	9.3%			
SEP	5,019,261.48	5,376,057.77	356,796.29	9.3%			
Q1 Adj							
Q2 Adj		1,350,568.13	1,350,568.13	2.3%			
Q3 Adj		1,976,250.59	1,976,250.59	3.4%			
Q4 Adj		1,901,599.54	1,901,599.54	3.3%			
	50,398,384.00	57,708,049.23	7,309,665.23	100.0%			

2017 Collected vs. Budgeted

114.5%



Program Summary

Data Date: 10/18/2018

	Description	Original Budget	Amended Budget	Committed Costs	Expended Costs
		Engineering			
1	Belvedere Rd. Canal Piping	1,000,000	1,000,000		
10	Bridge Modifications	12,200,000	12,200,000	\$294,392	\$150,511
17	Bridge Replacements	31,200,000	31,200,000	\$395,079	\$229,676
1	CR 880 Canal Bank Stabilization	5,000,000	5,000,000	\$1,518,032	\$1,460,582
4	Drainage (Pipe Replacements)	3,000,000	2,913,014	\$1,100,883	\$691,530
8	Drainage Improvements	25,000,000	25,000,000		
8	Pathways	5,000,000	5,000,000	\$2,713	\$2,713
121	Resurfacing	77,600,000	76,255,381	\$15,965,096	\$13,161,610
29	Signals and Signal Systems	15,000,000	15,500,000	\$694,991	\$424,58°
16	Street Lighting	12,000,000	12,000,000	\$28,307	\$27,724
27	Striping	9,000,000	9,075,000	\$1,222,095	\$934,789
1	Department Reserves	0	856,605		
al for Engir	neering:	196,000,000	196,000,000	\$21,221,589	\$17,083,714
	Facilities	Development & Operation	s		
8	General Government Facilities	95,922,200	95,922,200	\$893,573	\$893,572
2	Housing	31,200,000	31,200,000	\$28,848	\$28,84
3	Judicial	74,026,527	74,026,527	\$91,557	\$91,55
4	Sheriff	42,188,397	42,188,397	\$10,695,326	\$10,695,32
8	Sheriff - FDO	144,702,000	144,702,000	\$17,990,125	\$2,393,10
1	Department Reserves	0	0		
-1 6	ities Development & Operations:				
ai for Facili		388,039,124	388,039,124	\$29,699,429	\$14,102,410
al for Facili		388,039,124 Parks and Recreation	388,039,124	\$29,699,429	\$14,102,410
7			388,039,124 17,144,500	\$29,699,429 \$656,992	
	F	Parks and Recreation			\$513,528
7	F Aquatic Facility Repair and Replacement	Parks and Recreation	17,144,500	\$656,992	\$513,52i \$288,00i
7 32	Aquatic Facility Repair and Replacement Asphalt Paving & Striping	Parks and Recreation 17,144,500 990,550	17,144,500 990,550	\$656,992 \$288,000	\$513,528 \$288,000 \$11,658
7 32 7	Aquatic Facility Repair and Replacement Asphalt Paving & Striping Athletic Field Renovations	Parks and Recreation 17,144,500 990,550 22,820,000	17,144,500 990,550 20,320,000	\$656,992 \$288,000 \$11,658	\$14,102,410 \$513,528 \$288,000 \$11,656 \$25,793
7 32 7 3	Aquatic Facility Repair and Replacement Asphalt Paving & Striping Athletic Field Renovations Bridge or Boardwalk Replacement	Parks and Recreation 17,144,500 990,550 22,820,000 535,000	17,144,500 990,550 20,320,000 475,000	\$656,992 \$288,000 \$11,658 \$25,797	\$513,528 \$288,000 \$11,656 \$25,79
7 32 7 3 6	Aquatic Facility Repair and Replacement Asphalt Paving & Striping Athletic Field Renovations Bridge or Boardwalk Replacement Existing Park Redevelopment or Expansion	Parks and Recreation 17,144,500 990,550 22,820,000 535,000 13,400,000	17,144,500 990,550 20,320,000 475,000 13,400,000	\$656,992 \$288,000 \$11,658 \$25,797	\$513,52i \$288,00i \$11,65i \$25,79
7 32 7 3 6	Aquatic Facility Repair and Replacement Asphalt Paving & Striping Athletic Field Renovations Bridge or Boardwalk Replacement Existing Park Redevelopment or Expansion Fencing Replacement	Parks and Recreation 17,144,500 990,550 22,820,000 535,000 13,400,000 500,000	17,144,500 990,550 20,320,000 475,000 13,400,000 500,000	\$656,992 \$288,000 \$11,658 \$25,797	\$513,526 \$288,000 \$11,656 \$25,79 \$706
7 32 7 3 6 1	Aquatic Facility Repair and Replacement Asphalt Paving & Striping Athletic Field Renovations Bridge or Boardwalk Replacement Existing Park Redevelopment or Expansion Fencing Replacement Fresh Water Boat Ramps	Parks and Recreation 17,144,500 990,550 22,820,000 535,000 13,400,000 500,000 1,050,000	17,144,500 990,550 20,320,000 475,000 13,400,000 500,000 1,050,000	\$656,992 \$288,000 \$11,658 \$25,797 \$708	\$513,52 \$288,00 \$11,65 \$25,79 \$70
7 32 7 3 6 1 3 6	Aquatic Facility Repair and Replacement Asphalt Paving & Striping Athletic Field Renovations Bridge or Boardwalk Replacement Existing Park Redevelopment or Expansion Fencing Replacement Fresh Water Boat Ramps Group Pavilion Replacement	Parks and Recreation 17,144,500 990,550 22,820,000 535,000 13,400,000 500,000 1,050,000 1,200,000	17,144,500 990,550 20,320,000 475,000 13,400,000 500,000 1,050,000 1,200,000	\$656,992 \$288,000 \$11,658 \$25,797 \$708	\$513,52 \$288,00 \$11,65 \$25,79 \$70
7 32 7 3 6 1 3 6 3	Aquatic Facility Repair and Replacement Asphalt Paving & Striping Athletic Field Renovations Bridge or Boardwalk Replacement Existing Park Redevelopment or Expansion Fencing Replacement Fresh Water Boat Ramps Group Pavilion Replacement New Park Development	Parks and Recreation 17,144,500 990,550 22,820,000 535,000 13,400,000 500,000 1,050,000 1,200,000 22,900,000	17,144,500 990,550 20,320,000 475,000 13,400,000 500,000 1,050,000 1,200,000 22,900,000	\$656,992 \$288,000 \$11,658 \$25,797 \$708	\$513,52 \$288,00 \$11,65 \$25,79 \$70 \$53
7 32 7 3 6 1 3 6 3	Aquatic Facility Repair and Replacement Asphalt Paving & Striping Athletic Field Renovations Bridge or Boardwalk Replacement Existing Park Redevelopment or Expansion Fencing Replacement Fresh Water Boat Ramps Group Pavilion Replacement New Park Development Parking Lot Lighting Replacement	Parks and Recreation 17,144,500 990,550 22,820,000 535,000 13,400,000 500,000 1,050,000 1,200,000 22,900,000 3,202,000	17,144,500 990,550 20,320,000 475,000 13,400,000 500,000 1,050,000 1,200,000 22,900,000 3,202,000	\$656,992 \$288,000 \$11,658 \$25,797 \$708 \$531 \$22,315	\$513,52 \$288,00 \$11,65 \$25,79 \$70 \$53 \$21,51
7 32 7 3 6 1 3 6 3 15	Aquatic Facility Repair and Replacement Asphalt Paving & Striping Athletic Field Renovations Bridge or Boardwalk Replacement Existing Park Redevelopment or Expansion Fencing Replacement Fresh Water Boat Ramps Group Pavilion Replacement New Park Development Parking Lot Lighting Replacement Playground Replacement	Parks and Recreation 17,144,500 990,550 22,820,000 535,000 13,400,000 500,000 1,050,000 1,200,000 22,900,000 3,202,000 2,260,000	17,144,500 990,550 20,320,000 475,000 13,400,000 500,000 1,050,000 1,200,000 22,900,000 3,202,000 2,243,891	\$656,992 \$288,000 \$11,658 \$25,797 \$708 \$531 \$22,315	\$513,52 \$288,00 \$11,65 \$25,79 \$70 \$53 \$21,51 \$328,14 \$14,15
7 32 7 3 6 1 3 6 3 15 9	Aquatic Facility Repair and Replacement Asphalt Paving & Striping Athletic Field Renovations Bridge or Boardwalk Replacement Existing Park Redevelopment or Expansion Fencing Replacement Fresh Water Boat Ramps Group Pavilion Replacement New Park Development Parking Lot Lighting Replacement Playground Replacement Public Building Repair Replacement & Expansion	Parks and Recreation 17,144,500 990,550 22,820,000 535,000 13,400,000 500,000 1,050,000 1,200,000 22,900,000 3,202,000 2,260,000 21,330,000	17,144,500 990,550 20,320,000 475,000 13,400,000 500,000 1,050,000 1,200,000 22,900,000 3,202,000 2,243,891 23,830,000	\$656,992 \$288,000 \$11,658 \$25,797 \$708 \$531 \$22,315 \$336,113 \$14,152	\$513,52 \$288,00 \$11,65 \$25,79 \$70 \$53 \$21,51 \$328,14 \$14,15 \$65,39
7 32 7 3 6 1 3 6 3 15 9 22	Aquatic Facility Repair and Replacement Asphalt Paving & Striping Athletic Field Renovations Bridge or Boardwalk Replacement Existing Park Redevelopment or Expansion Fencing Replacement Fresh Water Boat Ramps Group Pavilion Replacement New Park Development Parking Lot Lighting Replacement Playground Replacement Public Building Repair Replacement & Expansion Restroom Replacement	Parks and Recreation 17,144,500 990,550 22,820,000 535,000 13,400,000 500,000 1,050,000 1,200,000 22,900,000 3,202,000 2,260,000 21,330,000 3,690,000	17,144,500 990,550 20,320,000 475,000 13,400,000 500,000 1,050,000 1,200,000 22,900,000 3,202,000 2,243,891 23,830,000 3,690,000	\$656,992 \$288,000 \$11,658 \$25,797 \$708 \$531 \$22,315 \$336,113 \$14,152 \$65,399	\$513,526 \$268,000 \$11,655 \$25,79 \$706 \$53 \$21,516 \$328,146 \$14,156 \$65,396 \$39,79
7 32 7 3 6 1 3 6 3 15 9 22 12	Aquatic Facility Repair and Replacement Asphalt Paving & Striping Athletic Field Renovations Bridge or Boardwalk Replacement Existing Park Redevelopment or Expansion Fencing Replacement Fresh Water Boat Ramps Group Pavilion Replacement New Park Development Parking Lot Lighting Replacement Playground Replacement Public Building Repair Replacement & Expansion Restroom Replacement Sanitary Sewer/Septic Systems	Parks and Recreation 17,144,500 990,550 22,820,000 535,000 13,400,000 500,000 1,050,000 1,200,000 22,900,000 3,202,000 2,260,000 21,330,000 3,690,000 950,000	17,144,500 990,550 20,320,000 475,000 13,400,000 500,000 1,050,000 1,200,000 22,900,000 3,202,000 2,243,891 23,830,000 3,690,000 1,000,000	\$656,992 \$288,000 \$11,658 \$25,797 \$708 \$531 \$22,315 \$336,113 \$14,152 \$65,399 \$54,689	\$513,528 \$288,000 \$11,656 \$25,79

Project #	Description	Original Budget	Amended Budget	Costs	Expended Costs
		Program			
1	Department Reserves	0	0		
Total for Progra	am:	0	0		
Grand Totals:		709,378,174	709,378,174	\$52,540,309	\$32,633,134



FY 2017 Projects

1 1 20 17 1 1	Ojeota
Project Name	Category
Engineer	ing
arted Projects	
Lake Osborne Dr. over Lake Bass Canal	Bridge Modifications
Palm Beach Lakes Blvd over FEC R/R	Bridge Modifications
Smith Sundy Rd. over LWDD Lat. 33 Canal	Bridge Modifications
Kudza Rd. over LWDD Lat. 8 Canal	Bridge Replacements
Prairie Rd. over LWDD Lat. 8 Canal	Bridge Replacements
CR 880 Canal Bank Stabilization	CR 880 Canal Bank Stabilization
Brown's Farms Road	Resurfacing
CR 880	Resurfacing
Sections of Clint Moore Road	Striping
Sections of Congress Avenue	Striping
Sections of Gateway Blvd.	Striping
Sections of Hagen Ranch Road	Striping
Sections of Jog Road	Striping
Sections of Military Trail	Striping
Sections of Old Dixie Hwy.	Striping
Sections of Palm Beach Lakes Blvd.	Striping
Sections of Seacrest Blvd.	Striping
uture Projects	
None	
ompleted Projects	
Sections of Kirk Road	Drainage (Pipe Replacements)
CR A1A from Donald Ross Rd. to Marcinski	Resurfacing
Gun Club Rd. from Jog Rd. to Congress Ave.	Resurfacing
Haverhill Rd.from Okeechobee Blvd. to Roebuck Rd.	Resurfacing

Facilities Development & Operations

Resurfacing

Resurfacing

Resurfacing

Started Projects

Lantana Rd. from west of SR7 to Turnpike

Military Trail from PGA Blvd. to Donald Ross Rd.

Woolbright Road from Military Trail to Lawrence Road

Countywide ADA Renovations General Government Facilities
Countywide Radio Replacement General Government Facilities

Housing Units for Homeless, Extremely Low Income, & Low Income
Courthouse Electronics System R&R/Command Center
Judicial
Evidence Building
Headquarters R&R
Sheriff - FDO
Main Detention Center Electronics
Sheriff - FDO

Future Projects

None

Completed Projects

Radios Replacement Sheriff



FY 2017 Projects

Project Name	Category
Parks and Recrea	Projects Lake Lytal Pool Facility Replacement Santaluces Pool Facility Renovation Lake Lytal Park Activity Building Playground Replacement Playground Replacement Playground Replacement Sanitary Sewer and Septic System Replacement Playground Replacement Playground Replacement Playground Replacement Sanitary Sewer and Septic System Replacement Playground Replacement Sanitary Sewer and Septic System Replacement Playground Replacement Sanitary Sewer and Septic System Replacement Restroom Replacement Restroom Replacement Restroom Replacement Community Park New Development (Paulette Burdick Park) Sunset Cove Amphitheater Sound System Replacement Sports Field Lighting Replacement - Countywide FY17 Sports Lighting Replacement
Started Projects	
Lake Lytal Pool Facility Replacement	Aquatic Facility Repair and Replacement
Santaluces Pool Facility Renovation	Aquatic Facility Repair and Replacement
Lake Lytal Park Activity Building Playground Replacement	Playground Replacement
· · · · · · · · · · · · · · · · · · ·	, , , ,
Loxahatchee Groves Septic System Replacement	Sanitary Sewer and Septic System Replacement
Kreusler Park Restroom Replacement	Restroom Replacement
Sunset Cove Amphitheater Sound System Replacement	Public Building Repair Replacement and Expansion
Future Projects	
Buttonwood Park Athletic Field Renovation	Athletic Field Renovations
West Boynton Park Athletic Field Renovation	Aquatic Facility Repair and Replacement Aquatic Facility Repair and Replacement Int Playground Replacement Sanitary Sewer and Septic System Replacement Playground Replacement Sanitary Sewer and Septic System Replacement Sanitary Sewer and Septic System Replacement Restroom Replacement New Park Development Public Building Repair Replacement and Expansion Sports Lighting Replacement

Aquatic Facility Repair and Replacement

Completed Projects

Therapeutic Recreation Pool Resurfacing

West Boynton Park Playground Surface Replacement

JPP Osborne Boundless Playground Surface Replacement

Playground Replacement

Playground Replacement



FY 2018 Projects

	1 1 2010 F10 Jects	
	Project Name	Category
	Engineering	
Star	ted Projects	
	Sections of Randolph Siding Rd.	Drainage (Pipe Replacements)
	Various other locations Countywide	Drainage (Pipe Replacements)
	Sections of Indiantown Road Pipe	Drainage (Pipe Replacements)
	Hood Road from Briarlake Dr. to W. of Turnpike	Pathways
	Cannon Gate (residential roads)	Resurfacing
	Congress Ave. from Lake Ida Rd. to Summit Dr.	Resurfacing
	Congress Ave. from Miner Rd. to south of Hypoluxo Rd.	Resurfacing
	Community Dr. from Haverhill Rd. to Military Trail	Resurfacing
	Duda Extension from C.R. 880 to Gator Blvd.	Resurfacing
	Military Tr. from Hypoluxo Rd. to Lake Worth Rd.	Resurfacing
	Military Trail from County Line to Palmetto Park Rd	Resurfacing
	Northlake Blvd. from Military Trail to Beeline Hwy.	Resurfacing
	Okeechobee Blvd. from Sem. Pratt Whitney Rd to Royal Palm Beach Blvd.	Resurfacing
	Lawerence Rd. from Boynton Beach Blvd. to Lantana Rd.	Resurfacing
	Randolph Siding Rd. from 110th to Jupiter Farms Rd.	Resurfacing
	Old Boynton Rd. from Knuth Rd. to Congress Ave.	Resurfacing
	Pratt Whitney Rd. from Indiantown Rd. to north County line	Resurfacing
	Sam Center Rd. from C.R. 880 to Gator Blvd.	Resurfacing
	Summit Blvd from Military Tr to Congress Ave.	Resurfacing
	Golf Road from Military Trail to Congress Ave.	Resurfacing
	Blue Heron Blvd. & Riviera FS # 2	Signals and Signal Systems
	Video Detection (80 +/- intersection)	Signals and Signal Systems
	School Zone System Upgrade	Signals and Signal Systems
	Street Lighting LED replacements - Countywide	Street Lighting
	Sections of 10th Avenue North	Striping
	Sections of 45th Street	Striping
	Sections of Australian Avenue	Striping
	Sections of Belvedere Road	Striping
	Sections of Haverhill Road	Striping
	Sections of Hypoluxo Road	Striping
	Sections of Indiantown Road Striping	Striping
	Sections of Lyons Road	Striping
	Sections of Okeechobee Blvd.	Striping
	Sections of Palmetto Park Road	Striping
	Sections of Summit Blvd.	Stricping
	Sections of Yamato Road	Striping
	Wabasso Dr. over LWDD Lat. 2 Canal	Bridge Replacements
Futu	ure Projects	
	Belvedere Rd over E-3 canal	Bridge Replacements
	Prosperity Farms Rd. over SFWMD C-17 Canal	Bridge Replacements
	Boynton Beach Blvd. & Seacrest Blvd.	Signals and Signal Systems

Completed Projects

Sections of Lantana Road

None

Facilities Development & Operations

Printed on: 11/8/2018 Palm_Beach Page 3

Striping



FY 2018 Projects

Project Name

Started Projects

Four Points

Vehicle Replacement

Detention Center Facilities R/R (Phases 3-5)

Future Projects

None

Completed Projects

None

Parks and Recreation

Started Projects

Ocean Inlet Park and Marina Renovation

Beach Access Dune Crossover and Dock Repair and Replacement

Sports Field Lighting Replacement - Countywide FY18

Triangle Park Septic System Replacement

Future Projects

BASCR Nature Trail Boardwalk Replacement

Bert Winters Park Redevelopment

Jupiter Island Pavilion Replacement

Playground Replacement - Countywide FY18

West Boynton Skate Park Repair and Renovation

JBE Barn Painting and Rust Treatment

JBE Sound System Replacement

Ocean Rescue Wooden Guard Tower Repair and Renovation

Jupiter Farms Park Septic System Replacement Lake Ida West Park Septic System Replacement Okeeheelee Caretaker Septic System Replacement

Haverhill Park Racquetball Court Replacement

Completed Projects

Veterans Park Irrigation Well Replacement

BASCR Dog Park Pathway Repairs

BASCR Pathway Repairs

Cabana Colony Pathway Repairs

Caloosa Park Pathway Repairs

Dyer Park Pathway Repairs

Glades Pioneer Pathway Repairs

JPP Pathway Repairs

Lake Ida Dog Park Pathway Repairs

Okeeheelee Nature Center Pathway Repairs

Okeeheelee North Pathway Repairs

Dubois Park Pedestrian Bridge Deck Replacement

Cabana Colony Basketball Court Resurfacing

General Government Facilities

Sheriff

Category

Sheriff - FDO

Public Building Repair Replacement and Expansion

Bridge or Boardwalk Replacement

Sports Lighting Replacement

Sanitary Sewer and Septic System Replacement

Bridge or Boardwalk Replacement

Existing Park Redevelopment or Expansion

Group Pavilion Replacement

Playground Replacement

Playground Replacement

Public Building Repair Replacement and Expansion

Public Building Repair Replacement and Expansion

Public Building Repair Replacement and Expansion

Sanitary Sewer and Septic System Replacement

Sanitary Sewer and Septic System Replacement

Sanitary Sewer and Septic System Replacement

Sport Court Replacement and Resurfacing

Sanitary Sewer and Septic System Replacement

Asphalt Paving and Striping

Asphalt Paving and Striping

Asphalt Paving and Striping

Asphalt Paving and Striping

Asphalt Paving and Striping

Bridge or Boardwalk Replacement

Sport Court Replacement and Resurfacing



FY 2019Projects

Project Name	Category
	Engineering

Started Projects

None

Future Projects

CR 880 (Old SR 80) Over C-51 Canal (930940) **Bridge Replacements** Florida Mango Rd. over LWDD Lat. 8 Canal (PB934338) **Bridge Replacements** Congress Ave. over PBC Lat. 2 Canal (934251) **Bridge Replacements** Sam Senter Rd. over Ocean Canal (SFWMD Lat. 13 Canal) (934513) **Bridge Replacements Bridge Replacements** Congress Ave. over LWDD Lat. 24 Canal (PB934479) A1A from US1 to Donald Ross **Drainage Improvements** Jog Road from Lake Ida Rd to Boynton Beach Blvd Resurfacing SW 18th St. from SR7 to Boca Rio Rd. Resurfacing Lantana Rd from I-95 to US-1 Resurfacing Pinehurst Dr. from Lake Worth Rd. to Forest Hill Blvd. Resurfacing Jog Rd. from Summit Blvd to Gun Club Rd. Resurfacing Frederick Small Rd from Central Blvd. to Military Trail Resurfacing Woolbright Rd. from Lawerence Rd to Congress Ave. Resurfacing Frederick Small Rd. from Military Trail to Palmwood Rd. Resurfacing Northtree (residential roads) Resurfacing Lantana Road (Turnpike to High Ridge Road) Street Lighting **Belvedere Homes** Street Lighting Jog Road (Lake Ida Road to Old Clint Moore Road) Street Lighting Jog Road (Gateway Blvd. to Woolbright Road) Street Lighting Jog Road (SR80 to Forest Hill Blvd.) Street Lighting Linton Blvd. (Military Trail to Jog Road) Street Lighting Melalueca Lane (Greenacres City Limits to Kirk Road) Street Lighting

Completed Projects

None

Facilities Development & Operations

Started Projects

None

Future Projects

Animal Care & Control

Central County Housing Resource Center Lake Worth West Substation General Government Facilities

Housing Sheriff - FDO

Completed Projects

None



FY 2019Projects

Project Name	Category
	Parks and Recreation

Started Projects

None

Future Projects

Agua Crest Aguatic Complex Major Renovation and Reconstruction

Okeeheelee North Roadways

West Boynton Park Parking Lot - Striping

South Inlet Parking Lot - Striping

Ocean Inlet Pathways (Asphalt)

Seminole Palms Parking Lot - Striping

South Bay Park - Pathway Repairs

Veterans Parking Lot - Striping

Seminole Palms Pathways (Asphalt)

Ocean Inlet Park Street/Parking Lot Lighting Replacement LED Lights

Jupiter Farms Park Street/Parking Lot Lighting Replacement LED Lights

West Jupiter Park and Recreation Center Basketball Courts

Carlin Park

Playground Replacement - Countywide FY19

Aquatic Facility Repair and Replacement

Asphalt Paving & Striping

Asphalt Paving & Striping

Asphalt Paving & Striping

Asphalt Paving & Striping

Asphalt Paving & Striping
Asphalt Paving & Striping

Asphalt Paving & Striping

Aspirant Faving & Striping

Asphalt Paving & Striping Asphalt Paving & Striping

Parking Lot Lighting Replacement

Parking Lot Lighting Replacement

Sport Court Replacement/ Resurfacing

Sports Lighting Replacement

Playground Replacement

Completed Projects

None



Appropriated - Summary

Data Date: 10/18/2018

FY17 AND FY18 IST FUNDING ONLY

Project #	Description	Original Budget	Amended Budget	Committed Costs	Expended Costs
		Engineering			
3	Bridge Modifications	1,800,000	1,800,000	\$294,392	\$150,511
5	Bridge Replacements	1,400,000	1,400,000	\$395,079	\$229,676
1	CR 880 Canal Bank Stabilization	3,000,000	3,000,000	\$1,518,032	\$1,460,582
4	Drainage (Pipe Replacements)	1,500,000	1,413,014	\$1,100,883	\$691,530
1	Pathways	200,000	200,000	\$2,713	\$2,71
24	Resurfacing	19,400,000	18,055,381	\$15,965,096	\$13,161,610
4	Signals and Signal Systems	1,000,000	1,500,000	\$694,991	\$424,58
1	Street Lighting	1,950,000	1,950,000	\$28,307	\$27,724
22	Striping	2,000,000	2,075,000	\$1,222,095	\$934,789
1	Department Reserves	0	856,605		
otal for Engir	neering:	32,250,000	32,250,000	\$21,221,589	\$17,083,714
	Facilitie	s Development & Operation	s		
3	General Government Facilities	1,570,000	1,570,000	\$893,573	\$893,57
1	Housing	5,100,000	5,100,000	\$28,848	\$28,84
1	Judicial	9,999,700	9,999,700	\$91,557	\$91,55
2	Sheriff	11,082,897	11,082,897	\$10,695,326	\$10,695,32
4	Sheriff - FDO	37,997,000	37,997,000	\$17,990,125	\$2,393,10
1	Department Reserves	0	0		
otal for Facili	ities Development & Operations:	65,749,597	65,749,597	\$29,699,429	\$14,102,41
		Parks and Recreation			
3	Aquatic Facility Repair and Replacement	6,914,500	6,914,500	\$656,992	\$513,52
10	Asphalt Paving & Striping	288,000	288,000	\$288,000	\$288,00
2	Athletic Field Renovations	3,500,000	1,000,000	\$11,658	\$11,65
3	Bridge or Boardwalk Replacement	310,000	250,000	\$25,797	\$25,79
1	Existing Park Redevelopment or Expansion	200,000	200,000	\$708	\$70
1	Group Pavilion Replacement	150,000	150,000	\$531	\$53
1	New Park Development	1,000,000	1,000,000	\$22,315	\$21,51
6	Playground Replacement	1,698,500	1,682,391	\$336,113	\$328,14
5	Public Building Repair Replacement & Expansion	540,000	3,040,000	\$14,152	\$14,15
1	Restroom Replacement	200,000	200,000	\$65,399	\$65,39
8	Sanitary Sewer/Septic Systems	450,000	500,000	\$54,689	\$39,79
2	Sport Court Replacement/ Resurfacing	282,000	282,000	\$12,956	\$12,95
2	Sports Lighting Replacement	5,400,000	5,400,000	\$129,979	\$124,82
	Department Reserves	0	26,109		



Appropriated - Summary

Project # Description	Original Budget	Amended Budget	Committed Costs	Expended Costs
Total for Parks and Recreation:	20,933,000	20,933,000	\$1,619,291	\$1,447,010
	Program			
1 Department Reserves	0	0		
Total for Program:	0	0		
0.1711	440,000,507	440,000,507	4=0 = 10 000	400 000 101
Grand Totals:	118,932,597	118,932,597	\$52,540,309	\$32,633,134



Appropriated - Detailed

Data Date: 10/18/2018

IST FUNDING THROUGH CURRENT FISCAL YEAR ONLY

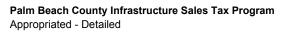
Description	Original Budget	Amended Budget	Committed Costs	Expended Costs
	Engineering			
B04 - Bridge Modifications				
Smith Sundy Rd. over LWDD Lat. 33 Canal (PB934411)	600,000	600,000	\$149,387	\$34,75
Palm Beach Lakes Blvd over FEC R/R (937709)	1,500,000	1,500,000	\$21,103	\$21,10
Lake Osborne Dr. over Lake Bass Canal (PB934354)	600,000	600,000	\$123,902	\$94,65
Subtotal for Bridge Modifications :	2,700,000	2,700,000	\$294,392	\$150,51
B08 - Bridge Replacements				
Prairie Rd. over LWDD Lat. 8 Canal (PB934334)	600,000	600,000	\$149,992	\$121,22
Kudza Rd. over LWDD Lat. 8 Canal (934312)	700,000	700,000	\$113,633	\$81,14
Prosperity Farms Rd. over SFWMD C-17 Canal (934116)	500,000	500,000	\$4,455	\$4,45
Belvedere Rd over E-3 canal (934205 & 934206)	450,000	450,000	\$1,593	\$1,59
Wabasso Dr. over LWDD Lat. 2 Canal (934237)	150,000	150,000	\$122,147	\$17,99
CR 880 (Old SR 80) Over C-51 Canal (930940)	2,700,000	2,700,000		
Florida Mango Rd. over LWDD Lat. 8 Canal (PB934338)	700,000	700,000		
Congress Ave. over PBC Lat. 2 Canal (934251)	200,000	200,000	\$251	\$25
Sam Senter Rd. over Ocean Canal (SFWMD Lat. 13 Canal) (934513)	150,000	150,000	\$1,159	\$1,1
Congress Ave. over LWDD Lat. 24 Canal (PB934479)	150,000	150,000	\$1,849	\$1,84
Subtotal for Bridge Replacements :	6,300,000	6,300,000	\$395,079	\$229,67
C02 - CR 880 Canal Bank Stabilization				
CR 880 Canal Bank Stabilization	3,000,000	3,000,000	\$1,518,032	\$1,460,58
Subtotal for CR 880 Canal Bank Stabilization :	3,000,000	3,000,000	\$1,518,032	\$1,460,58
D02 - Drainage (Pipe Replacements)				
Sections of Kirk Road	500,000	413,014	\$413,014	\$413,0°
Various other locations Countywide	500,000	500,000	\$489,256	\$200,62
Sections of Randolph Siding Rd.	300,000	300,000	\$77,185	\$77,18
Sections of Indiantown Road Pipe	200,000	200,000	\$121,428	\$70
Subtotal for Drainage (Pipe Replacements) :	1,500,000	1,413,014	\$1,100,883	\$691,5
D04 - Drainage Improvements				
A1A from US1 to Donald Ross	100,000	100,000		
Subtotal for Drainage Improvements :	100,000	100,000		
Prolog Manager Printed on: 11/1/2018 Palm_Bea	ach			Pa

Palm Beach County Infrastructure Sales Tax Program Appropriated - Detailed



Description	Original Budget	Amended Budget	Committed Costs	Expended Costs				
Engineering								
204 Pothwere								
P04 - Pathways	200 000	200 000	¢0.740	#0.7				
Hood Road from Briarlake Dr. to W. of Turnpike	200,000	200,000	\$2,713	\$2,71				
Subtotal for Pathways :	200,000	200,000	\$2,713	\$2,71				
R04 - Resurfacing								
Woolbright Road from Military Trail to Lawrence Road	1,000,000	792,152	\$792,153	\$792,15				
Military Trail from PGA Blvd. to Donald Ross Rd.	1,800,000	1,576,226	\$1,576,226	\$1,576,22				
Gun Club Rd. from Jog Rd. to Congress Ave.	1,400,000	841,011	\$841,011	\$841,0				
Haverhill Rd.from Okeechobee Blvd. to Roebuck Rd.	1,200,000	707,123	\$707,123	\$707,1				
Lantana Rd. from west of SR7 to Turnpike	900,000	850,873	\$850,873	\$850,8				
CR A1A from Donald Ross Rd. to Marcinski	300,000	237,996	\$237,997	\$237,9				
CR 880	900,000	900,000	\$535,129	\$514,96				
Brown's Farms Road	600,000	600,000	\$363,900	\$347,34				
Military Tr. from Hypoluxo Rd. to Lake Worth Rd.	2,200,000	2,200,000	\$1,849,295	\$1,515,18				
Lawerence Rd. from Boynton Beach Blvd. to Lantana Rd.	1,600,000	1,600,000	\$1,579,349	\$170,44				
Northlake Blvd. from Military Trail to Beeline Hwy.	1,500,000	1,500,000	\$1,296,344	\$1,296,34				
Okeechobee Blvd. from Sem. Pratt Whitney Rd to Royal Palm Beach Blvd.	1,500,000	1,500,000	\$1,174,602	\$1,138,92				
Military Trail from County Line to Palmetto Park Rd	900,000	900,000	\$570,940	\$524,02				
Summit Blvd from Military Tr to Congress Ave.	700,000	700,000	\$577,493	\$550,61				
Congress Ave. from Miner Rd. to south of Hypoluxo Rd.	600,000	600,000	\$449,216	\$421,37				
Golf Road from Military Trail to Congress Ave.	600,000	850,000	\$780,014	\$5,01				
Congress Ave. from Lake Ida Rd. to Summit Dr.	500,000	500,000	\$495,812	\$442,67				
Cannon Gate (residential roads)	400,000	400,000	\$238,478	\$238,47				
Duda Extension from C.R. 880 to Gator Blvd.	300,000	300,000	\$212,006	\$212,00				
Sam Center Rd. from C.R. 880 to Gator Blvd.	200,000	200,000	\$181,132	\$168,39				
Community Dr. from Haverhill Rd. to Military Trail	200,000	200,000	\$188,961	\$169,80				
Pratt Whitney Rd. from Indiantown Rd. to north County line	200,000	200,000	\$133,066	\$133,06				
Old Boynton Rd. from Knuth Rd. to Congress Ave.	200,000	200,000	\$191,792	\$177,39				
Randolph Siding Rd. from 110th to Jupiter Farms Rd.	200,000	200,000	\$142,185	\$130,18				
Jog Road from Lake Ida Rd to Boynton Beach Blvd	1,800,000	1,800,000						
SW 18th St. from SR7 to Boca Rio Rd.	900,000	900,000						
_antana Rd from I-95 to US-1	500,000	500,000						
Pinehurst Dr. from Lake Worth Rd. to Forest Hill Blvd.	500,000	500,000						
log Rd. from Summit Blvd to Gun Club Rd.	400,000	400,000						
Frederick Small Rd from Central Blvd. to Military Trail	300,000	300,000						
Noolbright Rd. from Lawerence Rd to Congress Ave.	200,000	200,000						
Frederick Small Rd. from Military Trail to Palmwood Rd.	200,000	200,000						
Northtree (residential roads)	100,000	100,000						
Subtotal for Resurfacing :	24,800,000	23,455,381	\$15,965,096	\$13,161,61				

S08 - Signals and Signal Systems





Description	Original Budget	Amended Budget	Committed Costs	Expended Costs
	Engineering			
S08 - Signals and Signal Systems				
Boynton Beach Blvd. & Seacrest Blvd.	400,000	400,000	\$1,416	\$1,41
Blue Heron Blvd. & Riviera FS # 2	400,000	400,000	\$44,646	\$5,86
Video Detection (80 +/- intersection)	200,000	200,000	\$208,217	\$150,85
School Zone System Upgrade	0	500,000	\$440,712	\$266,44
Subtotal for Signals and Signal Systems :	1,000,000	1,500,000	\$694,991	\$424,58
S14 - Street Lighting				
Street Lighting LED Replacements Countywide FY18	1,950,000	1,950,000	\$28,307	\$27,72
Street Lighting LED Replacements Countywide FY19 Street Lighting LED Replacements Countywide FY19	820,000	820,000	φ 2 0,30 <i>1</i>	φ21,12
Street Lighting LED Replacements Countywide FY19 Belvedere Homes				
Delivered Fillings	180,000	180,000		
Subtotal for Street Lighting :	2,950,000	2,950,000	\$28,307	\$27,72
S16 - Striping				
Sections of Jog Road	350,000	350,000	\$309,430	\$243,22
Sections of Military Trail	200,000	200,000	\$136,687	\$136,6
Sections of Congress Avenue	100,000	100,000	\$50,227	\$50,2
Sections of Gateway Blvd.	100,000	100,000	\$76,915	\$76,9
Sections of Seacrest Blvd.	50,000	50,000	\$31,589	\$31,5
Sections of Old Dixie Hwy.	50,000	50,000	\$16,285	\$16,2
Sections of Clint Moore Road	50,000	50,000	\$34,182	\$34,1
Sections of Hagen Ranch Road	50,000	50,000	\$49,596	\$49,5
Sections of Palm Beach Lakes Blvd.	50,000	50,000	\$29,252	\$29,25
Sections of Lyons Road	200,000	200,000	\$106,066	\$106,0
Sections of Haverhill Road	100,000	100,000	\$21,422	\$21,4
Sections of Belvedere Road	100,000	100,000	\$23,019	\$23,0
Sections of Yamato Road	75,000	75,000	\$66,636	\$20
Sections of Indiantown Road Striping	75,000	75,000	\$28,727	\$2i
Sections of Palmetto Park Road	75,000	75,000	\$52,601	\$52,6
Sections of Hypoluxo Road	75,000	75,000	\$53,228	\$2
Sections of Australian Avenue	75,000	75,000	\$11,088	\$26
Sections of Lantana Road	75,000	75,000	\$266	\$2
Sections of Okeechobee Blvd.	50,000	50,000	\$44,666	\$44,6
Sections of 10th Avenue North	50,000	50,000	\$17,483	\$17,4
Sections of 45th Street	50,000	50,000	\$11,600	\$1
Sections of Summit Blvd.	0	75,000	\$51,131	\$
Subtotal for Striping :	2,000,000	2,075,000	\$1,222,095	\$934,7
Z90 - Department Reserves				
Engineering Department Reserves	0	856,605		
Subtotal for Department Reserves :	0	856,605		
Prolog Manager Printed on: 11/1/2018 Palm_Beach				Pa



Prolog Manager

Printed on: 11/1/2018

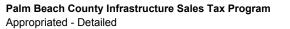
Palm_Beach

Page 4

Palm Beach County Infrastructure Sales Tax Program

Appropriated - Detailed

Description	Original Budget	Amended Budget	Committed Costs	Expended Costs
	Engineering			
Total for Engineering:	44,550,000	44,550,000	\$21,221,589	\$17,083,71
	ities Development & Operation	S		
G02 - General Government Facilities				
Four Points	450,000	450,000	\$13,546	\$13,54
Countywide ADA Renovations	250,000	250,000	\$18,277	\$18,27
Countywide Radio Replacement	870,000	870,000	\$861,750	\$861,74
Animal Care & Control	6,000,000	6,000,000		
Subtotal for General Government Facilities :	7,570,000	7,570,000	\$893,573	\$893,5
H02 - Housing				
	7,650,000	7 650 000	\$28,848	\$28,84
Housing Units for Homeless, Extremely Low Income, & Low Income	7,650,000 5,700,000	7,650,000 5,700,000	Φ ∠ ö , ö 4 ö	\$∠8,8
Central County Housing Resource Center		5,700,000		
Subtotal for Housing :	13,350,000	13,350,000	\$28,848	\$28,8
J02 - Judicial				
Courthouse Electronics System R&R/Command Center	12,999,700	12,999,700	\$91,557	\$91,5
Subtotal for Judicial :	12,999,700	12,999,700	\$91,557	\$91,5
S04 - Sheriff				
Radios Replacement	7,432,384	7,432,384	\$7,432,329	\$7,432,33
/ehicle Replacement	7,301,026	7,301,026	\$3,262,997	\$3,262,9
Subtotal for Sheriff :	14,733,410	14,733,410	\$10,695,326	\$10,695,3
S06 - Sheriff - FDO				
Evidence Building	21,336,540	21,336,540	\$520,494	\$220,0
Headquarters R&R	12,647,000	12,647,000	\$1,382,113	\$356,7
Nain Detention Center Electronics	10,300,000	10,300,000	\$8,409,982	\$1,023,0
ake Worth West Substation	1,213,460	1,213,460	ψο,-του,σο2	ψ1,023,0
Detention Center Facilities R/R (Phases 3-5)	23,200,000	23,200,000	\$7,677,536	\$793,3
Subtotal for Sheriff - FDO :	68,697,000	68,697,000	\$17,990,125	\$2,393,1
Z90 - Department Reserves				
	_	_		
FDO Department Reserves	0	0		
Subtotal for Department Reserves :	0	0		





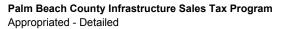
Dubois Park Pedestrian Bridge Deck Replacement

Description	Original Budget	Amended Budget	Committed	Expended Costs					
	, g		Costs	,,,,,,,,,,,,,,,,,,,,,,,,,,,,,,,,,,,,,,,					
Facilities Development & Operations									
Total for Facilities Development & Operations:	117,350,110	117,350,110	\$29,699,429	\$14,102,41					
	Parks and Recreation								
A02 - Aquatic Facility Repair and Replacement									
Lake Lytal Pool Facility Replacement	6,000,000	6,000,000	\$83,641	\$83,64					
Santaluces Pool Facility Renovation	850,000	850,000	\$572,850	\$429,38					
Therapeutic Recreation Pool Resurfacing	64,500	64,500	\$501	\$50					
Aqua Crest Pool Facility Replacement	6,000,000	6,000,000							
Subtotal for Aquatic Facility Repair and Replacement :	12,914,500	12,914,500	\$656,992	\$513,52					
A04 - Asphalt Paving & Striping									
JPP Pathway Repairs	50,000	50,000	\$50,000	\$50,00					
Okeeheelee North Pathway Repairs	44,000	44,000	\$44,000	\$44,00					
BASCR Pathway Repairs	40,000	40,000	\$40,000	\$40,00					
Okeeheelee Nature Center Pathway Repairs	35,000	35,000	\$35,000	\$35,00					
BASCR Dog Park Pathway Repairs	25,000	25,000	\$25,000	\$25,00					
Dyer Park Pathway Repairs	25,000	25,000	\$25,000	\$25,00					
Lake Ida Dog Park Pathway Repairs	25,000	25,000	\$25,000	\$25,00					
Glades Pioneer Pathway Repairs	20,000	20,000	\$20,000	\$20,00					
Caloosa Park Pathway Repairs	16,000	16,000	\$16,000	\$16,00					
Cabana Colony Pathway Repairs	8,000	8,000	\$8,000	\$8,00					
Okeeheelee North Roadway Repairs	15,000	15,000		,					
West Boynton Park Parking Lot Repairs	10,000	10,000							
South Inlet Parking Lot Repairs	8,100	8,100							
Ocean Inlet Pathway Repairs	7,000	7,000							
Seminole Palms Parking Lot Repairs	6,000	6,000							
South Bay Pathway Repairs	5,850	5,850							
Veterans Parking Lot Repairs	5,000	5,000							
Seminole Palms Pathway Repairs	4,000	4,000							
Subtotal for Asphalt Paving & Striping :	348,950	348,950	\$288,000	\$288,00					
A06 - Athletic Field Renovations									
	2,000,000	000 242	**	•					
West Boynton Park Athletic Field Renovation Suttonwood Park Athletic Field Renovation	2,000,000	988,342 11,658	\$0 \$11,658	\$ \$11.65					
Subtotal for Athletic Field Renovations :	1,500,000 3,500,000	1,000,000	\$11,658 \$11,658	\$11,65 \$11,65					
B06 - Bridge or Boardwalk Replacement									
BASCR Nature Trail Boardwalk Replacement	225,000	225,000	\$797	\$79					

Prolog ManagerPrinted on: 11/1/2018Palm_BeachPage 5

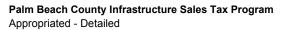
60,000

\$0





Description	Original Budget	Amended Budget	Committed Costs	Expended Costs
Pa	rks and Recreation			
B06 - Bridge or Boardwalk Replacement				
Beach Access Dune Crossover and Dock Repair and Replacement	50,000	50,000	\$25,000	\$25,000
Subtotal for Bridge or Boardwalk Replacement :	335,000	275,000	\$25,797	\$25,79
E02 - Existing Park Redevelopment or Expansion				
Bert Winters Park Redevelopment	200,000	200,000	\$708	\$708
Subtotal for Existing Park Redevelopment or Expansion :	200,000	200,000	\$708	\$708
G04 - Group Pavilion Replacement				
Jupiter Island Pavilion Replacement	150,000	150,000	\$531	\$53
Subtotal for Group Pavilion Replacement :	150,000	150,000	\$531	\$53
N02 - New Park Development				
Community Park New Development	1,000,000	1,000,000	\$22,315	\$21,51
Subtotal for New Park Development :	1,000,000	1,000,000	\$22,315	\$21,51
P02 - Parking Lot Lighting Replacement				
Ocean Inlet Park Street and Parking Lot Light Replacement	84,000	84,000		
Jupiter Farms Parking Lot Light Replacement	60,000	60,000		
Subtotal for Parking Lot Lighting Replacement :	144,000	144,000		
P06 - Playground Replacement				
JPP Osborne Boundless Playground Surface Replacement	175,000	166,839	\$166,839	\$166,83
Playground Replacement Countywide FY17	398,750	398,750	\$11,066	\$3,09
Nest Boynton Park Playground Surface Replacement	85,000	77,052	\$77,052	\$77,05
ake Lytal Park Activity Building Playground Replacement	77,750	77,750	\$77,750	\$77,75
Playground Replacement Countywide FY18	812,000	812,000	\$2,875	\$2,87
Playground Replacement Countywide FY19	421,500	421,500		
Nest Boynton Skate Park Repair and Renovation	150,000	150,000	\$531	\$53
BASCR Boundless Playground Surface Replacement	100,000	100,000		
imestone Creek ADA Playground Surface Replacement	40,000	40,000		
Subtotal for Playground Replacement :	2,260,000	2,243,891	\$336,113	\$328,14
P08 - Public Building Repair Replacement & Expansion				
Sunset Cove Amphitheater Sound System Replacement	150,000	150,000	\$3,216	\$3,21
Prolog Manager Printed on: 11/1/2018 Palm_Beach				Paç





Description	Original Budget	Amended Budget	Committed Costs	Expended Costs
Pa	rks and Recreation			
P08 - Public Building Repair Replacement & Expansion				
JBE Barn Painting and Rust Treatment	250,000	250,000	\$885	\$88
JBE Sound System Replacement	120,000	120,000	\$425	\$42
Ocean Rescue Wooden Guard Tower Repair and Renovation	40,000	40,000	\$5,041	\$5,04
Ocean Inlet Park and Marina Renovation and Expansion	0	2,500,000	\$4,585	\$4,5
Subtotal for Public Building Repair Replacement & Expansion :	560,000	3,060,000	\$14,152	\$14,1
R02 - Restroom Replacement				
. Kreusler Park Restroom Replacement-	200,000	200,000	\$65,399	\$65,39
Subtotal for Restroom Replacement :	200,000	200,000	\$65,399	\$65,39
S02 - Sanitary Sewer/Septic Systems				
Canal Point Community Center Septic System Replacement	50,000	50,000	\$389	\$3
.oxahatchee Groves Septic System Replacement	50,000	50,000	\$13,901	\$13,9
.ake Ida West Park Septic System Replacement	150,000	150,000	\$531	\$5
uno Park Septic System Replacement	50,000	50,000	\$177	\$1
lupiter Farms Park Septic System Replacement	50,000	50,000	\$177	\$1
Okeeheelee Caretaker Septic System Replacement	50,000	50,000	\$177	\$1
Friangle Park Septic System Replacement	50,000	50,000	\$15,075	\$1
/eterans Park Irrigation Well Replacement	0	50,000	\$24,262	\$24,2
subtotal for Sanitary Sewer/Septic Systems :	450,000	500,000	\$54,689	\$39,7
S10 - Sport Court Replacement/ Resurfacing				
Haverhill Park Racquetball Court Replacement	270,000	270,000	\$956	\$9
Cabana Colony Basketball Court Resurfacing	12,000	12,000	\$12,000	\$12,0
Vest Jupiter Park Basketball Court Resurfacing	20,000	20,000		
Subtotal for Sport Court Replacement/ Resurfacing :	302,000	302,000	\$12,956	\$12,9
S12 - Sports Lighting Replacement				
Sports Lighting Replacement Countywide FY17	4,200,000	4,200,000	\$125,730	\$120,5
Sports Lighting Replacement Countywide FY18	1,200,000	1,200,000	\$4,249	\$4,2
Sports Lighting Replacement Countywide FY19	200,000	200,000	\$0	Ψ+,2
Subtotal for Sports Lighting Replacement :	5,600,000	5,600,000	\$129,979	\$124,8
290 - Department Reserves				
Parks Department Reserves	0	26,109		
Subtotal for Department Reserves :	0	26,109		
Prolog Manager Printed on: 11/1/2018 Palm_Beach				Pa





Appropriated - Detailed

Description	Original Budget	Amended Budget	Committed Costs	Expended Costs
P	Parks and Recreation			
Total for Parks and Recreation:	27,964,450	27,964,450	\$1,619,291	\$1,447,010
	Program			
Z90 - Department Reserves				
Program Reserves	0	0		
Subtotal for Department Reserves :	0	0		
Total for Program:	0	0		
Grand Totals:	189,864,560	189,864,560	\$52,540,309	\$32,633,134
Oldina Polation	109,004,300	103,004,300	₩JZ,J4U,JUS	φ32,033,134

PALM BEACH COUNTY						
	INFRASTRUCTURE SALES	TAX TYPE 1 TRAN	ISFER			
PROJECT:	Veterans Park Irrigation Well Replacement	CATEGORY:		Sanitary Sewer and Septic System Replacement		
PROJECT NO.:	T155	DISTRICT NO:		5		
CONSTRUCTION DEPARTMENT	: Parks & Recreation	DEPT. TRANSFER	#:	19-01		
OPERATING DEPARTMENT:	Parks & Recreation		78			
A Type 1 Transfer authorizes the transf	fer sweep of Residual Funds from the App	proved Project Budget to	o the Departm	ent Reserve.		
Summary of Transfer Details:	This project has been completed.	8		8		
Date of Project Close-	Out:	5/16/2018				
Approved Project Bud	get:	\$50,000				
Total Project Cost:		\$24,262				
Amount to be Transfer	red/Swept:	\$25,738				
Department Reserve be	efore this Transfer:	\$26,109				
Department Reserve at	ter this Transfer:	\$51,847		•		
PALM BEACH COUNTY Requested by Operating Dept.: By: Title: Director, Parks & Rec. Date: 11-2-18	Recommended by Jacobs P By: Title: Project Manager, Date: // /5 // O	roject Management:	Approved by By: Title: Date:	OFMB: HANTOWA Short Budget Divestor		
PALM BEACH COUNTY Requested by Construction Dept.: By: N/A Title: Same as above Date:						

Rev. 2/20/18

	PALM BEACH (**************************************	
	INFRASTRUCTURE SALES T.	AX TYPE 2 TRANSFE	R		
PROJECT:	West Boynton Parking Lot Light Replacement	CATEGORY:		Parking Lot Lighting Replacement	
PROJECT NO.;	T162	DISTRICT NO:		5	
CONSTRUCTION DEPARTMENT:	Facilities Development & Operations	DEPT, TRANSFER #	# :	19-02	
OPERATING DEPARTMENT:	Parks & Recreation				
A Type 2 Transfer authorizes; 1) changes in an Ap Project.	pproved Project Budget either by transfer to or from	Department Reserves or ar	nother funding source or 2	?) re-prioritization of an Approved	
Summary of Transfer Details:					
Boynton Park and Community Center is scheduler posing a safety hazard to those utilizing the parkin issues can be addressed before additional failures		00 through IST proceeds. The sand Recreation Department	hese lights are failing mon ent wishes to advance this	re rapidly than anticipated and are sproject to FY 2019 so these safety	
	urts at Haverhill Park has been diminished as a resu y funded for \$270,000 (\$269,044) in FY 2018. Fund		• •	_	
· ·	Authorize transfer to/from Departmental Reserve Authorize transfer to/from Departmental Reserve Authorize from a non-IST funding source to supp X Document reprioritization of IST funded projects Transfer funds from an Approved Project Budget with 100% non-IST funds.	olement the Approved Proje	ect Budget.	pleted prior to the IST Project Plan date	
FINANCIAL					
West Boynton Parking Lot Lighting Replacement	tage and	Haverhill Park Racquett		#2G0 000	
Approved Project Budget for FY 2022; Amount to be increased to Budget for FY 2019;	\$285,000 \$269,044	Approved Project Budget for FY 2018: \$270,000 Amount to be decreased to Budget for FY 2018: (\$269,044)			
Department Reserve before this Transfer:	\$51,847	Department Reserve before this Transfer: \$51,847			
Department Reserve after this Transfer:	\$35,891	Department Reserve after		\$35,891	
Project Budget after this Transfer for FY 2022:	\$0	Project Budget after this	Transfer for FY 2022:	\$269,044	
SCHEDULE (For Transfers Involvin	g Re-Prioritization)				
Name of Approved Project:		Haverhill Park Racquetball Court Replacement			
Approved Project Funding Ye Funding Year After this Tran		FY 2018 (\$270,000) FY 2022 (\$269,044)			
runung real Aller tins fran	5161.	11 2022 (\$205,044)			
Name of Approved Project:		West Boynton Parking I	ot Lighting Replacement		
Approved Project Funding Yo	ear:	FY 2022 (\$285,000)			
Funding Year After this Tran	sfer:	FY 2019 (\$285,000)			
PALM BEACH COUNTY	Recommended by Jacobs Project M	anagement:	Recommended by OFME	3:	
Requested by Operating Dept.:	By:	-	BY: Polynd	Cewlon-	
By: Cu all	Title: Project Manager		<i></i>	3udget Director	
Title: Director, Park & Recreation Department	11/5/10		Date: 11 8 18		
Date: 11 - 2 - 18	Date: /// 5// d		Date: 11 8 10		
PALM BEACH COUNTY	Recommended by Administration:		Recommended by IST C	versight Committee:	
Requested by Construction Dept.:	- By: Kury pohrs	en_	Ву:		
By: 200 115 min Wing	Tinklost Co. Solar	in .	Title:		
Date: 115 (13	Date: 4/5/18		Date:		
Rev. 2/20/18			AMPERIOR		

- The state of the	PALM BEAC INFRASTRUCTURE SALES		NSFER		
			IDE EIK		
PROJECT:	SR-7 (Whitehorse Dr. to Hypoluxo Rd.)	CATEGORY:		Street Lighting	
PROJECT NO.:	2019817	DISTRICT NO:		3 and 6	
CONSTRUCTION DEPARTMENT:	Engineering and Public Works	DEPT. TRANSFE	R #:	19-02	
OPERATING DEPARTMENT:	Engineering and Public Works				
A Type 2 Transfer authorizes; 1) change prioritization of an Approved Project.	s in an Approved Project Budget either by tran	isfer to or from Departm	ent Reserves or anoth	er funding source or 2) re-	
Summary of Transfer Details:					
currently funded within the IST program "SR 7 High Mast Towers Rehab (Hypolumast street lights along SR 7 within the ireplacement LED lighting system, Advan	e the funding for the "SR 7 (Whitehorse Dr. to at \$106k in FY 2025. The above project will bux to N. of Lake Worth Rd.)" funded at \$500k identified corridor. The existing high mast ligh nacing the funds will allow Engineering to proceed whitehorse Dr. to Hypoluxo Rd.)" street lighting	be combined with anoth k in FY 2021. The scope at system is in disrepair a eed with the design proc	er street lighting projects involved of these projects involved and close to the end oness for a new lighting	ect within the IST program, namely the olve removing and replacing the high fits useful life span and in need of a system.	
X FINANCIAL	pe 2 transfer will: (check all that apply) Authorize transfer to/from Departmental Rese Authorize from a non-IST funding source to s Document reprioritization of IST funded proje Transfer funds from an Approved Project Bud Project Plan date with 100% non-IST funds.	supplement the Approve ects. dget to Departmental Re	d Project Budget.	being completed prior to the IST	
Approved Project Bu Amount to be increase	raget: sed/decreased to Project/Budget:	\$106,000 \$ 0			
Funding Source for N	Non-IST Funds: oval Date for Non-IST Funds:				
Project Budget after t	this Transfer:	\$106,000			
Department Reserve Department Reserve		\$756,605 \$650,605			
Department Reserve	atel this realise;	\$650,003		· · · · · · · · · · · · · · · · · · ·	
SCHEDULE (For Transfers)		00 0 00 00		manuscript and a second a second and a second a second and a second a second and a second and a second and a	
Name of Approved P Approved Project Fu		SR-7 (Whitehorse Dr. FY 2025	to Hypoluxo Rd.)		
Funding Year After the	his Transfer:	FY 2019			
Name of Approved P. Approved Project Fu	•				
Funding Year After the	5				
PALM BEACH COUNTY Requested by Engineering Dept.: By: Title: Steve Carrier, P.E. Assistant County Engineer	Recommended by Jacobs Project By: Title: Project Manager Date: // 5 // 8	t Management:	Recommended by By: Title: ASS State Date:	on flawl unt budget oractor	
PALM BEACH COUNTY	Recommended by Administration	on:	Recommended by	IST Oversight Committee:	
Recommended by Engineering Dept.:	By: Vuu		_	_	
By: Davel/M			Ву:		
Title: David Ricks, P.E.	Title: <u>Patrick Rutter</u> <u>Assistant County Administr</u>	rator	Title:		
County Engineer		×	Date:		
			<u> </u>		
Rev. 2/20/18					

Annual Narrative Report (2018)

Committee Name: Infrastructure Surtax Independent Citizen Oversight Committee **Created by**: Board of County Commission (BCC) through Resolution R2016-1921

Year Created 2017

Mission/Purpose: To provide oversight for the collection and expenditure of Infrastructure Surtax proceeds, <u>pursuant to review of information provided to the Committee by the County</u>, as assurance that the purposes set forth in the ballot measure are achieved; that expenditures are in compliance with the Surtax Plan; and that an annual report is issued that includes a statement that the Plan is in compliance with the ballot language and a summary of the Committee's activities over the course of the prior one year period.

Membership: The Committee consists nineteen (19) members, seven (7) appointed by the BCC and twelve (12) nominated by various organizations as detailed in R2016-1921.

Number of Meetings Held in the Past Year: The Committee met eight (8) times in 2018.

Are Meetings held on a Regular Basis: Yes, as needed.

Accomplishments/Actions: The committee met throughout the year to review revenues and expenses to date, and passed recommendations on proposed budget transfers and Plan amendments-.

Staff to the Committee: Includes the OFMB Director, the FDO Director, the Engineering & Public Works Director, the Parks & Recreation Director, and other support staff from those departments as needed. The estimated staff hours in support of the Committee for 2018 were 350 hours for approximately \$17,500, which accounts largely for initial efforts to development of the program management procedures, standard form reports and documents, and other incidental start-up activities.

Future Recommendations: The Committee will continue to review the Surtax revenues, Surtax Plan and Surtax expenditures. The Committee passes recommendations on proposed budget transfers and Plan amendments to the BCC and County Administration.

Committee Statement: The Surtax Plan and expenditures reviewed by the Committee to date comply with the ballot language.

Approved by Com	mittee:		
Date	 	Chair	