

# Palm Beach County Infrastructure Sales Tax Program

Appropriated - Detailed

Data Date: 2/18/2021

## IST FUNDING THROUGH CURRENT FISCAL YEAR ONLY

Description	Original Budget	Amended Budget	Committed Costs	Expended Costs
	Engineering			
B04 - Bridge Modifications				
Smith Sundy Rd. over LWDD Lat. 33 Canal (PB934411)	600,000	600,000	\$302,110	\$207,682
Palm Beach Lakes Blvd over FEC R/R (937709)	6,000,000	6,000,000	\$357,936	\$154,699
_ake Osborne Dr. over Lake Bass Canal (PB934354)	600,000	600,000	\$349,411	\$169,385
Oonald Ross Rd. over Cypress Creek (N Br) (934128)	200,000	200,000	\$0	\$1
Oonald Ross Rd. over Cypress Creek (S Br) (934129)	200,000	200,000	\$0	\$6
Subtotal for Bridge Modifications :	7,600,000	7,600,000	\$1,009,457	\$531,766
B08 - Bridge Replacements				
Prairie Rd. over LWDD Lat. 8 Canal (PB934334)	600,000	1,080,000	\$1,013,130	\$279.037
Kudza Rd. over LWDD Lat. 8 Canal (934312)	700,000	875,000	\$859,183	\$633,79
Prosperity Farms Rd. over SFWMD C-17 Canal (934116)	2,000,000	2,000,000	\$494,290	\$185,356
Belvedere Rd over E-3 canal (934205 & 934206)	1,800,000	1,800,000	\$363,012	\$57,95
Vabasso Dr. over LWDD Lat. 2 Canal (934237)	700,000	700,000	\$144,606	\$104,719
CR 880 (Old SR 80) Over C-51 Canal (930940)	2,700,000	2,700,000	\$0	\$
Florida Mango Rd. over LWDD Lat. 8 Canal (PB934338)	700,000	700,000	\$0	\$(
Congress Ave. over PBC Lat. 2 Canal (934251)	200,000	200,000	\$192,710	\$84,70
Sam Senter Rd. over Ocean Canal (SFWMD Lat. 13 Canal) (934513)	150,000	150,000	\$50,702	\$16,093
Congress Ave. over LWDD Lat. 24 Canal (PB934479)	150,000	150,000	\$127,790	\$49,51
Sth Ave. So. over Lake Osborne (LWDD E-4 Canal)(S Br/ East bound) (934307)	6,000,000	6,000,000	\$0	\$(
Florida Mango Rd. over LWDD Lat. 9 Canal (PB934337)	700,000	700,000	\$0	\$(
Corkscrew Blvd. over SFWMD Miami Canal (934502)	250,000	250,000	\$0	\$0
lupiter Beach Rd. over Branch of ICWW (934125)	150,000	150,000	\$0	\$0
Subtotal for Bridge Replacements :	16,800,000	17,455,000	\$3,245,424	\$1,411,173
C02 - CR 880 Canal Bank Stabilization				
CR 880 Canal Bank Stabilization	3,000,000	3,000,000	\$2,612,831	\$2,374,477
Subtotal for CR 880 Canal Bank Stabilization :	3,000,000	3,000,000	\$2,612,831	\$2,374,477
002 - Drainage (Pipe Replacements)				
Sections of Kirk Road	500,000	413,014	\$413,014	\$413,01
/arious other locations Countywide	1,000,000	1,000,000	\$622,701	\$618,768
Sections of Randolph Siding Rd.	600,000	600,000	\$100,517	\$100,51
Sections of Indiantown Road Pipe	200,000	149,566	\$149,567	\$149,56
Subtotal for Drainage (Pipe Replacements) :	2,300,000	2,162,580	\$1,281,866	\$1,281,866
Prolog Converge Printed on: 3/3/2021 Palm_Beach				Pag

### Palm Beach County Infrastructure Sales Tax Program Appropriated - Detailed



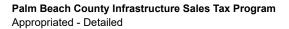
Description	Original Budget	Amended Budget	Committed Costs	Expended Costs
	Engineering			
2004 Prainage Improvements				
004 - Drainage Improvements				
A1A from US1 to Donald Ross	500,000	500,000	\$109,748	\$36,6
Congress Ave. north of Linton Blvd.	100,000	100,000	\$32,792	\$17,
Australian Ave. from Banyan St. to 45th St.	2,000,000	2,000,000	\$1,981	\$1,9
Congress Ave. @ Palm Beach Lakes	100,000	500,000	\$0	
Haverhill Rd from Lake Worth Road to 10th Ave.	100,000	100,000	\$0	
Subtotal for Drainage Improvements :	2,800,000	3,200,000	\$144,521	\$55,
P04 - Pathways				
Hood Road from Briarlake Dr. to W. of Turnpike	200,000	200,000	\$79,501	\$71,3
Belvedere Road canal piping and sidewalk addition (62nd Dr. N. to Haverhill park)	500,000	500,000	\$0	ψ11,0
	•			<b>*</b>
Subtotal for Pathways :	700,000	700,000	\$79,501	\$71,
R04 - Resurfacing				
Noolbright Road from Military Trail to Lawrence Road	1,000,000	792,152	\$792,153	\$792,
Military Trail from PGA Blvd. to Donald Ross Rd.	1,800,000	1,576,226	\$1,576,226	\$1,576,
Gun Club Rd. from Jog Rd. to Congress Ave.	1,400,000	841,011	\$841,011	\$841,
Haverhill Rd.from Okeechobee Blvd. to Roebuck Rd.	1,200,000	707,123	\$707,123	\$707,
Lantana Rd. from west of SR7 to Turnpike	900,000	850,873	\$850,873	\$850,
CR A1A from Donald Ross Rd. to Marcinski	300,000	237,996	\$237,997	\$237,
CR 880	1,500,000	1,500,000	\$1,079,975	\$1,010,0
Brown's Farms Road	1,000,000	1,000,000	\$820,401	\$811,
Military Tr. from Hypoluxo Rd. to Lake Worth Rd.	2,200,000	1,782,687	\$1,782,688	\$1,782,
awerence Rd. from Boynton Beach Blvd. to Lantana Rd.	1,600,000	1,691,783	\$1,691,784	\$1,691,
Northlake Blvd. from Military Trail to Beeline Hwy.	1,500,000	1,296,344	\$1,296,344	\$1,296,
Okeechobee Blvd. from Sem. Pratt Whitney Rd to Royal Palm Beach Blvd.	1,500,000	1,174,063	\$1,174,063	\$1,174,
Military Trail from County Line to Palmetto Park Rd	900,000	572,987	\$572,987	\$572,
Summit Blvd from Military Tr to Congress Ave.	700,000	574,408	\$574,408	\$574,
Congress Ave. from Miner Rd. to south of Hypoluxo Rd.	600,000	455,403	\$455,402	\$455,
Golf Road from Military Trail to Congress Ave.	600,000	688,717	\$688,717	\$688,
Congress Ave. from Lake Ida Rd. to Summit Dr.	500,000	498,454	\$498,453	\$498,
Cannon Gate (residential roads)	400,000	238,477	\$238,478	\$238,
Ouda Extension from C.R. 880 to Gator Blvd.	300,000	212,005	\$212,006	\$212,
Sam Center Rd. from C.R. 880 to Gator Blvd.	200,000	181,890	\$181,890	\$181,
Community Dr. from Haverhill Rd. to Military Trail	200,000	187,044	\$187,044	\$187,
Pratt Whitney Rd. from Indiantown Rd. to north County line	200,000	133,066	\$133,066	\$133,
Old Boynton Rd. from Knuth Rd. to Congress Ave.	200,000	192,013	\$192,013	\$192,
Randolph Siding Rd. from 110th to Jupiter Farms Rd.	200,000	143,770	\$143,771	\$143,
log Road from Lake Ida Rd to Boynton Beach Blvd	1,800,000	2,191,121	\$2,191,122	\$2,191,
SW 18th St. from SR7 to Boca Rio Rd.	900,000	822,297	\$822,296	\$822,
antana Rd from I-95 to US-1	500,000	500,000	\$2,735	\$2,7

### Palm Beach County Infrastructure Sales Tax Program Appropriated - Detailed



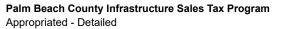
Description	Original Budget	Amended Budget	Committed Costs	Expended Costs
	Engineering			
R04 - Resurfacing				
Pinehurst Dr. from Lake Worth Rd. to Forest Hill Blvd.	500,000	536,328	\$536,328	\$536,3
log Rd. from Summit Blvd to Gun Club Rd.	400,000	415,825	\$432,763	\$415,8
rederick Small Rd from Central Blvd. to Military Trail	300,000	287,784	\$287,783	\$287,7
Noolbright Rd. from Lawerence Rd to Congress Ave.	200,000	199,335	\$199,335	\$199,3
rederick Small Rd. from Military Trail to Palmwood Rd.	200,000	270,040	\$270,040	\$270,0
Northtree (residential roads)	200,000	195,062	\$195,061	\$195,0
yons Rd from Hillsboro Canal to Boca Lago Blvd.	1,000,000	1,000,000	\$693,159	\$646,1
ake Ida Rd from Congress Ave to Swinton Ave.	700,000	700,000	\$431,578	\$14,5
Dkeechobee Blvd from Royal Palm Beach Blvd. to Wildcat Way	700,000	629,632	\$629,632	\$629,6
ligh Ridge Road from Hypoluxo Rd to Lake Osbourne Dr	400,000	378,459	\$378,460	\$378,4
Central Blvd. from Indian Creek Parkway to Indiantown Rd.	300,000	299,984	\$299,985	\$299,9
Soca Rio Rd. from S.W. 18th St. to Glades Rd.	300,000	300,000	\$485	\$4
Prosperity Farms Rd. from Northlake Blvd. to Alamanda Dr.	200,000	200,000	\$192,749	\$192,7
Seacrest Blvd from Gulfstream Blvd. to Hypoluxo Rd.	2,400,000	2,400,000	\$0	
Hypoluxo Rd. from Military Trail to U.S. 1	1,400,000	1,400,000	\$1,398,500	
Congress Ave. from Palm Beach Lakes to 45th St.	1,000,000	1,000,000	\$998,500	
Belvedere Rd. from Benoist Farms to Jog Rd.	900,000	900,000	\$862,912	
El Clair Ranch Rd from Lake Ida Rd. to Woolbright Rd.	800,000	800,000	\$595,000	
Crestwood Blvd. from Folsom Rd. to Okeechobee Blvd.	700,000	700,000	\$698,500	
Voolbright Rd. from Congress Ave to Federal Hwy.	600,000	600,000	\$0	
Folsom Rd from Crestwood Blvd. to Okeechobee Blvd.	300,000	300,000	\$298,500	
Hatton Hwy. from Gator Blvd. to State Rd 80	300,000	300,000	\$0	
antana Rd. from Fla. Turnpike to Hagen Ranch Rd	300,000	300,000	\$298,500	
Garden Rd. from Bee Line Hwy. to Investment Ln.	300,000	300,000	\$0	
Curlee Rd. from State Rd 80 to West Sugar House Rd.	200,000	200,000	\$0	
Davis Road from Melaleuca Ln. to Lake Worth Rd.	200,000	200,000	\$0	
slexander Run from Randolph Siding Rd. to Indiantown Rd.	0	300,000	\$285,000	
Subtotal for Resurfacing :	38,900,000	36,154,359	\$29,849,880	\$23,933,
i08 - Signals and Signal Systems				
Boynton Beach Blvd. & Seacrest Blvd.	400,000	400,000	\$71,714	\$14,4
Blue Heron Blvd. & Riviera FS # 2	400,000	400,000	\$45,640	\$18,5
/ideo Detection (80 +/- intersection)	200,000	200,000	\$199,000	\$199,0
e Chalet Blvd. & Military Trail	400,000	400,000	\$75,956	
utlantic Avenue & Hamlet Drive	400,000	400,000	\$0	
5th Street (Military Tr. to Broadway)	400,000	400,000	\$0	
lypoluxo Road & Military Trail	400,000	400,000	\$78,971	\$^
Old Boynton & Military Trail	400,000	400,000	\$0	
School Zone System Upgrade	0	497,779	\$497,780	\$497,
Subtotal for Signals and Signal Systems :	3,000,000	3,497,779	\$969,062	\$729,9

S14 - Street Lighting





S14 - Street Lighting Street Lighting LED Replacements Countywide FY18	Engineering			
Street Lighting LED Replacements Countywide FY18				
stroot Eighting 222 Hopiacomonic County Mac 1 1 10	1,950,000	1,950,000	\$631,921	\$463,55
Street Lighting LED Replacements Countywide FY19	820,000	820,000	\$4,320	\$4,32
Belvedere Homes	180,000	180,000	\$914	\$91
San Castle	180,000	180,000	\$291	\$29
Street Lighting LED Replacements Countywide FY20	12,000	12,000	\$435	\$43
Street Lighting LED Replacements Countywide FY21	2,180,000	2,180,000	\$1,389	\$1,38
SR-7 High Mast Towers Rehab (Hypoluxo to N. of Lake Worth Rd.)	500,000	500,000	\$0	9
Southern Blvd. Pines / Wallis Rd. west	180,000	180,000	\$0	9
SR-7 (Whitehorse Dr. to Hypoluxo Rd.)	0	106,000	\$23,353	\$21,80
Subtotal for Street Lighting :	6,002,000	6,108,000	\$662,623	\$492,70
S16 - Striping				
Sections of Jog Road	500,000	500,000	\$363,590	\$360,72
Sections of Military Trail	400,000	400,000	\$136,687	\$136,68
Sections of Congress Avenue	200,000	200,000	\$88,163	\$67,55
Sections of Gateway Blvd.	100,000	100,000	\$76,915	\$76,9
Sections of Seacrest Blvd.	100,000	100,000	\$31,670	\$31,67
Sections of Old Dixie Hwy.	150,000	150,000	\$16,285	\$16,28
Sections of Clint Moore Road	50,000	50,000	\$48,649	\$47,0
Sections of Hagen Ranch Road	100,000	100,000	\$49,596	\$49,59
Sections of Palm Beach Lakes Blvd.	50,000	50,000	\$29,252	\$29,25
Sections of Lyons Road	200,000	200,000	\$133,670	\$133,67
Sections of Haverhill Road	200,000	200,000	\$53,059	\$53,05
Sections of Belvedere Road	100,000	100,000	\$23,128	\$23,12
Sections of Yamato Road	125,000	125,000	\$73,582	\$73,58
Sections of Indiantown Road Striping	175,000	175,000	\$5,535	\$5,53
Sections of Palmetto Park Road	175,000	175,000	\$52,683	\$52,68
Sections of Hypoluxo Road	175,000	175,000	\$66,843	\$66,84
Sections of Australian Avenue	75,000	75,000	\$13,540	\$13,54
Sections of Lantana Road	75,000	75,000	\$348	\$34
Sections of Okeechobee Blvd.	50,000	50,000	\$44,721	\$44,72
Sections of 10th Avenue North	50,000	50,000	\$23,582	\$17,53
Sections of 45th Street	50,000	50,000	\$33,067	\$33,06
Sections of Lake Ida Road	50,000	50,000	\$81	\$8
Sections of Lawrence Road	50,000	50,000	\$12,347	\$8
Sections of Donald Ross Road	50,000	50,000	\$17,499	\$8
Sections of Summit Blvd.	50,000	125,000	\$33,150	\$33,15
Subtotal for Striping :	3,300,000	3,375,000	\$1,426,004	\$1,366,80
700 Daysatussat Daysaus				
290 - Department Reserves	0	1,149,282		
Engineering Department Reserves  Subtotal for Department Reserves :	<b>0</b>	1,149,282 1,149,282		
Prolog Converge Printed on: 3/3/2021 Palm_Beach		-,,3-		Pag





Prolog Converge

Printed on: 3/3/2021

Palm\_Beach

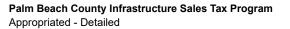
Page 5

Description	Original Budget	Amended Budget	Committed	Expended Costs
			Costs	
	Engineering			
Total for Engineering:	84,402,000	84,402,000	\$41,281,168	\$32,249,30
Fac	ilities Development & Operation	s		
G02 - General Government Facilities				
our Points	450,000	450,000	\$164,534	\$54,13
Countywide ADA Renovations	250,000	250,000	\$250,001	\$47,75
ountywide Radio Replacement	870,000	869,557	\$869,559	\$869,5
nimal Care & Control	13,000,000	13,000,000	\$1,081,996	\$389,6
South County Admin Complex Redevelopment	6,000,000	6,000,000	\$106,408	\$4,85
Subtotal for General Government Facilities :	20,570,000	20,569,557	\$2,472,499	\$1,365,96
H02 - Housing				
Housing Units for Homeless, Extremely Low Income, & Low Income	12,750,000	12,750,000	\$1,059,292	\$317,6
entral County Housing Resource Center	5,700,000	5,700,000	\$37,784	\$37,6
	, ,			
Subtotal for Housing :	18,450,000	18,450,000	\$1,097,076	\$355,3
102 - Judicial				
Courthouse Electronics System R&R/Command Center	12,999,700	12,999,700	\$12,959,548	\$12,141,50
Subtotal for Judicial :	12,999,700	12,999,700	\$12,959,548	\$12,141,50
S04 - Sheriff				
Parling Panlagement	7,432,384	7,432,328	\$7,432,329	\$7,432,3
Radios Replacement  (ehicle Replacement	7,432,364 10,951,540	10,951,540	\$7, <b>432,329</b> \$9,830,629	\$7,432,3 \$9,830,63
Subtotal for Sheriff:	18,383,924	18,383,868	\$17,262,958	\$17,262,9
06 - Sheriff - FDO				
vidence Building	21,336,540	21,336,540	\$20,115,811	\$19,507,3
eadquarters R&R	32,702,000	32,702,000	\$3,611,870	\$1,908,3
lain Detention Center Electronics	10,300,000	10,300,000	\$9,753,266	\$9,374,5
ake Worth West Substation	1,213,460	1,213,460	\$7,095	\$7,0
etention Center Facilities R/R (Phases 3-5)	33,000,000	33,000,000	\$23,458,798	\$8,887,1
Subtotal for Sheriff - FDO :	98,552,000	98,552,000	\$56,946,841	\$39,684,4
90 - Department Reserves				
DO Department Reserves	0	499		





Description	Original Budget	Amended Budget	Committed Costs	Expended Costs
Faciliti	es Development & Operation	ie.	0000	
Subtotal for Department Reserves :	0			
otal for Facilities Development & Operations:	168,955,624	168,955,624	\$90,737,906	\$70,810,18
	Parks and Recreation			
02 - Aquatic Facility Repair and Replacement				
ake Lytal Pool Facility Replacement	6,000,000	6,000,000	\$91,517	\$91,5
antaluces Pool Facility Renovation	850,000	850,000	\$594,946	\$594,9
nerapeutic Recreation Pool Resurfacing	64,500	64,500	\$64,500	\$5
qua Crest Pool Facility Replacement	6,000,000	6,000,000	\$137,150	\$91,8
	, ,			
ubtotal for Aquatic Facility Repair and Replacement :	12,914,500	12,914,500	\$888,114	\$778,7
04 - Asphalt Paving & Striping				
PP Pathway Repairs	50,000	50,000	\$50,000	\$50,0
keeheelee North Pathway Repairs	44,000	44,000	\$44,000	\$44,0
ASCR Pathway Repairs	40,000	40,000	\$40,000	\$40,0
keeheelee Nature Center Pathway Repairs	35,000	35,000	\$35,000	\$35,0
ASCR Dog Park Pathway Repairs	25,000	25,000	\$25,000	\$25,0
ver Park Pathway Repairs	25,000		\$25,000	\$25,0
ike Ida Dog Park Pathway Repairs	25,000		\$25,000	\$25,0
lades Pioneer Pathway Repairs	20,000		\$20,000	\$20,0
aloosa Park Pathway Repairs	16,000		\$16,000	\$16,0
abana Colony Pathway Repairs	8,000		\$8,000	\$8,0
keeheelee North Roadway Repairs	15,000		\$15,000	\$15,0
est Boynton Park Parking Lot Repairs	10,000		\$10,000	\$10,0
outh Inlet Parking Lot Repairs	8,100		\$8,100	\$8,1
cean Inlet Pathway Repairs	7,000		\$7,000	\$7,0
eminole Palms Parking Lot Repairs	6,000		\$5,851	\$5,
outh Bay Pathway Repairs	5,850	ŕ	\$5,850	\$5,8
eterans Parking Lot Repairs	5,000		\$5,001	\$5,0
eminole Palms Pathway Repairs	4,000		\$4,000	\$4,0
hn Stretch Roadway Reapirs	180,000	180,000	\$52,540	\$17,7
antaluces Pathway Repairs	65,000		\$65,000	\$65,0
eterans Park Pathway Repairs	45,000		\$45,000	\$45,0
est Boynton Park Pathway (Asphalt)	20,000		\$20,000	\$20,0
ubtotal for Asphalt Paving & Striping :	658,950	658,800	\$531,341	\$496,5
outlotal for Aspiral Faving & Striping .			<b>, , , , , , , , , , , , , , , , , , , </b>	
06 - Athletic Field Renovations				
est Boynton Park Athletic Field Renovation	2,000,000	988,342	\$23,749	\$23,7
uttonwood Park Athletic Field Renovation	2,400,000	911,658	\$25,213	\$16,3
yer Park Athletic Field Renovation	6,000,000	6,000,000	\$35,450	\$35,4
aloosa Park Athletic Field Renovation	4,000,000	4,000,000	\$33,259	\$33,2





Description	Original Budget	Amended Budget	Committed Costs	Expended Costs
	Parks and Recreation			
A06 - Athletic Field Renovations				
JPP Athletic Field Renovation	3,220,000	3,220,000	\$26,006	\$26,0
Loggers Run Park Athletic Field Renovation	3,200,000	3,200,000	\$27,167	\$27,1
Subtotal for Athletic Field Renovations :	20,820,000	18,320,000	\$170,845	\$161,9
B06 - Bridge or Boardwalk Replacement				
BASCR Nature Trail Boardwalk Replacement	225,000	225,000	\$225,000	\$225,0
Dubois Park Pedestrian Bridge Deck Replacement	60,000	0	\$0	<b>V</b> ==0,0
Beach Access Dune Crossover and Dock Repair and Replacement	100,000	100,000	\$75,196	\$50,0
Subtotal for Bridge or Boardwalk Replacement :	385,000	325,000	\$300,197	\$275,0
E02 - Existing Park Redevelopment or Expansion				
Bert Winters Park Redevelopment	1,700,000	1,700,000	\$106,182	\$79,7
Samuel Friedland District Park Expansion	3,000,000	3,000,000	\$20,723	\$20,
Westgate Park Restroom and Athletic Field Renovation	250,000	250,000	\$15,597	\$2,
Okeeheelee Park South Expansion	1,000,000	1,000,000	\$0	
South Bay RV Campground Electrical Upgrade	200,000	200,000	\$0	
Subtotal for Existing Park Redevelopment or Expansion :	6,150,000	6,150,000	\$142,502	\$102,
F02 - Fencing Replacement				
Countywide Fencing Replacement	128,479	128,479	\$100,002	\$70,0
Subtotal for Fencing Replacement :	128,479	128,479	\$100,002	\$70,
F04 - Fresh Water Boat Ramps				
•	400,000	400,000	\$400,001	\$1
JPP Boat Ramp Replacement BASCR Boat Ramp Replacement	400,000 250,000	400,000 250,000	\$400,001	φ
Subtotal for Fresh Water Boat Ramps :	650,000	650,000	\$400,001	\$
G04 - Group Pavilion Replacement				
	150,000	0E 044	\$86,044	\$86,
Jupiter Island Pavilion Replacement  Lake Biwa Pavilion Replacement	300,000	<b>86,044</b> 300,000	\$ <b>86,044</b> \$2,681	<b>\$80</b> ,
Countywide Picnic Shelter Replacement	300,000	300,000	\$103,215	φ•
Sunset Cove Pavilion Replacement	150,000	150,000	\$103,213	
Carlin Beach Pavilion Replacement	150,000	150,000	\$0	
JPP Center Drive Pavilion Replacement	150,000	150,000	\$0	
Subtotal for Group Pavilion Replacement :	1,200,000	1,136,044	\$191,941	\$86,

### Palm Beach County Infrastructure Sales Tax Program Appropriated - Detailed

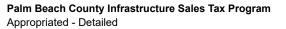


Description	Original Budget	Amended Budget	Committed Costs	Expended Costs
Parks	and Recreation			
N02 - New Park Development				
Community Park New Development	5,900,000	5,900,000	\$172,008	\$138,·
Canyon's District Park New Park Development	12,000,000	12,000,000	\$10,793,121	
Subtotal for New Park Development :	17,900,000	17,900,000	\$10,965,129	\$138,
P02 - Parking Lot Lighting Replacement				
Ocean Inlet Park Street and Parking Lot Light Replacement	84,000	84,000	\$65,479	\$8,
upiter Farms Parking Lot Light Replacement	60,000	60,000	\$60,001	\$11,
upiter Beach Park Parking Lot Light Replacement	250,000	250,000	\$0	
Ocean Reef Park Parking Lot Light Replacement	250,000	250,000	\$0	
Caloosa Park Light Replacement	200,000	200,000	\$0	
Carlin Park Parking Lot Light Replacement	200,000	200,000	\$0	
Buttonwood Parking Lot Light Replacement	87,000	87,000	\$0	
Subtotal for Parking Lot Lighting Replacement :	1,131,000	1,131,000	\$206,582	\$31,
P06 - Playground Replacement				
IPP Osborne Boundless Playground Surface Replacement	175,000	166,839	\$166,839	\$166,
Playground Replacement Countywide FY17	398,750	555,500	\$520,263	\$510,
Vest Boynton Park Playground Surface Replacement	85,000	77,052	\$77,052	\$77
ake Lytal Park Activity Building Playground Replacement	77,750	77,750	\$77,750	\$77
Playground Replacement Countywide FY18	812,000	2,401,750	\$46,481	\$46,
Playground Replacement Countywide FY19	421,500	375,000	\$12,843	\$12,
Vest Boynton Skate Park Repair and Renovation	150,000	150,000	\$150,000	\$150
BASCR Boundless Playground Surface Replacement	100,000	82,256	\$82,256	\$82
imestone Creek ADA Playground Surface Replacement	40,000	15,984	\$15,984	\$15
Subtotal for Playground Replacement :	2,260,000	3,902,131	\$1,149,468	\$1,139
P08 - Public Building Repair Replacement & Expansion				
Sunset Cove Amphitheater Sound System Replacement	150,000	150,000	\$3,331	\$3,
BE Barn Painting and Rust Treatment	250,000	250,000	\$1,159	\$1,
BE Sound System Replacement	120,000	113,455	\$113,456	\$113
Ocean Rescue Wooden Guard Tower Repair and Renovation	80,000	80,000	\$9,020	\$9,
PP Triplex Building Replacement	780,000	780,000	\$96,035	\$1,
Oubois Park Var Historic Building Repair and Renovation	500,000	500,000	\$405	\$
ake Lytal Multipurpose Complex Building Replacement	780,000	780,000	\$0	
ake Lytal Softball Complex Building Replacement	780,000	780,000	\$0	
Okeeheelee Park Soccer Complex Building Replacement	780,000	780,000	\$0	
ake Ida Park Maintenance Building Replacement	500,000	500,000	\$0	
ake Lytal Park Maintenance Building Replacement	500,000	500,000	\$0	
Ocean Inlet Park and Marina Renovation and Expansion	0	2,500,000	\$329,611	\$329





Description	Original Budget	Amended Budget	Committed Costs	Expended Costs
,	Parks and Recreation			
Subtotal for Public Building Repair Replacement & Expansion:	5,220,000	7,713,455	\$553,016	\$458,24
R02 - Restroom Replacement				
Creusler Park Restroom Replacement-	200,000	88,485	\$88,486	\$88,4
Canal Point Restroom Replacement	270,000	270,000	\$0	:
ohn Stretch Pavilion Restroom Replacement	270,000	270,000	\$0	
uno Park Restroom Replacement	270,000	270,000	\$0	
riangle Park Restroom Replacement	270,000	270,000	\$0	
Subtotal for Restroom Replacement :	1,280,000	1,168,485	\$88,486	\$88,4
602 - Sanitary Sewer/Septic Systems				
Canal Point Community Center Septic System Replacement	50,000	35,647	\$35,648	\$35,6
oxahatchee Groves Septic System Replacement	50,000	50,000	\$26,659	\$26,6
ake Ida West Park Septic System Replacement	150,000	150,000	\$62,940	\$6
uno Park Septic System Replacement	50,000	50,000	\$50,001	\$41,1
upiter Farms Park Septic System Replacement	50,000	50,000	\$36,556	\$2
Dkeeheelee Caretaker Septic System Replacement	50,000	50,000	\$10,242	\$2
riangle Park Septic System Replacement	50,000	20,023	\$20,024	\$20,0
Caloosa Park Septic System Replacement	100,000	100,000	\$41,502	\$
Gulfstream Park Septic System Replacement	100,000	100,000	\$162	\$1
Duncan Padget Maintenance Office Septic System Replacement	50,000	50,000	\$50,001	•
forikami Park Septic System Replacement	150,000	150,000	\$0	·
ake Lytal Park Septic System Replacement	50,000	50,000	\$0	
/eterans Park Irrigation Well Replacement	50,000	24,262	\$24,262	\$24,2
Subtotal for Sanitary Sewer/Septic Systems :	950,000	879,932	\$357,995	\$149,3
S10 - Sport Court Replacement/ Resurfacing				
·	270,000	206 254	¢4.252	¢4.2
Haverhill Park Racquetball Court Replacement	270,000	286,251	\$1,252 \$13,000	\$1,2
Cabana Colony Basketball Court Resurfacing	12,000	12,000	\$12,000	\$12,0
Vest Jupiter Park Basketball Court Resurfacing	20,000	20,000	\$20,000	\$20,0
caloosa Park Racquetball Court Replacement ake Lytal Park Racquetball Court Replacement	810,000 270,000	810,000 270,000	\$1,066 \$0	\$1,0
ouncan Padget Park Racquetball Court Replacement	135,000	135,000	\$0 \$0	
Subtotal for Sport Court Replacement/ Resurfacing :	1,517,000	1,533,251	\$34,318	\$34,3
S12 - Sports Lighting Replacement				
Sports Lighting Replacement Countywide FY17	4,200,000	4,200,000	\$3,914,469	\$3,334,6
Sports Lighting Replacement Countywide FY18	1,200,000	1,200,000	\$224,121	\$126,3
Sports Lighting Replacement Countywide FY19	200,000	200,000	\$7,620	\$7,6
Sports Lighting Replacement Countywide FY20	1,300,000	1,300,000	\$449,632	\$75,0





TORIDA				
Description	Original Budget	Amended Budget	Committed Costs	Expended Costs
	Parks and Recreation			
S12 - Sports Lighting Replacement				
Sports Lighting Replacement Countywide FY21	4,050,000	4,050,000	\$1,893,762	\$3,780
Subtotal for Sports Lighting Replacement :	10,950,000	10,950,000	\$6,489,604	\$3,547,438
Z90 - Department Reserves				
Parks Department Reserves	0	353,852		
Subtotal for Department Reserves :	0	353,852		
Total for Parks and Recreation:	84,114,929	85,814,929	\$22,569,541	\$7,559,532
	Program			
Z90 - Department Reserves				
Program Reserves	0	0		
Subtotal for Department Reserves :	0	0		
Total for Program:	0	0		
Grand Totals:	337,472,553	339,172,553	\$155,755,414	\$110,756,825