

Palm Beach County Infrastructure Sales Tax Program

Appropriated - Detailed

Data Date: 09/20/2018

FY17 AND FY18 IST FUNDING ONLY

Description	Original Budget	Amended Budget	Committed Costs	Expended Costs
	Engineering			
B04 - Bridge Modifications				
Smith Sundy Rd. over LWDD Lat. 33 Canal (PB934411)	150,000	150,000	\$142,626	\$21,809
Palm Beach Lakes Blvd over FEC R/R (937709)	1,500,000	1,500,000	\$18,556	\$18,556
Lake Osborne Dr. over Lake Bass Canal (PB934354)	150,000	150,000	\$123,613	\$94,364
Subtotal for Bridge Modifications :	1,800,000	1,800,000	\$284,795	\$134,729
B08 - Bridge Replacements				
Prairie Rd. over LWDD Lat. 8 Canal (PB934334)	150,000	150,000	\$149,992	\$121,228
Kudza Rd. over LWDD Lat. 8 Canal (934312)	150,000	150,000	\$111,517	\$73,332
Prosperity Farms Rd. over SFWMD C-17 Canal (934116)	500,000	500,000	\$2,694	\$2,694
Belvedere Rd over E-3 canal (934205 & 934206)	450,000	450,000	\$1,153	\$1,153
Wabasso Dr. over LWDD Lat. 2 Canal (934237)	150,000	150,000	\$2,871	\$2,871
Subtotal for Bridge Replacements :	1,400,000	1,400,000	\$268,227	\$201,278
C02 - CR 880 Canal Bank Stabilization				
CR 880 Canal Bank Stabilization	3,000,000	3,000,000	\$1,511,489	\$854,998
Subtotal for CR 880 Canal Bank Stabilization :	3,000,000	3,000,000	\$1,511,489	\$854,998
D02 - Drainage (Pipe Replacements)				
Sections of Kirk Road	500,000	413,014	\$413,014	\$413,014
Various other locations Countywide	500,000	500,000	\$463,896	\$175,486
Sections of Randolph Siding Rd.	300,000	300,000	\$76,891	\$76,891
Sections of Indiantown Road Pipe	200,000	200,000	\$121,232	\$512
Subtotal for Drainage (Pipe Replacements) :	1,500,000	1,413,014	\$1,075,033	\$665,903
P04 - Pathways				
Hood Road from Briarlake Dr. to W. of Turnpike	200,000	200,000	\$2,026	\$2,026
Subtotal for Pathways :	200,000	200,000	\$2,026	\$2,026
R04 - Resurfacing				
Woolbright Road from Military Trail to Lawrence Road	1,000,000	792,152	\$792,153	\$792,153
Prolog Manager Printed on: 10/12/2018 Palm_Beach				Page

Palm Beach County Infrastructure Sales Tax Program Appropriated - Detailed



### State 1,800,000 1,876,226 1,876,226 31,876, 22	Description	Original Budget	Amended Budget	Committed Costs	Expended Costs
### State 1,800,000 1,876,226 1,876,226 31,876, 22		Engineering			
	R04 - Resurfacing				
	Military Trail from PGA Blvd. to Donald Ross Rd.	1,800,000	1,576,226	\$1,576,226	\$1,576,2
	Gun Club Rd. from Jog Rd. to Congress Ave.	1,400,000	841,011	\$841,011	\$841,0
Re Aff A from Donald Ross Rd. to Marcinski 360,000 237,986 327,997 3227,12 3237,12	Haverhill Rd.from Okeechobee Blvd. to Roebuck Rd.	1,200,000	707,123	\$707,123	\$707,1
RR 880	antana Rd. from west of SR7 to Turnpike	900,000	850,873	\$850,873	\$850,8
Internation Farmer Road 400,000 400,000 \$363,705 \$347,11	CR A1A from Donald Ross Rd. to Marcinski	300,000	237,996	\$237,997	\$237,9
Millary Tr. from Hypothuso Rd. to Lake Worth Rd. 2,200,000 2,200,000 \$1,787,029 \$1,813,05	CR 880	600,000	600,000	\$534,835	\$514,6
### System 1,000,000 1,000	rown's Farms Road	400,000	400,000	\$363,705	\$347,1
	filitary Tr. from Hypoluxo Rd. to Lake Worth Rd.	2,200,000	2,200,000	\$1,757,029	\$1,513,0
	awerence Rd. from Boynton Beach Blvd. to Lantana Rd.	1,600,000	1,600,000	\$1,577,783	\$168,8
Illitary Trail from County Line to Painetto Park Rd	orthlake Blvd. from Military Trail to Beeline Hwy.	1,500,000	1,500,000	\$1,294,877	\$1,294,8
	Okeechobee Blvd. from Sem. Pratt Whitney Rd to Royal Palm Beach Blvd.	1,500,000	1,500,000	\$1,173,134	\$1,117,4
congress Ave. from Miner Rd. to south of Hypoluxo Rd. 600,000 600,000 \$448,629 \$420,000 colf Road from Military Trail to Congress Ave. 600,000 850,000 \$277,915 \$2,500 colf Road from Military Trail to Congress Ave. 600,000 850,000 \$237,915 \$2,500 compress Ave. From Label Lab Rd. to Summit Dr. 500,000 400,000 \$238,086 \$238,086 uside Extension from C.R. 80 to Galor Blvd. 300,000 300,000 \$211,712 \$211,72 am Center Rd. from C.R. 80 to Galor Blvd. 200,000 200,000 \$180,986 \$180,86 community Dr. from Haverhill Rd. to Military Trail 200,000 200,000 \$180,895 \$160,8 cart Whithey Rd. from Indianations Rd. to north County line 200,000 200,000 \$194,996 \$174,4 across Dr. State Blvd. 200,000 200,000 \$141,999 \$132,6 subtotal for Resurfacing: 19,400,000 400,000 \$140,993 \$13,653,6 48 - Signals and Signal Systems 200,000 400,000 \$1,996,000 \$199,627 \$87,4 sideo Detection	lilitary Trail from County Line to Palmetto Park Rd	900,000	900,000	\$606,037	\$478,0
Solid Road from Military Trail to Congress Ave. 800,000 850,000 \$327,915 \$2.5	summit Blvd from Military Tr to Congress Ave.	700,000	700,000	\$582,088	\$523,5
Songress Ave, from Lake Ida Rd, to Summit Dr. 500,000 500,000 \$499,999 \$442, 2 cannon Cate (residential roads) 400,000 400,000 \$238,086 \$2	Congress Ave. from Miner Rd. to south of Hypoluxo Rd.	600,000	600,000	\$448,629	\$420,7
Agriculty Agri	Solf Road from Military Trail to Congress Ave.	600,000	850,000	\$327,915	\$2,9
Sudd Extension from C.R. 880 to Gator Blvd. 300,000 300,000 \$211,712 \$211,712 Sam Center Rd. from C.R. 880 to Gator Blvd. 200,000 200,000 \$180,936 \$168,055 Community Dr. from Haverhill Rd. to Military Trail 200,000 200,000 \$180,865 \$168,055 2018 Boynton Rd. from Indiantown Rd. to north County line 200,000 200,000 \$132,871 \$132,201 2018 Boynton Rd. from Knuth Rd. to Congress Ave. 200,000 200,000 \$144,996 \$174,81 2018 Boynton Rd. from 110th to Jupiter Farms Rd. 200,000 200,000 \$144,996 \$174,81 2018 Boynton Resurfacing: 19,400,000 400,000 \$144,998 \$13,863,363 2019 Free Resurfacing: 400,000 400,000 \$1,025 \$1,053,363 2019 Free Resurfacing: 400,000 400,000 \$1,025 \$1,053,053,053,053,053,053,053,053,053,053	Congress Ave. from Lake Ida Rd. to Summit Dr.	500,000	500,000	\$499,999	\$442,
Seam Center Rd. from C.R. 880 to Gator Blvd. 200,000 200,000 \$180,936 \$188,85 \$189,9	Cannon Gate (residential roads)	400,000	400,000	\$238,086	\$238,0
Community Dr. from Haverhill Rd. to Military Trail 200,000 200,000 \$188,085 \$169,000 \$181,000 \$132,871 \$132,810 \$132,871 \$1	ouda Extension from C.R. 880 to Gator Blvd.	300,000	300,000	\$211,712	\$211,7
ratt Whitney Rd. from Indiantown Rd. to north County line 200,000 200,000 \$132,871 \$	am Center Rd. from C.R. 880 to Gator Blvd.	200,000	200,000	\$180,936	\$168,2
Mid Boynton Rd. from Knuth Rd. to Congress Ave. 200,000 200,000 \$194,996 \$174,65 International Professional	Community Dr. from Haverhill Rd. to Military Trail	200,000	200,000	\$188,085	\$169,6
Subtotal for Resurfacing 19,400,000 200,000 \$141,989 \$129,65 \$141,000 \$18,055,381 \$15,460,088 \$13,055,35 \$100,055,381 \$15,460,088 \$13,055,35 \$100,055,381 \$15,460,088 \$13,055,35 \$100,055,381 \$15,460,088 \$13,055,35 \$10,055,381 \$15,460,088 \$13,055,35 \$100,055,381 \$15,460,088 \$13,055,35 \$100,055,381 \$15,460,088 \$13,055,35 \$100,055,381 \$15,460,088 \$13,055,35 \$100,055,381 \$15,460,088 \$13,055,35 \$100,055,381 \$100,055,38	Pratt Whitney Rd. from Indiantown Rd. to north County line	200,000	200,000	\$132,871	\$132,8
Subtotal for Resurfacing : 19,400,000 18,055,381 \$15,460,088 \$13,053,1500 \$10,000 \$10,	old Boynton Rd. from Knuth Rd. to Congress Ave.	200,000	200,000	\$194,996	\$174,5
108 - Signals and Signal Systems 109 - 100 -	Randolph Siding Rd. from 110th to Jupiter Farms Rd.	200,000	200,000	\$141,989	\$129,9
Subtotal for Street Lighting 1,950,000 1,950,000 \$26,399 \$25,600 \$200,000 \$309,430 \$243,260 \$309,430 \$243,260 \$309,430 \$243,260 \$309,430 \$243,260 \$300,000	Subtotal for Resurfacing :	19,400,000	18,055,381	\$15,460,088	\$13,053,9
Silve Heron Blvd. & Riviera FS # 2	S08 - Signals and Signal Systems				
Aideo Detection (80 +/- intersection) 200,000 200,000 \$199,627 \$67,3	Boynton Beach Blvd. & Seacrest Blvd.	400,000	400,000	\$1,025	\$1,0
Subtotal for Signals and Signal Systems : 1,000,000 \$440,223 \$4 Subtotal for Signals and Signal Systems : 1,000,000 1,500,000 \$685,128 \$74,500,000 \$14 - Street Lighting \$14 - Street Lighting LED Replacements Countywide FY18 1,950,000 1,950,000 \$26,399 \$25,600,000 \$16 - Striping \$16 - Striping \$26,399 \$25,600,000 \$309,430 \$243,600,000 \$300,000 \$309,430 \$243,600,000 \$300,000 \$300,687 \$136,687 \$136,687 \$136,687 \$136,687 \$136,687 \$136,687 \$136,687 \$136,687	llue Heron Blvd. & Riviera FS # 2	400,000	400,000	\$44,254	\$5,4
Subtotal for Signals and Signal Systems: 1,000,000 1,500,000 \$685,128 \$74, \$14 - Street Lighting Street Lighting LED Replacements Countywide FY18 1,950,000 1,950,000 \$26,399 \$25,300 \$16 - Striping Sections of Jog Road 350,000 350,000 \$309,430 \$243,200 \$16 cections of Military Trail 200,000 200,000 \$136,687 \$136,687	/ideo Detection (80 +/- intersection)	200,000	200,000	\$199,627	\$67,2
Subtotal for Signals and Signal Systems: 1,000,000 1,500,000 \$685,128 \$74, \$14 - Street Lighting Street Lighting LED Replacements Countywide FY18 1,950,000 1,950,000 \$26,399 \$25,300 \$16 - Striping Sections of Jog Road 350,000 350,000 \$309,430 \$243,300 Sections of Military Trail 200,000 200,000 \$136,687 \$136,687	School Zone System Upgrade	0	500,000	\$440,223	\$4
Street Lighting LED Replacements Countywide FY18 1,950,000 1,950,000 \$26,399 \$25,65	Subtotal for Signals and Signal Systems :	1,000,000	1,500,000	\$685,128	\$74,
Street Lighting LED Replacements Countywide FY18 1,950,000 1,950,000 \$26,399 \$25,8 Subtotal for Street Lighting: 1,950,000 1,950,000 \$26,399 \$25,8 Safe- Striping Sections of Jog Road 350,000 350,000 \$309,430 \$243,2 Sections of Military Trail 200,000 200,000 \$136,687 \$136,687	S14 - Street Lighting				
Subtotal for Street Lighting : 1,950,000 1,950,000 \$26,399 \$25,6 616 - Striping Sections of Jog Road 350,000 350,000 \$309,430 \$243,2 Sections of Military Trail 200,000 200,000 \$136,687 \$136,687		1 950 000	1 950 000	\$26,399	\$25.8
Sections of Jog Road 350,000 350,000 \$309,430 \$243,2 Sections of Military Trail 200,000 200,000 \$136,687 \$136,687					
ections of Jog Road 350,000 350,000 \$309,430 \$243,2 ections of Military Trail 200,000 200,000 \$136,687 \$136,687	ubtotal for Street Lighting :	1,950,000	1,950,000	\$26,399	\$25,
Sections of Military Trail 200,000 200,000 \$136,687 \$136,6	S16 - Striping				
	Sections of Jog Road	350,000	350,000	\$309,430	\$243,2
sections of Congress Avenue 100,000 100,000 \$50,227 \$50,2	Sections of Military Trail	200,000	200,000	\$136,687	\$136,6
	Sections of Congress Avenue	100,000	100,000	\$50,227	\$50,2

Palm Beach County Infrastructure Sales Tax Program Appropriated - Detailed



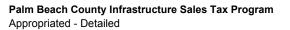
Description	Original Budget	Amended Budget	Committed Costs	Expended Costs
	Engineering			
S16 - Striping				
Sections of Gateway Blvd.	100,000	100,000	\$76,915	\$76,9°
Sections of Seacrest Blvd.	50,000	50,000	\$31,589	\$31,58
Sections of Old Dixie Hwy.	50,000	50,000	\$16,285	\$16,2
Sections of Clint Moore Road	50,000	50,000	\$34,182	\$34,1
Sections of Hagen Ranch Road	50,000	50,000	\$49,596	\$49,5
Sections of Palm Beach Lakes Blvd.	50,000	50,000	\$29,252	\$29,2
Sections of Lyons Road	200,000	200,000	\$105,870	\$105,8
Sections of Haverhill Road	100,000	100,000	\$21,324	\$21,3
Sections of Belvedere Road	100,000	100,000	\$22,921	\$2
Sections of Yamato Road	75,000	75,000	\$66,563	\$1:
Sections of Indiantown Road Striping	75,000	75,000	\$28,654	\$1
Sections of Palmetto Park Road	75,000	75,000	\$52,528	\$52,5
Sections of Hypoluxo Road	75,000	75,000	\$53,154	\$1
Sections of Australian Avenue	75,000	75,000	\$11,015	\$1
Sections of Lantana Road	75,000	75,000	\$192	\$1
Sections of Okeechobee Blvd.	50,000	50,000	\$44,617	\$44,6
Sections of 10th Avenue North	50,000	50,000	\$17,434	\$17,4
Sections of 45th Street	50,000	50,000	\$11,551	\$1:
Sections of Summit Blvd.	0	75,000	\$51,058	
Subtotal for Striping :	2,000,000	2,075,000	\$1,221,043	\$911,0
Z90 - Department Reserves				
Engineering Department Reserves	0	856,605		
Subtotal for Department Reserves :	0	856,605		
Total for Engineering:	32,250,000	32,250,000	\$20,534,228	\$15,923,9
Facilit	ies Development & Operation	s		
G02 - General Government Facilities				
Four Points	450,000	450,000	\$6,878	\$6,8
Countywide ADA Renovations	250,000	250,000	\$18,277	\$18,2
Countywide Radio Replacement	870,000	870,000	\$861,388	\$861,3
	1,570,000	1,570,000	\$879,665	\$879,6
Subtotal for General Government Facilities :				
H02 - Housing				
H02 - Housing Housing Units for Homeless, Extremely Low Income, & Low Income	5,100,000	5,100,000	\$26,353	\$26,3

Prolog ManagerPrinted on: 10/12/2018Palm_BeachPage 3

Palm Beach County Infrastructure Sales Tax Program Appropriated - Detailed

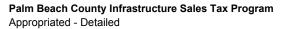


Description	Original Budget	Amended Budget	Committed Costs	Expended Costs
Faci	lities Development & Operation	ıs		
J02 - Judicial				
Courthouse Electronics System R&R/Command Center	9,999,700	9,999,700	\$83,044	\$83,044
Subtotal for Judicial :	9,999,700	9,999,700	\$83,044	\$83,044
S04 - Sheriff				
Radios Replacement	7,432,384	7,432,384	\$7,432,329	\$7,432,329
Vehicle Replacement	3,650,513	3,650,513	\$3,262,997	\$3,262,997
Subtotal for Sheriff :	11,082,897	11,082,897	\$10,695,326	\$10,695,326
S06 - Sheriff - FDO				
Evidence Building	17,597,000	17,597,000	\$506,387	\$171,794
Headquarters R&R	1,600,000	1,600,000	\$1,376,940	\$351,555
Main Detention Center Electronics	10,300,000	10,300,000	\$8,399,343	\$804,899
Detention Center Facilities R/R (Phases 3-5)	8,500,000	8,500,000	\$7,653,765	\$507,82
Subtotal for Sheriff - FDO :	37,997,000	37,997,000	\$17,936,434	\$1,836,07
FDO Department Reserves Subtotal for Department Reserves:	0 0	0		
Total for Facilities Development & Operations:	65,749,597	65,749,597	\$29,620,822	\$13,520,46 ²
	Parks and Recreation			
A02 - Aquatic Facility Repair and Replacement				
ake Lytal Pool Facility Replacement	6,000,000	6,000,000	\$61,105	\$37,48
Santaluces Pool Facility Renovation	850,000	850,000	\$568,134	\$326,36
Therapeutic Recreation Pool Resurfacing	64,500	64,500	\$501	\$50
Subtotal for Aquatic Facility Repair and Replacement :	6,914,500	6,914,500	\$629,741	\$364,35
A04 - Asphalt Paving & Striping				
JPP Pathway Repairs	50,000	50,000	\$50,000	\$50,00
Okeeheelee North Pathway Repairs	44,000	44,000	\$44,000	\$44,00
BASCR Pathway Repairs	40,000	40,000	\$40,000	\$40,00
Okeeheelee Nature Center Pathway Repairs	35,000	35,000	\$35,000	\$35,00
BASCR Dog Park Pathway Repairs	25,000	25,000	\$25,000	\$25,00
Oyer Park Pathway Repairs	25,000	25,000	\$25,000	\$25,00
Lake Ida Dog Park Pathway Repairs	25,000	25,000	\$25,000	\$25,00
Prolog Manager Printed on: 10/12/2018 Palm_Be	ach			Pag



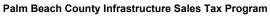


Description	Original Budget	Amended Budget	Committed Costs	Expended Costs
	Parks and Recreation			
A04 - Asphalt Paving & Striping				
Glades Pioneer Pathway Repairs	20,000	20,000	\$20,000	\$20,00
Caloosa Park Pathway Repairs	16,000	16,000	\$16,000	\$16,0
Cabana Colony Pathway Repairs	8,000	8,000	\$8,000	\$8,0
Subtotal for Asphalt Paving & Striping :	288,000	288,000	\$288,000	\$288,00
A06 - Athletic Field Renovations				
West Boynton Park Athletic Field Renovation	2,000,000	988,342	\$0	:
Buttonwood Park Athletic Field Renovation	1,500,000	11,658	\$11,658	\$11,6
Subtotal for Athletic Field Renovations :	3,500,000	1,000,000	\$11,658	\$11,6
B06 - Bridge or Boardwalk Replacement				
BASCR Nature Trail Boardwalk Replacement	225,000	225,000	\$576	\$5
Dubois Park Pedestrian Bridge Deck Replacement	60,000	0	\$0	
Beach Access Dune Crossover and Dock Repair and Replacement	25,000	25,000	\$25,000	\$25,0
Subtotal for Bridge or Boardwalk Replacement :	310,000	250,000	\$25,576	\$25,5
E02 - Existing Park Redevelopment or Expansion				
Bert Winters Park Redevelopment	200,000	200,000	\$512	\$5
Subtotal for Existing Park Redevelopment or Expansion :	200,000	200,000	\$512	\$5
G04 - Group Pavilion Replacement				
Jupiter Island Pavilion Replacement	150,000	150,000	\$384	\$3
Subtotal for Group Pavilion Replacement :	150,000	150,000	\$384	\$3
N02 - New Park Development				
Community Park New Development	1,000,000	1,000,000	\$18,397	\$17,59
Subtotal for New Park Development :	1,000,000	1,000,000	\$18,397	\$17,5
P06 - Playground Replacement				
JPP Osborne Boundless Playground Surface Replacement	175,000	166,839	\$166,839	\$166,8
Playground Replacement Countywide FY17	398,750	398,750	\$11,066	\$3,0
Nest Boynton Park Playground Surface Replacement	85,000	77,052	\$77,052	\$77,0
ake Lytal Park Activity Building Playground Replacement	77,750	77,750	\$77,750	\$77,7
Playground Replacement Countywide FY18	812,000	812,000	\$2,080	\$2,0





150,000 1,698,500 150,000 250,000 120,000	150,000 1,682,391 150,000 250,000	\$384 \$335,172 \$3,216	\$38 \$327,2 0
1,698,500 150,000 250,000 120,000	1,682,391 150,000	\$335,172	\$327,20
1,698,500 150,000 250,000 120,000	1,682,391 150,000	\$335,172	\$327,20
150,000 250,000 120,000	150,000		
250,000 120,000		\$3,216	
250,000 120,000		\$3,216	
250,000 120,000		\$3,216	** *
120,000	250,000	2011	\$3,2
	400.000	\$641	\$6
	120,000	\$307	\$3
20,000	20,000	\$1,335	\$1,3
540,000	3,040,000	\$7,637	\$2,1 \$7,6
200 000	200 000	\$65,399	\$65,3
200,000	200,000	\$65,333	\$65,3
50,000	50,000	\$389	\$3
50,000	50,000	\$13,901	\$13,9
150,000	150,000	\$384	\$3
50,000	50,000	\$128	\$1
50,000	50,000	\$128	\$1
50,000	50,000	\$128	\$^
50,000	50,000	\$15,027	\$1
0	50,000	\$24,153	\$24,1
450,000	500,000	\$54,237	\$39,
270,000	270,000	\$692	\$6
12,000	12,000	\$12,000	\$12,0
282,000	282,000	\$12,692	\$12,6
4.200.000	4,200.000	\$121.419	\$116,2
1,200,000	1,200,000	\$3,074	\$3,0
5,400,000	5,400,000	\$124,493	\$119,3
	200,000 200,000 50,000 50,000 50,000 50,000 0 450,000 12,000 270,000 12,000 4,200,000 1,200,000	540,000 3,040,000 200,000 200,000 50,000 50,000 50,000 50,000 50,000 50,000 50,000 50,000 50,000 50,000 50,000 50,000 50,000 50,000 50,000 50,000 450,000 500,000 270,000 270,000 12,000 12,000 282,000 282,000	540,000 3,040,000 \$7,637 200,000 200,000 \$65,399 200,000 200,000 \$65,399 50,000 50,000 \$13,901 150,000 50,000 \$13,901 150,000 50,000 \$128 50,000 50,000 \$128 50,000 50,000 \$128 50,000 50,000 \$15,027 0 50,000 \$24,153 450,000 500,000 \$54,237 270,000 270,000 \$692 12,000 12,000 \$12,000 282,000 \$12,692





Appropriated - Detailed

Description	Original Budget	Amended Budget	Committed Costs	Expended Costs
	Parks and Recreation			
Z90 - Department Reserves				
Parks Department Reserves	0	26,109		
Subtotal for Department Reserves :	0	26,109		
Total for Parks and Recreation:	20,933,000	20,933,000	\$1,573,899	\$1,279,693
	Program			
Z90 - Department Reserves				
Program Reserves	0	0		
Subtotal for Department Reserves :	0	0		
Total for Program:	0	0		
Grand Totals:	118,932,597	118,932,597	\$51,735,828	\$30,730,982
	110,002,007	. 10,002,007	‡31,100,020	400,700,002

Prolog ManagerPrinted on: 10/12/2018Palm_BeachPage 7