

Palm Beach County Infrastructure Sales Tax Program

Appropriated - Detailed

Data Date: 08/16/2018

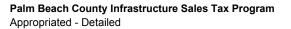
FY17 AND FY18 IST FUNDING ONLY

Description	Original Budget	Amended Budget	Committed Costs	Expended Costs
	Engineering			
B04 - Bridge Modifications				
Smith Sundy Rd. over LWDD Lat. 33 Canal (PB934411)	150,000	150,000	\$141,935	\$21,118
Palm Beach Lakes Blvd over FEC R/R (937709)	1,500,000	1,500,000	\$18,355	\$18,35
Lake Osborne Dr. over Lake Bass Canal (PB934354)	150,000	150,000	\$122,395	\$85,230
Subtotal for Bridge Modifications :	1,800,000	1,800,000	\$282,685	\$124,702
B08 - Bridge Replacements				
Prairie Rd. over LWDD Lat. 8 Canal (PB934334)	150,000	150,000	\$149,992	\$119,178
Kudza Rd. over LWDD Lat. 8 Canal (934312)	150,000	150,000	\$111,004	\$68,141
Prosperity Farms Rd. over SFWMD C-17 Canal (934116)	500,000	500,000	\$1,987	\$1,987
Belvedere Rd over E-3 canal (934205 & 934206)	450,000	450,000	\$1,153	\$1,153
Wabasso Dr. over LWDD Lat. 2 Canal (934237)	150,000	150,000	\$2,513	\$2,513
Subtotal for Bridge Replacements :	1,400,000	1,400,000	\$266,648	\$192,971
C02 - CR 880 Canal Bank Stabilization				
CR 880 Canal Bank Stabilization	3,000,000	3,000,000	\$1,502,128	\$845,637
Subtotal for CR 880 Canal Bank Stabilization :	3,000,000	3,000,000	\$1,502,128	\$845,637
D02 - Drainage (Pipe Replacements)				
Sections of Kirk Road	500,000	413,014	\$413,014	\$413,014
Various other locations Countywide	500,000	500,000	\$433,600	\$153,440
Sections of Randolph Siding Rd.	300,000	300,000	\$74,907	\$74,907
Sections of Indiantown Road Pipe	200,000	200,000	\$512	\$512
Subtotal for Drainage (Pipe Replacements) :	1,500,000	1,413,014	\$922,034	\$641,874
P04 - Pathways				
Hood Road from Briarlake Dr. to W. of Turnpike	200,000	200,000	\$2,026	\$2,026
Subtotal for Pathways :	200,000	200,000	\$2,026	\$2,026
R04 - Resurfacing				
Woolbright Road from Military Trail to Lawrence Road	1,000,000	792,152	\$792,153	\$792,153
Prolog Manager Printed on: 8/31/2018 Palm_Beach	<u> </u>			Page

Palm Beach County Infrastructure Sales Tax Program Appropriated - Detailed




Description	Original Budget	Amended Budget	Committed Costs	Expended Costs
	Engineering			
R04 - Resurfacing				
Military Trail from PGA Blvd. to Donald Ross Rd.	1,800,000	1,576,226	\$1,576,226	\$1,576,2
Gun Club Rd. from Jog Rd. to Congress Ave.	1,400,000	841,011	\$841,011	\$841,0
laverhill Rd.from Okeechobee Blvd. to Roebuck Rd.	1,200,000	707,123	\$707,123	\$707,1
antana Rd. from west of SR7 to Turnpike	900,000	850,873	\$850,873	\$850,8
CR A1A from Donald Ross Rd. to Marcinski	300,000	237,996	\$237,997	\$237,9
CR 880	600,000	600,000	\$534,835	\$514,6
Prown's Farms Road	400,000	400,000	\$361,728	\$345,1
Ailitary Tr. from Hypoluxo Rd. to Lake Worth Rd.	2,200,000	2,200,000	\$1,791,824	\$100,3
awerence Rd. from Boynton Beach Blvd. to Lantana Rd.	1,600,000	1,600,000	\$1,577,716	\$5,0
Northlake Blvd. from Military Trail to Beeline Hwy.	1,500,000	1,500,000	\$1,294,877	\$1,294,8
Okeechobee Blvd. from Sem. Pratt Whitney Rd to Royal Palm Beach Blvd.	1,500,000	1,500,000	\$1,158,324	\$1,102,6
Ailitary Trail from County Line to Palmetto Park Rd	900,000	900,000	\$606,037	\$478,0
Summit Blvd from Military Tr to Congress Ave.	700,000	700,000	\$574,426	\$515,8
Congress Ave. from Miner Rd. to south of Hypoluxo Rd.	600,000	600,000	\$420,502	\$420,5
Solf Road from Military Trail to Congress Ave.	600,000	600,000	\$326,537	\$1,5
Congress Ave. from Lake Ida Rd. to Summit Dr.	500,000	500,000	\$499,999	\$442,1
Cannon Gate (residential roads)	400,000	400,000	\$238,243	\$230,8
Ouda Extension from C.R. 880 to Gator Blvd.	300,000	300,000	\$211,712	\$211,7
sam Center Rd. from C.R. 880 to Gator Blvd.	200,000	200,000	\$179,645	\$166,9
Community Dr. from Haverhill Rd. to Military Trail	200,000	200,000	\$188,085	\$169,6
Pratt Whitney Rd. from Indiantown Rd. to north County line	200,000	200,000	\$132,871	\$132,8
Old Boynton Rd. from Knuth Rd. to Congress Ave.	200,000	200,000	\$194,996	\$174,5
Randolph Siding Rd. from 110th to Jupiter Farms Rd.	200,000	200,000	\$139,607	\$127,6
Subtotal for Resurfacing :	19,400,000	17,805,381	\$15,437,347	\$11,440,4
608 - Signals and Signal Systems				
Boynton Beach Blvd. & Seacrest Blvd.	400,000	400,000	\$1,025	\$1,0
Blue Heron Blvd. & Riviera FS # 2	400,000	400,000	\$44,254	\$5,4
/ideo Detection (80 +/- intersection)	200,000	200,000	\$198,751	\$66,3
School Zone System Upgrade	0	500,000	\$428	\$4
Subtotal for Signals and Signal Systems :	1,000,000	1,500,000	\$244,457	\$73,2
614 - Street Lighting			#00.000	\$25,8
	275 000	1 950 000		
ypoluxo Road (Hagen Ranch Road to I-95)	275,000 250,000	1,950,000	\$26,399 \$0	
ypoluxo Road (Hagen Ranch Road to I-95) oynton Beach Blvd. (Turnpike to Knuth Road)	250,000	0	\$0	
ypoluxo Road (Hagen Ranch Road to I-95) oynton Beach Blvd. (Turnpike to Knuth Road) averhill Road (SR80 to Lake Worth Road)	250,000 250,000	0	\$0 \$0	
ypoluxo Road (Hagen Ranch Road to I-95) oynton Beach Blvd. (Turnpike to Knuth Road) averhill Road (SR80 to Lake Worth Road) elvedere Road (Royal Palm Beach City Limits to Haverhill City Limits)	250,000 250,000 175,000	0 0 0	\$0 \$0 \$0	
lypoluxo Road (Hagen Ranch Road to I-95) oynton Beach Blvd. (Turnpike to Knuth Road) laverhill Road (SR80 to Lake Worth Road) elvedere Road (Royal Palm Beach City Limits to Haverhill City Limits) laverhill Road (West Palm Beach City Limits to Haverhill City Limits)	250,000 250,000 175,000 175,000	0 0 0	\$0 \$0 \$0 \$0	
dypoluxo Road (Hagen Ranch Road to I-95) Soynton Beach Blvd. (Turnpike to Knuth Road) Haverhill Road (SR80 to Lake Worth Road) Selvedere Road (Royal Palm Beach City Limits to Haverhill City Limits) Haverhill Road (West Palm Beach City Limits to Haverhill City Limits) Slades Road (SR7 to Boca Rio Road)	250,000 250,000 175,000 175,000	0 0 0 0	\$0 \$0 \$0 \$0 \$0	
dypoluxo Road (Hagen Ranch Road to I-95) Boynton Beach Blvd. (Turnpike to Knuth Road) Haverhill Road (SR80 to Lake Worth Road) Belvedere Road (Royal Palm Beach City Limits to Haverhill City Limits) Haverhill Road (West Palm Beach City Limits to Haverhill City Limits)	250,000 250,000 175,000 175,000	0 0 0	\$0 \$0 \$0 \$0	



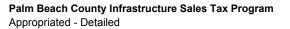


Description	Original Budget	Amended Budget	Committed Costs	Expended Costs
	Engineering			
S14 - Street Lighting				
Forest Hill Blvd. (Jog Road to Military Trail)	75,000	0	\$0	\$
Congress Avenue (Okeechobee Blvd. to Belvedere Road)	70,000	0	\$0	\$
Congress Avenue (Lantana Road to Hypoluxo Road)	65,000	0	\$0	\$
Gateway Blvd. (Military Trail to Windward Passage Drive)	45,000	0	\$0	\$
10th Avenue North (Haverhill Road to Kirk Road)	40,000	0	\$0	\$
Congress Avenue (Gun Club Road to Summit Blvd.)	35,000	0	\$0	\$
Community Drive (Haverhill Road to Military Trail)	30,000	0	\$0	\$
Subtotal for Street Lighting :	1,950,000	1,950,000	\$26,399	\$25,81
S16 - Striping				
Sections of Jog Road	350,000	350,000	\$309,430	\$243,22
Sections of Military Trail	200,000	200,000	\$136,687	\$136,68
Sections of Congress Avenue	100,000	100,000	\$50,227	\$50,22
Sections of Gateway Blvd.	100,000	100,000	\$76,915	\$76,91
Sections of Seacrest Blvd.	50,000	50,000	\$31,589	\$31,58
Sections of Old Dixie Hwy.	50,000	50,000	\$16,285	\$16,28
Sections of Clint Moore Road	50,000	50,000	\$34,182	\$34,18
Sections of Hagen Ranch Road	50,000	50,000	\$49,596	\$49,59
Sections of Palm Beach Lakes Blvd.	50,000	50,000	\$29,252	\$29,25
Sections of Lyons Road	200,000	200,000	\$105,870	\$105,870
Sections of Haverhill Road	100,000	100,000	\$21,324	\$21,324
Sections of Belvedere Road	100,000	100,000	\$17,673	\$250
Sections of Yamato Road	75,000	75,000	\$66,563	\$193
Sections of Indiantown Road Striping	75,000	75,000	\$28,654	\$192
Sections of Palmetto Park Road	75,000	75,000	\$52,528	\$52,528
Sections of Hypoluxo Road	75,000	75,000	\$53,154	\$192
Sections of Australian Avenue	75,000	75,000	\$11,015	\$192
Sections of Lantana Road	75,000	75,000	\$192	\$192
Sections of Okeechobee Blvd.	50,000	50,000	\$44,617	\$44,617
Sections of 10th Avenue North	50,000	50,000	\$24,215	\$128
Sections of 45th Street	50,000	50,000	\$11,551	\$128
Sections of Summit Blvd.	0	75,000	\$51,058	\$0
Subtotal for Striping :	2,000,000	2,075,000	\$1,222,576	\$893,766
Z90 - Department Reserves				
Engineering Department Reserves	0	1,106,605		
Subtotal for Department Reserves :	0	1,106,605		
Total for Engineering:	32,250,000	32,250,000	\$19,906,300	\$14,240,53
Facilities	Development & Operation	S		





Facilities Develop	pment & Operation	s		
G02 - General Government Facilities				
Four Points	450,000	450,000	\$6,878	\$6,87
Countywide ADA Renovations	250,000	250,000	\$18,277	\$18,27
Countywide Radio Replacement	870,000	870,000	\$861,388	\$848,09
Subtotal for General Government Facilities :	1,570,000	1,570,000	\$879,665	\$866,36
H02 - Housing				
Housing Units for Homeless, Extremely Low Income, & Low Income	5,100,000	5,100,000	\$26,353	\$26,35
Subtotal for Housing :	5,100,000	5,100,000	\$26,353	\$26,35
J02 - Judicial				
Courthouse Electronics System R&R/Command Center	9,999,700	9,999,700	\$83,044	\$83,04
Subtotal for Judicial :	9,999,700	9,999,700	\$83,044	\$83,04
S04 - Sheriff				
Radios Replacement	7,432,384	7,432,384	\$7,432,329	\$7,432,32
Vehicle Replacement	3,650,513	3,650,513	\$3,262,997	\$3,262,99
Subtotal for Sheriff :	11,082,897	11,082,897	\$10,695,326	\$10,695,32
S06 - Sheriff - FDO				
Evidence Building	17,597,000	17,597,000	\$506,387	\$171,79
Headquarters R&R	1,600,000	1,600,000	\$1,376,940	\$351,55
Main Detention Center Electronics	10,300,000	10,300,000	\$8,397,013	\$305,46
Detention Center Facilities R/R (Phases 3-5)	8,500,000	8,500,000	\$7,653,765	\$28,97
Subtotal for Sheriff - FDO :	37,997,000	37,997,000	\$17,934,104	\$857,78
Z90 - Department Reserves				
FDO Department Reserves	0	0		
Subtotal for Department Reserves :	0	0		
Total for Facilities Development & Operations:	65,749,597	65,749,597	\$29,618,492	\$12,528,87
Parks and	d Recreation			
A02 - Aquatic Facility Repair and Replacement				
Lake Lytel Deal Coeility Denlacement	6,000,000	6,000,000	\$61,105	\$37,48
Lake Lytal Pool Facility Replacement	2,222,222	-,,	****	, ,





Description	Original Budget	Amended Budget	Committed Costs	Expended Costs
	Parks and Recreation			
A02 - Aquatic Facility Repair and Replacement				
Santaluces Pool Facility Renovation	850,000	850,000	\$568,134	\$285,85
Therapeutic Recreation Pool Resurfacing	64,500	64,500	\$501	\$5
Subtotal for Aquatic Facility Repair and Replacement :	6,914,500	6,914,500	\$629,741	\$323,8
A04 - Asphalt Paving & Striping				
JPP Pathway Repairs	50,000	50,000	\$50,000	\$50,0
Okeeheelee North Pathway Repairs	44,000	44,000	\$44,000	\$44,0
BASCR Pathway Repairs	40,000	40,000	\$40,000	\$40,0
Okeeheelee Nature Center Pathway Repairs	35,000	35,000	\$35,000	\$35,0
BASCR Dog Park Pathway Repairs	25,000	25,000	\$25,000	\$25,0
Dyer Park Pathway Repairs	25,000	25,000	\$25,000	\$25,0
Lake Ida Dog Park Pathway Repairs	25,000	25,000	\$25,000	\$25,0
Glades Pioneer Pathway Repairs	20,000	20,000	\$20,000	\$20,0
Caloosa Park Pathway Repairs	16,000	16,000	\$16,000	\$16,0
Cabana Colony Pathway Repairs	8,000	8,000	\$8,000	\$8,0
Subtotal for Asphalt Paving & Striping :	288,000	288,000	\$288,000	\$288,0
A06 - Athletic Field Renovations				
West Boynton Park Athletic Field Renovation	2,000,000	988,342	\$0	
Buttonwood Park Athletic Field Renovation	1,500,000	11,658	\$11,658	\$11,6
Subtotal for Athletic Field Renovations :	3,500,000	1,000,000	\$11,658	\$11,6
B06 - Bridge or Boardwalk Replacement				
BASCR Nature Trail Boardwalk Replacement	225,000	225,000	\$576	\$5
Dubois Park Pedestrian Bridge Deck Replacement	60,000	0	\$0	•
Beach Access Dune Crossover and Dock Repair and Replacement	25,000	25,000	\$25,000	\$25,0
Subtotal for Bridge or Boardwalk Replacement :	310,000	250,000	\$25,576	\$25,
E02 - Existing Park Redevelopment or Expansion				
Sert Winters Park Redevelopment	200,000	200,000	\$512	\$5
Subtotal for Existing Park Redevelopment or Expansion :	200,000	200,000	\$512	\$
G04 - Group Pavilion Replacement				
Jupiter Island Pavilion Replacement	150,000	150,000	\$384	\$3
Subtotal for Group Pavilion Replacement :	150,000	150,000	\$384	\$3
rolog Manager Printed on: 8/31/2018 Palm_Beac	h			Pi

Palm Beach County Infrastructure Sales Tax Program Appropriated - Detailed



Description **Original Budget** Amended Budget Committed **Expended Costs** Costs **Parks and Recreation** N02 - New Park Development Community Park New Development 1.000.000 1.000.000 \$12,262 \$11.462 1.000.000 1.000.000 \$12,262 \$11.462 Subtotal for New Park Development : P06 - Playground Replacement \$166.839 \$166.839 JPP Osborne Boundless Playground Surface Replacement 175,000 166,839 Dyer Park Playground Replacement 100,000 398,750 \$11,066 \$3,099 West Boynton Park Playground Surface Replacement 85,000 77,052 \$77,052 \$77,052 Lake Lytal Park Activity Building Playground Replacement 77,750 77,750 \$77,750 \$77,750 JPP Osborne Boundless Playground Structure Replacement 75,000 812,000 \$2,080 \$2,080 Juno Park Playground Replacement 52.750 0 Lake Ida Park 4th St Playground Replacement 52,750 0 Paul Rardin Park Playground Replacement 52,750 0 John Stretch Park Playground Replacement 32,750 0 Sanders Park Playground Replacement 32,750 0 Okeeheelee Park Alligator Playground Replacement 205,500 0 \$0 \$0 West Boynton Skate Park Repair and Renovation 150,000 150,000 \$384 \$384 Loggerhead Picnic Area Playground Replacement 82,750 0 \$0 \$0 Pioneer Park Playground with Swings Replacement 80,500 0 \$0 \$0 Jupiter Farms Playground Replacement 70,000 0 \$0 \$0 Buttonwood Park Playground Replacement 55,000 0 \$0 \$0 Morikami Biwa Pavilion Playground Replacement 52.750 0 \$0 \$0 Ocean Cay Park Playground Replacement 50,000 0 \$0 \$0 Seminole Palms Playground Replacement 0 \$0 50,000 \$0 **Dubois Park Playground Replacement** 42,750 0 \$0 \$0 Carlin Park West Gumbo Limbo Playground Replacement 32,750 0 \$0 \$0 Carlin Park West Playground Near Tennis Courts Replacement 30,000 0 \$0 \$0 Pioneer Park Playground at Picnic Shelter Replacement 30,000 0 \$0 \$0 JPP Center Drive Playground Replacement 30,000 0 \$0 \$0 1,698,500 1,682,391 \$335,172 \$327,205 Subtotal for Playground Replacement: P08 - Public Building Repair Replacement & Expansion Sunset Cove Amphitheater Sound System Replacement 150,000 150,000 \$3,216 \$3,216 JBE Barn Painting and Rust Treatment 250,000 250,000 \$641 \$641 120.000 120.000 JBE Sound System Replacement \$307 \$307 Ocean Rescue Wooden Guard Tower Repair and Renovation 20,000 20,000 \$1,335 \$1,335 Ocean Inlet Park and Marina Renovation and Expansion 2,500,000 \$2,138 n \$2.138 540,000 3,040,000 \$7,637 \$7,637 Subtotal for Public Building Repair Replacement & Expansion :

R02 - Restroom Replacement

Palm Beach County Infrastructure Sales Tax Program Appropriated - Detailed



Description	Original Budget	Amended Budget	Committed Costs	Expended Costs
	Parks and Recreation			
R02 - Restroom Replacement				
Kreusler Park Restroom Replacement-	200,000	200,000	\$65,399	\$65,39
Subtotal for Restroom Replacement :	200,000	200,000	\$65,399	\$65,39
S02 - Sanitary Sewer/Septic Systems				
Canal Point Community Center Septic System Replacement	50,000	50,000	\$389	\$38
Loxahatchee Groves Septic System Replacement	50,000	50,000	\$13,655	\$13,65
Lake Ida West Park Septic System Replacement	150,000	150,000	\$384	\$38
Juno Park Septic System Replacement	50,000	50,000	\$128	\$12
Jupiter Farms Park Septic System Replacement	50,000	50,000	\$128	\$12
Okeeheelee Caretaker Septic System Replacement	50,000	50,000	\$128	\$12
Triangle Park Septic System Replacement	50,000	50,000	\$15,027	\$12
Veterans Park Irrigation Well Replacement	0	50,000	\$24,153	\$24,1
Subtotal for Sanitary Sewer/Septic Systems :	450,000	500,000	\$53,992	\$39,0
Haverhill Park Racquetball Court Replacement Cabana Colony Basketball Court Resurfacing Subtotal for Sport Court Replacement/ Resurfacing:	270,000 12,000 282,000	270,000 12,000 282,000	\$692 \$12,000 \$12,692	\$6 <i>\$12,0</i> \$12,6
S12 - Sports Lighting Replacement				
Okeeheelee Park Softball Fields 1,2,3,4 Light Replacement	600,000	4,200,000	\$121,419	\$116,26
Okeeheelee MPF 10,11,12,13 Light Replacement	600,000	1,200,000	\$3,074	\$3,07
BASCR Fields 4,5,6,7 Light Replacement	400,000	0	\$0	;
BASCR Fields 8,9,10,11 Light Replacement	400,000	0	\$0	;
Okeeheelee Tennis Courts and Ski Course Light Replacement	400,000	0	\$0	:
Pinewoods Park Baseball Fields 1,2,3 Light Replacement	400,000	0	\$0	;
Caloosa Park Multipurpose Fields 5,6 Light Replacement	300,000	0	\$0	;
Pioneer Park Tennis and Basketball Courts Light Replacement	200,000	0	\$0	;
Jupiter Farms Park Baseball 1,2 Light Replacement	200,000	0	\$0	
Westgate Sport Fields and Bball Court Light Replacement	200,000	0	\$0	
Bert Winters Ballfield 1 Light Replacement	150,000	0	\$0	:
Juno Park Ballfield 1 Light Replacement	150,000	0	\$0	;
Bert Winters Ballfield 2 Light Replacement	100,000	0	\$0	;
Pioneer Park Ballfield 2 Light Replacement	100,000	0	\$0	;
Dyer Park Ballfields 1,2 MPF 1,2,3 Light Replacement	600,000	0	\$0	;
Lake Charleston Park Baseball 1,2,3,4 Light Replacement	400,000	0	\$0	:
BASCR Fields 12,13 Light Replacement	200,000	0	\$0	•
Subtotal for Sports Lighting Replacement :	5,400,000	5,400,000	\$124,493	\$119,3





Appropriated - Detailed

Description	Original Budget	Amended Budget	Committed Costs	Expended Costs
Parks an	d Recreation			
Z90 - Department Reserves				
Parks Department Reserves	0	26,109		
Subtotal for Department Reserves :	0	26,109		
Total for Parks and Recreation:	20.022.000	20.022.000	¢4 FC7 F40	\$4 222 807
Total for Parks and Recreation:	20,933,000	20,933,000	\$1,567,519	\$1,232,807
Pr	ogram			
Z90 - Department Reserves				
Program Reserves	0	0		
Subtotal for Department Reserves :	0	0		
Total for Program	0	0		
Total for Program:	0	0		
Grand Totals:	118,932,597	118,932,597	\$51,099,190	\$28,009,091