# PALM BEACH COUNTY INFRASTRUCTURE SURTAX REVENUES As of November 30 , 2017

	Inte	rest	Sales	Tax	TOTA	<b>\L</b>	BUDO	GET	Over	age/(Shortfall)
FY 2017	\$	185,642.45	\$	50,430,391.92	\$	57,708,049.23	\$	50,398,384.00	\$	7,309,665.23
FY 2018		111,054.91				111,054.91	\$	68,804,213.00		
FY 2019						-				
FY 2020						-				
FY 2021						-				
FY 2022						-				
FY 2023						-				
FY 2024						-				
FY 2025						-				
FY 2026						-				
FY 2027						-				
Cummulative	\$	296,697.36	\$	50,430,391.92	\$	57,819,104.14	\$	119,202,597.00	\$	7,309,665.23



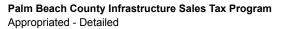
## Palm Beach County Infrastructure Sales Tax Program

Appropriated - Detailed

Data Date: 11/16/2017

## FY17 AND FY18 IST FUNDING ONLY

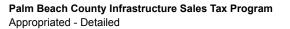
Description	Original Budget	Amended Budget	Committed Costs	Expended Costs
	Engineering			
304 - Bridge Modifications				
Smith Sundy Rd. over LWDD Lat. 33 Canal (PB934411)	150,000	150,000	\$8,107	\$8,10
Palm Beach Lakes Blvd over FEC R/R (937709)	1,500,000	1,500,000	\$4,018	\$4,0
_ake Osborne Dr. over Lake Bass Canal (PB934354)	150,000	150,000	\$103,744	\$5,16
Subtotal for Bridge Modifications :	1,800,000	1,800,000	\$115,870	\$17,2
808 - Bridge Replacements				
Prairie Rd. over LWDD Lat. 8 Canal (PB934334)	150,000	150,000	\$150,000	\$89,1
Kudza Rd. over LWDD Lat. 8 Canal (934312)	150,000	150,000	\$45,196	\$23,8
Prosperity Farms Rd. over SFWMD C-17 Canal (934116)	500,000	500,000	\$0	:
Belvedere Rd over E-3 canal (934205 & 934206)	450,000	450,000	\$0	
Nabasso Dr. over LWDD Lat. 2 Canal (934237)	150,000	150,000	\$0	
Subtotal for Bridge Replacements :	1,400,000	1,400,000	\$195,195	\$113,0
C02 - CR 880 Canal Bank Stabilization				
CR 880 Canal Bank Stabilization	3,000,000	3,000,000	\$930,429	\$773,6
Subtotal for CR 880 Canal Bank Stabilization :	3,000,000	3,000,000	\$930,429	\$773,6
002 - Drainage (Pipe Replacements)				
Sections of Kirk Road	500,000	500,000	\$406,265	\$406,2
/arious other locations Countywide	500,000	500,000	\$0	
Sections of Randolph Siding Rd.	300,000	300,000	\$85,000	
Sections of Indiantown Road Pipe	200,000	200,000	\$0	
Subtotal for Drainage (Pipe Replacements) :	1,500,000	1,500,000	\$491,265	\$406,2
P04 - Pathways				
Hood Road from Briarlake Dr. to W. of Turnpike	200,000	200,000	\$0	
Subtotal for Pathways :	200,000	200,000	\$0	
R04 - Resurfacing				
Voolbright Road from Military Trail to Lawrence Road	1,000,000	1,000,000	\$800,325	\$744,8
Ailitary Trail from PGA Blvd. to Donald Ross Rd.	1,800,000	1,800,000	\$1,469,544	\$1,297,8
Gun Club Rd. from Jog Rd. to Congress Ave.	1,400,000	1,400,000	\$878,228	\$830,1
laverhill Rd.from Okeechobee Blvd. to Roebuck Rd.	1,200,000	1,200,000	\$697,796	\$697,7
antana Rd. from west of SR7 to Turnpike	900,000	900,000	\$843,480	\$742,6
CR A1A from Donald Ross Rd. to Marcinski	300,000	300,000	\$195,666	\$195,6
CR 880	600,000	600,000	\$300,000	\$276,0
Brown's Farms Road	400,000	400,000	\$157,684	\$133,6
Military Tr. from Hypoluxo Rd. to Lake Worth Rd.	2,200,000	2,200,000	\$0	;
awerence Rd. from Boynton Beach Blvd. to Lantana Rd.	1,600,000	1,600,000	\$0	:





Description	Original Budget	Amended Budget	Committed Costs	Expended Costs
	Engineering			
R04 - Resurfacing				
Northlake Blvd. from Military Trail to Beeline Hwy.	1,500,000	1,500,000	\$1,448,000	
Okeechobee Blvd. from Sem. Pratt Whitney Rd to Royal Palm Beach Blvd.	1,500,000	1,500,000	\$0	
Military Trail from County Line to Palmetto Park Rd	900,000	900,000	\$680,000	
Summit Blvd from Military Tr to Congress Ave.	700,000	700,000	\$553,000	
Congress Ave. from Miner Rd. to south of Hypoluxo Rd.	600,000	600,000	\$483,000	
Golf Road from Military Trail to Congress Ave.	600,000	600,000	\$0	
Congress Ave. from Lake Ida Rd. to Summit Dr.	500,000	500,000	\$453,000	
Cannon Gate (residential roads)	400,000	400,000	\$329,000	
Duda Extension from C.R. 880 to Gator Blvd.	300,000	300,000	\$300,000	
Sam Center Rd. from C.R. 880 to Gator Blvd.	200,000	200,000	\$0	
Community Dr. from Haverhill Rd. to Military Trail	200,000	200,000	\$0	
Pratt Whitney Rd. from Indiantown Rd. to north County line	200,000	200,000	\$0	
Old Boynton Rd. from Knuth Rd. to Congress Ave.	200,000	200,000	\$0	
Randolph Siding Rd. from 110th to Jupiter Farms Rd.	200,000	200,000	\$0	
Subtotal for Resurfacing :	19,400,000	19,400,000	\$9,588,723	\$4,918,
S08 - Signals and Signal Systems				
Boynton Beach Blvd. & Seacrest Blvd.	400,000	400,000	\$0	
Blue Heron Blvd. & Riviera FS # 2	400,000	400,000	\$0	
Video Detection (80 +/- intersection)	200,000	200,000	\$0	
Subtotal for Signals and Signal Systems :	1,000,000	1,000,000	\$0	
S14 - Street Lighting				
Hypoluxo Road (Hagen Ranch Road to I-95)	275,000	275,000	\$0	
Boynton Beach Blvd. (Turnpike to Knuth Road)	250,000	250,000	\$0	
Haverhill Road (SR80 to Lake Worth Road)	250,000	250,000	\$0	
Belvedere Road (Royal Palm Beach City Limits to Haverhill City Limits)	175,000	175,000	\$0	
Haverhill Road (West Palm Beach City Limits to Haverhill City Limits)	175,000	175,000	\$0	
Glades Road (SR7 to Boca Rio Road)	150,000	150,000	\$0	
Gun Club Road (Bosque Blvd. to Congress Avenue)	120,000	120,000	\$0	
Jog Road (Belvedere Road to SR80)	120,000	120,000	\$0	
Forest Hill Blvd. (Turnpike to Pinehurst Drive)	75,000	75,000	••	
Forest Hill Blvd. (Jog Road to Military Trail)	75,000 75,000	75,000	\$0 \$0	
Congress Avenue (Okeechobee Blvd. to Belvedere Road)	75,000	79,000	\$0 \$0	
Congress Avenue (Okeechobee Bivd. to beliveuere Road)  Congress Avenue (Lantana Road to Hypoluxo Road)	65,000	65,000	\$0 \$0	
Gateway Blvd. (Military Trail to Windward Passage Drive)	45,000	45,000	\$0 \$0	
10th Avenue North (Haverhill Road to Kirk Road)	40,000	40,000	\$0 \$0	
Congress Avenue (Gun Club Road to Summit Blvd.)	35,000	35,000	\$0 \$0	
Community Drive (Haverhill Road to Military Trail)	30,000	30,000	\$0 \$0	
Subtotal for Street Lighting:	1,950,000	1,950,000	\$0 <b>\$0</b>	
	.,555,666	1,555,566		
S16 - Striping	050 000	050.000	2000 0 10	**
Sections of Jog Road	350,000	350,000	\$309,942	\$4,4
Sections of Military Trail	200,000	200,000	\$173,162	<b>.</b>
Sections of Congress Avenue	100,000	100,000	\$62,212	\$15,
Sections of Gateway Blvd.	100,000	100,000	\$77,045	\$25,

Prolog ManagerPrinted on: 12/14/2017Palm\_BeachPage 2






Description	Original Budget	Amended Budget	Committed Costs	Expended Costs
	Engineering			
616 - Striping				
Sections of Seacrest Blvd.	50,000	50,000	\$31,201	\$31,20
Sections of Old Dixie Hwy.	50,000	50,000	\$25,951	9
Sections of Clint Moore Road	50,000	50,000	\$33,793	\$33,79
Sections of Hagen Ranch Road	50,000	50,000	\$49,208	\$49,20
Sections of Palm Beach Lakes Blvd.	50,000	50,000	\$28,863	\$28,8
Sections of Lyons Road	200,000	200,000	\$0	
Sections of Haverhill Road	100,000	100,000	\$0	:
Sections of Belvedere Road	100,000	100,000	\$0	
Sections of Yamato Road	75,000	75,000	\$0	;
ections of Indiantown Road Striping	75,000	75,000	\$0	
Sections of Palmetto Park Road	75,000	75,000	\$0	:
sections of Hypoluxo Road	75,000	75,000	\$0	:
sections of Australian Avenue	75,000	75,000	\$0	
Sections of Lantana Road	75,000	75,000	\$0	
Sections of Okeechobee Blvd.	50,000	50,000	\$0	
Sections of 10th Avenue North	50,000	50,000	\$0	
Sections of 45th Street	50,000	50,000	\$0	
Subtotal for Striping :	2,000,000	2,000,000	\$791,376	\$188,4
otal for Engineering:	32,250,000	32,250,000	\$12,112,860	\$6,417,2
Facilit	ies Development & Operation	s		
	ies Development & Operation	s		
G02 - General Government Facilities			\$5.586	\$5.4
G02 - General Government Facilities Countywide ADA Renovations	250,000	250,000	\$5,586 \$467,600	
G02 - General Government Facilities Countywide ADA Renovations Countywide Radio Replacement	250,000 870,000	250,000 870,000	\$467,600	\$464,9
G02 - General Government Facilities Countywide ADA Renovations Countywide Radio Replacement Cour Points	250,000 870,000 450,000	250,000 870,000 450,000	\$467,600 \$0	\$464,9
G02 - General Government Facilities Countywide ADA Renovations Countywide Radio Replacement Cour Points Couted for General Government Facilities:	250,000 870,000	250,000 870,000	\$467,600	\$464,9
G02 - General Government Facilities Countywide ADA Renovations Countywide Radio Replacement Four Points Subtotal for General Government Facilities :	250,000 870,000 450,000 <b>1,570,000</b>	250,000 870,000 450,000 <b>1,570,000</b>	\$467,600 \$0 <b>\$473,186</b>	\$464,9 <b>\$470</b> ,4
G02 - General Government Facilities Countywide ADA Renovations Countywide Radio Replacement Cour Points Couted for General Government Facilities:	250,000 870,000 450,000	250,000 870,000 450,000	\$467,600 \$0	\$464,9 <b>\$470</b> ,4
Countywide ADA Renovations Countywide Radio Replacement Cour Points Coutout For General Government Facilities:  102 - Housing Countywide Radio Replacement Cour Points Countywide Radio Replacement Cour Points Countywide Radio Replacement County Radio Replacement Count	250,000 870,000 450,000 <b>1,570,000</b>	250,000 870,000 450,000 <b>1,570,000</b>	\$467,600 \$0 <b>\$473,186</b>	\$464,9 <b>\$470,</b> 4
G02 - General Government Facilities Countywide ADA Renovations Countywide Radio Replacement Four Points Subtotal for General Government Facilities :	250,000 870,000 450,000 <b>1,570,000</b> 5,100,000	250,000 870,000 450,000 <b>1,570,000</b> 5,100,000	\$467,600 \$0 <b>\$473,186</b>	\$464,9: : <b>\$470,4</b>
Countywide ADA Renovations Countywide Radio Replacement Cour Points Coutout Four Four Four Four Four Four Four Four	250,000 870,000 450,000 <b>1,570,000</b> 5,100,000	250,000 870,000 450,000 <b>1,570,000</b> 5,100,000	\$467,600 \$0 <b>\$473,186</b>	\$464,9 <b>\$470,4</b>
Countywide ADA Renovations Countywide Radio Replacement Cour Points County Foints Coun	250,000 870,000 450,000 <b>1,570,000</b> 5,100,000	250,000 870,000 450,000 <b>1,570,000</b> 5,100,000	\$467,600 \$0 <b>\$473,186</b> \$0 <b>\$0</b>	\$464,9 <b>\$470,4</b> \$50,6
Go2 - General Government Facilities Countywide ADA Renovations Countywide Radio Replacement Cour Points Gubtotal for General Government Facilities :  HO2 - Housing Housing Units for Homeless, Extremely Low Income, & Low Income Gubtotal for Housing :	250,000 870,000 450,000 <b>1,570,000</b> 5,100,000 9,999,700	250,000 870,000 450,000 <b>1,570,000</b> 5,100,000 9,999,700	\$467,600 \$0 <b>\$473,186</b> \$0 <b>\$0</b>	\$5,4 \$464,9 \$470,4 \$50,6
Countywide ADA Renovations Countywide Radio Replacement Cour Points County Foints Coun	250,000 870,000 450,000 <b>1,570,000</b> 5,100,000 9,999,700	250,000 870,000 450,000 <b>1,570,000</b> 5,100,000 9,999,700	\$467,600 \$0 <b>\$473,186</b> \$0 <b>\$0</b>	\$464,9 <b>\$470,4</b> \$50,6 <b>\$50,6</b>
Countywide ADA Renovations Countywide Radio Replacement Cour Points Countywide Radio Replacement Countywide ADA Renovations Countywid	250,000 870,000 450,000 <b>1,570,000</b> 5,100,000 9,999,700 9,999,700	250,000 870,000 450,000 1,570,000 5,100,000 9,999,700 9,999,700	\$467,600 \$0 <b>\$473,186</b> \$0 <b>\$0</b> \$50,651 <b>\$50,651</b>	\$464,9 \$470,4 \$50,6 \$50,6
Countywide ADA Renovations Countywide Radio Replacement Cour Points Countywide Radio Replacement	250,000 870,000 450,000 1,570,000 5,100,000 9,999,700 9,999,700	250,000 870,000 450,000 1,570,000 5,100,000 9,999,700 9,999,700	\$467,600 \$0 <b>\$473,186</b> \$0 <b>\$0</b> \$50,651 <b>\$50,651</b>	\$464,9 \$470,4 \$50,6 \$50,6
Countywide ADA Renovations Countywide Radio Replacement Cour Points Countywide Radio Replacement	250,000 870,000 450,000 <b>1,570,000</b> 5,100,000 9,999,700 9,999,700 7,432,384 3,650,513	250,000 870,000 450,000 <b>1,570,000</b> 5,100,000 <b>5,100,000</b> 9,999,700 <b>9,999,700</b>	\$467,600 \$0 <b>\$473,186</b> \$0 <b>\$50</b> ,651 <b>\$50,651</b> \$7,368,119 \$0	\$464,9 \$470,4 \$50,6 \$50,6
GO2 - General Government Facilities Countywide ADA Renovations Countywide Radio Replacement Cour Points Countywide Radio Replacement Cour Points Coute Points Cou	250,000 870,000 450,000 1,570,000 5,100,000 9,999,700 9,999,700 7,432,384 3,650,513 11,082,897	250,000 870,000 450,000 1,570,000 5,100,000 9,999,700 9,999,700 7,432,384 3,650,513 11,082,897	\$467,600 \$0 \$473,186 \$0 \$0 \$50,651 \$50,651 \$7,368,119 \$0	\$464,9 \$470,4 \$50,6 \$50,6 \$7,368,1
Countywide ADA Renovations Countywide Radio Replacement Cour Points Countywide Radio Replacement	250,000 870,000 450,000 1,570,000 5,100,000 5,100,000 9,999,700 9,999,700 7,432,384 3,650,513 11,082,897	250,000 870,000 450,000 1,570,000 5,100,000 9,999,700 9,999,700 7,432,384 3,650,513 11,082,897	\$467,600 \$0 \$473,186 \$0 \$0 \$50,651 \$50,651 \$7,368,119 \$0 \$7,368,119	\$464,9 \$470,4 \$50,6 \$50,6 \$7,368,1
countywide ADA Renovations countywide Radio Replacement our Points countywide Radio Replacement countywide ADA Renovations countywide Radio Replacement countywi	250,000 870,000 450,000 1,570,000 5,100,000 9,999,700 9,999,700 7,432,384 3,650,513 11,082,897	250,000 870,000 450,000 1,570,000 5,100,000 9,999,700 9,999,700 7,432,384 3,650,513 11,082,897	\$467,600 \$0 \$473,186 \$0 \$0 \$50,651 \$50,651 \$7,368,119 \$0	\$464,9 \$470,4 \$50,6 \$50,6 \$7,368,1

### Palm Beach County Infrastructure Sales Tax Program Appropriated - Detailed

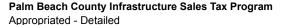


one of the sheriff - FDO setention Center Facilities R/R (Phases 3-5) subtotal for Sheriff - FDO : otal for Facilities Development & Operations:	8,500,000 37,997,000 65,749,597 as and Recreation	8,500,000 37,997,000 65,749,597	\$0 \$1,450,179 \$9,342,134	\$( \$180,82 \$8,070,04
etention Center Facilities R/R (Phases 3-5) subtotal for Sheriff - FDO :  otal for Facilities Development & Operations:  Park  02 - Aquatic Facility Repair and Replacement ake Lytal Pool Facility Replacement	37,997,000 65,749,597 as and Recreation 6,000,000	37,997,000	\$1,450,179	\$180,82
otal for Sheriff - FDO :  otal for Facilities Development & Operations:  Park  O2 - Aquatic Facility Repair and Replacement  ake Lytal Pool Facility Replacement	37,997,000 65,749,597 as and Recreation 6,000,000	37,997,000	\$1,450,179	\$180,82
Park  Odal for Facilities Development & Operations:  Park  Oda - Aquatic Facility Repair and Replacement  ake Lytal Pool Facility Replacement	65,749,597 As and Recreation 6,000,000			
Park  O2 - Aquatic Facility Repair and Replacement  ake Lytal Pool Facility Replacement	ss and Recreation	65,749,597	\$9,342,134	\$8,070,04
.02 - Aquatic Facility Repair and Replacement ake Lytal Pool Facility Replacement	6,000,000			
ake Lytal Pool Facility Replacement				
antaluces Pool Facility Renovation	050.000	6,000,000	\$351	\$35
	850,000	850,000	\$0	
herapeutic Recreation Pool Resurfacing	64,500	64,500	\$0	
subtotal for Aquatic Facility Repair and Replacement :	6,914,500	6,914,500	\$351	\$3
.04 - Asphalt Paving & Striping				
PP Pathway Repairs	50,000	50,000	\$0	:
skeeheelee North Pathway Repairs	44,000	44,000	\$0	
ASCR Pathway Repairs	40,000	40,000	\$0	
keeheelee Nature Center Pathway Repairs	35,000	35,000	\$0	
ASCR Dog Park Pathway Repairs	25,000	25,000	\$0	
yer Park Pathway Repairs	25,000	25,000	\$0	
ake Ida Dog Park Pathway Repairs	25,000	25,000	\$0	
slades Pioneer Pathway Repairs	20,000	20,000	\$0	
aloosa Park Pathway Repairs	16,000	16,000	\$0	
abana Colony Pathway Repairs	8,000	8,000	\$0	
iubtotal for Asphalt Paving & Striping :	288,000	288,000	\$0	:
06 - Athletic Field Renovations				
Vest Boynton Park Athletic Field Renovation	2,000,000	2,000,000	\$0	:
uttonwood Park Athletic Field Renovation	1,500,000	1,500,000	\$0	:
subtotal for Athletic Field Renovations :	3,500,000	3,500,000	\$0	;
06 - Bridge or Boardwalk Replacement				
ASCR Nature Trail Boardwalk Replacement	225,000	225,000	\$0	:
ubois Park Pedestrian Bridge Deck Replacement	60,000	60,000	\$0	
each Access Dune Crossover and Dock Repair and Replacement	25,000	25,000	\$0	:
subtotal for Bridge or Boardwalk Replacement :	310,000	310,000	\$0	
02 - Existing Park Redevelopment or Expansion				
ert Winters Park Redevelopment	200,000	200,000	\$0	:
subtotal for Existing Park Redevelopment or Expansion :	200,000	200,000	\$0	:
604 - Group Pavilion Replacement				
upiter Island Pavilion Replacement	150,000	150,000	\$0	:
subtotal for Group Pavilion Replacement :	150,000	150,000	\$0	:
02 - New Park Development				
· 				





Description	Original Budget	Amended Budget	Committed Costs	Expended Costs
Parks a	and Recreation			
N02 - New Park Development				
Community Park New Development	1,000,000	1,000,000	\$0	5
Subtotal for New Park Development :	1,000,000	1,000,000	\$0	
P06 - Playground Replacement				
JPP Osborne Boundless Playground Surface Replacement	175,000	175,000	\$0	:
Dyer Park Playground Replacement	100,000	100,000	\$0	
West Boynton Park Playground Surface Replacement	85,000	85,000	\$76,391	\$76,3
Lake Lytal Park Activity Building Playground Replacement	77,750	77,750	\$0	
JPP Osborne Boundless Playground Structure Replacement	75,000	75,000	\$0	
Juno Park Playground Replacement	52,750	52,750	\$0	
Lake Ida Park 4th St Playground Replacement	52,750	52,750	\$0	
Paul Rardin Park Playground Replacement	52,750	52,750	\$0	
John Stretch Park Playground Replacement	32,750	32,750	\$0	
Sanders Park Playground Replacement	32,750	32,750	\$0	
Dkeeheelee Park Alligator Playground Replacement	205,500	205,500	\$0	
West Boynton Skate Park Repair and Renovation	150,000	150,000	\$0	
Loggerhead Picnic Area Playground Replacement	82,750	82,750	\$0	
Pioneer Park Playground with Swings Replacement	80,500	80,500	\$0	
upiter Farms Playground Replacement	70,000	70,000	\$0	
Buttonwood Park Playground Replacement	55,000	55,000	\$0	
Morikami Biwa Pavilion Playground Replacement	52,750	52,750	\$0	
Ocean Cay Park Playground Replacement	50,000	50,000	\$0	
Seminole Palms Playground Replacement	50,000	50,000	\$0	
Dubois Park Playground Replacement	42,750	42,750	\$0	
Carlin Park West Gumbo Limbo Playground Replacement	32,750	32,750	\$0	
Carlin Park West Playground Near Tennis Courts Replacement	30,000	30,000	\$0	
Pioneer Park Playground at Picnic Shelter Replacement	30,000	30,000	\$0	
IPP Center Drive Playground Replacement	30,000	30,000	\$0	
Subtotal for Playground Replacement :	1,698,500	1,698,500	\$76,391	\$76,3
P08 - Public Building Repair Replacement & Expansion				
	150,000	150,000	\$0	
Sunset Cove Amphitheater Sound System Replacement  IBE Barn Painting and Rust Treatment	250,000	250,000	\$0	
IBE Sound System Replacement	120,000	120,000	\$0	
Ocean Rescue Wooden Guard Tower Repair and Renovation	20,000	20,000	\$0	
Subtotal for Public Building Repair Replacement & Expansion :	540,000	540,000	\$0	
	• • • • • • • • • • • • • • • • • • • •			
R02 - Restroom Replacement	200 000	200,000	¢40,200	
Kreusler Park Restroom Replacement-	200,000	200,000	\$48,300	
Subtotal for Restroom Replacement :	200,000	200,000	\$48,300	
602 - Sanitary Sewer/Septic Systems				
Canal Point Community Center Septic System Replacement	50,000	50,000	\$0	
oxahatchee Groves Septic System Replacement	50,000	50,000	\$0	
_ake Ida West Park Septic System Replacement	150,000	150,000	\$0	





Description **Original Budget** Amended Budget **Committed Costs Expended Costs Parks and Recreation** S02 - Sanitary Sewer/Septic Systems Juno Park Septic System Replacement 50,000 50,000 \$0 \$0 Jupiter Farms Park Septic System Replacement 50,000 50,000 \$0 \$0 Okeeheelee Caretaker Septic System Replacement 50,000 50,000 \$0 \$0 Triangle Park Septic System Replacement 50,000 50,000 \$0 \$0 450,000 450,000 \$0 \$0 Subtotal for Sanitary Sewer/Septic Systems : S10 - Sport Court Replacement/ Resurfacing Haverhill Park Racquetball Court Replacement 270,000 270,000 \$0 \$0 Cabana Colony Basketball Court Resurfacing 12,000 12,000 \$0 \$0 282,000 282,000 Subtotal for Sport Court Replacement/ Resurfacing : \$0 \$0 S12 - Sports Lighting Replacement Okeeheelee Park Softball Fields 1,2,3,4 Light Replacement \$25,756 600,000 600,000 \$0 Okeeheelee MPF 10,11,12,13 Light Replacement 600,000 600,000 \$0 \$0 BASCR Fields 4,5,6,7 Light Replacement 400,000 400,000 \$0 \$0 BASCR Fields 8,9,10,11 Light Replacement 400,000 400,000 \$0 \$0 Okeeheelee Tennis Courts and Ski Course Light Replacement 400,000 400,000 \$0 \$0 400,000 400,000 \$0 Pinewoods Park Baseball Fields 1,2,3 Light Replacement \$0 Caloosa Park Multipurpose Fields 5,6 Light Replacement 300,000 300,000 \$0 \$0 Pioneer Park Tennis and Basketball Courts Light Replacement 200,000 200,000 \$0 \$0 Jupiter Farms Park Baseball 1,2 Light Replacement 200,000 200,000 \$0 \$0 Westgate Sport Fields and Bball Court Light Replacement 200,000 200.000 \$0 \$0 \$0 Bert Winters Ballfield 1 Light Replacement 150,000 150,000 \$0 \$0 Juno Park Ballfield 1 Light Replacement 150,000 150,000 \$0 Bert Winters Ballfield 2 Light Replacement 100,000 100,000 \$0 \$0 Pioneer Park Ballfield 2 Light Replacement 100,000 100,000 \$0 \$0 Dyer Park Ballfields 1,2 MPF 1,2,3 Light Replacement 600,000 600,000 \$0 \$0 Lake Charleston Park Baseball 1,2,3,4 Light Replacement 400,000 400,000 \$0 \$0 BASCR Fields 12,13 Light Replacement \$0 200.000 200.000 \$0 5,400,000 5,400,000 \$25,756 \$0 Subtotal for Sports Lighting Replacement : 20,933,000 20,933,000 \$150,798 \$76,742 **Total for Parks and Recreation: Grand Totals:** 118,932,597 118,932,597 \$21,605,792 \$14,564,063

Prolog ManagerPrinted on: 12/14/2017Palm\_BeachPage 6

#### **Annual Narrative Report (2017)**

**Committee Name**: Infrastructure Surtax Independent Citizen Oversight Committee **Created by**: Board of County Commission (BCC) through Resolution R2016-1921

Year Created 2017

Mission/Purpose: To provide oversight for the collection and expenditure of Infrastructure Surtax proceeds as assurance that the purposes set forth in the ballot measure are achieved; that expenditures are in compliance with the Surtax Plan; and that an annual report is issued that includes a statement that the Plan is in compliance with the ballot language and a summary of the Committee's activities over the course of the prior one year period.

**Membership**: The Committee consists nineteen (19) members, seven (7) appointed by the BCC and twelve (12) nominated by various organizations as detailed in R2016-1921.

Number of Meetings Held in the Past Year: The Committee met three (3) times in 2017.

**Are Meetings held on a Regular Basis**: Not to date. The Committee met only for organizational and orientation purposes and thereafter to act upon reports and proposals in fulfillment of its stated purpose.

Accomplishments/Actions: In 2017, the Committee met in June for an introduction to the purpose and duties of the Committee, to review standard forms and procedures related to Surtax proceeds and projects, and to receive a presentation on state sunshine laws concerning Committee members. In November and December, the committee met to review revenues and expenses to date, budget transfers, and a proposed annual report.

**Staff to the Committee**: Includes the OFMB Director, the FDO Director, the Engineering & Public Works Director, the Parks & Recreation Director, and other support staff from those departments as needed. The estimated staff hours in support of the Committee for 2017 were 350 hours for approximately \$17,500, which accounts largely for initial efforts to development of the program management procedures, standard form reports and documents, and other incidental start-up activities.

**Future Recommendations:** The Committee will continue to review the Surtax revenues, Surtax Plan and Surtax expenditures, including The Committee passing passes recommendations on proposed budget transfers and Plan amendments to the BCC and County Administration.

**Committee Statement:** The Surtax Plan and expenditures <u>reviewed by the Committee</u> to date comply with the ballot language.

Approved by Committee:	
Date	Chair
Date	Chan