

Palm Beach County Infrastructure Sales Tax Program

Appropriated - Detailed

Data Date: 9/16/2021

IST FUNDING THROUGH CURRENT FISCAL YEAR ONLY

Description	Original Budget	Amended Budget	Committed Costs	Expended Costs
	Engineering			
304 - Bridge Modifications				
Smith Sundy Rd. over LWDD Lat. 33 Canal (PB934411)	600,000	600,000	\$337,880	\$239,00
Palm Beach Lakes Blvd over FEC R/R (937709)	6,000,000	6,000,000	\$375,482	\$294,69
_ake Osborne Dr. over Lake Bass Canal (PB934354)	600,000	600,000	\$354,081	\$211,24
Oonald Ross Rd. over Cypress Creek (N Br) (934128)	200,000	200,000	\$242	\$24
Oonald Ross Rd. over Cypress Creek (S Br) (934129)	200,000	200,000	\$242	\$24
Subtotal for Bridge Modifications :	7,600,000	7,600,000	\$1,067,927	\$745,42
308 - Bridge Replacements				
Prairie Rd. over LWDD Lat. 8 Canal (PB934334)	600,000	1,080,000	\$1,073,996	\$905,59
Kudza Rd. over LWDD Lat. 8 Canal (934312)	700,000	875,000	\$850,758	\$826,74
Prosperity Farms Rd. over SFWMD C-17 Canal (934116)	2,000,000	2,000,000	\$496,106	\$203,73
Belvedere Rd over E-3 canal (934205 & 934206)	1,800,000	1,800,000	\$364,647	\$242,02
Nabasso Dr. over LWDD Lat. 2 Canal (934237)	700,000	700,000	\$147,237	\$119,09
CR 880 (Old SR 80) Over C-51 Canal (930940)	2,700,000	2,700,000	\$0	9
Florida Mango Rd. over LWDD Lat. 8 Canal (PB934338)	700,000	700,000	\$0	9
Congress Ave. over PBC Lat. 2 Canal (934251)	200,000	200,000	\$192,710	\$121,48
Sam Senter Rd. over Ocean Canal (SFWMD Lat. 13 Canal) (934513)	150,000	150,000	\$53,636	\$19,02
Congress Ave. over LWDD Lat. 24 Canal (PB934479)	150,000	150,000	\$127,790	\$71,53
Sth Ave. So. over Lake Osborne (LWDD E-4 Canal)(S Br/ East bound) (934307)	6,000,000	6,000,000	\$0	\$
Florida Mango Rd. over LWDD Lat. 9 Canal (PB934337)	700,000	700,000	\$0	\$
Corkscrew Blvd. over SFWMD Miami Canal (934502)	250,000	250,000	\$303	\$30
Jupiter Beach Rd. over Branch of ICWW (934125)	150,000	150,000	\$182	\$18
Subtotal for Bridge Replacements :	16,800,000	17,455,000	\$3,307,364	\$2,509,71
C02 - CR 880 Canal Bank Stabilization				
CR 880 Canal Bank Stabilization	3,000,000	3,000,000	\$2,613,034	\$2,387,30
Subtotal for CR 880 Canal Bank Stabilization :	3,000,000	3,000,000	\$2,613,034	\$2,387,30
D02 - Drainage (Pipe Replacements)				
Sections of Kirk Road	500,000	413,014	\$413,014	\$413,01
/arious other locations Countywide	1,000,000	1,000,000	\$619,373	\$619,37
Sections of Randolph Siding Rd.	600,000	600,000	\$100,880	\$100,88
Sections of Indiantown Road Pipe	200,000	149,566	\$149,567	\$149,50
Subtotal for Drainage (Pipe Replacements) :	2,300,000	2,162,580	\$1,282,834	\$1,282,83
outotal for Dialitage (Fipe Replacements):	2,000,000	2,102,000	ψ1,202,034	Ψ1,202,00

Palm Beach County Infrastructure Sales Tax Program Appropriated - Detailed



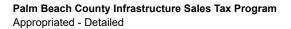
Description	Original Budget	Amended Budget	Committed Costs	Expended Costs
	Engineering			
004 - Drainage Improvements				
11A from US1 to Donald Ross	500,000	500,000	\$113,099	\$94,6
Congress Ave. north of Linton Blvd.	100,000	100,000	\$32,874	\$32,8
Australian Ave. from Banyan St. to 45th St.	2,000,000	2,000,000	\$10,826	\$10,8
Congress Ave. @ Palm Beach Lakes	100,000	500,000	\$0	
laverhill Rd from Lake Worth Road to 10th Ave.	100,000	100,000	\$121	\$^
Subtotal for Drainage Improvements :	2,800,000	3,200,000	\$156,920	\$138,4
P04 - Pathways				
lood Road from Briarlake Dr. to W. of Turnpike	200,000	500,000	\$447,851	\$88,6
Belvedere Road canal piping and sidewalk addition (62nd Dr. N. to Haverhill park)	500,000	500,000	\$605	\$6
	700,000			
Subtotal for Pathways :	700,000	1,000,000	\$448,457	\$89,i
R04 - Resurfacing				
Voolbright Road from Military Trail to Lawrence Road	1,000,000	792,152	\$792,153	\$792,
filitary Trail from PGA Blvd. to Donald Ross Rd.	1,800,000	1,576,226	\$1,576,226	\$1,576,
Gun Club Rd. from Jog Rd. to Congress Ave.	1,400,000	841,011	\$841,011	\$841,
laverhill Rd.from Okeechobee Blvd. to Roebuck Rd.	1,200,000	707,123	\$707,123	\$707,
antana Rd. from west of SR7 to Turnpike	900,000	850,873	\$850,873	\$850,
CR A1A from Donald Ross Rd. to Marcinski	300,000	237,996	\$237,997	\$237,
CR 880	1,500,000	1,500,000	\$1,181,411	\$1,156,
Brown's Farms Road	1,000,000	1,000,000	\$997,058	\$928,
filitary Tr. from Hypoluxo Rd. to Lake Worth Rd.	2,200,000	1,782,687	\$1,782,688	\$1,782,
awerence Rd. from Boynton Beach Blvd. to Lantana Rd.	1,600,000	1,691,783	\$1,691,784	\$1,691,
lorthlake Blvd. from Military Trail to Beeline Hwy.	1,500,000	1,296,344	\$1,296,344	\$1,296,
Okeechobee Blvd. from Sem. Pratt Whitney Rd to Royal Palm Beach Blvd.	1,500,000	1,174,063	\$1,174,063	\$1,174,
filitary Trail from County Line to Palmetto Park Rd	900,000	572,987	\$572,987	\$572,
Summit Blvd from Military Tr to Congress Ave.	700,000	574,408	\$574,408	\$57 <i>4</i> ,
Congress Ave. from Miner Rd. to south of Hypoluxo Rd.	600,000	455,403	\$455,402	\$455,
Solf Road from Military Trail to Congress Ave.	600,000	688,717	\$688,717	\$688,
Congress Ave. from Lake Ida Rd. to Summit Dr.	500,000	498,454	\$498,453	\$498,
Cannon Gate (residential roads)	400,000	238,477	\$238,478	\$238,
uda Extension from C.R. 880 to Gator Blvd.	300,000	212,005	\$212,006	\$212,
am Center Rd. from C.R. 880 to Gator Blvd.	200,000	181,890	\$181,890	\$181,
Community Dr. from Haverhill Rd. to Military Trail	200,000	187,044	\$187,044	\$187,
ratt Whitney Rd. from Indiantown Rd. to north County line	200,000	133,066	\$133,066	\$133,
Did Boynton Rd. from Knuth Rd. to Congress Ave.	200,000	192,013	\$192,013	\$192,
Pandolph Siding Rd. from 110th to Jupiter Farms Rd.	200,000	143,770	\$143,771	\$143,
og Road from Lake Ida Rd to Boynton Beach Blvd	1,800,000	2,191,121	\$2,191,122	\$2,191,
SW 18th St. from SR7 to Boca Rio Rd.	900,000	822,297	\$822,296	\$822,
	333,000	322,207	, , , , , , , , , , , , , , , , , , ,	ΨUZZ,

Palm Beach County Infrastructure Sales Tax Program Appropriated - Detailed



Description	Original Budget	Amended Budget	Committed Costs	Expended Costs
	Engineering			
R04 - Resurfacing				
Pinehurst Dr. from Lake Worth Rd. to Forest Hill Blvd.	500,000	536,328	\$536,328	\$536,3
log Rd. from Summit Blvd to Gun Club Rd.	400,000	415,825	\$432,763	\$415,8
rederick Small Rd from Central Blvd. to Military Trail	300,000	287,784	\$287,783	\$287,7
Voolbright Rd. from Lawerence Rd to Congress Ave.	200,000	199,335	\$199,335	\$199,3
rederick Small Rd. from Military Trail to Palmwood Rd.	200,000	270,040	\$270,040	\$270,0
Northtree (residential roads)	200,000	195,062	\$195,061	\$195,0
yons Rd from Hillsboro Canal to Boca Lago Blvd.	1,000,000	724,668	\$724,668	\$724,6
ake Ida Rd from Congress Ave to Swinton Ave.	700,000	700,000	\$470,078	\$14,5
Reechobee Blvd from Royal Palm Beach Blvd. to Wildcat Way	700,000	629,632	\$629,632	\$629,6
ligh Ridge Road from Hypoluxo Rd to Lake Osbourne Dr	400,000	378,459	\$378,460	\$378,4
entral Blvd. from Indian Creek Parkway to Indiantown Rd.	300,000	299,984	\$299,985	\$299,9
oca Rio Rd. from S.W. 18th St. to Glades Rd.	300,000	300,000	\$485	\$4
rosperity Farms Rd. from Northlake Blvd. to Alamanda Dr.	200,000	199,084	\$199,083	\$199,0
seacrest Blvd from Gulfstream Blvd. to Hypoluxo Rd.	2,400,000	2,400,000	\$2,302,530	\$3,3
lypoluxo Rd. from Military Trail to U.S. 1	1,400,000	1,400,000	\$1,377,614	\$1,377,6
congress Ave. from Palm Beach Lakes to 45th St.	1,000,000	1,000,000	\$999,711	\$1,2
elvedere Rd. from Benoist Farms to Jog Rd.	900,000	900,000	\$865,441	\$865,4
l Clair Ranch Rd from Lake Ida Rd. to Woolbright Rd.	800,000	800,000	\$579,623	\$524,6
restwood Blvd. from Folsom Rd. to Okeechobee Blvd.	700,000	700,000	\$604,175	\$604,1
Voolbright Rd. from Congress Ave to Federal Hwy.	600,000	600,000	\$360,929	\$7
olsom Rd from Crestwood Blvd. to Okeechobee Blvd.	300,000	300,000	\$297,059	\$297,0
latton Hwy. from Gator Blvd. to State Rd 80	300,000	300,000	\$290,363	\$3
antana Rd. from Fla. Turnpike to Hagen Ranch Rd	300,000	300,000	\$298,863	\$298,8
Sarden Rd. from Bee Line Hwy. to Investment Ln.	300,000	300,000	\$363	\$3
Curlee Rd. from State Rd 80 to West Sugar House Rd.	200,000	200,000	\$127,056	\$117,0
avis Road from Melaleuca Ln. to Lake Worth Rd.	200,000	200,000	\$242	\$2
lexander Run from Randolph Siding Rd. to Indiantown Rd.	0	300,000	\$296,989	\$296,9
ubtotal for Resurfacing :	38,900,000	35,878,111	\$32,935,077	\$28,668,5
08 - Signals and Signal Systems				
Boynton Beach Blvd. & Seacrest Blvd.	400,000	400,000	\$71,714	\$14,4
Blue Heron Blvd. & Riviera FS # 2	400,000	18,572	\$18,574	\$18,5
ideo Detection (80 +/- intersection)	200,000	200,000	\$199,000	\$199,0
e Chalet Blvd. & Military Trail	400,000	400,000	\$78,294	\$2,3
tlantic Avenue & Hamlet Drive	400,000	400,000	\$484	\$4
5th Street (Military Tr. to Broadway)	400,000	400,000	\$484	\$4
ypoluxo Road & Military Trail	400,000	400,000	\$81,860	\$24,4
Old Boynton & Military Trail	400,000	400,000	\$484	\$4
School Zone System Upgrade	0	497,779	\$497,780	\$497,7
Subtotal for Signals and Signal Systems :	3,000,000	3,116,351	\$948,675	\$758,0

S14 - Street Lighting





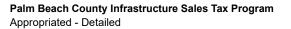
Description	Original Budget	Amended Budget	Committed Costs	Expended Costs
	Engineering			
S14 - Street Lighting				
Street Lighting LED Replacements Countywide FY18	1,950,000	1,950,000	\$1,089,183	\$572,47
Street Lighting LED Replacements Countywide FY19	820,000	820,000	\$4,627	\$4,62
Belvedere Homes	180,000	180,000	\$914	\$9
San Castle	180,000	180,000	\$291	\$2
Street Lighting LED Replacements Countywide FY20	12,000	12,000	\$435	\$4
Street Lighting LED Replacements Countywide FY21	2,180,000	2,180,000	\$4,584	\$4,5
SR-7 High Mast Towers Rehab (Hypoluxo to N. of Lake Worth Rd.)	500,000	500,000	\$605	\$6
Southern Blvd. Pines / Wallis Rd. west	180,000	180,000	\$218	\$2
SR-7 (Whitehorse Dr. to Hypoluxo Rd.)	0	106,000	\$23,353	\$21,8
Subtotal for Street Lighting :	6,002,000	6,108,000	\$1,124,211	\$605,9
S16 - Striping				
Sections of Jog Road	500,000	500,000	\$367,529	\$367,5
Sections of Military Trail	400,000	400,000	\$136,930	\$136,9
Sections of Congress Avenue	200,000	200,000	\$174,727	\$86,0
Sections of Gateway Blvd.	100,000	100,000	\$76,915	\$76,9
ections of Seacrest Blvd.	100,000	100,000	\$31,670	\$31,6
ections of Old Dixie Hwy.	150,000	150,000	\$28,465	\$28,4
ections of Clint Moore Road	50,000	50,000	\$47,011	\$47,0
ections of Hagen Ranch Road	100,000	100,000	\$49,657	\$49,6
ections of Palm Beach Lakes Blvd.	50,000	50,000	\$29,252	\$29,2
ections of Lyons Road	200,000	200,000	\$191,327	\$133,6
ections of Haverhill Road	200,000	200,000	\$53,180	\$53,1
ections of Belvedere Road	100,000	100,000	\$23,128	\$23,1
ections of Yamato Road	125,000	125,000	\$90,182	\$73,5
ections of Indiantown Road Striping	175,000	175,000	\$5,656	\$5,6
ections of Palmetto Park Road	175,000	175,000	\$52,804	\$52,8
ections of Hypoluxo Road	175,000	175,000	\$76,419	\$66,9
ections of Australian Avenue	75,000	75,000	\$13,540	\$13,5
ections of Lantana Road	75,000	75,000	\$1,023	\$3
ections of Okeechobee Blvd.	50,000	50,000	\$44,721	\$44,7
ections of 10th Avenue North	50,000	50,000	\$22,440	\$22,4
ections of 45th Street	50,000	50,000	\$37,964	\$37,9
ections of Lake Ida Road	50,000	50,000	\$37,904 \$81	\$37,9
sections of Lawrence Road	50,000	50,000	\$10,323	ە \$10,3
sections of Donald Ross Road	50,000	50,000	\$10,523 \$16,579	\$10,5 \$16,5
ections of Donald Ross Road ections of Summit Blvd.	50,000	125,000	\$33,150	\$33,1
ubtotal for Striping :	3,300,000	3,375,000	\$1,614,671	\$1,441,5
790 - Department Reserves				
Engineering Department Reserves	0	1,506,958		
Subtotal for Department Reserves :	0	1,506,958		
rolog Converge Printed on: 10/4/2021 Palm_Bea	ach			Pa





Description	Original Budget	Amended Budget	Committed Costs	Expended Costs
	Engineering			
otal for Engineering:	84,402,000	84,402,000	\$45,499,170	\$38,627,14
Fac	ilities Development & Operation	s		
602 - General Government Facilities				
our Points	450,000	450,000	\$179,884	\$62,54
Countywide ADA Renovations	250,000	250,000	\$250,001	\$63,6
ountywide Radio Replacement	870,000	869,557	\$869,559	\$869,5
nimal Care & Control	13,000,000	13,000,000	\$1,081,996	\$628,83
outh County Admin Complex Redevelopment	6,000,000	6,000,000	\$195,290	\$62,91
Subtotal for General Government Facilities :	20,570,000	20,569,557	\$2,576,730	\$1,687,4
102 - Housing				
-	40.750.000	40.750.000	¢4.074.000	# 205.0
lousing Units for Homeless, Extremely Low Income, & Low Income	12,750,000	12,750,000	\$4,874,980	\$635,6
entral County Housing Resource Center	5,700,000	5,700,000	\$163,165	\$126,8
subtotal for Housing :	18,450,000	18,450,000	\$5,038,145	\$762,4
I02 - Judicial				
Courthouse Electronics System R&R/Command Center	12,999,700	12,999,700	\$13,027,282	\$12,445,9
Subtotal for Judicial :	12,999,700	12,999,700	\$13,027,282	\$12,445,9
S04 - Sheriff				
	7 400 004	7 400 000	#7 400 000	#7.400.0
Radios Replacement	7,432,384	7,432,328	\$7,432,329	\$7,432,3 \$40,000,00
ehicle Replacement	10,951,540 18,383,924	10,951,540 18,383,868	\$10,933,034 \$18,365,363	\$10,933,03 \$18,365,3
National Islandian				
06 - Sheriff - FDO				
vidence Building	21,336,540	21,336,540	\$20,852,290	\$19,748,6
eadquarters R&R	32,702,000	41,102,000	\$38,195,421	\$7,401,4
lain Detention Center Electronics	10,300,000	10,300,000	\$9,816,497	\$9,374,5
ake Worth West Substation	1,213,460	1,213,460	\$7,095	\$7,0
etention Center Facilities R/R (Phases 3-5)	33,000,000	33,000,000	\$23,050,021	\$13,240,8
Subtotal for Sheriff - FDO :	98,552,000	106,952,000	\$91,899,148	\$49,772,6
90 - Department Reserves				
•	0	499		

 Prolog Converge
 Printed on: 10/4/2021
 Palm_Beach
 Page 5





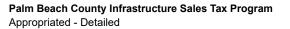
Prolog Converge

Printed on: 10/4/2021

Palm_Beach


Page 6

Description	Original Budget	Amended Budget	Committed Costs	Expended Costs
Fac	ilities Development & Operation	s		
Subtotal for Department Reserves :	0	499		
otal for Facilities Development & Operations:	168,955,624	177,355,624	\$130,906,668	\$83,033,91
	Parks and Recreation			
.02 - Aquatic Facility Repair and Replacement				
ake Lytal Pool Facility Replacement	6,000,000	6,000,000	\$393,083	\$91,51
antaluces Pool Facility Renovation	850,000	850,000	\$594,946	\$594,94
herapeutic Recreation Pool Resurfacing	64,500	64,500	\$64,500	\$64,50
qua Crest Pool Facility Replacement	6,000,000	6,000,000	\$137,150	\$119,88
Subtotal for Aquatic Facility Repair and Replacement :	12,914,500	12,914,500	\$1,189,680	\$870,84
A04 - Asphalt Paving & Striping				
IPP Pathway Repairs	50,000	50,000	\$50,000	\$50,00
keeheelee North Pathway Repairs	44,000	44,000	\$44,000	\$44,0
ASCR Pathway Repairs	40,000	40,000	\$40,000	\$40,0
keeheelee Nature Center Pathway Repairs	35,000	35,000	\$35,000	\$35,0
ASCR Dog Park Pathway Repairs	25,000	25,000	\$25,000	\$25,0
yer Park Pathway Repairs	25,000	25,000	\$25,000	\$25,0
ake Ida Dog Park Pathway Repairs	25,000	25,000	\$25,000	\$25,0
lades Pioneer Pathway Repairs	20,000	20,000	\$20,000	\$20,0
aloosa Park Pathway Repairs	16,000	16,000	\$16,000	\$16,0
abana Colony Pathway Repairs	8,000	8,000	\$8,000	\$8,0
keeheelee North Roadway Repairs	15,000	14,999	\$15,000	\$15,0
est Boynton Park Parking Lot Repairs	10,000	10,000	\$10,000	\$10,0
outh Inlet Parking Lot Repairs	8,100	8,100	\$8,100	\$8,1
cean Inlet Pathway Repairs	7,000	7,000	\$7,000	\$7,0
eminole Palms Parking Lot Repairs	6,000	5,851	\$5,851	\$5,8
outh Bay Pathway Repairs	5,850	5,850	\$5,850	\$5,8
eterans Parking Lot Repairs	5,000	5,000	\$5,001	\$5,0
eminole Palms Pathway Repairs	4,000	4,000	\$4,000	\$4,0
ohn Stretch Roadway Repairs	180,000	180,000	\$180,000	\$180,0
antaluces Pathway Repairs	65,000	65,000	\$65,000	\$65,0
eterans Park Pathway Repairs	45,000	45,000	\$45,000	\$45,0
est Boynton Park Pathway (Asphalt)	20,000	20,000	\$20,000	\$20,0
lades Pioneer Park Ashalt Repair & Expansion	0	100,000	\$64,058	\$35,77
ubtotal for Asphalt Paving & Striping :	658,950	758,800	\$658,801	\$658,86
.06 - Athletic Field Renovations				
/est Boynton Park Athletic Field Renovation	2,000,000	988,342	\$190,708	\$24,30
uttonwood Park Athletic Field Renovation	2,400,000	911,658	\$224,764	\$27,4
yer Park Athletic Field Renovation	6,000,000	6,000,000	\$244,093	\$37,28






A06 - Athletic Field Renovations Caloosa Park Athletic Field Renovation JPP Athletic Field Renovation Loggers Run Park Athletic Field Renovation Glades Pioneer Park Athletic Field Renovation Subtotal for Athletic Field Renovations: B06 - Bridge or Boardwalk Replacement BASCR Nature Trail Boardwalk Replacement Dubois Park Pedestrian Bridge Deck Replacement Beach Access Dune Crossover and Dock Repair and Replacement: Subtotal for Bridge or Boardwalk Replacement: E02 - Existing Park Redevelopment or Expansion Bert Winters Park Redevelopment Samuel Friedland District Park Expansion Westgate Park Restroom and Athletic Field Renovation Okeeheelee Park South Expansion South Bay RV Campground Electrical Upgrade Subtotal for Existing Park Redevelopment or Expansion:	4,000,000 3,220,000 0 20,820,000 60,000 100,000 3,000,000 3,000,000 250,000	4,000,000 3,220,000 3,200,000 210,000 18,530,000 225,000 0 100,000 325,000	\$239,307 \$195,261 \$194,966 \$156,318 \$1,445,416 \$225,000 \$0 \$75,227 \$300,227	\$34,0 \$28,2 \$28,3 \$11,0 \$190,6 \$225,0 \$75,2 \$300,2
Caloosa Park Athletic Field Renovation JPP Athletic Field Renovation Loggers Run Park Athletic Field Renovation Glades Pioneer Park Athletic Field Renovation Subtotal for Athletic Field Renovations: B06 - Bridge or Boardwalk Replacement BASCR Nature Trail Boardwalk Replacement Dubois Park Pedestrian Bridge Deck Replacement Beach Access Dune Crossover and Dock Repair and Replacement Subtotal for Bridge or Boardwalk Replacement: E02 - Existing Park Redevelopment or Expansion Bert Winters Park Redevelopment Samuel Friedland District Park Expansion Westgate Park Restroom and Athletic Field Renovation Okeeheelee Park South Expansion South Bay RV Campground Electrical Upgrade	3,220,000 3,200,000 0 20,820,000 225,000 60,000 100,000 385,000	3,220,000 3,200,000 210,000 18,530,000 225,000 0 100,000 325,000	\$195,261 \$194,966 \$156,318 \$1,445,416 \$225,000 \$0 \$75,227 \$300,227	\$28,2 \$28,3 \$11,0 \$190,6 \$225,0 \$75,2
JPP Athletic Field Renovation Loggers Run Park Athletic Field Renovation Glades Pioneer Park Athletic Field Renovation Subtotal for Athletic Field Renovations: B06 - Bridge or Boardwalk Replacement BASCR Nature Trail Boardwalk Replacement Dubois Park Pedestrian Bridge Deck Replacement Beach Access Dune Crossover and Dock Repair and Replacement Subtotal for Bridge or Boardwalk Replacement: E02 - Existing Park Redevelopment or Expansion Bert Winters Park Redevelopment Samuel Friedland District Park Expansion Westgate Park Restroom and Athletic Field Renovation Okeeheelee Park South Expansion South Bay RV Campground Electrical Upgrade	3,220,000 3,200,000 0 20,820,000 225,000 60,000 100,000 385,000	3,220,000 3,200,000 210,000 18,530,000 225,000 0 100,000 325,000	\$195,261 \$194,966 \$156,318 \$1,445,416 \$225,000 \$0 \$75,227 \$300,227	\$28,2 \$28,3 \$11,0 \$190,6 \$225,0 \$75,2
Loggers Run Park Athletic Field Renovation Glades Pioneer Park Athletic Field Renovation Subtotal for Athletic Field Renovations: B06 - Bridge or Boardwalk Replacement BASCR Nature Trail Boardwalk Replacement Dubois Park Pedestrian Bridge Deck Replacement Beach Access Dune Crossover and Dock Repair and Replacement Subtotal for Bridge or Boardwalk Replacement: E02 - Existing Park Redevelopment or Expansion Bert Winters Park Redevelopment Samuel Friedland District Park Expansion Westgate Park Restroom and Athletic Field Renovation Okeeheelee Park South Expansion South Bay RV Campground Electrical Upgrade	3,200,000 0 20,820,000 225,000 60,000 100,000 385,000	3,200,000 210,000 18,530,000 225,000 0 100,000 325,000	\$194,966 \$156,318 \$1,445,416 \$225,000 \$0 \$75,227 \$300,227	\$28,3 \$11,0 \$190,6 \$225,0 \$75,2
Glades Pioneer Park Athletic Field Renovation Subtotal for Athletic Field Renovations: B06 - Bridge or Boardwalk Replacement BASCR Nature Trail Boardwalk Replacement Dubois Park Pedestrian Bridge Deck Replacement Beach Access Dune Crossover and Dock Repair and Replacement Subtotal for Bridge or Boardwalk Replacement: E02 - Existing Park Redevelopment or Expansion Bert Winters Park Redevelopment Samuel Friedland District Park Expansion Westgate Park Restroom and Athletic Field Renovation Okeeheelee Park South Expansion South Bay RV Campground Electrical Upgrade	20,820,000 20,820,000 60,000 100,000 385,000 1,700,000 3,000,000	210,000 18,530,000 225,000 0 100,000 325,000	\$156,318 \$1,445,416 \$225,000 \$0 \$75,227 \$300,227	\$11,0 \$190,6 \$225,0 \$75,2
Subtotal for Athletic Field Renovations: B06 - Bridge or Boardwalk Replacement BASCR Nature Trail Boardwalk Replacement Dubois Park Pedestrian Bridge Deck Replacement Beach Access Dune Crossover and Dock Repair and Replacement Subtotal for Bridge or Boardwalk Replacement: E02 - Existing Park Redevelopment or Expansion Bert Winters Park Redevelopment Samuel Friedland District Park Expansion Westgate Park Restroom and Athletic Field Renovation Okeeheelee Park South Expansion South Bay RV Campground Electrical Upgrade	225,000 60,000 100,000 385,000	18,530,000 225,000 0 100,000 325,000	\$1,445,416 \$225,000 \$0 \$75,227 \$300,227	\$190,6 \$225,0 \$75,2
B06 - Bridge or Boardwalk Replacement BASCR Nature Trail Boardwalk Replacement Dubois Park Pedestrian Bridge Deck Replacement Beach Access Dune Crossover and Dock Repair and Replacement Subtotal for Bridge or Boardwalk Replacement : E02 - Existing Park Redevelopment or Expansion Bert Winters Park Redevelopment Samuel Friedland District Park Expansion Westgate Park Restroom and Athletic Field Renovation Okeeheelee Park South Expansion South Bay RV Campground Electrical Upgrade	225,000 60,000 100,000 385,000 1,700,000 3,000,000	225,000 0 100,000 325,000	\$225,000 \$0 \$75,227 \$300,227	\$225, 0 \$75,2
BASCR Nature Trail Boardwalk Replacement Dubois Park Pedestrian Bridge Deck Replacement Beach Access Dune Crossover and Dock Repair and Replacement Subtotal for Bridge or Boardwalk Replacement: E02 - Existing Park Redevelopment or Expansion Bert Winters Park Redevelopment Samuel Friedland District Park Expansion Westgate Park Restroom and Athletic Field Renovation Okeeheelee Park South Expansion South Bay RV Campground Electrical Upgrade	60,000 100,000 385,000 1,700,000 3,000,000	0 100,000 325,000 1,700,000	\$0 \$75,227 \$300,227	\$75,2
Beach Access Dune Crossover and Dock Replacement Subtotal for Bridge or Boardwalk Replacement: E02 - Existing Park Redevelopment or Expansion Bert Winters Park Redevelopment Samuel Friedland District Park Expansion Westgate Park Restroom and Athletic Field Renovation Okeeheelee Park South Expansion South Bay RV Campground Electrical Upgrade	60,000 100,000 385,000 1,700,000 3,000,000	0 100,000 325,000 1,700,000	\$0 \$75,227 \$300,227	\$75,2
Beach Access Dune Crossover and Dock Replacement Subtotal for Bridge or Boardwalk Replacement: E02 - Existing Park Redevelopment or Expansion Bert Winters Park Redevelopment Samuel Friedland District Park Expansion Westgate Park Restroom and Athletic Field Renovation Okeeheelee Park South Expansion South Bay RV Campground Electrical Upgrade	60,000 100,000 385,000 1,700,000 3,000,000	0 100,000 325,000 1,700,000	\$0 \$75,227 \$300,227	\$75,2
Beach Access Dune Crossover and Dock Repair and Replacement Subtotal for Bridge or Boardwalk Replacement: E02 - Existing Park Redevelopment or Expansion Bert Winters Park Redevelopment Samuel Friedland District Park Expansion Westgate Park Restroom and Athletic Field Renovation Okeeheelee Park South Expansion South Bay RV Campground Electrical Upgrade	1,700,000 3,000,000	100,000 325,000 1,700,000	\$75,227 \$300,227	\$75,2
Subtotal for Bridge or Boardwalk Replacement : E02 - Existing Park Redevelopment or Expansion Bert Winters Park Redevelopment Samuel Friedland District Park Expansion Westgate Park Restroom and Athletic Field Renovation Okeeheelee Park South Expansion South Bay RV Campground Electrical Upgrade	1,700,000 3,000,000	325,000 1,700,000	\$300,227	
E02 - Existing Park Redevelopment or Expansion Bert Winters Park Redevelopment Samuel Friedland District Park Expansion Westgate Park Restroom and Athletic Field Renovation Okeeheelee Park South Expansion South Bay RV Campground Electrical Upgrade	1,700,000 3,000,000	1,700,000		\$300,2
Bert Winters Park Redevelopment Samuel Friedland District Park Expansion Westgate Park Restroom and Athletic Field Renovation Okeeheelee Park South Expansion South Bay RV Campground Electrical Upgrade	3,000,000		¢100 042	
Samuel Friedland District Park Expansion Westgate Park Restroom and Athletic Field Renovation Okeeheelee Park South Expansion South Bay RV Campground Electrical Upgrade	3,000,000		¢100 042	
Westgate Park Restroom and Athletic Field Renovation Okeeheelee Park South Expansion South Bay RV Campground Electrical Upgrade		0.000.000	\$ 1U0,U43	\$107,9
Dkeeheelee Park South Expansion South Bay RV Campground Electrical Upgrade	250 000	3,000,000	\$188,504	\$21,4
South Bay RV Campground Electrical Upgrade	200,000	250,000	\$154,124	\$16,6
	1,000,000	1,000,000	\$13,053	\$1,2
Subtotal for Existing Park Redevelopment or Expansion :	200,000	200,000	\$242	\$2
	6,150,000	6,150,000	\$463,966	\$147,5
F02 Foreign Doublessmont				
F02 - Fencing Replacement				
Countywide Fencing Replacement	128,479	128,479	\$125,171	\$125,1
Subtotal for Fencing Replacement :	128,479	128,479	\$125,171	\$125,1
F04 - Fresh Water Boat Ramps				
JPP Boat Ramp Replacement	400,000	400,000	\$399,821	\$399,8
BASCR Boat Ramp Replacement	250,000	250,000	\$303	\$3
Subtotal for Fresh Water Boat Ramps :	650,000	650,000	\$400,124	\$400,1
G04 - Group Pavilion Replacement				
Jupiter Island Pavilion Replacement	150,000	86,044	\$86,044	\$86,0
ake Biwa Pavilion Replacement	300,000	300,000	\$7,769	\$2,6
Countywide Picnic Shelter Replacement	300,000	300,000	\$216,556	\$145,4
Sunset Cove Pavilion Replacement	150,000	150,000	\$182	\$1
Carlin Beach Pavilion Replacement	150,000	150,000	\$182	\$1
IPP Center Drive Pavilion Replacement	150,000	150,000	\$182	\$1



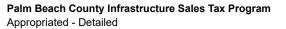


Description	Original Budget	Amended Budget	Committed Costs	Expended Costs
	Parks and Recreation			
G04 - Group Pavilion Replacement				
Duncan Padget Park Picnic Area Improvements	0	235,000	\$9,417	\$9,41
Subtotal for Group Pavilion Replacement :	1,200,000	1,371,044	\$310,914	\$234,6
N02 - New Park Development				
Community Park New Development	5,900,000	5,900,000	\$181,033	\$181,03
Canyon's District Park New Park Development	12,000,000	12,000,000	\$11,543,340	\$2,927,82
Subtotal for New Park Development :	17,900,000	17,900,000	\$11,724,373	\$3,108,85
P02 - Parking Lot Lighting Replacement				
Ocean Inlet Park Street and Parking Lot Light Replacement	84,000	84,000	\$65,479	\$8,9 [.]
Jupiter Farms Parking Lot Light Replacement	60,000	60,000	\$60,001	\$11,4
Jupiter Beach Park Parking Lot Light Replacement	250,000	250,000	\$303	\$3
Ocean Reef Park Parking Lot Light Replacement	250,000	250,000	\$12,418	\$3
Caloosa Park Light Replacement	200,000	200,000	\$242	\$2
Carlin Park Parking Lot Light Replacement	200,000	200,000	\$242	\$2
Buttonwood Parking Lot Light Replacement	87,000	87,000	\$105	\$1
Subtotal for Parking Lot Lighting Replacement :	1,131,000	1,131,000	\$219,891	\$32,6
P06 - Playground Replacement				
IPP Osborne Boundless Playground Surface Replacement	175,000	166,839	\$166,839	\$166,8
Playground Replacement Countywide FY17	398,750	520,262	\$520,263	\$520,2
Vest Boynton Park Playground Surface Replacement	85,000	77,052	\$77,052	\$77,0
ake Lytal Park Activity Building Playground Replacement	77,750	77,750	\$77,750	\$77,7
Playground Replacement Countywide FY18	812,000	2,401,750	\$47,163	\$47,1
Playground Replacement Countywide FY19	421,500	375,000	\$12,843	\$12,8
Vest Boynton Skate Park Repair and Renovation	150,000	150,000	\$150,000	\$150,0
BASCR Boundless Playground Surface Replacement	100,000	82,256	\$82,256	\$82,2
imestone Creek ADA Playground Surface Replacement	40,000	15,984	\$15,984	\$15,9
Subtotal for Playground Replacement :	2,260,000	3,866,893	\$1,150,149	\$1,150,1
P08 - Public Building Repair Replacement & Expansion				
Sunset Cove Amphitheater Sound System Replacement	150,000	150,000	\$3,331	\$3,3
BE Barn Painting and Rust Treatment	250,000	250,000	\$196,004	\$180,7
BE Sound System Replacement	120,000	113,455	\$113,456	\$113,4
Ocean Rescue Wooden Guard Tower Repair and Renovation	80,000	80,000	\$9,214	\$9,2
PP Triplex Building Replacement	780,000	780,000	\$96,035	\$10,7
Oubois Park Var Historic Building Repair and Renovation	500,000	500,000	\$217,375	\$43,6
ake Lytal Multipurpose Complex Building Replacement	780,000	780,000	\$944	\$9-
rolog Converge Printed on: 10/4/2021	Palm_Beach			Pa





Description	Original Budget	Amended Budget	Committed Costs	Expended Costs
	Parks and Recreation			
P08 - Public Building Repair Replacement & Expansion				
Lake Lytal Softball Complex Building Replacement	780,000	780,000	\$944	\$94
Okeeheelee Park Soccer Complex Building Replacement	780,000	780,000	\$944	\$94
Lake Ida Park Maintenance Building Replacement	500,000	500,000	\$605	\$60
Lake Lytal Park Maintenance Building Replacement	500,000	500,000	\$605	\$60
Ocean Inlet Park and Marina Renovation and Expansion	0	2,500,000	\$330,505	\$330,50
Sunset Cove Amphitheater Stage Renovations	0	0	\$0	\$
Subtotal for Public Building Repair Replacement & Expansion :	5,220,000	7,713,455	\$969,963	\$695,70
R02 - Restroom Replacement				
Kreusler Park Restroom Replacement-	200,000	88,485	\$88,486	\$88,48
Canal Point Restroom Replacement	270,000	270,000	\$327	\$32
John Stretch Pavilion Restroom Replacement	270,000	270,000	\$327	\$32
Juno Park Restroom Replacement	270,000	270,000	\$327	\$32
Triangle Park Restroom Replacement	270,000	270,000	\$327	\$32
Subtotal for Restroom Replacement :	1,280,000	1,168,485	\$89,793	\$89,79
Canal Point Community Center Septic System Replacement Loxahatchee Groves Septic System Replacement Lake Ida West Park Septic System Replacement Juno Park Septic System Replacement Jupiter Farms Park Septic System Replacement	50,000 50,000 150,000 50,000	35,647 50,000 150,000 50,000 36,555	\$35,648 \$49,703 \$62,940 \$50,001 \$36,556	\$35,6 \$26,68 \$36,18 \$41,16 \$36,5
Okeeheelee Caretaker Septic System Replacement	50,000	50,000	\$10,242	\$5,93
Triangle Park Septic System Replacement	50,000 100,000	20,023 100,000	\$20,024 \$41,502	\$20,0 3 \$23,7
Caloosa Park Septic System Replacement Gulfstream Park Septic System Replacement	100,000	100,000	\$41,502 \$65,392	\$23,7
Duncan Padget Maintenance Office Septic System Replacement	50,000	50,000	\$50,001	\$10
Morikami Park Septic System Replacement	150,000	150,000	\$44,082	\$18
Lake Lytal Park Septic System Replacement	50,000	50,000	\$44,002 \$61	\$6
Veterans Park Irrigation Well Replacement	50,000	24,262	\$24,262	\$24,20
Subtotal for Sanitary Sewer/Septic Systems :	950,000	866,487	\$490,412	\$250,60
S10 - Sport Court Replacement/ Resurfacing				
Haverhill Park Racquetball Court Replacement	270,000	270,000	\$1,252	\$1,2
Cabana Colony Basketball Court Resurfacing	12,000	12,000	\$12,000	\$12,0
Vest Jupiter Park Basketball Court Resurfacing	20,000	20,000	\$20,000	\$20,0
Caloosa Park Racquetball Court Replacement	810,000	810,000	\$1,249	\$1,24
ake Lytal Park Racquetball Court Replacement	270,000	270,000	\$327	\$32
Duncan Padget Park Racquetball Court Replacement	135,000	0	\$0	,
Subtotal for Sport Court Replacement/ Resurfacing :	1,517,000	1,382,000	\$34,828	\$34,82
Prolog Converge Printed on: 10/4/2021 Pa	alm_Beach			Pa





Description	Original Budget	Amended Budget	Committed Costs	Expended Costs
	Parks and Recreation			
S12 - Sports Lighting Replacement				
Sports Lighting Replacement Countywide FY17	4,200,000	4,200,000	\$3,940,647	\$3,839,94
Sports Lighting Replacement Countywide FY18	1,200,000	1,200,000	\$388,992	\$340,09
Sports Lighting Replacement Countywide FY19	200,000	200,000	\$9,196	\$9,19
Sports Lighting Replacement Countywide FY20	1,300,000	1,200,000	\$454,553	\$79,950
Sports Lighting Replacement Countywide FY21	4,050,000	4,050,000	\$1,903,274	\$13,292
Subtotal for Sports Lighting Replacement :	10,950,000	10,850,000	\$6,696,662	\$4,282,47
Z90 - Department Reserves				
Parks Department Reserves	0	92,535		
Subtotal for Department Reserves :	0	92,535		
Total for Parks and Recreation:	84,114,929	85,798,678	\$26,270,369	\$12,573,13
	Program			
Z90 - Department Reserves				
Program Reserves	0	0		
Subtotal for Department Reserves :	0	0		
Total for Program:	0	0		
	337,472,553	347,556,302	\$203,916,481	\$134,417,19