

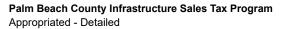
## Palm Beach County Infrastructure Sales Tax Program

Appropriated - Detailed

Data Date: 11/18/2021

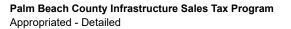
### IST FUNDING THROUGH CURRENT FISCAL YEAR ONLY

Description	Original Budget	Amended Budget	Committed Costs	Expended Costs
	Engineering			
302 - Belvedere Rd. Canal Piping				
Belvedere Rd. Canal Piping	200,000	200,000	\$0	\$
Subtotal for Belvedere Rd. Canal Piping :	200,000	200,000	\$0	\$
B04 - Bridge Modifications				
Smith Sundy Rd. over LWDD Lat. 33 Canal (PB934411)	600,000	600,000	\$349,393	\$274,54
Palm Beach Lakes Blvd over FEC R/R (937709)	6,000,000	6,000,000	\$377,166	\$296,37
Lake Osborne Dr. over Lake Bass Canal (PB934354)	600,000	600,000	\$355,213	\$214,51
Oonald Ross Rd. over Cypress Creek (N Br) (934128)	200,000	200,000	\$242	\$24
Donald Ross Rd. over Cypress Creek (S Br) (934129)	200,000	200,000	\$242	\$24
Barwick Rd. over LWDD Lat. 30 Canal (934455)	150,000	150,000	\$0	\$
Clint Moore Rd. over LWDD E-4 Canal (PB934426)	150,000	150,000	\$0	9
Subtotal for Bridge Modifications :	7,900,000	7,900,000	\$1,075,997	\$784,34
B08 - Bridge Replacements				
Prairie Rd. over LWDD Lat. 8 Canal (PB934334)	600,000	1,080,000	\$1,088,401	\$995,82
Kudza Rd. over LWDD Lat. 8 Canal (934312)	700,000	875,000	\$853,416	\$827,64
Prosperity Farms Rd. over SFWMD C-17 Canal (934116)	2,000,000	2,000,000	\$498,602	\$296,33
Belvedere Rd over E-3 canal (934205 & 934206)	1,800,000	1,800,000	\$365,028	\$243,65
Wabasso Dr. over LWDD Lat. 2 Canal (934237)	700,000	700,000	\$148,190	\$127,38
CR 880 (Old SR 80) Over C-51 Canal (930940)	2,700,000	2,700,000	\$0	\$
Florida Mango Rd. over LWDD Lat. 8 Canal (PB934338)	700,000	700,000	\$0	\$
Congress Ave. over PBC Lat. 2 Canal (934251)	800,000	800,000	\$192,710	\$121,48
Sam Senter Rd. over Ocean Canal (SFWMD Lat. 13 Canal) (934513)	600,000	600,000	\$53,636	\$19,02
Congress Ave. over LWDD Lat. 24 Canal (PB934479)	600,000	600,000	\$135,493	\$77,95
6th Ave. So. over Lake Osborne (LWDD E-4 Canal)(S Br/ East bound) (934307)	6,000,000	6,000,000	\$0	\$
Florida Mango Rd. over LWDD Lat. 9 Canal (PB934337)	700,000	700,000	\$0	\$
Corkscrew Blvd. over SFWMD Miami Canal (934502)	250,000	250,000	\$373	\$37
Jupiter Beach Rd. over Branch of ICWW (934125)	150,000	150,000	\$15,293	\$22
Summit Blvd. over C-51 Canal (934201)	2,000,000 <b>20,300,000</b>	2,000,000 <b>20,955,000</b>	\$0 <b>\$3,351,142</b>	\$2,709,89
Subtotal for Bridge Replacements :	20,000,000	20,555,000	ψ0,001,142	ψ <u>ε,</u> 100,ι
C02 - CR 880 Canal Bank Stabilization				
CR 880 Canal Bank Stabilization	3,000,000	3,000,000	\$2,613,034	\$2,387,30
Subtotal for CR 880 Canal Bank Stabilization :	3,000,000	3,000,000	\$2,613,034	\$2,387,30



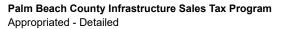


Description	Original Budget	Amended Budget	Committed Costs	Expended Costs
	Engineering			
D02 - Drainage (Pipe Replacements)				
Sections of Kirk Road	500,000	413,014	\$413,014	\$413,0
Various other locations Countywide	1,200,000	1,200,000	\$619,514	\$619,5
Sections of Randolph Siding Rd.	600,000	600,000	\$100,965	\$100,9
Sections of Indiantown Road Pipe	200,000	149,566	\$149,567	\$149,5
Subtotal for Drainage (Pipe Replacements) :	2,500,000	2,362,580	\$1,283,061	\$1,283,C
004 - Drainage Improvements				
A1A from US1 to Donald Ross	500,000	500,000	\$113,212	\$94,7
Congress Ave. north of Linton Blvd.	500,000	500,000	\$32,874	\$32,8
Australian Ave. from Banyan St. to 45th St.	2,000,000	2,000,000	\$12,627	\$12,6
Congress Ave. @ Palm Beach Lakes	100,000	500,000	\$0	Ψ12,¢
Haverhill Rd from Lake Worth Road to 10th Ave.	100,000	100,000	\$149	\$
Seminole Colony east (Okeechobee/Military)	300,000	300,000	\$0	
Seminole Colony west (Okeechobee/Military)	200,000	200,000	\$0	
Subtotal for Drainage Improvements :	3,700,000	4,100,000	\$158,862	\$140,
P04 - Pathways				
Hood Road from Briarlake Dr. to W. of Turnpike	200,000	500,000	\$471,166	\$252,7
Belvedere Road canal piping and sidewalk addition (62nd Dr. N. to Haverhill park)	500,000	500,000	\$747	\$7
Center St. from Old Dixie Highway to Alt. A1A	400,000	400,000	\$0	
Subtotal for Pathways :	1,100,000	1,400,000	\$471,912	\$ <b>25</b> 3,
R04 - Resurfacing				
Noolbright Road from Military Trail to Lawrence Road	1,000,000	792,152	\$792,153	\$792,
Military Trail from PGA Blvd. to Donald Ross Rd.	1,800,000	1,576,226	\$1,576,226	\$1,576,2
Gun Club Rd. from Jog Rd. to Congress Ave.	1,400,000	841,011	\$841,011	\$841,
Haverhill Rd.from Okeechobee Blvd. to Roebuck Rd.	1,200,000	707,123	\$707,123	\$707,
Lantana Rd. from west of SR7 to Turnpike	900,000	850,873	\$850,873	\$850,
CR A1A from Donald Ross Rd. to Marcinski	300,000	237,996	\$237,997	\$237,
CR 880	1,800,000	1,800,000	\$1,181,411	\$1,167,8
Brown's Farms Road	1,200,000	1,200,000	\$997,058	\$957,
Military Tr. from Hypoluxo Rd. to Lake Worth Rd.	2,200,000	1,782,687	\$1,782,688	\$1,782,
Lawerence Rd. from Boynton Beach Blvd. to Lantana Rd.	1,600,000	1,691,783	\$1,691,784	\$1,691,
Northlake Blvd. from Military Trail to Beeline Hwy.	1,500,000	1,296,344	\$1,296,344	\$1,296,
Okeechobee Blvd. from Sem. Pratt Whitney Rd to Royal Palm Beach Blvd.	1,500,000	1,174,063	\$1,174,063	\$1,174,
Military Trail from County Line to Palmetto Park Rd	900,000	572,987	\$572,987	\$572,
Summit Blvd from Military Tr to Congress Ave.	700,000	574,408	\$574,408	\$574,
Congress Ave. from Miner Rd. to south of Hypoluxo Rd.	600,000	455,403	\$455,402	\$455,





Original Budget	Amended Budget	Committed Costs	Expended Costs
ngineering			
600,000	688,717	\$688,717	\$688,582
500,000	498,454	\$498,453	\$498,453
400,000	238,477	\$238,478	\$238,478
300,000	212,005	\$212,006	\$212,006
200,000	181,890	\$181,890	\$181,890
200,000	187,044	\$187,044	\$187,044
200,000	133,066	\$133,066	\$133,066
200,000	192,013	\$192,013	\$192,013
200,000	143,770	\$143,771	\$143,771
1,800,000	2,191,121	\$2,191,122	\$2,191,122
900,000	822,297	\$822,296	\$822,296
500,000	500,000	\$2,735	\$2,735
500,000	536,328	\$536,328	\$536,328
400,000	415,825	\$432,763	\$415,825
300,000	287,784	\$287,783	\$287,783
200,000	199,335	\$199,335	\$199,335
200,000	270,040	\$270,040	\$270,040
200,000	195,062	\$195,061	\$195,061
1,000,000	724,668	\$724,668	\$724,668
700,000	700,000	\$470,078	\$14,578
700,000	629,632	\$629,632	\$629,632
400,000	378,459	\$378,460	\$378,460
300,000	299,984	\$299,985	\$299,985
300,000	300,000	\$485	\$485
200,000	199,084	\$199,083	\$199,083
2,400,000	2,400,000	\$2,303,253	\$4,028
1,400,000	1,400,000	\$1,400,396	\$1,378,111
1,000,000	1,000,000	\$999,993	\$1,493
900,000	900,000	\$900,255	\$865,695
800,000	800,000	\$624,083	\$525,283
			\$604,373
			\$896
			\$297,144
			\$209,924
			\$298,948
			\$448
			\$127,339
			\$242
			\$242
			\$0
	·		\$0
		Ψ	φυ
		¢٥	\$0
600,000	600,000	\$0 \$0	\$0 \$0
000,000	000,000	Φ0	\$0
500,000	500,000	\$0	\$0
	600,000 500,000 400,000 200,000 200,000 200,000 200,000 300,000 500,000 400,000 200,000 200,000 200,000 200,000 200,000 200,000 200,000 200,000 200,000 200,000 200,000 200,000 200,000 1,000,000 200,000 200,000 200,000 200,000 200,000 200,000 200,000 200,000 200,000 200,000 200,000 200,000 200,000 200,000 200,000	600,000 688,717 500,000 498,454 400,000 238,477 300,000 181,890 200,000 187,044 200,000 133,066 200,000 192,013 200,000 143,770 1,800,000 2,191,121 900,000 500,000 500,000 536,328 400,000 199,335 200,000 199,335 200,000 199,335 200,000 199,335 200,000 270,040 200,000 195,062 1,000,000 724,668 700,000 700,000 700,000 629,632 400,000 378,459 300,000 378,459 300,000 299,984 300,000 199,084 2,400,000 1,400,000 1,000,000 1,000,000 1,000,000 1,000,000 1,000,000 1,000,000 300,000	600,000 688,717 \$688,717 \$00,000 498,454 \$498,453 400,000 238,477 \$238,478 300,000 187,044 \$187,044 200,000 192,013 \$192,013 200,000 143,770 \$143,771 1,800,000 2,191,121 \$2,191,122 900,000 500,000 \$22,297 \$822,296 500,000 500,000 \$2,735 500,000 199,335 \$199,335 200,000 199,335 \$199,335 200,000 199,335 \$199,335 200,000 199,335 \$199,335 200,000 195,062 \$195,061 1,000,000 724,668 \$724,668 700,000 700,000 \$378,459 \$378,460 300,000 \$29,984 \$299,985 300,000 \$2,400,000 \$1,400,000 \$4,000 \$1,400,000 \$1,400,000 \$1,400,000 \$1,400,000 \$2,303,253 \$00,000 \$2,000 \$1,000,000 \$1,000,000 \$2,000





R94 - Resurfacing   St. W. 6th St. from S. W. 6th St. from St. W. 6th St. from St. M. 6th St. for	xpended Costs	Committed Costs	Amended Budget	Original Budget	Description
1. W. Bill. St. Bill. Horn S.W. 65th Ave. to Boca Rior Rd.  1. Samply Run Rd. from 120th Pices No. Judgiel Farms Rd.  1. 300,000  1. 300,0				Engineering	
Samply Run Ruf from 120th Place N. Ib. Julpiler Farms Rd. 300,000 300,000 30 Propositily Farms Rd. from Hoof Rd. to Donal Ross Rd. 300,000 200,000 30 Propositily Farms Rd. from Hoof Rd. to Donal Ross Rd. 200,000 200,000 30 Proposition Rd. from Hoof Rd. to N. of Gld Coleschool Rd. 200,000 200,000 30 Proposition Rd. from Hoof Rd. to N. of Gld Coleschool Rd. 200,000 200,000 327,000 30 Proposition Rd. 200,000 45,878,111 \$22,853,489 Proposition Rd. 200,000 45,878,113 Proposition Rd. 200,00					R04 - Resurfacing
Prospetty Farms Rtd. from Hood Rtd. to Donald Rose Rdd.	9	\$0	400,000	400,000	S.W. 8th St. from S.W. 65th Ave. to Boca Rio Rd.
Pipes clambud, from Jog Rd. In Millary Trail   200,000   200,000   50   File Margo Rd. In Millary Clambud (Millary Clambud)   200,000   3207,	Ş	\$0	300,000	300,000	Sandy Run Rd. from 120th Place N. to Jupiter Farms Rd.
File Materings Plate from Environder Plate 1 to N. of Old Checontober Plat.   200,000   300,000   50   300,000   5297,002   5297,0	Ş	\$0	300,000	300,000	Prosperity Farms Rd. from Hood Rd. to Donald Ross Rd.
Alexander Run from Randolph Siding Rd. to Indiantown Rd.   0   300,000   \$227,002	Ş	\$0	200,000	200,000	Pipers Glen Blvd. from Jog Rd. to Military Trail
Subtotal for Resurfacing :   48,900,000	5	\$0	200,000	200,000	Fla Mango Rd. from Belvedere Rd. to N. of Old Okeechobee Rd.
Solid	\$297,06	\$297,062	300,000	0	Alexander Run from Randolph Siding Rd. to Indiantown Rd.
Boynton Beach Blvd. & Seacrest Blvd.   400,000	\$28,931,80	\$32,963,489	45,878,111	48,900,000	Subtotal for Resurfacing :
Since   Lighting   ED   Replacements Countywide FY18   Since   Lighting   ED   Replacements Countywide FY18   Since   Lighting   ED   Replacements Countywide FY20   Since   Lighting   ED   Replacements Countywide FY21   Since   Lighting   ED   Replacements Countywide FY20   Since   L					S08 - Signals and Signal Systems
Street Lighting LED Replacements Countywide FY18   1,950,000   18,572   318,574   1,950,000   18,572   318,574   1,950,000	\$14,46	\$71.714	400.000	400.000	Boynton Beach Blvd. & Seacrest Blvd.
Video Delection (80 +/- intersection)	\$18,5				•
Le Chalet Bilvd. & Military Trail Le Chalet Bilvd. & Military Trail Adulantic Avenue & Hamilet Drive 400,000 400,000 \$597  Atlantic Avenue & Hamilet Drive 400,000 400,000 \$597  Atlantic Avenue & Hamilet Drive 400,000 400,000 \$597  Application & Military Trail 400,000 400,000 \$2439  Did Boynton & Military Trail 400,000 400,000 \$444  Summit Bilvd. & Haverhill Road 400,000 400,000 \$0 Summit Bilvd. & Haverhill Road 400,000 400	\$199,0				
Attantic Avenue & Hamlet Drive	\$2,6				
ASTESTITUTE   CONTINUENCE   ASTESTITUTE   ASSESTITUTE	\$5				
Hypoluxo Road & Military Trail	\$5				
Summit Blvd. & Haverhill Road   400,000   400,000   \$484   \$180	\$29,5				
Summit Blvd. & Haverhill Road   400,000   400,000   \$0   \$0   \$0   \$0   \$0   \$0   \$	\$4				
Santana Road & Congress Avenue   400,000   400,000   \$0	ψ.				
Seynton Beach Blvd. & Military Trail   400,000   400,000   \$0   \$0   \$0   \$0   \$0   \$0   \$					
Section   Sect					-
School Zone System Upgrade         0         497,779         \$497,780           Subtotal for Signals and Signal Systems :         4,500,000         4,616,351         \$949,750           Silvest Lighting           Silvest Lighting LED Replacements Countywide FY18         1,950,000         \$1,089,284           Street Lighting LED Replacements Countywide FY19         820,000         820,000         \$4,627           Belvedere Homes         180,000         180,000         \$914           San Castle         180,000         180,000         \$291           Street Lighting LED Replacements Countywide FY20         12,000         12,000         \$4,35           Street Lighting LED Replacements Countywide FY21         2,180,000         \$6,626           SR-7 High Mast Towers Rehab (Hypoluxo to N. of Lake Worth Rd.)         500,000         500,000         \$747           Southern Bivd. Pines / Wallis Rd. west         180,000         180,000         \$269           Limestone Creek         180,000         840,000         \$0           SR-7 (Whitehorse Dr. to Hypoluxo Rd.)         \$0         106,000         \$23,353           Subtotal for Street Lighting :         7,022,000         7,128,000         \$1,126,547					
Subtotal for Signals and Signal Systems :   4,500,000   4,616,351   \$949,750	\$497,7				
Street Lighting LED Replacements Countywide FY18   1,950,000   1,950,000   \$1,089,284	\$763,72				
Street Lighting LED Replacements Countywide FY18   1,950,000   1,950,000   \$1,089,284					
Street Lighting LED Replacements Countywide FY19   820,000   820,000   \$4,627					
Belvedere Homes 180,000 180,000 \$914 San Castle 180,000 180,000 \$291 Street Lighting LED Replacements Countywide FY20 12,000 12,000 \$435 Street Lighting LED Replacements Countywide FY21 2,180,000 2,180,000 \$6,626 SR-7 High Mast Towers Rehab (Hypoluxo to N. of Lake Worth Rd.) 500,000 500,000 \$747 Southern Blvd. Pines / Wallis Rd. west 180,000 180,000 \$269 Limestone Creek 180,000 180,000 \$0 Street Lighting LED Replacements Countywide FY22 840,000 840,000 \$0 SR-7 (Whitehorse Dr. to Hypoluxo Rd.) 0 106,000 \$23,353 Subtotal for Street Lighting : 7,022,000 7,128,000 \$1,126,547	\$572,5	\$1,089,284	1,950,000	1,950,000	
San Castle 180,000 180,000 \$291 Street Lighting LED Replacements Countywide FY20 12,000 12,000 \$435 Street Lighting LED Replacements Countywide FY21 2,180,000 2,180,000 \$6,626 SR-7 High Mast Towers Rehab (Hypoluxo to N. of Lake Worth Rd.) 500,000 500,000 \$747 Southern Blvd. Pines / Wallis Rd. west 180,000 180,000 \$269 Limestone Creek 180,000 180,000 \$0 Street Lighting LED Replacements Countywide FY22 840,000 840,000 \$0 SR-7 (Whitehorse Dr. to Hypoluxo Rd.) 0 106,000 \$23,353 Subtotal for Street Lighting: 7,022,000 7,128,000 \$1,126,547	\$4,6	\$4,627		820,000	Street Lighting LED Replacements Countywide FY19
12,000   12,000   12,000   12,000   \$435	\$9	\$914	180,000	180,000	Belvedere Homes
Street Lighting LED Replacements Countywide FY21       2,180,000       2,180,000       \$6,626         SR-7 High Mast Towers Rehab (Hypoluxo to N. of Lake Worth Rd.)       500,000       500,000       \$747         Southern Blvd. Pines / Wallis Rd. west       180,000       180,000       \$269         Limestone Creek       180,000       180,000       \$0         Street Lighting LED Replacements Countywide FY22       840,000       840,000       \$0         SR-7 (Whitehorse Dr. to Hypoluxo Rd.)       0       106,000       \$23,353         Subtotal for Street Lighting :       7,022,000       7,128,000       \$1,126,547	\$2				
SR-7 High Mast Towers Rehab (Hypoluxo to N. of Lake Worth Rd.)  Southern Blvd. Pines / Wallis Rd. west  180,000  180,000  \$269  Limestone Creek  180,000  180,000  \$0  Street Lighting LED Replacements Countywide FY22  840,000  840,000  \$0  SR-7 (Whitehorse Dr. to Hypoluxo Rd.)  64 Subtotal for Street Lighting:  7,022,000  7,128,000  \$1,126,547	\$4:				
Southern Blvd. Pines / Wallis Rd. west 180,000 180,000 \$269  Limestone Creek 180,000 180,000 \$0  Street Lighting LED Replacements Countywide FY22 840,000 840,000 \$0  SR-7 (Whitehorse Dr. to Hypoluxo Rd.) 0 106,000 \$23,353  Subtotal for Street Lighting: 7,022,000 7,128,000 \$1,126,547	\$6,63				
imestone Creek 180,000 180,000 \$0 Street Lighting LED Replacements Countywide FY22 840,000 840,000 \$0 SR-7 (Whitehorse Dr. to Hypoluxo Rd.) 0 106,000 \$23,353 Subtotal for Street Lighting: 7,022,000 7,128,000 \$1,126,547	\$7				, ,,
Street Lighting LED Replacements Countywide FY22         840,000         840,000         \$0           SR-7 (Whitehorse Dr. to Hypoluxo Rd.)         0         106,000         \$23,353           Subtotal for Street Lighting :         7,022,000         7,128,000         \$1,126,547	\$2				
SR-7 (Whitehorse Dr. to Hypoluxo Rd.) 0 106,000 \$23,353 Subtotal for Street Lighting: 7,022,000 7,128,000 \$1,126,547  S16 - Striping	;				
Subtotal for Street Lighting : 7,022,000 7,128,000 \$1,126,547  S16 - Striping					
S16 - Striping	\$21,80				
	\$608,28	\$1,126,547 	7,128,000	7,022,000	Subtotal for Street Lighting :
Sections of Jog Road 600,000 600,000 \$367,571					
	\$367,57	\$367,571	600,000	600,000	Sections of Jog Road




Description	Original Budget	Amended Budget	Committed Costs	Expended Costs
	Engineering			
S16 - Striping				
Sections of Military Trail	500,000	500,000	\$136,986	\$136,986
Sections of Congress Avenue	300,000	300,000	\$174,755	\$86,030
Sections of Gateway Blvd.	100,000	100,000	\$76,915	\$76,915
Sections of Seacrest Blvd.	100,000	100,000	\$31,670	\$31,670
Sections of Old Dixie Hwy.	150,000	150,000	\$28,493	\$28,493
Sections of Clint Moore Road	100,000	100,000	\$47,011	\$47,01
Sections of Hagen Ranch Road	100,000	100,000	\$49,671	\$49,67
Sections of Palm Beach Lakes Blvd.	50,000	50,000	\$29,252	\$29,252
Sections of Lyons Road	400,000	400,000	\$191,327	\$133,670
Sections of Haverhill Road	200,000	200,000	\$53,208	\$53,208
Sections of Belvedere Road	150,000	150,000	\$23,128	\$23,128
Sections of Yamato Road	125,000	125,000	\$90,182	\$73,582
Sections of Indiantown Road Striping	175,000	175,000	\$122,354	\$5,684
Sections of Palmetto Park Road	175,000	175,000	\$52,833	\$52,833
Sections of Hypoluxo Road	175,000	175,000	\$76,447	\$66,993
Sections of Australian Avenue	200,000	200,000	\$13,540	\$13,540
Sections of Lantana Road	175,000	175,000	\$1,023	\$348
Sections of Okeechobee Blvd.	50,000	50,000	\$44,721	\$44,72
Sections of 10th Avenue North	50,000	50,000	\$22,440	\$22,440
Sections of 45th Street	50,000	50,000	\$37,964	\$37,964
Sections of Lake Ida Road	100,000	100,000	\$81	\$8
Sections of Lawrence Road	50,000	50,000	\$10,323	\$10,323
Sections of Donald Ross Road	50,000	50,000	\$16,579	\$16,579
Sections of Summit Blvd.	50,000	125,000	\$33,150	\$33,150
Sections of Linton Blvd.	75,000	75,000	\$0	\$0
Sections of Woolbright Road	50,000	50,000	\$0	\$0
Subtotal for Striping :	4,300,000	4,375,000	\$1,731,624	\$1,441,84
Z90 - Department Reserves				
Engineering Department Reserves	0	1,506,958		
Subtotal for Department Reserves :	0	1,506,958		

Total for Engineering:	103,422,000	103,422,000	\$45,725,418	\$39,304,216
F	acilities Development & Operations			
G02 - General Government Facilities				
Four Points	450,000	450,000	\$186,914	\$69,571
Countywide ADA Renovations	850,000	850,000	\$250,001	\$137,078
Countywide Radio Replacement	870,000	869,557	\$869,559	\$869,558
Animal Care & Control	21,000,000	21,000,000	\$1,096,504	\$698,655
South County Admin Complex Redevelopment	6,000,000	6,000,000	\$231,917	\$81,486
Government Center Renewal/Replacement	19,000,000	19,000,000	\$915	\$915




Description	Original Budget	Amended Budget	Committed Costs	Expended Costs
Facilities De	velopment & Operation	s		
Subtotal for General Government Facilities :	48,170,000	48,169,557	\$2,635,811	\$1,857,26
102 - Housing				
lousing Units for Homeless, Extremely Low Income, & Low Income	15,300,000	15,300,000	\$4,874,980	\$804,98
Central County Housing Resource Center	5,700,000	5,700,000	\$163,165	\$148,99
Subtotal for Housing :	21,000,000	21,000,000	\$5,038,145	\$953,97
102 - Judicial				
Courthouse Electronics System R&R/Command Center	12,999,700	12,999,700	\$13,027,282	\$12,445,93
udicial Partners Records Warehouse	19,435,800	19,435,800	\$0	\$ .2, 1.0,00
Subtotal for Judicial :	32,435,500	32,435,500	\$13,027,282	\$12,445,93
804 - Sheriff				
Radios Replacement	7,432,384	7,432,328	\$7,432,329	\$7,432,32
/ehicle Replacement	10,951,540	10,951,540	\$10,933,034	\$10,933,03
Subtotal for Sheriff :	18,383,924	18,383,868	\$18,365,363	\$18,365,36
306 - Sheriff - FDO				
vidence Building	21,336,540	21,336,540	\$20,950,265	\$20,262,58
leadquarters R&R	32,702,000	41,102,000	\$38,323,342	\$10,780,34
Main Detention Center Electronics	10,300,000	10,300,000	\$9,816,497	\$9,452,92
ake Worth West Substation	1,213,460	1,213,460	\$7,095	\$7,09
lorth County Substation	280,000	280,000		
Detention Center Facilities R/R (Phases 3-5)	33,000,000	33,000,000	\$24,567,740	\$16,579,09
Subtotal for Sheriff - FDO :	98,832,000	107,232,000	\$93,664,938	\$57,082,03
790 - Department Reserves				
DO Department Reserves	0	499		
Subtotal for Department Reserves :	0	499		
otal for Facilities Development & Operations:	218,821,424	227,221,424	\$132,334,436	\$90,704,57
Park	s and Recreation			
I dire				
A02 - Aquatic Facility Repair and Replacement				
A02 - Aquatic Facility Repair and Replacement ake Lytal Pool Facility Replacement	6,000,000	6,000,000	\$393,083	\$91,51






Description	Original Budget	Amended Budget	Committed Costs	Expended Costs
	Parks and Recreation			
A02 - Aquatic Facility Repair and Replacement				
Therapeutic Recreation Pool Resurfacing	64,500	64,500	\$64,500	\$64,50
Aqua Crest Pool Facility Replacement	6,000,000	6,000,000	\$137,150	\$119,88
Subtotal for Aquatic Facility Repair and Replacement :	12,914,500	12,914,500	\$1,189,680	\$870,84
A04 - Asphalt Paving & Striping				
JPP Pathway Repairs	50,000	50,000	\$50,000	\$50,00
Okeeheelee North Pathway Repairs	44,000	44,000	\$44,000	\$44,00
BASCR Pathway Repairs	40,000	40,000	\$40,000	\$40,00
Okeeheelee Nature Center Pathway Repairs	35,000	35,000	\$35,000	\$35,00
BASCR Dog Park Pathway Repairs	25,000	25,000	\$25,000	\$25,0
Dyer Park Pathway Repairs	25,000	25,000	\$25,000	\$25,0
Lake Ida Dog Park Pathway Repairs	25,000	25,000	\$25,000	\$25,00
Glades Pioneer Pathway Repairs	20,000	20,000	\$20,000	\$20,0
Caloosa Park Pathway Repairs	16,000	16,000	\$16,000	\$16,0
Cabana Colony Pathway Repairs	8,000	8,000	\$8,000	\$8,0
Okeeheelee North Roadway Repairs	15,000	14,999	\$15,000	\$15,0
West Boynton Park Parking Lot Repairs	10,000	10,000	\$10,000	\$10,0
South Inlet Parking Lot Repairs	8,100	8,100	\$8,100	\$8,1
Ocean Inlet Pathway Repairs	7,000	7,000	\$7,000	\$7,0
Seminole Palms Parking Lot Repairs	6,000	5,851	\$5,851	\$5,8
South Bay Pathway Repairs	5,850	5,850	\$5,850	\$5,8
Veterans Parking Lot Repairs	5,000	5,000	\$5,001	\$5,0
Seminole Palms Pathway Repairs	4,000	4,000	\$4,000	\$4,0
John Stretch Roadway Reapirs	180,000	180,000	\$180,000	\$180,0
Santaluces Pathway Repairs	65,000	65,000	\$65,000	\$65,0
Veterans Park Pathway Repairs	45,000	45,000	\$45,000	\$45,0
West Boynton Park Pathway (Asphalt)	20,000	20,000	\$20,000	\$20,0
Okeeheelee North Parking Lot Repairs	65,000	65,000		
Countywide Park Roadway and Parking Lot Striping	50,000	50,000	\$0	:
Lake Ida 4th Roadway Repairs	33,000	33,000	\$0	;
Burt Reynolds Parking Lot Repairs	22,650	22,650	\$0	:
Caloosa Park Roadway Repairs	20,000	20,000	\$0	;
Ocean Inlet Roadway Reapirs	10,000	10,000	\$0	;
Triangle Park Parking Lot Repairs	6,400	6,400	\$0	;
Glades Pioneer Park Ashalt Repair & Expansion	0	100,000	\$64,087	\$35,80
Subtotal for Asphalt Paving & Striping :	866,000	965,850	\$658,801	\$658,80
A06 - Athletic Field Renovations				
West Boynton Park Athletic Field Renovation	2,000,000	988,342	\$190,865	\$67,9
Buttonwood Park Athletic Field Renovation	2,400,000	911,658	\$233,041	\$85,2
Dyer Park Athletic Field Renovation	6,000,000	6,000,000	\$244,624	\$85,80
Caloosa Park Athletic Field Renovation	4,000,000	4,000,000	\$239,517	\$81,6
Prolog Converge Printed on: 12/3/2021 F	Palm_Beach			Pa





Description	Original Budget	Amended Budget	Committed Costs	Expended Costs
	Parks and Recreation			
A06 - Athletic Field Renovations				
JPP Athletic Field Renovation	3,220,000	3,220,000	\$195,526	\$62,38
Loggers Run Park Athletic Field Renovation	3,200,000	3,200,000	\$194,968	\$61,75
Glades Pioneer Park Athletic Field Renovation	0	210,000	\$163,947	\$36,43
Subtotal for Athletic Field Renovations :	20,820,000	18,530,000	\$1,462,487	\$481,1
B06 - Bridge or Boardwalk Replacement				
BASCR Nature Trail Boardwalk Replacement	225,000	225,000	\$225,000	\$225,0
Dubois Park Pedestrian Bridge Deck Replacement	60,000	0	\$0	
Beach Access Dune Crossover and Dock Repair and Replacement	131,226	131,226	\$75,234	\$75,23
Subtotal for Bridge or Boardwalk Replacement :	416,226	356,226	\$300,234	\$300,2
E02 - Existing Park Redevelopment or Expansion				
Bert Winters Park Redevelopment	1,700,000	1,700,000	\$108,467	\$108,4
Samuel Friedland District Park Expansion	3,000,000	3,000,000	\$189,243	\$45,6
Nestgate Park Restroom and Athletic Field Renovation	250,000	250,000	\$154,851	\$42,4
Okeeheelee Park South Expansion	2,000,000	2,000,000	\$13,336	\$1,4
South Bay RV Campground Electrical Upgrade	200,000	200,000	\$299	\$2
Acreage Community Park Recreation Center	3,000,000	3,000,000	\$0	
Subtotal for Existing Park Redevelopment or Expansion :	10,150,000	10,150,000	\$466,196	\$198,3
F02 - Fencing Replacement				
Countywide Fencing Replacement	210,000	210,000	\$210,001	\$125,1
Subtotal for Fencing Replacement :	210,000	210,000	\$210,001	\$125,1
F04 - Fresh Water Boat Ramps				
JPP Boat Ramp Replacement	400,000	400,000	\$399,821	\$399,8
BASCR Boat Ramp Replacement	250,000	250,000	\$373	\$399,0
Dkeeheelee Park Ski Lake Boat Ramp Replacement	400,000	400,000	φυιυ	ΨΟ
Subtotal for Fresh Water Boat Ramps :	1,050,000	1,050,000	\$400,194	\$400,1
G04 - Group Pavilion Replacement				
Jupiter Island Pavilion Replacement	150,000	86,044	\$86,044	\$86,0
ake Biwa Pavilion Replacement.	300,000	300,000	\$8,009	\$8,0
Countywide Picnic Shelter Replacement	300,000	300,000	\$216,641	\$216,6
Sunset Cove Pavilion Replacement	150,000	150,000	\$210,041	\$210,0
Carlin Beach Pavilion Replacement	150,000	150,000	\$224 \$224	\$2:
	130.000	100,000	Ψ224	Ψ2





Description	Original Budget	Amended Budget	Committed Costs	Expended Costs
P	arks and Recreation			
G04 - Group Pavilion Replacement				
JPP Center Drive Pavilion Replacement	150,000	150,000	\$224	\$22
Duncan Padget Park Picnic Area Improvements	0	235,000	\$9,621	\$9,6
Subtotal for Group Pavilion Replacement :	1,200,000	1,371,044	\$311,366	\$311,3
N02 - New Park Development				
Community Park New Development	5,900,000	5,900,000	\$185,495	\$185,49
Canyon's District Park New Park Development	12,000,000	12,000,000	\$12,456,952	\$6,069,9
Subtotal for New Park Development :	17,900,000	17,900,000	\$12,642,447	\$6,255,4
P02 - Parking Lot Lighting Replacement				
Ocean Inlet Park Street and Parking Lot Light Replacement	84,000	84,000	\$70,981	\$8,9
Jupiter Farms Parking Lot Light Replacement	60,000	60,000	\$60,001	\$0,9 \$11,4
Jupiter Beach Park Parking Lot Light Replacement	250,000	250,000	\$373	\$3
Ocean Reef Park Parking Lot Light Replacement	250,000	250,000	\$13,559	\$3
Caloosa Park Light Replacement	200,000	200,000	\$17,766	\$2
Carlin Park Parking Lot Light Replacement	200,000	200,000	\$11,726	\$2
Buttonwood Parking Lot Light Replacement	87,000	87,000	\$10,815	\$1
Okeeheelee Park Street and Parking Lot Light Replacement	350,000	350,000	\$0	
West Boynton Parking Lot Light Replacement	285,000	285,000	\$109,802	\$11,0
Morikami Park Light Replacement	144,000	144,000	\$0	
Pioneer Park Light Replacement	60,000	60,000	\$0	
Subtotal for Parking Lot Lighting Replacement :	1,970,000	1,970,000	\$295,023	\$32,8
P06 - Playground Replacement				
JPP Osborne Boundless Playground Surface Replacement	175,000	166,839	\$166,839	\$166,8
Playground Replacement Countywide FY17	398,750	520,262	\$520,263	\$520,2
West Boynton Park Playground Surface Replacement	85,000	77,052	\$77,052	\$77,0
Lake Lytal Park Activity Building Playground Replacement	77,750	77,750	\$77,750	\$77,7
Playground Replacement Countywide FY18	812,000	2,401,750	\$47,851	\$47,8
Playground Replacement Countywide FY19	421,500	375,000	\$12,843	\$12,8
West Boynton Skate Park Repair and Renovation	150,000	150,000	\$150,000	\$150,0
BASCR Boundless Playground Surface Replacement	100,000	82,256	\$82,256	\$82,2
Limestone Creek ADA Playground Surface Replacement	40,000	15,984	\$15,984	\$15,9
Subtotal for Playground Replacement :	2,260,000	3,866,893	\$1,150,837	\$1,150,8
P08 - Public Building Repair Replacement & Expansion				
Sunset Cove Amphitheater Sound System Replacement	150,000	150,000	\$3,331	\$3,3
JBE Barn Painting and Rust Treatment	250,000	250,000	\$205,228	\$189,9



Description	Original Budget	Amended Budget	Committed Costs	Expended Costs
Pa	arks and Recreation			
P08 - Public Building Repair Replacement & Expansion				
JBE Sound System Replacement	120,000	113,455	\$113,456	\$113,450
Ocean Rescue Wooden Guard Tower Repair and Renovation	100,000	100,000	\$10,197	\$10,197
JPP Triplex Building Replacement	780,000	780,000	\$96,035	\$10,740
Dubois Park Var Historic Building Repair and Renovation	750,000	750,000	\$217,638	\$43,904
Lake Lytal Multipurpose Complex Building Replacement	780,000	780,000	\$1,165	\$1,16
Lake Lytal Softball Complex Building Replacement	780,000	780,000	\$1,165	\$1,16
Okeeheelee Park Soccer Complex Building Replacement	780,000	780,000	\$1,165	\$1,16
Lake Ida Park Maintenance Building Replacement	500,000	500,000	\$747	\$747
Lake Lytal Park Maintenance Building Replacement	500,000	500,000	\$747	\$747
Pinewoods Park Athletic Complex Building Replacement	780,000	780,000	\$0	\$0
Ocean Inlet Park and Marina Renovation and Expansion	0	2,500,000	\$1,656,972	\$343,14
Sunset Cove Amphitheater Stage Renovations	0	0	\$660	\$66
Subtotal for Public Building Repair Replacement & Expansion :	6,270,000	8,763,455	\$2,307,844	\$719,74
R02 - Restroom Replacement				
Kreusler Park Restroom Replacement-	200,000	88,485	\$88,486	\$88,48
Canal Point Restroom Replacement	270,000	270,000	\$403	\$40
John Stretch Pavilion Restroom Replacement	270,000	270,000	\$403	\$40
Juno Park Restroom Replacement	270,000	270,000	\$403	\$40
Triangle Park Restroom Replacement	270,000	270,000	\$403	\$40
JPP Var Restroom Replacement	810,000	810,000	\$0	\$1
Carlin Park East Restroom Replacement	270,000	270,000	\$0	\$1
Subtotal for Restroom Replacement :	2,360,000	2,248,485	\$90,098	\$90,09
S02 - Sanitary Sewer/Septic Systems				
Canal Point Community Center Septic System Replacement	50,000	35,647	\$35,648	\$35,648
Loxahatchee Groves Septic System Replacement	50,000	50,000	\$49,703	\$26,659
Lake Ida West Park Septic System Replacement	150,000	150,000	\$62,940	\$49,808
Juno Park Septic System Replacement	50,000	50,000	\$50,001	\$41,168
Jupiter Farms Park Septic System Replacement	50,000	36,555	\$36,556	\$36,55
Okeeheelee Caretaker Septic System Replacement	50,000	50,000	\$10,242	\$8,130
Triangle Park Septic System Replacement	50,000	20,023	\$20,024	\$20,02
Caloosa Park Septic System Replacement	100,000	100,000	\$41,502	\$32,78
Gulfstream Park Septic System Replacement	100,000	100,000	\$65,392	\$162
Duncan Padget Maintenance Office Septic System Replacement	50,000	50,000	\$50,001	\$87
Morikami Park Septic System Replacement	150,000	150,000	\$44,124	\$16,129
Lake Lytal Park Septic System Replacement	50,000	50,000	\$75	\$7
Veterans Park Irrigation Well Replacement	50,000	24,262	\$24,262	\$24,26
<b>3</b> , , , , , , , , , , , , , , , , , ,				



Description	Original Budget	Amended Budget	Committed Costs	Expended Costs
	Parks and Recreation			
S10 - Sport Court Replacement/ Resurfacing				
Haverhill Park Racquetball Court Replacement	270,000	270,000	\$1,252	\$1,252
Cabana Colony Basketball Court Resurfacing	12,000	12,000	\$12,000	\$12,000
West Jupiter Park Basketball Court Resurfacing	20,000	20,000	\$20,000	\$20,000
Caloosa Park Racquetball Court Replacement	810,000	810,000	\$1,292	\$1,292
Lake Lytal Park Racquetball Court Replacement	270,000	270,000	\$403	\$403
Duncan Padget Park Racquetball Court Replacement	135,000	0	\$0	\$0
Subtotal for Sport Court Replacement/ Resurfacing :	1,517,000	1,382,000	\$34,947	\$34,947
S12 - Sports Lighting Replacement				
Sports Lighting Replacement Countywide FY17	4,200,000	4,200,000	\$3,944,058	\$3,942,771
Sports Lighting Replacement Countywide FY18	1,200,000	1,200,000	\$392,611	\$392,61
Sports Lighting Replacement Countywide FY19	200,000	200,000	\$9,937	\$9,937
Sports Lighting Replacement Countywide FY20	1,300,000	1,200,000	\$459,961	\$85,358
Sports Lighting Replacement Countywide FY21	4,050,000	4,050,000	\$1,906,269	\$16,287
Sports Lighting Replacement Countywide FY22	900,000	900,000	\$0	\$0
Subtotal for Sports Lighting Replacement :	11,850,000	11,750,000	\$6,712,835	\$4,446,963
Z90 - Department Reserves				
Parks Department Reserves	0	108,786		
Subtotal for Department Reserves :	0	108,786		
Total for Parks and Recreation:	92,703,726	94,403,726	\$28,667,928	\$16,368,476
	Program			
Z90 - Department Reserves	-			
Program Reserves	0	0		
Subtotal for Department Reserves :	0	0		
Total for Program:	0	0		
Grand Totals:	414,947,150	425,047,150	\$207,968,947	\$146,561,16