

Palm Beach County Infrastructure Sales Tax Program

Appropriated - Detailed

Data Date: 05/15/2019

IST FUNDING THROUGH CURRENT FISCAL YEAR ONLY

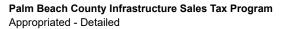
Description	Original Budget	Amended Budget	Committed Costs	Expended Costs
	Engineering			
304 - Bridge Modifications				
Smith Sundy Rd. over LWDD Lat. 33 Canal (PB934411)	600,000	600,000	\$211,997	\$83,12
Palm Beach Lakes Blvd over FEC R/R (937709)	1,500,000	1,500,000	\$24,437	\$24,43
Lake Osborne Dr. over Lake Bass Canal (PB934354)	600,000	600,000	\$125,625	\$101,93
Subtotal for Bridge Modifications :	2,700,000	2,700,000	\$362,059	\$209,49
B08 - Bridge Replacements				
Prairie Rd. over LWDD Lat. 8 Canal (PB934334)	600,000	600,000	\$151,008	\$122,24
Kudza Rd. over LWDD Lat. 8 Canal (934312)	700,000	700,000	\$116,086	\$96,579
Prosperity Farms Rd. over SFWMD C-17 Canal (934116)	500,000	500,000	\$11,273	\$11,27
Belvedere Rd over E-3 canal (934205 & 934206)	450,000	450,000	\$22,366	\$12,51
Wabasso Dr. over LWDD Lat. 2 Canal (934237)	150,000	150,000	\$131,588	\$19,60
CR 880 (Old SR 80) Over C-51 Canal (930940)	2,700,000	2,700,000	\$0	\$
Florida Mango Rd. over LWDD Lat. 8 Canal (PB934338)	700,000	700,000	\$0	\$
Congress Ave. over PBC Lat. 2 Canal (934251)	200,000	200,000	\$15,068	\$5,03
Sam Senter Rd. over Ocean Canal (SFWMD Lat. 13 Canal) (934513)	150,000	150,000	\$5,947	\$5,94
Congress Ave. over LWDD Lat. 24 Canal (PB934479)	150,000	150,000	\$6,402	\$6,40
Subtotal for Bridge Replacements :	6,300,000	6,300,000	\$459,737	\$279,59
C02 - CR 880 Canal Bank Stabilization				
CR 880 Canal Bank Stabilization	3,000,000	3,000,000	\$2,526,932	\$1,521,93
Subtotal for CR 880 Canal Bank Stabilization :	3,000,000	3,000,000	\$2,526,932	\$1,521,93
D02 - Drainage (Pipe Replacements)				
Sections of Kirk Road	500,000	412 014	\$412.014	\$413,01
Various other locations Countywide	500,000 500,000	413,014 500,000	\$413,014 \$458,549	\$413,01 \$367,54
Sections of Randolph Siding Rd.	300,000	300,000	\$96,013	\$77,51 \$77,51
Sections of Indiantown Road Pipe	200,000	200,000	\$163,054	\$113,05
Subtotal for Drainage (Pipe Replacements) :	1,500,000	1,413,014	\$1,130,630	\$971,12
D04 - Drainage Improvements				
A1A from US1 to Donald Ross	100,000	100,000	\$225	\$22
Subtotal for Drainage Improvements :	100,000	100,000	\$225	\$22
Prolog Converge Printed on: 6/13/2019 Palm_Bea	uch			Paç

Palm Beach County Infrastructure Sales Tax Program Appropriated - Detailed



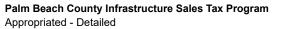
Description Original Budget Amended Budget **Expended Costs** Committed Costs Engineering P04 - Pathways Hood Road from Briarlake Dr. to W. of Turnpike 200,000 200.000 \$56,071 \$31.518 200,000 200,000 \$56,071 \$31,518 Subtotal for Pathways: R04 - Resurfacing Woolbright Road from Military Trail to Lawrence Road 1,000,000 792,152 \$792,153 \$792.153 Military Trail from PGA Blvd. to Donald Ross Rd. 1.800.000 1.576.226 \$1.576.226 \$1.576.226 Gun Club Rd. from Jog Rd. to Congress Ave. 1,400,000 841,011 \$841,011 \$841,011 Haverhill Rd.from Okeechobee Blvd. to Roebuck Rd. 1,200,000 707,123 \$707,123 \$707,123 Lantana Rd. from west of SR7 to Turnpike 850,873 \$850,873 \$850,873 900.000 CR A1A from Donald Ross Rd. to Marcinski 300,000 237,996 \$237,997 \$237,997 CR 880 900 000 900 000 \$532 261 \$532 261 Brown's Farms Road 600,000 600,000 \$561,133 \$363,133 2,200,000 Military Tr. from Hypoluxo Rd. to Lake Worth Rd. 2.200.000 \$1.782.559 \$1,759,159 Lawerence Rd. from Boynton Beach Blvd. to Lantana Rd. 1,600,000 1,516,076 \$1,567,413 \$1,510,693 Northlake Blvd. from Military Trail to Beeline Hwy. 1,500,000 1,296,344 \$1,296,344 \$1,296,344 Okeechobee Blvd. from Sem. Pratt Whitney Rd to Royal Palm Beach Blvd. 1,500,000 1,500,000 \$1,174,063 \$1,174,063 Military Trail from County Line to Palmetto Park Rd 900.000 572.987 \$572.987 \$572.987 Summit Blvd from Military Tr to Congress Ave. 700,000 574,408 \$574,408 \$574.408 Congress Ave. from Miner Rd. to south of Hypoluxo Rd. 600,000 455,403 \$455,402 \$455,402 Golf Road from Military Trail to Congress Ave. 600,000 850,000 \$688,582 \$688,582 CongressAve. from Lake Ida Rd. to Summit Dr. 500,000 498,454 \$498,453 \$498,453 Cannon Gate (residential roads) 400.000 238.477 \$238,478 \$238,478 Duda Extension from C.R. 880 to Gator Blvd. 300,000 212,005 \$212,006 \$212,006 200.000 Sam Center Rd. from C.R. 880 to Gator Blvd. 181.890 \$181.890 \$181.890 Community Dr. from Haverhill Rd. to Military Trail 200.000 187.044 \$187.044 \$187.044 200.000 Pratt Whitney Rd. from Indiantown Rd. to north County line 133.066 \$133,066 \$133.066 Old Boynton Rd. from Knuth Rd. to Congress Ave. 200,000 200,000 \$192,011 \$192,011 Randolph Siding Rd. from 110th to Jupiter Farms Rd. 200.000 143.770 \$143,769 \$143.769 Jog Road from Lake Ida Rd to Boynton Beach Blvd 1,800,000 1,800,000 \$1,787,362 \$1,704,062 SW 18th St. from SR7 to Boca Rio Rd. 900,000 900,000 \$821,268 \$734,849 500,000 Lantana Rd from I-95 to US-1 500.000 \$1,128 \$1.128 Pinehurst Dr. from Lake Worth Rd. to Forest Hill Blvd. 500,000 500,000 \$456,243 \$416,243 Jog Rd. from Summit Blvd to Gun Club Rd. 400 000 400 000 \$375 599 \$301 039 Frederick Small Rd from Central Blvd. to Military Trail 300,000 300,000 \$198,677 \$677 Woolbright Rd. from Lawerence Rd to Congress Ave. 200 000 200 000 \$198 451 \$451 Frederick Small Rd. from Military Trail to Palmwood Rd. 200,000 200.000 \$197.451 \$451 Northtree (residential roads) 100,000 200.000 \$193.973 \$193.973 24,800,000 22,265,305 \$20,227,406 \$19,072,006 Subtotal for Resurfacing:

S08 - Signals and Signal Systems





Description	Original Budget	Amended Budget	Committed Costs	Expended Costs
	Engineering			
S08 - Signals and Signal Systems				
Boynton Beach Blvd. & Seacrest Blvd.	400,000	400,000	\$71,296	\$1,85
Blue Heron Blvd. & Riviera FS # 2	400,000	400,000	\$45,502	\$15,92
Video Detection (80 +/- intersection)	200,000	200,000	\$185,690	\$185,69
School Zone System Upgrade	0	500,000	\$441,260	\$441,26
Subtotal for Signals and Signal Systems :	1,000,000	1,500,000	\$743,749	\$644,73
S14 - Street Lighting				
Street Lighting LED Replacements Countywide FY18	1,950,000	1,950,000	\$30,444	\$29,86
Street Lighting LED Replacements Countywide FY19	820,000	820,000	\$1,850	\$1,85
Belvedere Homes	180,000	180,000	\$406	\$40
SR-7 (Whitehorse Dr. to Hypoluxo Rd.)	0	106,000	\$19,322	\$10
Subtotal for Street Lighting :	2,950,000	3,056,000	\$52,022	\$32,22
S16 - Striping				
Sections of Jog Road	350,000	350,000	\$341,332	\$341,333
Sections of Military Trail	200,000	200,000	\$136,687	\$136,68
Sections of Congress Avenue	100,000	100,000	\$67,559	\$67,55
Sections of Gateway Blvd.	100,000	100,000	\$76,915	\$76,91
Sections of Seacrest Blvd.	50,000	50,000	\$31,589	\$31,58
Sections of Old Dixie Hwy.	50,000	50,000	\$16,285	\$16,28
Sections of Clint Moore Road	50,000	50,000	\$34,182	\$34,18
Sections of Hagen Ranch Road	50,000	50,000	\$49,596	\$49,59
Sections of Palm Beach Lakes Blvd.	50,000	50,000	\$29,252	\$29,25
Sections of Lyons Road	200,000	200,000	\$133,670	\$133,67
Sections of Haverhill Road	100,000	100,000	\$21,532	\$21,53
Sections of Belvedere Road	100,000	100,000	\$23,128	\$23,12
Sections of Yamato Road	75,000	75,000	\$73,501	\$73,50
Sections of Indiantown Road Striping	75,000	75,000	\$5,535	\$5,53
Sections of Palmetto Park Road	75,000	75,000	\$52,683	\$52,68
Sections of Hypoluxo Road	75,000	75,000	\$66,843	\$66,84
Sections of Australian Avenue	75,000	75,000	\$13,540	\$13,54
Sections of Lantana Road	75,000	75,000	\$348	\$34
Sections of Okeechobee Blvd.	50,000	50,000	\$44,721	\$44,72
Sections of 10th Avenue North	50,000	50,000	\$17,538	\$17,53
Sections of 45th Street	50,000	50,000	\$33,067	\$33,06
Sections of Summit Blvd.	0	75,000	\$33,069	\$33,06
Subtotal for Striping :	2,000,000	2,075,000	\$1,302,573	\$1,302,57
Z90 - Department Reserves				
Engineering Department Reserves	0	1,940,681		





Description	Original Budget	Amended Budget	Committed Costs	Expended Costs
	Engineering			
Subtotal for Department Reserves :	0	1,940,681		
otal for Engineering:	44,550,000	44,550,000	\$26,861,403	\$24,065,4
Facili	ities Development & Operation	s		
602 - General Government Facilities				
our Points	450,000	450,000	\$19,320	\$19,2
Countywide ADA Renovations	250,000	250,000	\$18,753	\$18,7
Countywide Radio Replacement	870,000	870,000	\$869,558	\$862,1
nimal Care & Control	6,000,000	6,000,000	\$17,008	\$15,2
Subtotal for General Government Facilities :	7,570,000	7,570,000	\$924,640	\$915,4
H02 - Housing				
Housing Units for Homeless, Extremely Low Income, & Low Income	7,650,000	7,650,000	\$47,973	\$37,3
Central County Housing Resource Center	5,700,000	5,700,000	\$12,864	\$12,8
Subtotal for Housing :	13,350,000	13,350,000	\$60,837	\$50,2
J02 - Judicial				
Courthouse Electronics System R&R/Command Center	12,999,700	12,999,700	\$12,206,178	\$926,0
Subtotal for Judicial :	12,999,700	12,999,700	\$12,206,178	\$926,0
S04 - Sheriff				
Radios Replacement	7,432,384	7,432,328	\$7,432,329	\$7,432,3
/ehicle Replacement	7,301,026	7,301,026	\$5,603,230	\$5,603,2
Subtotal for Sheriff :	14,733,410	14,733,354	\$13,035,559	\$13,035,
S06 - Sheriff - FDO				
Evidence Building	21,336,540	21,336,540	\$19,333,294	\$750,0
leadquarters R&R	12,647,000	12,647,000	\$1,677,513	\$562,7
fain Detention Center Electronics	10,300,000	10,300,000	\$8,442,680	\$2,559,0
ake Worth West Substation	1,213,460	1,213,460	\$2,739	\$2,7
etention Center Facilities R/R (Phases 3-5)	23,200,000	23,200,000	\$7,504,736	\$5,117,2
ubtotal for Sheriff - FDO :	68,697,000	68,697,000	\$36,960,962	\$8,991,8
290 - Department Reserves				
FDO Department Reserves	0	56		

Palm Beach County Infrastructure Sales Tax Program Appropriated - Detailed



Description	Original Budget	Amended Budget	Committed Costs	Expended Costs
Facilitie	s Development & Operation	ıs		
Subtotal for Department Reserves :	0	56		
Total for Facilities Development & Operations:	117,350,110	117,350,110	\$63,188,176	\$23,919,070
	Parks and Recreation			
A02 - Aquatic Facility Repair and Replacement				
Lake Lytal Pool Facility Replacement	6,000,000	6,000,000	\$86,084	\$86,08
Santaluces Pool Facility Renovation	850,000	850,000	\$603,582	\$522,719
Therapeutic Recreation Pool Resurfacing	64,500	64,500	\$501	\$50
Aqua Crest Pool Facility Replacement	6,000,000	6,000,000	\$13,540	\$13,540
Subtotal for Aquatic Facility Repair and Replacement :	12,914,500	12,914,500	\$703,708	\$622,84
A04 - Asphalt Paving & Striping				
IPP Pathway Repairs	50,000	50,000	\$50,000	\$50,000
Okeeheelee North Pathway Repairs	44,000		\$44,000	\$44,00
ASCR Pathway Repairs	40,000		\$40,000	\$40,00
Okeeheelee Nature Center Pathway Repairs	35,000		\$35,000	\$35,00
BASCR Dog Park Pathway Repairs	25,000		\$25,000	\$25,00
Oyer Park Pathway Repairs	25,000		\$25,000	\$25,00
ake Ida Dog Park Pathway Repairs	25,000		\$25,000	\$25,00
Glades Pioneer Pathway Repairs	20,000		\$20,000	\$20,00
Caloosa Park Pathway Repairs	16,000		\$16,000	\$16,00
Cabana Colony Pathway Repairs	8,000		\$8,000	\$8,00
Okeeheelee North Roadway Repairs	15,000	15,000	\$33	\$3
Vest Boynton Park Parking Lot Repairs	10,000	10,000	\$10,000	\$2
South Inlet Parking Lot Repairs	8,100	8,100	\$19	\$19
Ocean Inlet Pathway Repairs	7,000	7,000	\$7,000	\$7,00
Seminole Palms Parking Lot Repairs	6,000	5,851	\$5,851	\$5,85
South Bay Pathway Repairs	5,850	5,850	\$13	\$1:
eterans Memorial Park Parking Lot Repairs	5,000	5,000	\$5,000	\$:
Seminole Palms Pathway Repairs	4,000	4,000	\$4,000	\$4,00
Subtotal for Asphalt Paving & Striping :	348,950	348,801	\$319,916	\$304,94
A06 - Athletic Field Renovations				
Vest Boynton Park Athletic Field Renovation	2,000,000	988,342	\$0	\$11.05
Buttonwood Park Athletic Field Renovation	1,500,000	11,658	\$11,658	\$11,65
Subtotal for Athletic Field Renovations :	3,500,000	1,000,000	\$11,658	\$11,65
306 - Bridge or Boardwalk Replacement				


Palm Beach County Infrastructure Sales Tax Program Appropriated - Detailed



Description	Original Budget	Amended Budget	Committed Costs	Expended Costs
	Parks and Recreation			
B06 - Bridge or Boardwalk Replacement				
Dubois Park Pedestrian Bridge Deck Replacement	60,000	0	\$0	
Beach Access Dune Crossover and Dock Repair and Replacement	50,000	50,000	\$26,378	\$25,7
Subtotal for Bridge or Boardwalk Replacement :	335,000	275,000	\$28,047	\$27,3
E02 - Existing Park Redevelopment or Expansion				
Bert Winters Park Redevelopment	200,000	200,000	\$927	\$9
Subtotal for Existing Park Redevelopment or Expansion :	200,000	200,000	\$927	\$9
G04 - Group Pavilion Replacement				
Jupiter Island Pavilion Replacement	150,000	150,000	\$695	\$6
Subtotal for Group Pavilion Replacement :	150,000	150,000	\$695	\$6
N02 - New Park Development				
Community Park New Development	1,000,000	1,000,000	\$56,904	\$41,2
Subtotal for New Park Development :	1,000,000	1,000,000	\$56,904	\$41,2
P02 - Parking Lot Lighting Replacement				
Ocean Inlet Park Street and Parking Lot Light Replacement	84,000	84,000	\$189	\$1
Jupiter Farms Parking Lot Light Replacement	60,000	60,000	\$135	\$1
Subtotal for Parking Lot Lighting Replacement :	144,000	144,000	\$455	\$4
P06 - Playground Replacement				
JPP Osborne Boundless Playground Surface Replacement	175,000	166,839	\$166,839	\$166,8
Playground Replacement Countywide FY17	398,750	398,750	\$48,485	\$11,0
West Boynton Park Playground Surface Replacement	85,000	77,052	\$77,052	\$77,0
Lake Lytal Park Activity Building Playground Replacement	77,750	77,750	\$77,750	\$77,7
Playground Replacement Countywide FY18	812,000	812,000	\$3,765	\$3,7
Playground Replacement Countywide FY19 West Roymton Skate Park Repair and Repovation	421,500	421,500 150,000	\$952 \$91.206	\$9
West Boynton Skate Park Repair and Renovation BASCR Boundless Playground Surface Replacement	150,000 100,000	150,000 100,000	\$91,206 \$81,993	\$91,2 \$2
Limestone Creek ADA Playground Surface Replacement	40,000	15,984	\$31,896	\$15,9
	40,000	10,004	Ţ01,000	Ų.0,0

P08 - Public Building Repair Replacement & Expansion

 Prolog Converge
 Printed on: 6/13/2019
 Palm_Beach
 Page 6





Description	Original Budget	Amended Budget	Committed Costs	Expended Costs
Par	ks and Recreation			
P08 - Public Building Repair Replacement & Expansion				
Sunset Cove Amphitheater Sound System Replacement	150,000	150,000	\$3,216	\$3,2
JBE Barn Painting and Rust Treatment	250,000	250,000	\$1,159	\$1,1
JBE Sound System Replacement	120,000	120,000	\$1,864	\$1,2
Ocean Rescue Wooden Guard Tower Repair and Renovation	40,000	40,000	\$8,259	\$8,2
Ocean Inlet Park and Marina Renovation and Expansion	0	2,500,000	\$389,138	\$150,1
Subtotal for Public Building Repair Replacement & Expansion :	560,000	3,060,000	\$403,636	\$163,9
R02 - Restroom Replacement				
Kreusler Park Restroom Replacement-	200,000	200,000	\$70,442	\$65,3
Subtotal for Restroom Replacement :	200,000	200,000	\$70,442	\$65,3
S02 - Sanitary Sewer/Septic Systems				
Canal Point Community Center Septic System Replacement	50,000	50,000	\$389	\$3
oxahatchee Groves Septic System Replacement	50,000	50,000	\$13,901	\$13,9
ake Ida West Park Septic System Replacement	150,000	150,000	\$695	\$6
luno Park Septic System Replacement	50,000	50,000	\$232	\$2
lupiter Farms Park Septic System Replacement	50,000	50,000	\$232	\$2
Okeeheelee Caretaker Septic System Replacement	50,000	50,000	\$232	\$2
Friangle Park Septic System Replacement	50,000	50,000	\$20,024	\$20,0
/eterans Park Irrigation Well Replacement	0	24,262	\$24,262	\$24,2
Subtotal for Sanitary Sewer/Septic Systems :	450,000	474,262	\$59,966	\$59,9
S10 - Sport Court Replacement/ Resurfacing				
Haverhill Park Racquetball Court Replacement	270,000	285,956	\$1,252	\$1,2
Cabana Colony Basketball Court Resurfacing	12,000	12,000	\$1,232 \$12,000	\$12,0
Nest Jupiter Park Basketball Court Resurfacing	20,000	20,000	\$20,000	\$20,0
Subtotal for Sport Court Replacement/ Resurfacing :	302,000	317,956	\$33,252	\$33,2
S12 - Sports Lighting Replacement				
Sports Lighting Replacement Countywide FY17	4,200,000	4,200,000	\$130,657	\$114,8
Sports Lighting Replacement Countywide FY18	1,200,000	1,200,000	\$5,563	\$5,5
Sports Lighting Replacement Countywide FY19	200,000	200,000	\$451	\$4
Subtotal for Sports Lighting Replacement :	5,600,000	5,600,000	\$136,671	\$120,8
Z90 - Department Reserves				
Parks Department Reserves	0	60,056		





Appropriated - Detailed

Description	Original Budget	Amended Budget	Committed Costs	Expended Costs
Parks at	nd Recreation			
Subtotal for Department Reserves :	0	60,056		
Total for Parks and Recreation:	27,964,450	27,964,450	\$2,406,216	\$1,898,483
P	rogram			
Z90 - Department Reserves				
Program Reserves	0	0		
Subtotal for Department Reserves :	0	0		
Total for Program:	0	0		
Grand Totals:	189,864,560	189,864,560	\$93,622,592	\$50,020,802