

## Palm Beach County Infrastructure Sales Tax Program

Appropriated - Detailed

Data Date: 09/19/2019

## IST FUNDING THROUGH CURRENT FISCAL YEAR ONLY

Description	Original Budget	Amended Budget	Committed Costs	Expended Costs
	Engineering			
B04 - Bridge Modifications				
Smith Sundy Rd. over LWDD Lat. 33 Canal (PB934411)	600,000	600,000	\$224,461	\$138,955
Palm Beach Lakes Blvd over FEC R/R (937709)	1,500,000	1,500,000	\$33,605	\$33,554
Lake Osborne Dr. over Lake Bass Canal (PB934354)	600,000	600,000	\$318,516	\$103,043
Subtotal for Bridge Modifications :	2,700,000	2,700,000	\$576,582	\$275,553
B08 - Bridge Replacements				
Prairie Rd. over LWDD Lat. 8 Canal (PB934334)	600,000	600,000	\$167,171	\$138,407
Kudza Rd. over LWDD Lat. 8 Canal (934312)	700,000	700,000	\$124,919	\$107,632
Prosperity Farms Rd. over SFWMD C-17 Canal (934116)	500,000	500,000	\$26,216	\$13,20
Belvedere Rd over E-3 canal (934205 & 934206)	450,000	450,000	\$22,647	\$12,79
Wabasso Dr. over LWDD Lat. 2 Canal (934237)	150,000	150,000	\$134,438	\$22,45
CR 880 (Old SR 80) Over C-51 Canal (930940)	2,700,000	2,700,000	\$0	\$
Florida Mango Rd. over LWDD Lat. 8 Canal (PB934338)	700,000	700,000	\$0	\$
Congress Ave. over PBC Lat. 2 Canal (934251)	200,000	200,000	\$15,499	\$5,46
Sam Senter Rd. over Ocean Canal (SFWMD Lat. 13 Canal) (934513)	150,000	150,000	\$6,260	\$6,26
Congress Ave. over LWDD Lat. 24 Canal (PB934479)	150,000	150,000	\$10,491	\$10,49
Subtotal for Bridge Replacements :	6,300,000	6,300,000	\$507,640	\$316,709
C02 - CR 880 Canal Bank Stabilization				
CR 880 Canal Bank Stabilization	3,000,000	3,000,000	\$2,540,543	\$1,693,41
Subtotal for CR 880 Canal Bank Stabilization :	3,000,000	3,000,000	\$2,540,543	\$1,693,418
D02 - Drainage (Pipe Replacements)				
Sections of Kirk Road	500,000	413,014	\$413,014	\$413,01
Various other locations Countywide	500,000	500,000	\$428,000	\$428,00
Sections of Randolph Siding Rd.	300,000	300,000	\$92,775	\$92,77
Sections of Indiantown Road Pipe	200,000	200,000	\$149,567	\$149,56
Subtotal for Drainage (Pipe Replacements) :	1,500,000	1,413,014	\$1,083,356	\$1,083,35
D04 - Drainage Improvements				
A1A from US1 to Donald Ross	100,000	100,000	\$1,443	\$1,44
Subtotal for Drainage Improvements :	100,000	100,000	\$1,443	\$1,443
Prolog Converge Printed on: 10/9/2019 Palm_Beach	1			Pag

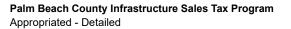
## Palm Beach County Infrastructure Sales Tax Program Appropriated - Detailed



Description **Original Budget** Amended Budget **Expended Costs** Committed Costs Engineering P04 - Pathways Hood Road from Briarlake Dr. to W. of Turnpike 200,000 200.000 \$65,231 \$33.818 200,000 200,000 \$65,231 \$33,818 Subtotal for Pathways: R04 - Resurfacing Woolbright Road from Military Trail to Lawrence Road 1,000,000 792,152 \$792,153 \$792.153 Military Trail from PGA Blvd. to Donald Ross Rd. 1.800.000 1.576.226 \$1.576.226 \$1.576.226 Gun Club Rd. from Jog Rd. to Congress Ave. 1,400,000 841,011 \$841,011 \$841,011 Haverhill Rd.from Okeechobee Blvd. to Roebuck Rd. 1,200,000 707,123 \$707,123 \$707,123 Lantana Rd. from west of SR7 to Turnpike 850,873 \$850,873 \$850,873 900.000 CR A1A from Donald Ross Rd. to Marcinski 300,000 237,996 \$237,997 \$237,997 CR 880 900 000 900 000 \$855 517 \$835 517 Brown's Farms Road 600,000 600,000 \$598,052 \$580,052 Military Tr. from Hypoluxo Rd. to Lake Worth Rd. 2.200.000 1.782.687 \$1.782.688 \$1.782.688 Lawerence Rd. from Boynton Beach Blvd. to Lantana Rd. 1,600,000 1,516,076 \$1,627,807 \$1,593,487 Northlake Blvd. from Military Trail to Beeline Hwy. 1,500,000 1,296,344 \$1,296,344 \$1,296,344 Okeechobee Blvd. from Sem. Pratt Whitney Rd to Royal Palm Beach Blvd. 1,500,000 1,500,000 \$1,174,063 \$1,174,063 Military Trail from County Line to Palmetto Park Rd 900.000 572.987 \$572.987 \$572.987 Summit Blvd from Military Tr to Congress Ave. 700,000 574,408 \$574,408 \$574,408 Congress Ave. from Miner Rd. to south of Hypoluxo Rd. 600,000 455,403 \$455,402 \$455,402 Golf Road from Military Trail to Congress Ave. 600.000 688,717 \$688,717 \$688,582 Congress Ave. from Lake Ida Rd. to Summit Dr. 500,000 498,454 \$498,453 \$498,453 400.000 \$238.478 Cannon Gate (residential roads) 238.477 \$238.478 Duda Extension from C.R. 880 to Gator Blvd. 300,000 212,005 \$212,006 \$212,006 181.890 \$181.890 Sam Center Rd. from C.R. 880 to Gator Blvd. 200.000 \$181.890 Community Dr. from Haverhill Rd. to Military Trail 200.000 187.044 \$187.044 \$187.044 Pratt Whitney Rd. from Indiantown Rd. to north County line 200.000 133.066 \$133,066 \$133.066 Old Boynton Rd. from Knuth Rd. to Congress Ave. 200,000 200,000 \$192,013 \$192,013 Randolph Siding Rd. from 110th to Jupiter Farms Rd. 200.000 143.770 \$143.771 \$143.771 Jog Road from Lake Ida Rd to Boynton Beach Blvd 1,800,000 2,200,000 \$2,163,639 \$2,118,236 SW 18th St. from SR7 to Boca Rio Rd. 900,000 900,000 \$834,108 \$788,388 500,000 Lantana Rd from I-95 to US-1 500.000 \$1.904 \$1.904 Pinehurst Dr. from Lake Worth Rd. to Forest Hill Blvd. 500,000 575,000 \$530,202 \$520,902 Jog Rd. from Summit Blvd to Gun Club Rd. 400 000 400 000 \$414 903 \$329 020 Frederick Small Rd from Central Blvd. to Military Trail 300,000 300,000 \$279,728 \$248,528 Woolbright Rd. from Lawerence Rd to Congress Ave. 200 000 200 000 \$198.081 \$198.081 Frederick Small Rd. from Military Trail to Palmwood Rd. 200,000 \$197,762 200.000 \$197,762 Northtree (residential roads) 100.000 195.062 \$195.061 \$196.951 24,800,000 22,156,771 \$21,235,368 \$20,943,516 Subtotal for Resurfacing:

S08 - Signals and Signal Systems

Prolog ConvergePrinted on: 10/9/2019Palm\_BeachPage 2





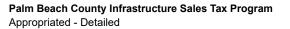
Description	Original Budget	Amended Budget	Committed Costs	Expended Costs
	Engineering			
S08 - Signals and Signal Systems				
Boynton Beach Blvd. & Seacrest Blvd.	400,000	400,000	\$71,296	\$1,854
Blue Heron Blvd. & Riviera FS # 2	400,000	400,000	\$45,570	\$15,996
Video Detection (80 +/- intersection)	200,000	200,000	\$199,001	\$199,000
School Zone System Upgrade	0	500,000	\$497,780	\$441,260
Subtotal for Signals and Signal Systems :	1,000,000	1,500,000	\$813,647	\$658,111
S14 - Street Lighting				
Street Lighting LED Replacements Countywide FY18	1,950,000	1,950,000	\$403,777	\$174,207
Street Lighting LED Replacements Countywide F119	820,000	820,000	\$3,124	\$3,124
Belvedere Homes	180,000	180,000	\$3,124 \$686	\$5,12
SR-7 (Whitehorse Dr. to Hypoluxo Rd.)	0	106,000	\$19,487	\$26
Subtotal for Street Lighting :	2,950,000	3,056,000	\$427,073	\$178,28
S16 - Striping				
	250 000	250,000	<b>#244.220</b>	<b>#244.22</b>
Sections of Jog Road	350,000	350,000	\$341,332	\$341,33
Sections of Military Trail	200,000	200,000	\$136,687	\$136,68
Sections of Congress Avenue Sections of Gateway Blvd.	100,000 100,000	100,000 100,000	\$67,559 \$76,915	\$67,55 \$76,91
Sections of Gateway Bivd. Sections of Seacrest Bivd.	50,000	50,000	\$70,915 \$31,589	\$31,58
Sections of Geachest Divd. Sections of Old Dixie Hwy.	50,000	50,000	\$16,285	\$16,28
Sections of Clint Moore Road	50,000	50,000	\$34,182	\$34,18
Sections of Hagen Ranch Road	50,000	50,000	\$49,596	\$49,59
Sections of Plaim Beach Lakes Blvd.	50,000	50,000	\$29,252	\$29,25
Sections of Lyons Road	200,000	200,000	\$133,670	\$133,67
Sections of Haverhill Road	100,000	100,000	\$45,424	\$21,53
Sections of Belvedere Road	100,000	100,000	\$23,128	\$23,12
Sections of Yamato Road	75,000	75,000	\$73,501	\$73,50
Sections of Indiantown Road Striping	75,000	75,000	\$5,535	\$5,53
Sections of Palmetto Park Road	75,000	75,000	\$52,683	\$52,68
Sections of Hypoluxo Road	75,000	75,000	\$66,843	\$66,84
Sections of Australian Avenue	75,000	75,000	\$13,540	\$13,54
Sections of Lantana Road	75,000	75,000	\$348	\$34
Sections of Okeechobee Blvd.	50,000	50,000	\$44,721	\$44,72
Sections of 10th Avenue North	50,000	50,000	\$17,538	\$17,53
Sections of 45th Street	50,000	50,000	\$33,067	\$33,06
Sections of Summit Blvd.	0	75,000	\$33,069	\$33,06
Subtotal for Striping :	2,000,000	2,075,000	\$1,326,465	\$1,302,57
Z90 - Department Reserves				
•	_	2 2 2 2 2 -		
Engineering Department Reserves	0	2,049,215		

Prolog ConvergePrinted on: 10/9/2019Palm\_BeachPage 3



TIORIUM TO THE	Appropriated - Detailed
Description	Original Budget Amended Budget

Description	Original Budget	Amended Budget	Committed Costs	Expended Costs
	Engineering			
Subtotal for Department Reserves :	0	2,049,215		
Total for Engineering:	44,550,000	44,550,000	\$28,577,350	\$26,486,78
Facili	ties Development & Operation	s		
G02 - General Government Facilities				
Four Points	450,000	450,000	\$29,283	\$25,26
Countywide ADA Renovations	250,000	250,000	\$60,301	\$18,8
Countywide Radio Replacement	870,000	869,557	\$869,559	\$869,5
Animal Care & Control	6,000,000	6,000,000	\$181,484	\$24,59
Subtotal for General Government Facilities :	7,570,000	7,569,557	\$1,140,628	\$938,20
H02 - Housing				
Housing Units for Homeless, Extremely Low Income, & Low Income	7,650,000	7,650,000	\$51,932	\$41,3
Central County Housing Resource Center	5,700,000	5,700,000	\$22,306	\$22,3
Subtotal for Housing :	13,350,000	13,350,000	\$74,238	\$63,6
J02 - Judicial				
Courthouse Electronics System R&R/Command Center	12,999,700	12,999,700	\$12,251,313	\$2,340,1
Subtotal for Judicial :	12,999,700	12,999,700	\$12,251,313	\$2,340,1
S04 - Sheriff				
Radios Replacement	7,432,384	7,432,328	\$7,432,329	\$7,432,3
/ehicle Replacement	7,301,026	7,301,026	\$6,276,426	\$6,276,4
Subtotal for Sheriff :	14,733,410	14,733,354	\$13,708,755	\$13,708,7
S06 - Sheriff - FDO				
Evidence Building	21,336,540	21,336,540	\$19,500,281	\$3,940,2
leadquarters R&R	12,647,000	12,647,000	\$1,769,378	\$623,6
Main Detention Center Electronics	10,300,000	10,300,000	\$9,535,693	\$4,466,9
ake Worth West Substation	1,213,460	1,213,460	\$4,623	\$4,6
Detention Center Facilities R/R (Phases 3-5)	23,200,000	23,200,000	\$7,632,240	\$6,306,2
Subtotal for Sheriff - FDO :	68,697,000	68,697,000	\$38,442,215	\$15,341,7
290 - Department Reserves				
•				





Prolog Converge

Printed on: 10/9/2019

Palm\_Beach

Page 5

FLORIDA						
Description	Original Budget	Amended Budget	Committed Costs	Expended Costs		
Facilities Development & Operations						
Subtotal for Department Reserves :	0	499				
Total for Facilities Development & Operations:	117,350,110	117,350,110	\$65,617,150	\$32,392,537		
	Parks and Recreation					
A02 - Aquatic Facility Repair and Replacement						
Lake Lytal Pool Facility Replacement	6,000,000	6,000,000	\$86,902	\$86,902		
Santaluces Pool Facility Renovation	850,000	850,000	\$605,346	\$594,946		
Therapeutic Recreation Pool Resurfacing	64,500	64,500	\$501	\$501		
Aqua Crest Pool Facility Replacement	6,000,000	6,000,000	\$24,329	\$24,329		
	12 914 500		¢747.070	\$706.670		
Subtotal for Aquatic Facility Repair and Replacement :	12,914,500	12,914,500	\$717,079	\$706,679		
A04 - Asphalt Paving & Striping						
JPP Pathway Repairs	50,000	50,000	\$50,000	\$50,000		
Okeeheelee North Pathway Repairs	44,000	44,000	\$44,000	\$44,000		
BASCR Pathway Repairs	40,000	40,000	\$40,000	\$40,000		
Okeeheelee Nature Center Pathway Repairs	35,000	35,000	\$35,000	\$35,000		
BASCR Dog Park Pathway Repairs	25,000	25,000	\$25,000	\$25,000		
Dyer Park Pathway Repairs	25,000	25,000	\$25,000	\$25,000		
Lake Ida Dog Park Pathway Repairs	25,000	25,000	\$25,000	\$25,000		
Glades Pioneer Pathway Repairs	20,000	20,000	\$20,000	\$20,000		
Caloosa Park Pathway Repairs	16,000	16,000	\$16,000	\$16,000		
Cabana Colony Pathway Repairs	8,000	8,000	\$8,000	\$8,000		
Okeeheelee North Roadway Repairs	15,000	15,000	\$15,000	\$39		
West Boynton Park Parking Lot Repairs	10,000	10,000	\$10,000	\$10,000		
South Inlet Parking Lot Repairs	8,100	8,100	\$8,100	\$31		
Ocean Inlet Pathway Repairs	7,000	7,000	\$7,000	\$7,000		
Seminole Palms Parking Lot Repairs	6,000	5,851	\$5,851	\$5,851		
South Bay Pathway Repairs	5,850	5,850	\$5,850	\$15		
Veterans Parking Lot Repairs	5,000	5,000	\$5,000	\$9		
Seminole Palms Pathway Repairs	4,000	4,000	\$4,000	\$4,000		
Subtotal for Asphalt Paving & Striping :	348,950	348,801	\$348,800	\$314,945		
A06 - Athletic Field Renovations						
	0.005	600.015	<b>A</b> .c	± -		
West Boynton Park Athletic Field Renovation	2,000,000	988,342	\$0	\$0		
Buttonwood Park Athletic Field Renovation  Subtotal for Athletic Field Renovations:	1,500,000 <b>3,500,000</b>	11,658 <b>1,000,000</b>	\$11,658 <b>\$11,658</b>	\$11,658 <b>\$11,658</b>		
				· 		
B06 - Bridge or Boardwalk Replacement						
BASCR Nature Trail Boardwalk Replacement	225,000	225,000	\$225,000	\$121,424		


## Palm Beach County Infrastructure Sales Tax Program Appropriated - Detailed



Description	Original Budget	Amended Budget	Committed Costs	Expended Costs
	Parks and Recreation			
B06 - Bridge or Boardwalk Replacement				
Dubois Park Pedestrian Bridge Deck Replacement	60,000	0	\$0	
Beach Access Dune Crossover and Dock Repair and Replacement	50,000	50,000	\$50,000	\$25,7
Subtotal for Bridge or Boardwalk Replacement :	335,000	275,000	\$275,001	\$147,1
E02 - Existing Park Redevelopment or Expansion				
Bert Winters Park Redevelopment	200,000	200,000	\$927	\$9
Subtotal for Existing Park Redevelopment or Expansion :	200,000	200,000	\$927	\$9
G04 - Group Pavilion Replacement				
Jupiter Island Pavilion Replacement	150,000	150,000	\$695	\$6
Subtotal for Group Pavilion Replacement :	150,000	150,000	\$695	\$6
N02 - New Park Development				
Community Park New Development	1,000,000	1,000,000	\$69,039	\$52,7
Subtotal for New Park Development :	1,000,000	1,000,000	\$69,039	\$52,7
P02 - Parking Lot Lighting Replacement				
Ocean Inlet Park Street and Parking Lot Light Replacement	84,000	84,000	\$10,090	\$4,2
Jupiter Farms Parking Lot Light Replacement	60,000	60,000	\$13,349	\$5,4
Subtotal for Parking Lot Lighting Replacement :	144,000	144,000	\$35,792	\$14,9
P06 - Playground Replacement				
JPP Osborne Boundless Playground Surface Replacement	175,000	166,839	\$166,839	\$166,8
Playground Replacement Countywide FY17	398,750	555,500	\$202,282	\$55,1
West Boynton Park Playground Surface Replacement	85,000	77,052	\$77,052	\$77,0
Lake Lytal Park Activity Building Playground Replacement	77,750	77,750	\$77,750	\$77,7
Playground Replacement Countywide FY18	812,000	2,401,750	\$9,157	\$9,1
Playground Replacement Countywide FY19 West Rounton Skate Park Penair and Penavation	421,500	375,000 150,000	\$1,606 \$150,000	\$1,6 \$05.8
West Boynton Skate Park Repair and Renovation  BASCR Boundless Playground Surface Replacement	150,000 100,000	150,000 100,000	\$150,000 \$82,149	\$95,8 \$82,1
Limestone Creek ADA Playground Surface Replacement	40,000	15,984	\$02,149 <b>\$15,984</b>	\$02,1
	2,260,000	3,919,875	\$782,818	ψ10,·

P08 - Public Building Repair Replacement & Expansion

 Prolog Converge
 Printed on: 10/9/2019
 Palm\_Beach
 Page 6





Description	Original Budget	Amended Budget	Committed Costs	Expended Costs
Pi	arks and Recreation			
P08 - Public Building Repair Replacement & Expansion				
Sunset Cove Amphitheater Sound System Replacement	150,000	150,000	\$3,216	\$3,2
JBE Barn Painting and Rust Treatment	250,000	250,000	\$1,159	\$1,1
IBE Sound System Replacement	120,000	120,000	\$114,109	\$71,99
Ocean Rescue Wooden Guard Tower Repair and Renovation	40,000	40,000	\$8,416	\$8,3
Ocean Inlet Park and Marina Renovation and Expansion	0	2,500,000	\$391,718	\$209,2
Subtotal for Public Building Repair Replacement & Expansion:	560,000	3,060,000	\$518,618	\$293,90
R02 - Restroom Replacement				
Kreusler Park Restroom Replacement-	200,000	200,000	\$79,070	\$79,0
Subtotal for Restroom Replacement :	200,000	200,000	\$79,070	\$79,07
S02 - Sanitary Sewer/Septic Systems				
Canal Point Community Center Septic System Replacement	50,000	50,000	\$30,238	\$3
oxahatchee Groves Septic System Replacement	50,000	50,000	\$26,620	\$26,6
ake Ida West Park Septic System Replacement	150,000	150,000	\$695	\$6
uno Park Septic System Replacement	50,000	50,000	\$50,001	\$2
upiter Farms Park Septic System Replacement	50,000	50,000	\$232	\$2
Dkeeheelee Caretaker Septic System Replacement	50,000	50,000	\$232	\$2
riangle Park Septic System Replacement	50,000	50,000	\$20,024	\$20,0
eterans Park Irrigation Well Replacement	0	24,262	\$24,262	\$24,2
Subtotal for Sanitary Sewer/Septic Systems :	450,000	474,262	\$152,304	\$72,68
S10 - Sport Court Replacement/ Resurfacing				
Haverhill Park Racquetball Court Replacement	270,000	286,251	\$1,252	\$1,2
Cabana Colony Basketball Court Resurfacing	12,000	12,000	\$1,232 \$ <b>12,000</b>	\$1,2 \$12,0
Vest Jupiter Park Basketball Court Resurfacing	20,000	20,000	\$20,000	\$20,0
Subtotal for Sport Court Replacement/ Resurfacing :	302,000	318,251	\$33,252	\$33,2
612 - Sports Lighting Replacement				
Sports Lighting Replacement Countywide FY17	4,200,000	4,200,000	\$140,652	\$126,1
Sports Lighting Replacement Countywide FY18	1,200,000	1,200,000	\$5,563	\$5,5
Sports Lighting Replacement Countywide FY19	200,000	200,000	\$762	\$70 \$70
Subtotal for Sports Lighting Replacement :	5,600,000	5,600,000	\$146,977	\$132, <b>4</b>
290 - Department Reserves				
Parks Department Reserves	0	59,761		
ains Debaitment Veseives	U	59,761		





Appropriated - Detailed

Description	Original Budget	Amended Budget	Committed Costs	Expended Costs
Parks an	d Recreation			
Subtotal for Department Reserves :	0	59,761		
Total for Parks and Recreation:	27,964,450	29,664,450	\$3,172,029	\$2,442,714
Pr	ogram			
Z90 - Department Reserves				
Program Reserves	0	0		
Subtotal for Department Reserves :	0	0		
Total for Program:	0	0		
Grand Totals:	189,864,560	191,564,560	\$98,533,327	\$61,459,845

Prolog ConvergePrinted on: 10/9/2019Palm\_BeachPage 8