

## Palm Beach County Infrastructure Sales Tax Program

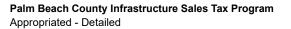
Appropriated - Detailed

Data Date: 06/18/2020

### IST FUNDING THROUGH CURRENT FISCAL YEAR ONLY


Description	Original Budget	Amended Budget	Committed Costs	Expended Costs
	Engineering			
B04 - Bridge Modifications				
Smith Sundy Rd. over LWDD Lat. 33 Canal (PB934411)	600,000	600,000	\$292,937	\$131,6
Palm Beach Lakes Blvd over FEC R/R (937709)	1,500,000	1,500,000	\$349,241	\$36,5
Lake Osborne Dr. over Lake Bass Canal (PB934354)	600,000	600,000	\$321,570	\$123,83
Subtotal for Bridge Modifications :	2,700,000	2,700,000	\$963,748	\$292,00
B08 - Bridge Replacements				
Prairie Rd. over LWDD Lat. 8 Canal (PB934334)	600,000	600,000	\$176,321	\$160,1°
Kudza Rd. over LWDD Lat. 8 Canal (934312)	700,000	875,000	\$750,759	\$131,3
Prosperity Farms Rd. over SFWMD C-17 Canal (934116)	500,000	500,000	\$494,290	\$80,1
Belvedere Rd over E-3 canal (934205 & 934206)	450,000	450,000	\$361,979	\$12,8
Wabasso Dr. over LWDD Lat. 2 Canal (934237)	150,000	150,000	\$135,267	\$70,5
CR 880 (Old SR 80) Over C-51 Canal (930940)	2,700,000	2,700,000	\$0	
Florida Mango Rd. over LWDD Lat. 8 Canal (PB934338)	700,000	700,000	\$0	
Congress Ave. over PBC Lat. 2 Canal (934251)	200,000	200,000	\$192,710	\$25,0
Sam Senter Rd. over Ocean Canal (SFWMD Lat. 13 Canal) (934513)	150,000	150,000	\$10,306	\$10,3
Congress Ave. over LWDD Lat. 24 Canal (PB934479)	150,000	150,000	\$127,790	\$10,7
6th Ave. So. over Lake Osborne (LWDD E-4 Canal)(S Br/ East bound) (934307)	6,000,000	6,000,000	\$0	
Florida Mango Rd. over LWDD Lat. 9 Canal (PB934337)	700,000	700,000	\$0	:
Subtotal for Bridge Replacements :	13,000,000	13,175,000	\$2,249,422	\$501,12
C02 - CR 880 Canal Bank Stabilization				
CR 880 Canal Bank Stabilization	3,000,000	3,000,000	\$2,606,931	\$2,370,9
Subtotal for CR 880 Canal Bank Stabilization :	3,000,000	3,000,000	\$2,606,931	\$2,370,9
D02 - Drainage (Pipe Replacements)				
Sections of Kirk Road	500,000	413,014	\$413,014	\$413,0
Various other locations Countywide	500,000	500,000	\$444,628	\$444,6
Sections of Randolph Siding Rd.	300,000	300,000	\$100,517	\$92,7
Sections of Indiantown Road Pipe	200,000	149,566	\$149,567	\$149,5
Subtotal for Drainage (Pipe Replacements) :	1,500,000	1,362,580	\$1,107,726	\$1,099,9

D04 - Drainage Improvements





Description	Original Budget	Amended Budget	Committed Costs	Expended Costs
	Engineering			
004 - Drainage Improvements				
A1A from US1 to Donald Ross	100,000	100,000	\$70,809	\$1,67
Congress Ave. north of Linton Blvd.	100,000	100,000	\$31,368	\$-
Congress Ave. @ Palm Beach Lakes	0	500,000	\$0	
Subtotal for Drainage Improvements :	200,000	700,000	\$102,177	\$1,7
P04 - Pathways				
Hood Road from Briarlake Dr. to W. of Turnpike	200,000	200,000	\$67,059	\$46,1
Subtotal for Pathways :	200,000	200,000	\$67,059	\$46,1
R04 - Resurfacing				
Woolbright Road from Military Trail to Lawrence Road	1,000,000	792,152	\$792,153	\$792,1
Military Trail from PGA Blvd. to Donald Ross Rd.	1,800,000	1,576,226	\$1,576,226	\$1,576,2
Gun Club Rd. from Jog Rd. to Congress Ave.	1,400,000	841,011	\$841,011	\$841,
laverhill Rd.from Okeechobee Blvd. to Roebuck Rd.	1,200,000	707,123	\$707,123	\$707,
antana Rd. from west of SR7 to Turnpike	900,000	850,873	\$850,873	\$850,
CR A1A from Donald Ross Rd. to Marcinski	300,000	237,996	\$237,997	\$237,
CR 880	1,200,000	1,200,000	\$1,079,666	\$856,6
Brown's Farms Road	800,000	800,000	\$798,972	\$598,9
Military Tr. from Hypoluxo Rd. to Lake Worth Rd.	2,200,000	1,782,687	\$1,782,688	\$1,782,
awerence Rd. from Boynton Beach Blvd. to Lantana Rd.	1,600,000	1,691,783	\$1,691,784	\$1,691,
Northlake Blvd. from Military Trail to Beeline Hwy.	1,500,000	1,296,344	\$1,296,344	\$1,296,
Okeechobee Blvd. from Sem. Pratt Whitney Rd to Royal Palm Beach Blvd.	1,500,000	1,174,063	\$1,174,063	\$1,174,
Military Trail from County Line to Palmetto Park Rd	900,000	572,987	\$572,987	\$572,
Summit Blvd from Military Tr to Congress Ave.	700,000	574,408	\$574,408	\$574,
Congress Ave. from Miner Rd. to south of Hypoluxo Rd.	600,000	455,403	\$455,402	\$455,
Golf Road from Military Trail to Congress Ave.	600,000	688,717	\$688,717	\$688,
Congress Ave. from Lake Ida Rd. to Summit Dr.	500,000	498,454	\$498,453	\$498,
Cannon Gate (residential roads)	400,000	238,477	\$238,478	\$238,
Ouda Extension from C.R. 880 to Gator Blvd.	300,000	212,005	\$212,006	\$212,
Sam Center Rd. from C.R. 880 to Gator Blvd.	200,000	181,890	\$181,890	\$181,
Community Dr. from Haverhill Rd. to Military Trail	200,000	187,044	\$187,044	\$187,
Pratt Whitney Rd. from Indiantown Rd. to north County line	200,000	133,066	\$133,066	\$133,
Old Boynton Rd. from Knuth Rd. to Congress Ave.	200,000	192,013	\$192,013	\$192,
Randolph Siding Rd. from 110th to Jupiter Farms Rd.	200,000	143,770	\$143,771	\$143,
og Road from Lake Ida Rd to Boynton Beach Blvd	1,800,000	2,191,121	\$2,191,122	\$2,191,
W 18th St. from SR7 to Boca Rio Rd.	900,000	822,297	\$822,296	\$822,
antana Rd from I-95 to US-1	500,000	500,000	\$2,735	\$2,7
Pinehurst Dr. from Lake Worth Rd. to Forest Hill Blvd.	500,000	536,328	\$536,328	\$536,
og Rd. from Summit Blvd to Gun Club Rd.	400,000	480,000	\$427,000	\$410,0
rederick Small Rd from Central Blvd. to Military Trail	300,000	287,784	\$287,783	\$287,
Voolbright Rd. from Lawerence Rd to Congress Ave.	200,000	200,000	\$199,335	\$199,3
rederick Small Rd. from Military Trail to Palmwood Rd.	200,000	270,040	\$270,040	\$270,0





Description	Original Budget	Amended Budget	Committed Costs	Expended Costs
	Engineering			
R04 - Resurfacing				
Northtree (residential roads)	200,000	195,062	\$195,061	\$195,0
Lyons Rd from Hillsboro Canal to Boca Lago Blvd.	1,000,000	1,000,000	\$854,424	\$4
_ake Ida Rd from Congress Ave to Swinton Ave.	700,000	700,000	\$586,742	\$13,7
Okeechobee Blvd from Royal Palm Beach Blvd. to Wildcat Way	700,000	700,000	\$602,127	\$556,2
ligh Ridge Road from Hypoluxo Rd to Lake Osbourne Dr	400,000	400,000	\$372,072	\$372,0
Central Blvd. from Indian Creek Parkway to Indiantown Rd.	300,000	300,000	\$285,012	\$285,0
Boca Rio Rd. from S.W. 18th St. to Glades Rd.	300,000	300,000	\$127	\$1
Prosperity Farms Rd. from Northlake Blvd. to Alamanda Dr.	200,000	200,000	\$172,085	\$
Subtotal for Resurfacing :	29,000,000	26,111,124	\$24,711,424	\$22,626,4
S08 - Signals and Signal Systems				
Boynton Beach Blvd. & Seacrest Blvd.	400,000	400,000	\$71,714	\$14,4
Blue Heron Blvd. & Riviera FS # 2	400,000	400,000	\$45,640	\$18,5
Video Detection (80 +/- intersection)	200,000	200,000	\$199,000	\$199,0
School Zone System Upgrade	0	497,779	\$497,780	\$497,
Subtotal for Signals and Signal Systems :	1,000,000	1,497,779	\$814,134	\$729,
S14 - Street Lighting				
Street Lighting LED Replacements Countywide FY18	1,950,000	1,950,000	\$529,538	\$403,5
Street Lighting LED Replacements Countywide FY19	820,000	820,000	\$4,320	\$4,3
Belvedere Homes	180,000	180,000	\$914	\$9
San Castle	180,000	180,000	\$76	
Street Lighting LED Replacements Countywide FY20	12,000	12,000	\$316	\$3
SR-7 (Whitehorse Dr. to Hypoluxo Rd.)	0	106,000	\$20,707	\$1,4
Subtotal for Street Lighting :	3,142,000	3,248,000	\$555,872	\$410,
S16 - Striping	A=	252 25	<b>***</b>	**
Sections of Jog Road	350,000	350,000	\$341,332	\$341,3
Sections of Military Trail	200,000	200,000	\$136,687	\$136,6
Sections of Congress Avenue	100,000	100,000	\$67,559 \$76,015	\$67,5
Sections of Gateway Blvd. Sections of Seacrest Blvd.	100,000	100,000	\$76,915 \$21,611	\$76,9
	100,000	100,000	\$31,611	\$31,6
Sections of Old Dixie Hwy. Sections of Clint Moore Road	50,000	50,000	\$16,285	\$16,2
	50,000	50,000	\$48,649	\$34,7
Sections of Hagen Ranch Road	50,000	50,000	\$49,596	\$49,5
Sections of Palm Beach Lakes Blvd.	50,000	50,000	\$29,252 \$433,670	\$29,2
Sections of Livershill Board	200,000	200,000	\$133,670	\$133,6
Sections of Haverhill Road	100,000	100,000	\$53,059	\$45,4
Sections of Relivedere Road	100,000	100,000	\$23,128	\$23,1



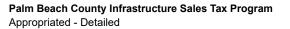
Description				
	Engineering			
S16 - Striping				
Sections of Indiantown Road Striping	75,000	75,000	\$5,535	\$5,53
Sections of Palmetto Park Road	75,000	75,000	\$52,683	\$52,68
Sections of Hypoluxo Road	75,000	75,000	\$66,843	\$66,8
Sections of Australian Avenue	75,000	75,000	\$13,540	\$13,5
Sections of Lantana Road	75,000	75,000	\$348	\$3
Sections of Okeechobee Blvd.	50,000	50,000	\$44,721	\$44,7
Sections of 10th Avenue North	50,000	50,000	\$17,538	\$17,5
Sections of 45th Street	50,000	50,000	\$33,067	\$33,0
ections of Lake Ida Road	50,000	50,000	\$21	\$
ections of Lawrence Road	50,000	50,000	\$21	\$
Sections of Donald Ross Road	50,000	50,000	\$21	\$
ections of Summit Blvd.	50,000	125,000	\$33,091	\$33,0
Subtotal for Striping :	2,300,000	2,375,000	\$1,348,695	\$1,326,5
90 - Department Reserves				
Engineering Department Reserves	0	1,672,517		
Subtotal for Department Reserves :	0	1,672,517		
	56,042,000	1,672,517 56,042,000	\$34,527,187	\$29,405,5
otal for Engineering:		56,042,000	\$34,527,187	\$29,405,5
Subtotal for Department Reserves :  Total for Engineering:  Facilities    G02 - General Government Facilities	56,042,000	56,042,000	\$34,527,187	\$29,405,5
Total for Engineering:  Facilities    G02 - General Government Facilities	56,042,000	56,042,000	<b>\$34,527,187</b> \$54,192	
Facilities  G02 - General Government Facilities  Four Points	56,042,000 Development & Operation	56,042,000 S		\$25,7
Facilities  602 - General Government Facilities  Four Points  Countywide ADA Renovations	56,042,000 Development & Operation 450,000	<b>56,042,000 S</b> 450,000	\$54,192	\$25,7 \$35,5
Facilities  G02 - General Government Facilities  Four Points  Countywide ADA Renovations  Countywide Radio Replacement	56,042,000 Development & Operation 450,000 250,000	<b>56,042,000 S</b> 450,000 250,000	\$54,192 \$60,301	\$25,7 \$35,5
Facilities  602 - General Government Facilities our Points countywide ADA Renovations Countywide Radio Replacement nimal Care & Control	56,042,000 Development & Operation 450,000 250,000 870,000	56,042,000 \$ 450,000 250,000 869,557	\$54,192 \$60,301 <b>\$869,559</b>	\$25,7 \$35,5 <b>\$869,</b> \$62,4
otal for Engineering:	56,042,000  Development & Operation  450,000 250,000 870,000 13,000,000	56,042,000 S 450,000 250,000 869,557 13,000,000	\$54,192 \$60,301 <b>\$869,559</b> \$317,167	\$29,405,5 \$25,7 \$35,5 \$869,5 \$62,4 \$1,2 \$994,5
Facilities  602 - General Government Facilities our Points countywide ADA Renovations countywide Radio Replacement nimal Care & Control couth County Admin Complex Redevelopment Subtotal for General Government Facilities :	56,042,000  Development & Operation  450,000 250,000 870,000 13,000,000 3,000,000	56,042,000 \$ 450,000 250,000 869,557 13,000,000 3,000,000	\$54,192 \$60,301 <b>\$869,559</b> \$317,167 \$1,271	\$25,7 \$35,5 <b>\$869,</b> 8 \$62,4 \$1,2
Facilities  02 - General Government Facilities  our Points  ountywide ADA Renovations  ountywide Radio Replacement  nimal Care & Control  outh County Admin Complex Redevelopment  ubtotal for General Government Facilities :	56,042,000  Development & Operation  450,000 250,000 870,000 13,000,000 3,000,000 17,570,000	56,042,000 \$ 450,000 250,000 869,557 13,000,000 3,000,000 17,569,557	\$54,192 \$60,301 <b>\$869,559</b> \$317,167 \$1,271 <b>\$1,302,490</b>	\$25,7 \$35,5 <b>\$869,</b> 4 \$62,4 \$1,2 <b>\$994,</b> 5
Facilities  102 - General Government Facilities  102 - General Government Facilities  103 - General Government Facilities  104 - General Government Facilities  105 - Housing  106 - Housing  107 - Housing  108 - General Government Facilities (Company)  109 - Housing  109 - Housing  109 - Housing  109 - Housing	56,042,000  Development & Operation  450,000 250,000 870,000 13,000,000 17,570,000	\$ 450,000 250,000 869,557 13,000,000 3,000,000 17,569,557	\$54,192 \$60,301 <b>\$869,559</b> \$317,167 \$1,271 <b>\$1,302,490</b>	\$25,7 \$35,5 <b>\$869,</b> 6 \$62,4 \$1,2 <b>\$994,</b> 6
Facilities  02 - General Government Facilities  our Points  ountywide ADA Renovations  ountywide Radio Replacement  nimal Care & Control  outh County Admin Complex Redevelopment  subtotal for General Government Facilities:	56,042,000  Development & Operation  450,000 250,000 870,000 13,000,000 3,000,000 17,570,000	\$ 450,000 250,000 869,557 13,000,000 3,000,000 17,569,557	\$54,192 \$60,301 <b>\$869,559</b> \$317,167 \$1,271 <b>\$1,302,490</b> \$56,246 \$30,215	\$25,7 \$35,5 <b>\$869,</b> \$62,4 \$1,2 <b>\$994,</b> 5
Facilities  Facili	56,042,000  Development & Operation  450,000 250,000 870,000 13,000,000 17,570,000	\$ 450,000 250,000 869,557 13,000,000 3,000,000 17,569,557	\$54,192 \$60,301 <b>\$869,559</b> \$317,167 \$1,271 <b>\$1,302,490</b>	\$25,7 \$35,5 <b>\$869,</b> \$62,4 \$1,2 <b>\$994,</b> 5
Facilities  Facili	56,042,000  Development & Operation  450,000 250,000 870,000 13,000,000 3,000,000 17,570,000	\$ 450,000 250,000 869,557 13,000,000 3,000,000 17,569,557	\$54,192 \$60,301 <b>\$869,559</b> \$317,167 \$1,271 <b>\$1,302,490</b> \$56,246 \$30,215	\$25,7 \$35,5 <b>\$869,</b> 1 \$62,4 \$1,2 <b>\$994,</b> 5
Facilities  602 - General Government Facilities  Four Points  Countywide ADA Renovations  Countywide Radio Replacement  Unimal Care & Control  Fouth County Admin Complex Redevelopment	56,042,000  Development & Operation  450,000 250,000 870,000 13,000,000 3,000,000 17,570,000	\$ 450,000 250,000 869,557 13,000,000 3,000,000 17,569,557	\$54,192 \$60,301 <b>\$869,559</b> \$317,167 \$1,271 <b>\$1,302,490</b> \$56,246 \$30,215	\$25,7 \$35,5 <b>\$869,5</b> \$62,4 \$1,2



	Original Budget	Amended Budget	Committed Costs	Expended Costs
Facilitie	s Development & Operation	s		
004 - Sheriff				
Radios Replacement	7,432,384	7,432,328	\$7,432,329	\$7,432,3
ehicle Replacement	10,951,540	10,951,540	\$7,110,455	\$7,110,4
Subtotal for Sheriff :	18,383,924	18,383,868	\$14,542,784	\$14,542,7
806 - Sheriff - FDO				
vidence Building	21,336,540	21,336,540	\$19,540,824	\$18,515,7
eadquarters R&R	23,482,000	23,482,000	\$2,386,008	\$1,170,6
fain Detention Center Electronics	10,300,000	10,300,000	\$9,757,607	\$8,439,2
ake Worth West Substation	1,213,460	1,213,460	\$6,161	\$6,1
etention Center Facilities R/R (Phases 3-5)	33,000,000	33,000,000	\$7,683,031	\$7,061,2
Subtotal for Sheriff - FDO :	89,332,000	89,332,000	\$39,373,631	\$35,193,1
90 - Department Reserves				
DO Department Reserves	0	499		
subtotal for Department Reserves :	0	499		
otal for Facilities Development & Operations:	154,185,624	154,185,624	\$68,297,520	\$58,590,9
	154,185,624 Parks and Recreation	154,185,624	\$68,297,520	\$58,590,9
		154,185,624	\$68,297,520	\$58,590,6
.02 - Aquatic Facility Repair and Replacement		<b>154,185,624</b> 6,000,000	<b>\$68,297,520</b> <b>\$86,902</b>	
.02 - Aquatic Facility Repair and Replacement ake Lytal Pool Facility Replacement	Parks and Recreation			\$86,9
NO2 - Aquatic Facility Repair and Replacement ake Lytal Pool Facility Replacement cantaluces Pool Facility Renovation	Parks and Recreation 6,000,000	6,000,000	\$86,902	\$86,9 \$594,8
	Parks and Recreation  6,000,000 850,000	6,000,000 850,000	\$86,902 \$594,946	\$86,9 \$594,9 \$5
NO2 - Aquatic Facility Repair and Replacement ake Lytal Pool Facility Replacement cantaluces Pool Facility Renovation therapeutic Recreation Pool Resurfacing	Parks and Recreation  6,000,000  850,000  64,500	6,000,000 850,000 64,500	\$86,902 \$594,946 \$501	\$58,590,9 \$86,9 \$594,9 \$5 \$31,9 \$714,2
ave Lytal Pool Facility Repair and Replacement antaluces Pool Facility Renovation herapeutic Recreation Pool Resurfacing qua Crest Pool Facility Replacement subtotal for Aquatic Facility Repair and Replacement:	Parks and Recreation  6,000,000  850,000  64,500  6,000,000	6,000,000 850,000 64,500 6,000,000	\$86,902 \$594,946 \$501 \$116,468	\$86,9 \$594,9 \$5 \$31,9
02 - Aquatic Facility Repair and Replacement ake Lytal Pool Facility Replacement antaluces Pool Facility Renovation nerapeutic Recreation Pool Resurfacing qua Crest Pool Facility Replacement ubtotal for Aquatic Facility Repair and Replacement :	Parks and Recreation  6,000,000  850,000  64,500  6,000,000	6,000,000 850,000 64,500 6,000,000	\$86,902 \$594,946 \$501 \$116,468	\$86,9 \$594,9 \$5 \$31,9 \$714,2
02 - Aquatic Facility Repair and Replacement ake Lytal Pool Facility Replacement antaluces Pool Facility Renovation herapeutic Recreation Pool Resurfacing qua Crest Pool Facility Replacement ubtotal for Aquatic Facility Repair and Replacement :  04 - Asphalt Paving & Striping PP Pathway Repairs	Parks and Recreation  6,000,000 850,000 64,500 6,000,000 12,914,500	6,000,000 850,000 64,500 6,000,000 12,914,500	\$86,902 \$594,946 \$501 \$116,468 \$798,817	\$86,8 \$594,9 \$5 \$31,9 \$714,2
02 - Aquatic Facility Repair and Replacement ake Lytal Pool Facility Replacement antaluces Pool Facility Renovation herapeutic Recreation Pool Resurfacing qua Crest Pool Facility Replacement ubtotal for Aquatic Facility Repair and Replacement :  04 - Asphalt Paving & Striping PP Pathway Repairs keeheelee North Pathway Repairs	Parks and Recreation  6,000,000 850,000 64,500 6,000,000 12,914,500	6,000,000 850,000 64,500 6,000,000 12,914,500	\$86,902 \$594,946 \$501 \$116,468 \$798,817	\$86,8 \$594,8 \$5 \$31,8 \$714,2 \$50,6
02 - Aquatic Facility Repair and Replacement ake Lytal Pool Facility Replacement antaluces Pool Facility Renovation nerapeutic Recreation Pool Resurfacing qua Crest Pool Facility Replacement ubtotal for Aquatic Facility Repair and Replacement :  04 - Asphalt Paving & Striping PP Pathway Repairs keeheelee North Pathway Repairs ASCR Pathway Repairs keeheelee Nature Center Pathway Repairs	Parks and Recreation  6,000,000 850,000 64,500 6,000,000 12,914,500  50,000 44,000	6,000,000 850,000 64,500 6,000,000 12,914,500	\$86,902 \$594,946 \$501 \$116,468 \$798,817	\$86,8 \$594,9 \$5 \$31,9 \$714,2 \$50,6 \$44,0
02 - Aquatic Facility Repair and Replacement ake Lytal Pool Facility Replacement antaluces Pool Facility Renovation herapeutic Recreation Pool Resurfacing qua Crest Pool Facility Replacement ubtotal for Aquatic Facility Repair and Replacement :  04 - Asphalt Paving & Striping PP Pathway Repairs keeheelee North Pathway Repairs ASCR Pathway Repairs keeheelee Nature Center Pathway Repairs ASCR Dog Park Pathway Repairs	Parks and Recreation  6,000,000 850,000 64,500 6,000,000 12,914,500  50,000 44,000 40,000 35,000 25,000	6,000,000 850,000 64,500 6,000,000 12,914,500 50,000 44,000 40,000 35,000 25,000	\$86,902 \$594,946 \$501 \$116,468 \$798,817 \$50,000 \$44,000 \$40,000 \$35,000 \$25,000	\$86,9 \$594,9 \$5 \$31,9 \$714,2 \$50,6 \$44,6 \$40,6 \$35,6 \$25,6
02 - Aquatic Facility Repair and Replacement ake Lytal Pool Facility Replacement antaluces Pool Facility Renovation herapeutic Recreation Pool Resurfacing qua Crest Pool Facility Replacement subtotal for Aquatic Facility Repair and Replacement :  04 - Asphalt Paving & Striping PP Pathway Repairs keeheelee North Pathway Repairs ASCR Pathway Repairs keeheelee Nature Center Pathway Repairs ASCR Dog Park Pathway Repairs yer Park Pathway Repairs	Parks and Recreation  6,000,000 850,000 64,500 6,000,000 12,914,500  50,000 44,000 40,000 35,000 25,000 25,000	6,000,000 850,000 64,500 6,000,000 12,914,500 50,000 44,000 40,000 35,000 25,000	\$86,902 \$594,946 \$501 \$116,468 \$798,817 \$50,000 \$44,000 \$40,000 \$35,000 \$25,000	\$86,9 \$594,9 \$8 \$31,9 \$714,2 \$50,0 \$44,0 \$35,0 \$25,0 \$25,0
A02 - Aquatic Facility Repair and Replacement ake Lytal Pool Facility Replacement antaluces Pool Facility Renovation herapeutic Recreation Pool Resurfacing qua Crest Pool Facility Replacement subtotal for Aquatic Facility Repair and Replacement :  A04 - Asphalt Paving & Striping PP Pathway Repairs Descheelee North Pathway Repairs Descheelee Nature Center Pathway Repairs	\$50,000 \$50,000 \$4,500 \$12,914,500 \$50,000 \$12,914,500 \$25,000 \$25,000 \$25,000	6,000,000 850,000 64,500 6,000,000 12,914,500 50,000 44,000 40,000 35,000 25,000 25,000	\$86,902 \$594,946 \$501 \$116,468 \$798,817 \$50,000 \$44,000 \$35,000 \$25,000 \$25,000 \$25,000	\$86,9 \$594,9 \$5 \$31,9 <b>\$714,2</b> \$50,0 \$44,0 \$40,0 \$35,0 \$25,0 \$25,0 \$25,0
a02 - Aquatic Facility Repair and Replacement ake Lytal Pool Facility Replacement santaluces Pool Facility Renovation herapeutic Recreation Pool Resurfacing qua Crest Pool Facility Replacement	Parks and Recreation  6,000,000 850,000 64,500 6,000,000 12,914,500  50,000 44,000 40,000 35,000 25,000 25,000	6,000,000 850,000 64,500 6,000,000 12,914,500 50,000 44,000 40,000 35,000 25,000	\$86,902 \$594,946 \$501 \$116,468 \$798,817 \$50,000 \$44,000 \$40,000 \$35,000 \$25,000	\$86,9 \$594,9 \$8 \$31,9 \$714,2 \$50,0 \$44,0 \$35,0 \$25,0 \$25,0



Description	Original Budget	Amended Budget	Committed Costs	Expended Costs
-	arks and Recreation			
A04 - Asphalt Paving & Striping				
Okeeheelee North Roadway Repairs	15,000	15,000	\$15,000	\$15,00
Nest Boynton Park Parking Lot Repairs	10,000	10,000	\$10,000	\$10,0
South Inlet Parking Lot Repairs	8,100	8,100	\$8,100	\$8,1
Ocean Inlet Pathway Repairs	7,000	7,000	\$7,000	\$7,00
Seminole Palms Parking Lot Repairs	6,000	5,851	\$5,851	\$5,8
Couth Bay Pathway Repairs	5,850	5,850	\$5,850	\$5,8
/eterans Parking Lot Repairs	5,000	5,000	\$5,001	\$5,0
Seminole Palms Pathway Repairs	4,000	4,000	\$4,000	\$4,0
ohn Stretch Roadway Reapirs	180,000	180,000	\$76	\$
antaluces Pathway Repairs	65,000	65,000	\$65,000	\$65,0
eterans Park Pathway Repairs	45,000	45,000	\$45,000	\$
Vest Boynton Park Pathway (Asphalt)	20,000	20,000	\$8	
Subtotal for Asphalt Paving & Striping :	658,950	658,801	\$458,886	\$413,9
.06 - Athletic Field Renovations				
Vest Boynton Park Athletic Field Renovation	2,000,000	988,342	\$20,041	\$17,6
uttonwood Park Athletic Field Renovation	1,500,000	11,658	\$11,658	\$11,6
lyer Park Athletic Field Renovation	6,000,000	6,000,000	\$21,247	\$12,5
Caloosa Park Athletic Field Renovation	4,000,000	4,000,000	\$25,331	\$24,2
PP Athletic Field Renovation	3,220,000	3,220,000	\$17,893	\$17,1
oggers Run Park Athletic Field Renovation	3,200,000	3,200,000	\$16,266	\$15,6
Subtotal for Athletic Field Renovations :	19,920,000	17,420,000	\$112,437	\$98,8
306 - Bridge or Boardwalk Replacement				
BASCR Nature Trail Boardwalk Replacement	225,000	225,000	\$225,000	\$225,0
Dubois Park Pedestrian Bridge Deck Replacement	60,000	0	\$0	¥===,=
each Access Dune Crossover and Dock Repair and Replacement	75,000	75,000	\$74,216	\$50,0
Subtotal for Bridge or Boardwalk Replacement :	360,000	300,000	\$299,216	\$275,0
E02 - Existing Park Redevelopment or Expansion				
ert Winters Park Redevelopment	200,000	200,000	\$78,405	\$14,7
amuel Friedland District Park Expansion	3,000,000	3,000,000	\$14,475	\$14, <i>7</i> \$13,8
Vestgate Park Restroom and Athletic Field Renovation	250,000	250,000	\$510	\$13,0 \$5
Subtotal for Existing Park Redevelopment or Expansion :	3,450,000	3,450,000	\$93,39 <b>0</b>	\$29,1
unitial for Existing Fair Redevelopment of Expansion .	., .,			
02 - Fencing Replacement				
Countywide Fencing Replacement	70,000	70,000	\$30	\$
Subtotal for Fencing Replacement :	70,000	70,000	\$30	\$





Description	Original Budget	Amended Budget	Committed Costs	Expended Costs
	Parks and Recreation			
F04 - Fresh Water Boat Ramps				
JPP Boat Ramp Replacement	400,000	400,000	\$169	\$1
Subtotal for Fresh Water Boat Ramps :	400,000	400,000	\$169	\$1
G04 - Group Pavilion Replacement				
Jupiter Island Pavilion Replacement	150,000	150,000	\$76,995	\$6
Lake Biwa Pavilion Replacement	300,000	300,000	\$127	\$1
Subtotal for Group Pavilion Replacement :	450,000	450,000	\$77,122	\$8
N02 - New Park Development				
Community Park New Development	1,000,000	1,000,000	\$112,183	\$112,1
Subtotal for New Park Development :	1,000,000	1,000,000	\$112,183	\$112,1
P02 - Parking Lot Lighting Replacement				
Ocean Inlet Park Street and Parking Lot Light Replacement	84,000	84,000	\$10,870	\$5,0
Jupiter Farms Parking Lot Light Replacement	60,000	60,000	\$14,099	\$6,2
Subtotal for Parking Lot Lighting Replacement :	144,000	144,000	\$38,358	\$17,5
P06 - Playground Replacement				
JPP Osborne Boundless Playground Surface Replacement	175,000	166,839	\$166,839	\$166,8
Playground Replacement Countywide FY17	398,750	555,500	\$481,804	\$247,5
West Boynton Park Playground Surface Replacement	85,000	77,052	\$77,052	\$77,0
Lake Lytal Park Activity Building Playground Replacement	77,750	77,750	\$77,750	\$77,7
Playground Replacement Countywide FY18	812,000	2,401,750	\$30,590	\$30,3
Playground Replacement Countywide FY19	421,500	375,000	\$2,114	\$2,1
West Boynton Skate Park Repair and Renovation	150,000	150,000 82,256	\$150,000 \$82,256	\$150,0 \$82.2
BASCR Boundless Playground Surface Replacement  Limestone Creek ADA Playground Surface Replacement	100,000 40,000	82,256 15,984	\$82,256 \$15,984	\$82,2 \$15,9
	2,260,000	3,902,131	\$1,084,390	\$849,8
Subtotal for Playground Replacement :	2,200,000	3,902,131	<b>\$ 1,004,330</b>	, po43,0
P08 - Public Building Repair Replacement & Expansion				
Sunset Cove Amphitheater Sound System Replacement	150,000	150,000	\$3,216	\$3,2
JBE Barn Painting and Rust Treatment	250,000	250,000	\$1,159	\$1,1
JBE Sound System Replacement	120,000	113,455	\$113,456	\$113,4
Ocean Rescue Wooden Guard Tower Repair and Renovation	60,000	60,000	\$8,604	\$8,6



Description	Original Budget	Amended Budget	Committed Costs	Expended Costs
Pari	ks and Recreation			
P08 - Public Building Repair Replacement & Expansion				
JPP Triplex Building Replacement	780,000	780,000	\$330	\$3
Dubois Park Var Historic Building Repair and Renovation	250,000	250,000	\$106	\$1
Ocean Inlet Park and Marina Renovation and Expansion	0	2,500,000	\$256,804	\$256,8
Subtotal for Public Building Repair Replacement & Expansion :	1,610,000	4,103,455	\$383,674	\$383,6
R02 - Restroom Replacement				
Kreusler Park Restroom Replacement-	200,000	200,000	\$88,486	\$79,0
Subtotal for Restroom Replacement :	200,000	200,000	\$88,486	\$79,0
S02 - Sanitary Sewer/Septic Systems				
Canal Point Community Center Septic System Replacement	50,000	35,647	\$35,648	\$35,6
oxahatchee Groves Septic System Replacement	50,000	50,000	\$26,620	\$26,6
_ake Ida West Park Septic System Replacement	150,000	150,000	\$695	\$6
Juno Park Septic System Replacement	50,000	50,000	\$50,001	\$12,6
Jupiter Farms Park Septic System Replacement	50,000	50,000	\$232	\$2
Okeeheelee Caretaker Septic System Replacement	50,000	50,000	\$232	\$2
Triangle Park Septic System Replacement	50,000	20,023	\$20,024	\$20,0
Caloosa Park Septic System Replacement	100,000	100,000	\$42	\$
Gulfstream Park Septic System Replacement	100,000	100,000	\$42	\$
Duncan Padget Maintenance Office Septic System Replacement	50,000	50,000	\$21	\$
Veterans Park Irrigation Well Replacement	0	24,262	\$24,262	\$24,2
Subtotal for Sanitary Sewer/Septic Systems :	700,000	679,932	\$157,820	\$120,4
S10 - Sport Court Replacement/ Resurfacing				
Haverhill Park Racquetball Court Replacement	270,000	286,251	\$1,252	\$1,2
Cabana Colony Basketball Court Resurfacing	12,000	12,000	\$12,000	\$12,0
West Jupiter Park Basketball Court Resurfacing	20,000	20,000	\$20,000	\$20,0
Caloosa Park Racquetball Court Replacement	658,647	658,647	\$279	\$2
Subtotal for Sport Court Replacement/ Resurfacing :	960,647	976,898	\$33,531	\$33,5
S12 - Sports Lighting Replacement				
Sports Lighting Replacement Countywide FY17	4,200,000	4,200,000	\$3,415,354	\$764,6
Sports Lighting Replacement Countywide FY18	1,200,000	1,200,000	\$207,170	\$28,5
Sports Lighting Replacement Countywide FY19	200,000	200,000	\$3,186	\$3,1
Sports Lighting Replacement Countywide FY20	1,300,000	1,300,000	\$108,234	\$55,6
	6,900,000	6,900,000	\$3,733,943	\$851,9

#### Palm Beach County Infrastructure Sales Tax Program



Appropriated - Detailed

Description	Original Budget	Amended Budget	Committed Costs	Expended Costs
Parks ar	d Recreation			
Z90 - Department Reserves				
Parks Department Reserves	0	128,380		
Subtotal for Department Reserves :	0	128,380		
Total for Parks and Recreation:	51,998,097	53,698,097	\$7,472,450	\$3,980,588
Pi	ogram			
Z90 - Department Reserves				
Program Reserves	0	0		
Subtotal for Department Reserves :	0	0		
Total for Program:	0	0		
Grand Totals:	262,225,721	263,925,721	\$111,463,954	\$92,114,885