

Palm Beach County Infrastructure Sales Tax Program

Appropriated - Detailed

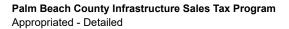
Data Date: 01/16/20

IST FUNDING THROUGH CURRENT FISCAL YEAR ONLY

Description	Original Budget	Amended Budget	Committed Costs	Expended Costs
	Engineering			
B04 - Bridge Modifications				
Smith Sundy Rd. over LWDD Lat. 33 Canal (PB934411)	600,000	600,000	\$194,262	\$122,44
Palm Beach Lakes Blvd over FEC R/R (937709)	1,500,000	1,500,000	\$348,476	\$35,79
Lake Osborne Dr. over Lake Bass Canal (PB934354)	600,000	600,000	\$319,435	\$103,88
Subtotal for Bridge Modifications :	2,700,000	2,700,000	\$862,174	\$262,1
B08 - Bridge Replacements				
Prairie Rd. over LWDD Lat. 8 Canal (PB934334)	600,000	600,000	\$170,734	\$141,96
Kudza Rd. over LWDD Lat. 8 Canal (934312)	700,000	700,000	\$132,197	\$116,82
Prosperity Farms Rd. over SFWMD C-17 Canal (934116)	500,000	500,000	\$494,290	\$13,2
Belvedere Rd over E-3 canal (934205 & 934206)	450,000	450,000	\$361,979	\$12,8
Wabasso Dr. over LWDD Lat. 2 Canal (934237)	150,000	150,000	\$134,848	\$39,1
CR 880 (Old SR 80) Over C-51 Canal (930940)	2,700,000	2,700,000	\$0	:
Florida Mango Rd. over LWDD Lat. 8 Canal (PB934338)	700,000	700,000	\$0	;
Congress Ave. over PBC Lat. 2 Canal (934251)	200,000	200,000	\$15,996	\$5,92
Sam Senter Rd. over Ocean Canal (SFWMD Lat. 13 Canal) (934513)	150,000	150,000	\$8,633	\$8,63
Congress Ave. over LWDD Lat. 24 Canal (PB934479)	150,000	150,000	\$127,790	\$10,72
6th Ave. So. over Lake Osborne (LWDD E-4 Canal)(S Br/ East bound) (934307)	6,000,000	6,000,000	\$0	:
Florida Mango Rd. over LWDD Lat. 9 Canal (PB934337)	700,000	700,000	\$0	:
Subtotal for Bridge Replacements :	13,000,000	13,000,000	\$1,446,467	\$349,2
C02 - CR 880 Canal Bank Stabilization				
CR 880 Canal Bank Stabilization	3,000,000	3,000,000	\$2,551,955	\$2,320,75
Subtotal for CR 880 Canal Bank Stabilization :	3,000,000	3,000,000	\$2,551,955	\$2,320,75
D02 - Drainage (Pipe Replacements)				
Sections of Kirk Road	500,000	413,014	\$413,014	\$413,0
/arious other locations Countywide	500,000	500,000	\$444,628	\$444,62
Sections of Randolph Siding Rd.	300,000	300,000	\$92,775	\$92,77
Sections of Indiantown Road Pipe	200,000	149,566	\$149,567	\$149,5
Subtotal for Drainage (Pipe Replacements) :	1,500,000	1,362,580	\$1,099,984	\$1,099,9

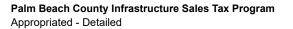
D04 - Drainage Improvements

 Prolog Converge
 Printed on: 2/5/2020
 Palm_Beach
 Page 1





Description	Original Budget	Amended Budget	Committed Costs	Expended Costs
	Engineering			
004 - Drainage Improvements				
A1A from US1 to Donald Ross	100,000	100,000	\$1,676	\$1,67
Congress Ave. north of Linton Blvd.	100,000	100,000	\$12	\$1
Subtotal for Drainage Improvements :	200,000	200,000	\$1,688	\$1,68
P04 - Pathways				
Hood Road from Briarlake Dr. to W. of Turnpike	200,000	200,000	\$66,193	\$41,54
Subtotal for Pathways :	200,000	200,000	\$66,193	\$41,54
R04 - Resurfacing				
Noolbright Road from Military Trail to Lawrence Road	1,000,000	792,152	\$792,153	\$792,15
Military Trail from PGA Blvd. to Donald Ross Rd.	1,800,000	1,576,226	\$1,576,226	\$1,576,2
Gun Club Rd. from Jog Rd. to Congress Ave.	1,400,000	841,011	\$841,011	\$841,0
Haverhill Rd.from Okeechobee Blvd. to Roebuck Rd.	1,200,000	707,123	\$707,123	\$707,1
antana Rd. from west of SR7 to Turnpike	900,000	850,873	\$850,873	\$850,8
CR A1A from Donald Ross Rd. to Marcinski	300,000	237,996	\$237,997	\$237,9
CR 880	1,200,000	1,200,000	\$856,575	\$856,5
Brown's Farms Road	800,000	800,000	\$598,911	\$598,9
Military Tr. from Hypoluxo Rd. to Lake Worth Rd.	2,200,000	1,782,687	\$1,782,688	\$1,782,6
awerence Rd. from Boynton Beach Blvd. to Lantana Rd.	1,600,000	1,850,000	\$1,691,784	\$1,691,7
lorthlake Blvd. from Military Trail to Beeline Hwy.	1,500,000	1,296,344	\$1,296,344	\$1,296,3
Okeechobee Blvd. from Sem. Pratt Whitney Rd to Royal Palm Beach Blvd.	1,500,000	1,174,063	\$1,174,063	\$1,174,0
filitary Trail from County Line to Palmetto Park Rd	900,000	572,987	\$572,987	\$572,9
Summit Blvd from Military Tr to Congress Ave.	700,000	574,408	<i>\$574,408</i>	\$574,4
Congress Ave. from Miner Rd. to south of Hypoluxo Rd.	600,000	455,403	\$455,402	\$455,4
Golf Road from Military Trail to Congress Ave.	600,000	688,717	\$688,717	\$688,5
Congress Ave. from Lake Ida Rd. to Summit Dr.	500,000	498,454	\$498,453	\$498,4
Cannon Gate (residential roads)	400,000	238,477	\$238,478	\$238,4
Duda Extension from C.R. 880 to Gator Blvd.	300,000	212,005	\$212,006	\$212,0
Sam Center Rd. from C.R. 880 to Gator Blvd.	200,000	181,890	\$181,890	\$181,8
Community Dr. from Haverhill Rd. to Military Trail	200,000	187,044	\$187,044	\$187,0
Pratt Whitney Rd. from Indiantown Rd. to north County line	200,000	133,066	\$133,066	\$133,0
Old Boynton Rd. from Knuth Rd. to Congress Ave.	200,000	192,013	\$192,013	\$192,0
Randolph Siding Rd. from 110th to Jupiter Farms Rd.	200,000	143,770	\$143,771	\$143,7
og Road from Lake Ida Rd to Boynton Beach Blvd	1,800,000	2,200,000	\$2,191,094	\$2,191,0
W 18th St. from SR7 to Boca Rio Rd.	900,000	900,000	\$817,272	\$814,5
antana Rd from I-95 to US-1	500,000	500,000	\$2,538	\$2,5
inehurst Dr. from Lake Worth Rd. to Forest Hill Blvd.	500,000	575,000	\$536,328	\$536,3
og Rd. from Summit Blvd to Gun Club Rd.	400,000	480,000	\$439,751	\$392,4
rederick Small Rd from Central Blvd. to Military Trail	300,000	300,000	\$276,932	\$276,9
Voolbright Rd. from Lawerence Rd to Congress Ave.	200,000	200,000	\$198,335	\$198,3
Frederick Small Rd. from Military Trail to Palmwood Rd.	200,000	280,000	\$278,011	\$268,3
Northtree (residential roads)	200,000	195,062	\$195,061	\$195,0





Description	Original Budget	Amended Budget	Committed Costs	Expended Costs
	Engineering			
R04 - Resurfacing				
_yons Rd from Hillsboro Canal to Boca Lago Blvd.	1,000,000	1,000,000	\$807,121	\$1.
_ake Ida Rd from Congress Ave to Swinton Ave.	700,000	700,000	\$85	\$
Okeechobee Blvd from Royal Palm Beach Blvd. to Wildcat Way	700,000	700,000	\$612,085	\$
High Ridge Road from Hypoluxo Rd to Lake Osbourne Dr	400,000	400,000	\$385,712	\$7
Central Blvd. from Indian Creek Parkway to Indiantown Rd.	300,000	300,000	\$287,036	9
Boca Rio Rd. from S.W. 18th St. to Glades Rd.	300,000	300,000	\$36	9
Prosperity Farms Rd. from Northlake Blvd. to Alamanda Dr.	200,000	200,000	\$24	
Subtotal for Resurfacing :	29,000,000	26,416,771	\$23,511,406	\$21,360,
S08 - Signals and Signal Systems				
Boynton Beach Blvd. & Seacrest Blvd.	400,000	400,000	\$71,574	\$9,8
Blue Heron Blvd. & Riviera FS # 2	400,000	400,000	\$45,570	\$15,9
/ideo Detection (80 +/- intersection)	200,000	200,000	\$199,000	\$199,0
School Zone System Upgrade	0	500,000	\$497,780	\$497,7
Subtotal for Signals and Signal Systems :	1,000,000	1,500,000	\$813,925	\$722,
S14 - Street Lighting				
Street Lighting LED Replacements Countywide FY18	1,950,000	1,950,000	\$529,312	\$276,3
Street Lighting LED Replacements Countywide FY19	820,000	820,000	\$4,251	\$4,
Belvedere Homes	180,000	180,000	\$914	\$
San Castle	180,000	180,000	\$22	:
Street Lighting LED Replacements Countywide FY20	12,000	12,000	\$154	\$
SR-7 (Whitehorse Dr. to Hypoluxo Rd.)	0	106,000	\$19,815	\$
Subtotal for Street Lighting :	3,142,000	3,248,000	\$554,466	\$282,
S16 - Striping				
Sections of Jog Road	350,000	350,000	\$341,332	\$341,
Sections of Military Trail	200,000	200,000	\$136,687	\$136,0
Sections of Congress Avenue	100,000	100,000	\$67,559	\$67,
Sections of Gateway Blvd.	100,000	100,000	\$76,915	\$76,
sections of Seacrest Blvd.	100,000	100,000	\$31,595	\$31,
sections of Old Dixie Hwy.	50,000	50,000	\$16,285	\$16,2
sections of Clint Moore Road	50,000	50,000	\$34,182	\$34,
sections of Hagen Ranch Road	50,000	50,000	\$49,596	\$49,
Sections of Palm Beach Lakes Blvd.	50,000	50,000	\$29,252	\$29,2
Sections of Lyons Road	200,000	200,000	\$133,670	\$133,6
Sections of Haverhill Road	100,000	100,000	\$45,424	\$45,4
Sections of Belvedere Road	100,000	100,000	\$23,128	\$23,
Sections of Yamato Road	125,000	125,000	\$73,507	\$73,5
Sections of Indiantown Road Striping	75,000	75,000	\$5,535	\$5,5



Prolog Converge

Printed on: 2/5/2020

Palm_Beach

Page 4

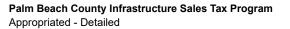
Description	Original Budget	Amended Budget	Committed Costs	Expended Costs
	Engineering			
S16 - Striping				
Sections of Palmetto Park Road	75,000	75,000	\$52,683	\$52,68
Sections of Hypoluxo Road	75,000	75,000	\$66,843	\$66,84
Sections of Australian Avenue	75,000	75,000	\$13,540	\$13,54
Sections of Lantana Road	75,000	75,000	\$348	\$34
Sections of Okeechobee Blvd.	50,000	50,000	\$44,721	\$44,72
Sections of 10th Avenue North	50,000	50,000	\$17,538	\$17,53
Sections of 45th Street	50,000	50,000	\$33,067	\$33,06
Sections of Lake Ida Road	50,000	50,000	\$6	\$
Sections of Lawrence Road	50,000	50,000	\$6	\$
Sections of Donald Ross Road	50,000	50,000	\$6	\$
Sections of Summit Blvd.	50,000	125,000	\$33,075	\$33,07
Subtotal for Striping :	2,300,000	2,375,000	\$1,326,501	\$1,326,50
Z90 - Department Reserves				
	0	2,039,649		
Engineering Department Reserves Subtotal for Department Reserves:	0 0 56,042,000	2,039,649 2,039,649 56,042,000	\$32,234,760	\$27,767,29
Engineering Department Reserves : Subtotal for Department Reserves : Total for Engineering:	0	2,039,649 56,042,000	\$32,234,760	\$27,767,29
Engineering Department Reserves Subtotal for Department Reserves : Fotal for Engineering: Faciliti	56,042,000	2,039,649 56,042,000	\$32,234,760	\$27,767,29
Engineering Department Reserves : Subtotal for Department Reserves : Total for Engineering:	56,042,000	2,039,649 56,042,000	\$32,234,760 \$29,283	
Engineering Department Reserves : Subtotal for Department Reserves : Fotal for Engineering: Faciliti G02 - General Government Facilities Four Points	56,042,000 es Development & Operation	2,039,649 56,042,000 S		\$25,26
Engineering Department Reserves Subtotal for Department Reserves : Total for Engineering: Faciliti G02 - General Government Facilities	56,042,000 es Development & Operation 450,000	2,039,649 56,042,000 \$	\$29,283	\$27,767,29 \$25,26 \$35,52 \$869,55
Engineering Department Reserves : Subtotal for Department Reserves : Fotal for Engineering: Faciliti G02 - General Government Facilities Four Points Countywide ADA Renovations Countywide Radio Replacement	56,042,000 es Development & Operation 450,000 250,000	2,039,649 56,042,000 S 450,000 250,000	\$29,283 \$60,301	\$25,26 \$35,52 \$869,5 8
Engineering Department Reserves : Subtotal for Department Reserves : Fotal for Engineering: Faciliti G02 - General Government Facilities Four Points Countywide ADA Renovations	56,042,000 es Development & Operation 450,000 250,000 870,000	2,039,649 56,042,000 \$ 450,000 250,000 869,557	\$29,283 \$60,301 \$869,559	\$25,26 \$35,52 \$869,5 8 \$60,30
Engineering Department Reserves : Subtotal for Department Reserves : Fotal for Engineering: Faciliti G02 - General Government Facilities Four Points Countywide ADA Renovations Countywide Radio Replacement Animal Care & Control	56,042,000 es Development & Operation 450,000 250,000 870,000 13,000,000	2,039,649 56,042,000 S 450,000 250,000 869,557 13,000,000	\$29,283 \$60,301 \$869,559 \$275,180	\$25,26 \$35,52
Engineering Department Reserves : Subtotal for Department Reserves : Fotal for Engineering: Faciliti G02 - General Government Facilities Four Points Countywide ADA Renovations Countywide Radio Replacement Animal Care & Control South County Admin Complex Redevelopment	56,042,000 es Development & Operation 450,000 250,000 870,000 13,000,000 3,000,000	2,039,649 56,042,000 \$ 450,000 250,000 869,557 13,000,000 3,000,000	\$29,283 \$60,301 \$869,559 \$275,180 \$362	\$25,26 \$35,52 \$869,5 2 \$60,30 \$36
Engineering Department Reserves : Subtotal for Department Reserves : Fotal for Engineering: Faciliti G02 - General Government Facilities Four Points Countywide ADA Renovations Countywide Radio Replacement Animal Care & Control South County Admin Complex Redevelopment Subtotal for General Government Facilities :	56,042,000 es Development & Operation 450,000 250,000 870,000 13,000,000 3,000,000	2,039,649 56,042,000 \$ 450,000 250,000 869,557 13,000,000 3,000,000	\$29,283 \$60,301 \$869,559 \$275,180 \$362	\$25,26 \$35,52 \$869,58 \$60,30 \$36 \$991,01
Engineering Department Reserves : Subtotal for Department Reserves : Solution of Engineering: Facilities Sour Points Countywide ADA Renovations Countywide Radio Replacement Animal Care & Control South County Admin Complex Redevelopment Subtotal for General Government Facilities : 102 - Housing Housing Units for Homeless, Extremely Low Income, & Low Income	56,042,000 es Development & Operation 450,000 250,000 870,000 13,000,000 3,000,000 17,570,000	2,039,649 56,042,000 \$ 450,000 250,000 869,557 13,000,000 3,000,000 17,569,557	\$29,283 \$60,301 \$869,559 \$275,180 \$362 \$1,234,686	\$25,26 \$35,52 \$869,5 8 \$60,30 \$36 \$991,0 1
Faciliti Faciliti Faciliti Faciliti Faciliti Faciliti Faciliti Faciliti Faciliti Faciliti Faciliti Facil	56,042,000 es Development & Operation 450,000 250,000 870,000 13,000,000 17,570,000	2,039,649 56,042,000 \$ 450,000 250,000 869,557 13,000,000 3,000,000 17,569,557	\$29,283 \$60,301 \$869,559 \$275,180 \$362 \$1,234,686	\$25,26 \$35,55 \$869,5 \$60,30 \$391,0
Engineering Department Reserves : Subtotal for Department Reserves : Faciliti G02 - General Government Facilities Four Points Countywide ADA Renovations Countywide Radio Replacement Animal Care & Control South County Admin Complex Redevelopment Subtotal for General Government Facilities : H02 - Housing Housing Units for Homeless, Extremely Low Income, & Low Income Central County Housing Resource Center Subtotal for Housing :	56,042,000 es Development & Operation 450,000 250,000 870,000 13,000,000 17,570,000 10,200,000 5,700,000	2,039,649 56,042,000 \$ 450,000 250,000 869,557 13,000,000 3,000,000 17,569,557	\$29,283 \$60,301 \$869,559 \$275,180 \$362 \$1,234,686 \$44,898 \$30,215	\$25,26 \$35,52 \$869,5 ! \$60,30 \$36 \$991,0 1
Engineering Department Reserves: Subtotal for Department Reserves: Faciliti Got - General Government Facilities Four Points Countywide ADA Renovations Countywide Radio Replacement Animal Care & Control South County Admin Complex Redevelopment Subtotal for General Government Facilities: HO2 - Housing Housing Units for Homeless, Extremely Low Income, & Low Income Central County Housing Resource Center Subtotal for Housing:	56,042,000 es Development & Operation 450,000 250,000 870,000 13,000,000 3,000,000 17,570,000 10,200,000 5,700,000 15,900,000	2,039,649 56,042,000 \$ 450,000 250,000 869,557 13,000,000 3,000,000 17,569,557 10,200,000 5,700,000 15,900,000	\$29,283 \$60,301 \$869,559 \$275,180 \$362 \$1,234,686 \$44,898 \$30,215 \$75,114	\$25,26 \$35,52 \$869,5 5 \$60,30 \$36 \$991,01 \$44,89 \$30,21 \$75,11
Engineering Department Reserves: Subtotal for Department Reserves: Fotal for Engineering: Faciliti G02 - General Government Facilities Four Points Countywide ADA Renovations Countywide Radio Replacement Animal Care & Control South County Admin Complex Redevelopment Subtotal for General Government Facilities: H02 - Housing Housing Units for Homeless, Extremely Low Income, & Low Income Central County Housing Resource Center	56,042,000 es Development & Operation 450,000 250,000 870,000 13,000,000 17,570,000 10,200,000 5,700,000	2,039,649 56,042,000 \$ 450,000 250,000 869,557 13,000,000 3,000,000 17,569,557	\$29,283 \$60,301 \$869,559 \$275,180 \$362 \$1,234,686 \$44,898 \$30,215	\$25,26 \$35,52 \$869,5 2 \$60,30 \$36



Description	Original Budget	Amended Budget	Committed Costs	Expended Costs
	Facilities Development & Operation	S		
S04 - Sheriff				
Radios Replacement	7,432,384	7,432,328	\$7,432,329	\$7,432,3
Vehicle Replacement	10,951,540	10,951,540	\$6,891,361	\$6,891,3
Subtotal for Sheriff :	18,383,924	18,383,868	\$14,323,690	\$14,323,6
S06 - Sheriff - FDO				
Evidence Building	21,336,540	21,336,540	\$19,524,400	\$9,453,4
Headquarters R&R	23,482,000	23,482,000	\$1,848,271	\$659,7
Main Detention Center Electronics	10,300,000	10,300,000	\$9,748,019	\$6,464,3
Lake Worth West Substation	1,213,460	1,213,460	\$6,161	\$6,464,3
Detention Center Facilities R/R (Phases 3-5)	33,000,000	33,000,000	\$7,552,270	\$6,986,7
Subtotal for Sheriff - FDO :	89,332,000	89,332,000	\$7,552,270 \$38,679,121	\$0,960,7 \$23,570,5
Z90 - Department Reserves FDO Department Reserves	0	499		
FDO Department Reserves	0	499		
Subtotal for Department Reserves :	0	499		
	154,185,624	499 154,185,624	\$67,136,307	\$43,814,6
			\$67,136,307	\$43,814,£
Total for Facilities Development & Operations:	154,185,624		\$67,136,307	\$43,814,9
Total for Facilities Development & Operations: A02 - Aquatic Facility Repair and Replacement	154,185,624		\$67,136,307 \$86,902	
Total for Facilities Development & Operations: A02 - Aquatic Facility Repair and Replacement Lake Lytal Pool Facility Replacement	154,185,624 Parks and Recreation	154,185,624		\$86,8
Total for Facilities Development & Operations: A02 - Aquatic Facility Repair and Replacement Lake Lytal Pool Facility Replacement Santaluces Pool Facility Renovation	154,185,624 Parks and Recreation 6,000,000	154,185,624 6,000,000	\$86,902	\$86,9 \$594,8
Subtotal for Department Reserves : Total for Facilities Development & Operations: A02 - Aquatic Facility Repair and Replacement Lake Lytal Pool Facility Replacement Santaluces Pool Facility Renovation Therapeutic Recreation Pool Resurfacing Aqua Crest Pool Facility Replacement	154,185,624 Parks and Recreation 6,000,000 850,000	6,000,000 850,000	\$86,902 \$605,346	\$86,5 \$594,5 \$5
Total for Facilities Development & Operations: A02 - Aquatic Facility Repair and Replacement Lake Lytal Pool Facility Replacement Santaluces Pool Facility Renovation Therapeutic Recreation Pool Resurfacing	154,185,624 Parks and Recreation 6,000,000 850,000 64,500	6,000,000 850,000 64,500	\$86,902 \$605,346 \$501	\$86,5 \$594,9 \$5 \$31,6
Total for Facilities Development & Operations: A02 - Aquatic Facility Repair and Replacement Lake Lytal Pool Facility Replacement Santaluces Pool Facility Renovation Therapeutic Recreation Pool Resurfacing Aqua Crest Pool Facility Replacement	154,185,624 Parks and Recreation 6,000,000 850,000 64,500 6,000,000	6,000,000 850,000 64,500 6,000,000	\$86,902 \$605,346 \$501 \$31,938	\$43,814,5 \$86,9 \$594,9 \$5 \$31,9 \$714,2
Total for Facilities Development & Operations: A02 - Aquatic Facility Repair and Replacement Lake Lytal Pool Facility Replacement Santaluces Pool Facility Renovation Therapeutic Recreation Pool Resurfacing Aqua Crest Pool Facility Replacement Subtotal for Aquatic Facility Repair and Replacement:	154,185,624 Parks and Recreation 6,000,000 850,000 64,500 6,000,000	6,000,000 850,000 64,500 6,000,000	\$86,902 \$605,346 \$501 \$31,938	\$86,6 \$594,9 \$8 \$31,9 \$714,2
Total for Facilities Development & Operations: A02 - Aquatic Facility Repair and Replacement Lake Lytal Pool Facility Replacement Santaluces Pool Facility Renovation Therapeutic Recreation Pool Resurfacing Aqua Crest Pool Facility Replacement Subtotal for Aquatic Facility Repair and Replacement: A04 - Asphalt Paving & Striping JPP Pathway Repairs	154,185,624 Parks and Recreation 6,000,000 850,000 64,500 6,000,000 12,914,500	6,000,000 850,000 64,500 6,000,000	\$86,902 \$605,346 \$501 \$31,938 \$724,687	\$86,9 \$594,9 \$5 \$31,9 \$714,2
Total for Facilities Development & Operations: A02 - Aquatic Facility Repair and Replacement Lake Lytal Pool Facility Replacement Santaluces Pool Facility Renovation Therapeutic Recreation Pool Resurfacing Aqua Crest Pool Facility Replacement Subtotal for Aquatic Facility Repair and Replacement: A04 - Asphalt Paving & Striping JPP Pathway Repairs Okeeheelee North Pathway Repairs	154,185,624 Parks and Recreation 6,000,000 850,000 64,500 6,000,000 12,914,500	6,000,000 850,000 64,500 6,000,000 12,914,500	\$86,902 \$605,346 \$501 \$31,938 \$724,687	\$86,8 \$594,9 \$5 \$31,9 \$714,2 \$50,6
Total for Facilities Development & Operations: A02 - Aquatic Facility Repair and Replacement Lake Lytal Pool Facility Replacement Bantaluces Pool Facility Renovation Therapeutic Recreation Pool Resurfacing Aqua Crest Pool Facility Replacement Subtotal for Aquatic Facility Repair and Replacement: A04 - Asphalt Paving & Striping JPP Pathway Repairs Okeeheelee North Pathway Repairs BASCR Pathway Repairs	154,185,624 Parks and Recreation 6,000,000 850,000 64,500 6,000,000 12,914,500	6,000,000 850,000 64,500 6,000,000 12,914,500 50,000 44,000 40,000	\$86,902 \$605,346 \$501 \$31,938 \$724,687	\$86,9 \$594,9 \$5 \$31,9 \$714,2 \$50,6 \$44,6
Total for Facilities Development & Operations: A02 - Aquatic Facility Repair and Replacement Lake Lytal Pool Facility Replacement Santaluces Pool Facility Renovation Therapeutic Recreation Pool Resurfacing Aqua Crest Pool Facility Replacement Subtotal for Aquatic Facility Repair and Replacement : A04 - Asphalt Paving & Striping JPP Pathway Repairs Okeeheelee North Pathway Repairs Okeeheelee Nature Center Pathway Repairs	154,185,624 Parks and Recreation 6,000,000 850,000 64,500 6,000,000 12,914,500 50,000 44,000 40,000	50,000 44,000 35,000 64,500 6,000,000 12,914,500	\$86,902 \$605,346 \$501 \$31,938 \$724,687 \$50,000 \$44,000	\$86,9 \$594,9 \$5 \$31,9 \$714,2 \$50,0 \$44,0 \$40,0 \$35,0
Total for Facilities Development & Operations: A02 - Aquatic Facility Repair and Replacement Lake Lytal Pool Facility Replacement Santaluces Pool Facility Renovation Therapeutic Recreation Pool Resurfacing Aqua Crest Pool Facility Replacement Subtotal for Aquatic Facility Repair and Replacement: A04 - Asphalt Paving & Striping JPP Pathway Repairs Dikeeheelee North Pathway Repairs BASCR Pathway Repairs Dikeeheelee Nature Center Pathway Repairs BASCR Dog Park Pathway Repairs	154,185,624 Parks and Recreation 6,000,000 850,000 64,500 6,000,000 12,914,500 50,000 44,000 40,000 35,000	50,000 44,000 40,000 35,000 25,000	\$86,902 \$605,346 \$501 \$31,938 \$724,687 \$50,000 \$44,000 \$40,000 \$35,000	\$86,9 \$594,9 \$5 \$31,9 \$714,2 \$50,0 \$44,0 \$35,0 \$25,0
Total for Facilities Development & Operations: A02 - Aquatic Facility Repair and Replacement Lake Lytal Pool Facility Replacement Santaluces Pool Facility Renovation Therapeutic Recreation Pool Resurfacing Aqua Crest Pool Facility Replacement Subtotal for Aquatic Facility Repair and Replacement: A04 - Asphalt Paving & Striping JIPP Pathway Repairs Dikeeheelee North Pathway Repairs BASCR Pathway Repairs Dikeeheelee Nature Center Pathway Repairs BASCR Dog Park Pathway Repairs Diver Park Pathway Repairs	154,185,624 Parks and Recreation 6,000,000 850,000 64,500 6,000,000 12,914,500 50,000 44,000 40,000 35,000 25,000	50,000 44,000 40,000 35,000 25,000 25,000	\$86,902 \$605,346 \$501 \$31,938 \$724,687 \$50,000 \$44,000 \$40,000 \$35,000 \$25,000	\$86,5 \$594,5 \$8 \$31,5 \$714,2 \$50,6 \$44,6 \$40,6 \$35,6 \$25,6 \$25,6
Total for Facilities Development & Operations: A02 - Aquatic Facility Repair and Replacement Lake Lytal Pool Facility Replacement Santaluces Pool Facility Renovation Therapeutic Recreation Pool Resurfacing Aqua Crest Pool Facility Replacement Subtotal for Aquatic Facility Repair and Replacement: A04 - Asphalt Paving & Striping JPP Pathway Repairs Okeeheelee North Pathway Repairs BASCR Pathway Repairs Okeeheelee Nature Center Pathway Repairs BASCR Dog Park Pathway Repairs Dyer Park Pathway Repairs Lake Ida Dog Park Pathway Repairs	154,185,624 Parks and Recreation 6,000,000 850,000 64,500 6,000,000 12,914,500 50,000 44,000 40,000 35,000 25,000 25,000	6,000,000 850,000 64,500 6,000,000 12,914,500 50,000 44,000 40,000 35,000 25,000 25,000	\$86,902 \$605,346 \$501 \$31,938 \$724,687 \$50,000 \$44,000 \$40,000 \$35,000 \$25,000	\$86,9 \$594,9 \$594,9 \$31,9 \$714,2 \$50,0 \$44,0 \$40,0 \$35,0 \$25,0 \$25,0 \$25,0
Total for Facilities Development & Operations: A02 - Aquatic Facility Repair and Replacement Lake Lytal Pool Facility Replacement Santaluces Pool Facility Renovation Therapeutic Recreation Pool Resurfacing Aqua Crest Pool Facility Replacement Subtotal for Aquatic Facility Repair and Replacement: A04 - Asphalt Paving & Striping JPP Pathway Repairs Okeeheelee North Pathway Repairs BASCR Pathway Repairs Okeeheelee Nature Center Pathway Repairs BASCR Dog Park Pathway Repairs Dyer Park Pathway Repairs Lake Ida Dog Park Pathway Repairs Glades Pioneer Pathway Repairs	154,185,624 Parks and Recreation 6,000,000 850,000 64,500 6,000,000 12,914,500 50,000 44,000 40,000 35,000 25,000 25,000 25,000	50,000 44,000 40,000 50,000 44,000 40,000 25,000 25,000 20,000	\$86,902 \$605,346 \$501 \$31,938 \$724,687 \$50,000 \$44,000 \$35,000 \$25,000 \$25,000 \$25,000	\$86,9 \$594,9 \$5 \$31,9
Total for Facilities Development & Operations: A02 - Aquatic Facility Repair and Replacement Lake Lytal Pool Facility Replacement Santaluces Pool Facility Renovation Therapeutic Recreation Pool Resurfacing Aqua Crest Pool Facility Replacement Subtotal for Aquatic Facility Repair and Replacement:	154,185,624 Parks and Recreation 6,000,000 850,000 64,500 6,000,000 12,914,500 50,000 44,000 40,000 35,000 25,000 25,000 25,000 20,000	50,000 44,000 25,000 25,000 20,000 16,000	\$86,902 \$605,346 \$501 \$31,938 \$724,687 \$50,000 \$44,000 \$35,000 \$25,000 \$25,000 \$25,000 \$20,000	\$86,94,9 \$594,9 \$50,1 \$714,2 \$50,6 \$44,6 \$40,6 \$35,6 \$25,6 \$25,6 \$25,6 \$20,6



Description	Original Budget	Amended Budget	Committed Costs	Expended Costs
	Parks and Recreation			
A04 - Asphalt Paving & Striping				
Nest Boynton Park Parking Lot Repairs	10,000	10,000	\$10,000	\$10,0
South Inlet Parking Lot Repairs	8,100	8,100	\$8,100	\$8,1
Ocean Inlet Pathway Repairs	7,000	7,000	\$7,000	\$7,0
Seminole Palms Parking Lot Repairs	6,000	5,851	\$5,851	\$5,8
South Bay Pathway Repairs	5,850	5,850	\$5,850	\$5,8
/eterans Parking Lot Repairs	5,000	5,000	\$5,001	\$5,0
Seminole Palms Pathway Repairs	4,000	4,000	\$4,000	\$4,0
lohn Stretch Roadway Reapirs	180,000	180,000	\$22	\$
Santaluces Pathway Repairs	65,000	65,000	\$65,000	
/eterans Park Pathway Repairs	45,000	45,000	\$5	
Vest Boynton Park Pathway (Asphalt)	20,000	20,000	\$2	
Subtotal for Asphalt Paving & Striping :	658,950	658,801	\$413,831	\$333,8
A06 - Athletic Field Renovations				
West Boynton Park Athletic Field Renovation	2,000,000	988,342	\$2,372	\$2,2
Buttonwood Park Athletic Field Renovation	1,500,000	11,658	\$11,658	\$11,6
Oyer Park Athletic Field Renovation	6,000,000	6,000,000	\$2,725	\$7
Caloosa Park Athletic Field Renovation	4,000,000	4,000,000	\$1,535	\$7
IPP Athletic Field Renovation	3,220,000	3,220,000	\$389	\$3
oggers Run Park Athletic Field Renovation	3,200,000	3,200,000	\$1,187	\$3
Subtotal for Athletic Field Renovations :	19,920,000	17,420,000	\$19,866	\$16, [,]
306 - Bridge or Boardwalk Replacement				
BASCR Nature Trail Boardwalk Replacement	225,000	225,000	\$225,000	\$198,0
	60,000	223,000 0	\$223,000	φ190,0
Dubois Park Pedestrian Bridge Deck Replacement Beach Access Dune Crossover and Dock Repair and Replacement	75,000	75,000	\$50,008	\$25,7
Subtotal for Bridge or Boardwalk Replacement :	360,000	300,000	\$275,009	\$223,8
E02 - Existing Park Redevelopment or Expansion				
Bert Winters Park Redevelopment	200,000	200,000	\$2,028	\$2,0
Samuel Friedland District Park Expansion	3,000,000	3,000,000	\$362	\$3
Nestgate Park Restroom and Athletic Field Renovation	250,000	250,000	\$434	\$4
Subtotal for Existing Park Redevelopment or Expansion :	3,450,000	3,450,000	\$2,824	\$2,8
F02 - Fencing Replacement				
Countywide Fencing Replacement	70,000	70,000	\$8	
Subtotal for Fencing Replacement :	70,000	70,000	\$8	





Description	Original Budget	Amended Budget	Committed Costs	Expended Costs
	Parks and Recreation			
F04 - Fresh Water Boat Ramps				
JPP Boat Ramp Replacement	400,000	400,000	\$48	\$4
Subtotal for Fresh Water Boat Ramps :	400,000	400,000	\$48	\$4
G04 - Group Pavilion Replacement				
Jupiter Island Pavilion Replacement	150,000	150,000	\$695	\$69
Lake Biwa Pavilion Replacement	300,000	300,000	\$36	\$
Subtotal for Group Pavilion Replacement :	450,000	450,000	\$732	\$73
N02 - New Park Development				
Community Park New Development	1,000,000	1,000,000	\$126,886	\$88,3
Subtotal for New Park Development :	1,000,000	1,000,000	\$126,886	\$88,3
P02 - Parking Lot Lighting Replacement				
Ocean Inlet Park Street and Parking Lot Light Replacement	84,000	84,000	\$10,196	\$4,3
Jupiter Farms Parking Lot Light Replacement	60,000	60,000	\$13,424	\$5,5
Subtotal for Parking Lot Lighting Replacement :	144,000	144,000	\$36,335	\$15,5
P06 - Playground Replacement				
JPP Osborne Boundless Playground Surface Replacement	175,000	166,839	\$166,839	\$166,8
Playground Replacement Countywide FY17	398,750	555,500	\$475,608	\$54,2
West Boynton Park Playground Surface Replacement	85,000	77,052	\$77,052	\$77,0
Lake Lytal Park Activity Building Playground Replacement	77,750	77,750	\$77,750	\$77,7
Playground Replacement Countywide FY18	812,000	2,401,750	\$25,362	\$25,1
Playground Replacement Countywide FY19	421,500	375,000	\$2,114	\$2,1
West Boynton Skate Park Repair and Renovation	150,000	150,000	\$150,000	\$150,0
BASCR Boundless Playground Surface Replacement	100,000 40,000	100,000	\$82,256 \$15,984	\$82,2 \$15,9
Limestone Creek ADA Playground Surface Replacement Subtotal for Playground Replacement:	2,260,000	<i>15,984</i> 3,919,875	\$1,072,965	\$651,3
P08 - Public Building Repair Replacement & Expansion				
Sunset Cove Amphitheater Sound System Replacement	150,000	150,000	\$3,216	\$3,2
JBE Barn Painting and Rust Treatment	250,000	250,000	\$3,216 \$1,159	\$3,2 \$1,1
JBE Sound System Replacement	120,000	120,000	\$114,109	\$1,13,4
	60,000	60,000	\$8,573	\$8,5
Ocean Rescue Wooden Guard Tower Repair and Renovation				



Description	Original Budget	Amended Budget	Committed Costs	Expended Costs
Pa	rks and Recreation			
P08 - Public Building Repair Replacement & Expansion				
Dubois Park Var Historic Building Repair and Renovation	250,000	250,000	\$30	\$3
Ocean Inlet Park and Marina Renovation and Expansion	0	2,500,000	\$406,811	\$256,38
Subtotal for Public Building Repair Replacement & Expansion :	1,610,000	4,110,000	\$533,992	\$382,90
R02 - Restroom Replacement				
Kreusler Park Restroom Replacement-	200,000	200,000	\$79,070	\$79,07
Subtotal for Restroom Replacement :	200,000	200,000	\$79,070	\$79,07
S02 - Sanitary Sewer/Septic Systems				
Canal Point Community Center Septic System Replacement	50,000	50,000	\$35,648	\$38
Loxahatchee Groves Septic System Replacement	50,000	50,000	\$26,620	\$26,6
ake Ida West Park Septic System Replacement	150,000	150,000	\$695	\$6
Juno Park Septic System Replacement	50,000	50,000	\$50,001	\$2
Jupiter Farms Park Septic System Replacement	50,000	50,000	\$232	\$2
Okeeheelee Caretaker Septic System Replacement	50,000	50,000	\$232	\$2
Triangle Park Septic System Replacement	50,000	20,023	\$20,024	\$20,0
Caloosa Park Septic System Replacement	100,000	100,000	\$12	\$
Gulfstream Park Septic System Replacement	100,000	100,000	\$12	\$
Duncan Padget Maintenance Office Septic System Replacement	50,000	50,000	\$6	
Veterans Park Irrigation Well Replacement	0	24,262	\$24,262	\$24,2
Subtotal for Sanitary Sewer/Septic Systems :	700,000	694,285	\$157,744	\$72,7
S10 - Sport Court Replacement/ Resurfacing				
Haverhill Park Racquetball Court Replacement	270,000	286,251	\$1,252	\$1,2
Cabana Colony Basketball Court Resurfacing	12,000	12,000	\$12,000	\$12,0
West Jupiter Park Basketball Court Resurfacing	20,000	20,000	\$20,000	\$20,0
Caloosa Park Racquetball Court Replacement	658,647	658,647	\$80	\$25,5
Subtotal for Sport Court Replacement/ Resurfacing :	960,647	976,898	\$33,331	\$33,3
S12 - Sports Lighting Replacement				
Sports Lighting Replacement Countywide FY17	4,200,000	4,200,000	\$155,620	\$136,0
Sports Lighting Replacement Countywide FY18	1,200,000	1,200,000	\$8,137	\$8,1
Sports Lighting Replacement Countywide FY19	200,000	200,000	\$1,672	\$0,1 \$1,6
Sports Lighting Replacement Countywide FY20	1,300,000	1,300,000	\$1,072	\$1,0
Subtotal for Sports Lighting Replacement :	6,900,000	6,900,000	\$165,586	\$146,0





Appropriated - Detailed

Description	Original Budget	Amended Budget	Committed Costs	Expended Costs
Parks and	d Recreation			
Z90 - Department Reserves				
Parks Department Reserves	0	89,738		
Subtotal for Department Reserves :	0	89,738		
Total for Parks and Recreation:	51,998,097	53,698,097	\$3,642,914	\$2,760,905
Iotal for Parks and Recreation:	51,996,097	53,686,097	\$3,642,914	\$2,760,905
Pro	ogram			
Z90 - Department Reserves				
Program Reserves	0	0		
Subtotal for Department Reserves :	0	0		
Total for Program:	0	0		
Grand Totals:	262,225,721	263,925,721	\$104,180,780	\$74,480,960