

Palm Beach County Infrastructure Sales Tax Program

Appropriated - Detailed

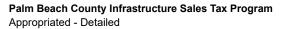
Data Date: 11/21/2019

IST FUNDING THROUGH CURRENT FISCAL YEAR ONLY

Description	Original Budget	Amended Budget	Committed Costs	Expended Costs			
Engineering							
B04 - Bridge Modifications							
Smith Sundy Rd. over LWDD Lat. 33 Canal	600,000	600,000	\$192,769	\$120,94			
Palm Beach Lakes Blvd over FEC R/R	1,500,000	1,500,000	\$49,914	\$34,90			
Lake Osborne Dr. over Lake Bass Canal	600,000	600,000	\$319,223	\$103,67			
Subtotal for Bridge Modifications :	2,700,000	2,700,000	\$561,906	\$259,52			
B08 - Bridge Replacements							
Prairie Rd. over LWDD Lat. 8 Canal	600,000	600,000	\$169,332	\$140,56			
Kudza Rd. over LWDD Lat. 8 Canal	700,000	700,000	\$128,823	\$113,44			
Prosperity Farms Rd. over SFWMD C-17 Canal	500,000	500,000	\$494,290	\$13,20			
Belvedere Rd over E-3 canal	450,000	450,000	\$361,979	\$12,83			
Wabasso Dr. over LWDD Lat. 2 Canal	150,000	150,000	\$134,848	\$22,86			
CR 880 (Old SR 80) Over C-51 Canal	2,700,000	2,700,000	\$0	:			
Florida Mango Rd. over LWDD Lat. 8 Canal	700,000	700,000	\$0	;			
Congress Ave. over PBC Lat. 2 Canal	200,000	200,000	\$15,874	\$5,80			
Sam Senter Rd. over Ocean Canal (SFWMD Lat. 13 Canal)	150,000	150,000	\$6,526	\$6,52			
Congress Ave. over LWDD Lat. 24 Canal	150,000	150,000	\$127,760	\$10,69			
6th Ave. So. over Lake Osborne (LWDD E-4 Canal)(S Br/ East bound)	6,000,000	6,000,000	\$0	5			
Florida Mango Rd. over LWDD Lat. 9 Canal	700,000	700,000	\$0	\$			
Subtotal for Bridge Replacements :	13,000,000	13,000,000	\$1,439,432	\$325,93			
C02 - CR 880 Canal Bank Stabilization							
CR 880 Canal Bank Stabilization	3,000,000	3,000,000	\$2,551,136	\$2,319,93			
Subtotal for CR 880 Canal Bank Stabilization :	3,000,000	3,000,000	\$2,551,136	\$2,319,93			
D02 - Drainage (Pipe Replacements)							
Sections of Kirk Road	500,000	413,014	\$413,014	\$413,0			
Various other locations Countywide	500,000	500,000	\$444,628	\$444,62			
Sections of Randolph Siding Rd.	300,000	300,000	\$92,775	\$92,77			
Sections of Indiantown Road Pipe	200,000	149,566	\$149,567	\$149,5			
Subtotal for Drainage (Pipe Replacements) :	1,500,000	1,362,580	\$1,099,984	\$1,099,9			


D04 - Drainage Improvements

 Prolog Converge
 Printed on: 12/4/2019
 Palm_Beach
 Page 1





Description	Original Budget	Amended Budget	Committed Costs	Expended Costs
	Engineering			
D04 - Drainage Improvements				
A1A from US1 to Donald Ross	100,000	100,000	\$1,656	\$1,656
Congress Ave. north of Linton Blvd.	100,000	100,000	\$0	\$0
Subtotal for Drainage Improvements :	200,000	200,000	\$1,656	\$1,656
P04 - Pathways				
Hood Road from Briarlake Dr. to W. of Turnpike	200,000	200,000	\$65,668	\$41,018
Subtotal for Pathways :	200,000	200,000	\$65,668	\$41,018
R04 - Resurfacing				
Woolbright Road from Military Trail to Lawrence Road	1,000,000	792,152	\$792,153	\$792,153
Military Trail from PGA Blvd. to Donald Ross Rd.	1,800,000	1,576,226	\$1,576,226	\$1,576,226
Gun Club Rd. from Jog Rd. to Congress Ave.	1,400,000	841,011	\$841,011	\$841,01
Haverhill Rd.from Okeechobee Blvd. to Roebuck Rd.	1,200,000	707,123	\$707,123	\$707,12
Lantana Rd. from west of SR7 to Turnpike	900,000	850,873	\$850,873	\$850,87
CR A1A from Donald Ross Rd. to Marcinski	300,000	237,996	\$237,997	\$237,99
CR 880	1,200,000	1,200,000	\$856,478	\$835,83
Brown's Farms Road	800,000	800,000	\$598,847	\$580,26
Military Tr. from Hypoluxo Rd. to Lake Worth Rd.	2,200,000	1,782,687	\$1,782,688	\$1,782,68
Lawerence Rd. from Boynton Beach Blvd. to Lantana Rd.	1,600,000	1,850,000	\$1,691,733	\$1,691,73
Northlake Blvd. from Military Trail to Beeline Hwy.	1,500,000	1,296,344	\$1,296,344	\$1,296,34
Okeechobee Blvd. from Sem. Pratt Whitney Rd to Royal Palm Beach Blvd.	1,500,000	1,174,063	\$1,174,063	\$1,174,06
Military Trail from County Line to Palmetto Park Rd	900,000	572,987	\$572,987	\$572,98
Summit Blvd from Military Tr to Congress Ave.	700,000	574,408	\$574,408	\$574,40
Congress Ave. from Miner Rd. to south of Hypoluxo Rd.	600,000	455,403	\$455,402	\$455,40
Golf Road from Military Trail to Congress Ave.	600,000	688,717	\$688,717	\$688,58
Congress Ave. from Lake Ida Rd. to Summit Dr.	500,000	498,454	\$498,453	\$498,45
Cannon Gate (residential roads)	400,000	238,477	\$238,478	\$238,47
Duda Extension from C.R. 880 to Gator Blvd.	300,000	212,005	\$212,006	\$212,00
Sam Center Rd. from C.R. 880 to Gator Blvd.	200,000	181,890	\$181,890	\$181,89
Community Dr. from Haverhill Rd. to Military Trail	200,000	187,044	\$187,044	\$187,04
Pratt Whitney Rd. from Indiantown Rd. to north County line	200,000	133,066	\$133,066	\$133,00
Old Boynton Rd. from Knuth Rd. to Congress Ave.	200,000	192,013	\$192,013	\$192,01
Randolph Siding Rd. from 110th to Jupiter Farms Rd.	200,000	143,770	\$143,771	\$143,77
log Road from Lake Ida Rd to Boynton Beach Blvd	1,800,000	2,200,000	\$2,190,622	\$2,190,62
SW 18th St. from SR7 to Boca Rio Rd.	900,000	900,000	\$817,091	\$814,37
antana Rd from I-95 to US-1	500,000	500,000	\$2,437	\$2,43
Pinehurst Dr. from Lake Worth Rd. to Forest Hill Blvd.	500,000	575,000	\$529,274	\$521,48
Jog Rd. from Summit Blvd to Gun Club Rd.	400,000	480,000	\$439,654	\$370,07
Frederick Small Rd from Central Blvd. to Military Trail	300,000	300,000	\$279,248	\$256,44
Woolbright Rd. from Lawerence Rd to Congress Ave.	200,000	200,000	\$198,295	\$198,29
Frederick Small Rd. from Military Trail to Palmwood Rd.	200,000	280,000	\$275,056	\$260,87
Northtree (residential roads)	200,000	195,062	\$195,061	\$195,06





Description	Original Budget	Amended Budget	Committed Costs	Expended Costs
	Engineering			
R04 - Resurfacing				
Lyons Rd from Hillsboro Canal to Boca Lago Blvd.	1,000,000	1,000,000	\$0	\$
ake Ida Rd from Congress Ave to Swinton Ave.	700,000	700,000	\$0	5
Okeechobee Blvd from Royal Palm Beach Blvd. to Wildcat Way	700,000	700,000	\$0	:
High Ridge Road from Hypoluxo Rd to Lake Osbourne Dr	400,000	400,000	\$385,000	:
Central Blvd. from Indian Creek Parkway to Indiantown Rd.	300,000	300,000	\$287,000	
Boca Rio Rd. from S.W. 18th St. to Glades Rd.	300,000	300,000	\$0	
Prosperity Farms Rd. from Northlake Blvd. to Alamanda Dr.	200,000	200,000	\$0	
Subtotal for Resurfacing :	29,000,000	26,416,771	\$22,082,511	\$21,254,0
608 - Signals and Signal Systems				
Boynton Beach Blvd. & Seacrest Blvd.	400,000	400,000	\$71,435	\$1,9
Blue Heron Blvd. & Riviera FS # 2	400,000	400,000	\$45,570	\$15,9
/ideo Detection (80 +/- intersection)	200,000	200,000	\$199,000	\$199,0
School Zone System Upgrade	0	500,000	\$497,780	\$497,7
	1,000,000			
Subtotal for Signals and Signal Systems :	1,000,000	1,500,000	\$813,786	\$714,7
S14 - Street Lighting				
Street Lighting LED Replacements Countywide FY18	1,950,000	1,950,000	\$433,904	\$195,2
Street Lighting LED Replacements Countywide FY19	820,000	820,000	\$4,085	\$4,0
Belvedere Homes	180,000	180,000	\$878	\$8
San Castle	180,000	180,000	\$0	
Street Lighting LED Replacements Countywide FY20	12,000	12,000	\$152	\$1
SR-7 (Whitehorse Dr. to Hypoluxo Rd.)	0	106,000	\$19,600	\$3
Subtotal for Street Lighting :	3,142,000	3,248,000	\$458,618	\$200,7
S16 - Striping				
Sections of Jog Road	350,000	350,000	\$341,332	\$341,3
Sections of Military Trail	200,000	200,000	\$136,687	\$136,6
Sections of Congress Avenue	100,000	100,000	\$67,559	\$130,0 \$67,5
Sections of Gateway Blvd.	100,000	100,000	\$76,915	\$76,9
Sections of Seacrest Blvd.	100,000	100,000	\$76,915 \$31,589	\$76,8 \$31,5
Sections of Old Dixie Hwy.	50,000	50,000	\$31,569 \$16,285	\$31,5 \$16,2
Sections of Clint Moore Road	50,000	50,000	\$34,182	\$10,2
Sections of Hagen Ranch Road	50,000	50,000	\$49,596 \$20,353	\$49,5
Sections of Palm Beach Lakes Blvd.	50,000	50,000	\$29,252 \$133,670	\$29,2 \$133.6
Sections of Lyons Road	200,000	200,000	\$133,670	\$133,6
Sections of Haverhill Road	100,000	100,000	\$45,424	\$45,4
Sections of Belvedere Road	100,000	100,000	\$23,128	\$23,1
Sections of Yamato Road	125,000	125,000	\$73,501	\$73,5

Palm Beach County Infrastructure Sales Tax Program Appropriated - Detailed



Prolog Converge

Printed on: 12/4/2019

Palm_Beach

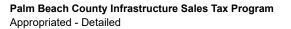
Page 4

Description	Original Budget	Amended Budget	Committed Costs	Expended Costs
	Engineering			
S16 - Striping				
Sections of Palmetto Park Road	75,000	75,000	\$52,683	\$52,68
Sections of Hypoluxo Road	75,000	75,000	\$66,843	\$66,84
Sections of Australian Avenue	75,000	75,000	\$13,540	\$13,54
Sections of Lantana Road	75,000	75,000	\$348	\$34
Sections of Okeechobee Blvd.	50,000	50,000	\$44,721	\$44,72
Sections of 10th Avenue North	50,000	50,000	\$17,538	\$17,53
Sections of 45th Street	50,000	50,000	\$33,067	\$33,06
Sections of Lake Ida Road	50,000	50,000	\$0	\$
Sections of Lawrence Road	50,000	50,000	\$0	\$
Sections of Donald Ross Road	50,000	50,000	\$0	\$
Sections of Summit Blvd.	50,000	125,000	\$33,069	\$33,06
Subtotal for Striping :	2,300,000	2,375,000	\$1,326,465	\$1,326,40
Z90 - Department Reserves				
	0	2 039 649		
Engineering Department Reserves	0	2,039,649 2,039,649		
Engineering Department Reserves Subtotal for Department Reserves :		, ,	\$30,401,162	\$27,544,1
Engineering Department Reserves : Subtotal for Department Reserves : Total for Engineering:	0	2,039,649	\$30,401,162	\$27,544,13
Z90 - Department Reserves Engineering Department Reserves : Subtotal for Department Reserves : Total for Engineering: Facilities G02 - General Government Facilities	56,042,000	2,039,649	\$30,401,162	\$27,544,1 :
Engineering Department Reserves Subtotal for Department Reserves: Total for Engineering: Facilities	56,042,000	2,039,649		
Engineering Department Reserves : Subtotal for Department Reserves : Fotal for Engineering: Facilities G02 - General Government Facilities Four Points	56,042,000 Development & Operation	2,039,649 56,042,000	\$30,401,162 \$29,283 \$60,301	\$25,26
Engineering Department Reserves Subtotal for Department Reserves : Total for Engineering: Facilities G02 - General Government Facilities	56,042,000 Development & Operation 450,000	2,039,649 56,042,000 \$	\$29,283	\$27,544,1 : \$25,26 \$29,22 \$869,5 :
Engineering Department Reserves : Subtotal for Department Reserves : Fotal for Engineering: Facilities G02 - General Government Facilities Four Points Countywide ADA Renovations Countywide Radio Replacement	56,042,000 Development & Operation 450,000 250,000	2,039,649 56,042,000 S 450,000 250,000	\$29,283 \$60,301	\$25,20 \$29,20 \$869,5
Engineering Department Reserves : Subtotal for Department Reserves : Total for Engineering: Facilities G02 - General Government Facilities Four Points Countywide ADA Renovations	56,042,000 Development & Operation 450,000 250,000 870,000	2,039,649 56,042,000 \$ 450,000 250,000 869,557	\$29,283 \$60,301 \$869,559	\$25,26 \$29,22
Engineering Department Reserves : Subtotal for Department Reserves : Fotal for Engineering: Facilities G02 - General Government Facilities Four Points Countywide ADA Renovations Countywide Radio Replacement Animal Care & Control	56,042,000 Development & Operation 450,000 250,000 870,000 13,000,000	2,039,649 56,042,000 \$ 450,000 250,000 869,557 13,000,000	\$29,283 \$60,301 \$869,559 \$245,863	\$25,26 \$29,22 \$869,5 \$30,98
Engineering Department Reserves : Subtotal for Department Reserves : Fotal for Engineering: Facilities G02 - General Government Facilities Four Points Countywide ADA Renovations Countywide Radio Replacement Animal Care & Control South County Admin Complex Redevelopment	56,042,000 Development & Operation 450,000 250,000 870,000 13,000,000 3,000,000	2,039,649 56,042,000 \$ 450,000 250,000 869,557 13,000,000 3,000,000	\$29,283 \$60,301 \$869,559 \$245,863 \$0	\$25,26 \$29,22 \$869,5 \$30,98
Engineering Department Reserves: Subtotal for Department Reserves: Fotal for Engineering: Facilities G02 - General Government Facilities Four Points Countywide ADA Renovations Countywide Radio Replacement Animal Care & Control South County Admin Complex Redevelopment Subtotal for General Government Facilities:	56,042,000 Development & Operation 450,000 250,000 870,000 13,000,000 3,000,000 17,570,000	2,039,649 56,042,000 \$ 450,000 250,000 869,557 13,000,000 3,000,000 17,569,557	\$29,283 \$60,301 \$869,559 \$245,863 \$0 \$1,205,007	\$25,26 \$29,25 \$869,5 \$30,96 \$
Engineering Department Reserves: Subtotal for Department Reserves: Fotal for Engineering: Facilities G02 - General Government Facilities Four Points Countywide ADA Renovations Countywide Radio Replacement Animal Care & Control South County Admin Complex Redevelopment Subtotal for General Government Facilities: H02 - Housing Housing Units for Homeless, Extremely Low Income, & Low Income	56,042,000 Development & Operation 450,000 250,000 870,000 13,000,000 17,570,000	2,039,649 56,042,000 \$ 450,000 250,000 869,557 13,000,000 3,000,000 17,569,557	\$29,283 \$60,301 \$869,559 \$245,863 \$0 \$1,205,007	\$25,26 \$29,27 \$869,5 \$30,96 \$ \$955,0 5
Engineering Department Reserves: Subtotal for Department Reserves: Fotal for Engineering: Facilities G02 - General Government Facilities Four Points Countywide ADA Renovations Countywide Radio Replacement Animal Care & Control South County Admin Complex Redevelopment Subtotal for General Government Facilities: H02 - Housing Housing Units for Homeless, Extremely Low Income, & Low Income Central County Housing Resource Center	56,042,000 Development & Operation 450,000 250,000 870,000 13,000,000 3,000,000 17,570,000	2,039,649 56,042,000 \$ 450,000 250,000 869,557 13,000,000 3,000,000 17,569,557	\$29,283 \$60,301 \$869,559 \$245,863 \$0 \$1,205,007	\$25,20 \$29,20 \$869,5 \$30,90
Engineering Department Reserves: Subtotal for Department Reserves: Fotal for Engineering: Facilities Go2 - General Government Facilities Four Points Countywide ADA Renovations Countywide Radio Replacement Animal Care & Control South County Admin Complex Redevelopment Subtotal for General Government Facilities: H02 - Housing Housing Units for Homeless, Extremely Low Income, & Low Income Central County Housing Resource Center	56,042,000 Development & Operation 450,000 250,000 870,000 13,000,000 3,000,000 17,570,000	2,039,649 56,042,000 8 450,000 250,000 869,557 13,000,000 3,000,000 17,569,557	\$29,283 \$60,301 \$869,559 \$245,863 \$0 \$1,205,007	\$25,20 \$29,20 \$869,5 \$30,90 \$955,0
Engineering Department Reserves : Subtotal for Department Reserves : Facilities Goz - General Government Facilities Four Points Countywide ADA Renovations Countywide Radio Replacement Animal Care & Control South County Admin Complex Redevelopment Subtotal for General Government Facilities : HO2 - Housing Housing Units for Homeless, Extremely Low Income, & Low Income Central County Housing Resource Center Subtotal for Housing :	56,042,000 Development & Operation 450,000 250,000 870,000 13,000,000 3,000,000 17,570,000	2,039,649 56,042,000 8 450,000 250,000 869,557 13,000,000 3,000,000 17,569,557	\$29,283 \$60,301 \$869,559 \$245,863 \$0 \$1,205,007	\$25,20 \$29,20 \$869,5 \$30,90 \$955,0
Engineering Department Reserves : Subtotal for Department Reserves : Fotal for Engineering: Facilities G02 - General Government Facilities Four Points Countywide ADA Renovations Countywide Radio Replacement Animal Care & Control South County Admin Complex Redevelopment Subtotal for General Government Facilities :	56,042,000 Development & Operation 450,000 250,000 870,000 13,000,000 3,000,000 17,570,000	2,039,649 56,042,000 8 450,000 250,000 869,557 13,000,000 3,000,000 17,569,557	\$29,283 \$60,301 \$869,559 \$245,863 \$0 \$1,205,007	\$25,20 \$29,20 \$869,5 \$30,90 \$955,0

Palm Beach County Infrastructure Sales Tax Program Appropriated - Detailed

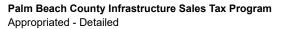


Description	Original Budget	Amended Budget	Committed Costs	Expended Costs
Facilities	s Development & Operation	ıs		
S04 - Sheriff				
Radios Replacement	7,432,384	7,432,328	\$7,432,329	\$7,432,32
/ehicle Replacement	10,951,540	10,951,540	\$6,679,054	\$6,679,054
Subtotal for Sheriff :	18,383,924	18,383,868	\$14,111,383	\$14,111,38
S06 - Sheriff - FDO				
Evidence Building	21,336,540	21,336,540	\$19,508,733	\$6,847,942
Headquarters R&R	23,482,000	23,482,000	\$1,785,595	\$639,86
Main Detention Center Electronics	10,300,000	10,300,000	\$9,742,989	\$6,179,53
_ake Worth West Substation	1,213,460	1,213,460	\$5,917	\$5,91
Detention Center Facilities R/R (Phases 3-5)	33,000,000	33,000,000	\$7,892,897	\$6,970,25
Subtotal for Sheriff - FDO :	89,332,000	89,332,000	\$38,936,130	\$20,643,51
Z90 - Department Reserves				
FDO Department Reserves	0	499		
Subtotal for Department Reserves :	0	499		
Fotal for Facilities Development & Operations:	154,185,624	154,185,624	\$67,123,603	\$40,060,32
		154,185,624	\$67,123,603	\$40,060,32
F	154,185,624 Parks and Recreation	154,185,624	\$67,123,603	\$40,060,32
F A02 - Aquatic Facility Repair and Replacement	Parks and Recreation			
FA02 - Aquatic Facility Repair and Replacement Lake Lytal Pool Facility Replacement	Parks and Recreation 6,000,000	6,000,000	\$86,902	\$86,90
FA02 - Aquatic Facility Repair and Replacement Lake Lytal Pool Facility Replacement Santaluces Pool Facility Renovation	Parks and Recreation 6,000,000 850,000	6,000,000 850,000	\$86,902 \$605,346	\$86,90 \$594,94
A02 - Aquatic Facility Repair and Replacement Lake Lytal Pool Facility Replacement Santaluces Pool Facility Renovation Therapeutic Recreation Pool Resurfacing	Parks and Recreation 6,000,000 850,000 64,500	6,000,000 850,000 64,500	\$86,902 \$605,346 \$501	\$86,90 \$594,94 \$50
A02 - Aquatic Facility Repair and Replacement Lake Lytal Pool Facility Replacement Santaluces Pool Facility Renovation	Parks and Recreation 6,000,000 850,000	6,000,000 850,000	\$86,902 \$605,346	\$40,060,32 \$86,90 \$594,94 \$50 \$30,72 \$713,07
A02 - Aquatic Facility Repair and Replacement Lake Lytal Pool Facility Replacement Santaluces Pool Facility Renovation Therapeutic Recreation Pool Resurfacing Aqua Crest Pool Facility Replacement	Parks and Recreation 6,000,000 850,000 64,500 6,000,000	6,000,000 850,000 64,500 6,000,000	\$86,902 \$605,346 \$501 \$30,727	\$86,90 \$594,94 \$50 \$30,72
A02 - Aquatic Facility Repair and Replacement Lake Lytal Pool Facility Replacement Santaluces Pool Facility Renovation Therapeutic Recreation Pool Resurfacing Aqua Crest Pool Facility Replacement Subtotal for Aquatic Facility Repair and Replacement:	Parks and Recreation 6,000,000 850,000 64,500 6,000,000	6,000,000 850,000 64,500 6,000,000	\$86,902 \$605,346 \$501 \$30,727	\$86,90 \$594,94 \$50 \$30,72
A02 - Aquatic Facility Repair and Replacement ake Lytal Pool Facility Replacement Santaluces Pool Facility Renovation Therapeutic Recreation Pool Resurfacing Aqua Crest Pool Facility Replacement Subtotal for Aquatic Facility Repair and Replacement :	Parks and Recreation 6,000,000 850,000 64,500 6,000,000 12,914,500	6,000,000 850,000 64,500 6,000,000 12,914,500	\$86,902 \$605,346 \$501 \$30,727 \$723,477	\$86,90 \$594,94 \$50 \$30,72 \$713,07
A02 - Aquatic Facility Repair and Replacement ake Lytal Pool Facility Replacement Santaluces Pool Facility Renovation Therapeutic Recreation Pool Resurfacing Aqua Crest Pool Facility Replacement Subtotal for Aquatic Facility Repair and Replacement : A04 - Asphalt Paving & Striping IPP Pathway Repairs Okeeheelee North Pathway Repairs	Parks and Recreation 6,000,000 850,000 64,500 6,000,000 12,914,500	6,000,000 850,000 64,500 6,000,000 12,914,500	\$86,902 \$605,346 \$501 \$30,727 \$723,477	\$86,90 \$594,94 \$50 \$30,72 \$713,07
A02 - Aquatic Facility Repair and Replacement ake Lytal Pool Facility Replacement cantaluces Pool Facility Renovation Therapeutic Recreation Pool Resurfacing aqua Crest Pool Facility Replacement Subtotal for Aquatic Facility Repair and Replacement : A04 - Asphalt Paving & Striping APP Pathway Repairs Cheeheelee North Pathway Repairs Cheeheelee North Pathway Repairs Cheeheelee North Pathway Repairs	Parks and Recreation 6,000,000 850,000 64,500 6,000,000 12,914,500 50,000 44,000	6,000,000 850,000 64,500 6,000,000 12,914,500 50,000 44,000	\$86,902 \$605,346 \$501 \$30,727 \$723,477	\$86,90 \$594,94 \$50 \$30,72 \$713,07
A02 - Aquatic Facility Repair and Replacement ake Lytal Pool Facility Replacement Santaluces Pool Facility Renovation Therapeutic Recreation Pool Resurfacing Aqua Crest Pool Facility Replacement Subtotal for Aquatic Facility Repair and Replacement : A04 - Asphalt Paving & Striping APP Pathway Repairs Disceheelee North Pathway Repairs Disceheelee Nature Center Pathway Repairs	Parks and Recreation 6,000,000 850,000 64,500 6,000,000 12,914,500 50,000 44,000	6,000,000 850,000 64,500 6,000,000 12,914,500 50,000 44,000 40,000 35,000	\$86,902 \$605,346 \$501 \$30,727 \$723,477 \$50,000 \$44,000	\$86,90 \$594,94 \$50 \$30,72 \$713,07 \$50,00 \$44,00 \$40,00
A02 - Aquatic Facility Repair and Replacement ake Lytal Pool Facility Replacement Bantaluces Pool Facility Renovation Therapeutic Recreation Pool Resurfacing Aqua Crest Pool Facility Replacement Bubtotal for Aquatic Facility Repair and Replacement : A04 - Asphalt Paving & Striping APP Pathway Repairs Dikeeheelee North Pathway Repairs Dikeeheelee Nature Center Pathway Repairs BASCR Dog Park Pathway Repairs	Parks and Recreation 6,000,000 850,000 64,500 6,000,000 12,914,500 50,000 44,000 40,000 35,000	6,000,000 850,000 64,500 6,000,000 12,914,500 50,000 44,000 40,000 35,000 25,000	\$86,902 \$605,346 \$501 \$30,727 \$723,477 \$50,000 \$44,000 \$40,000 \$35,000	\$86,90 \$594,94 \$50 \$30,72 \$713,07 \$50,00 \$44,00 \$40,00 \$35,00 \$25,00
A02 - Aquatic Facility Repair and Replacement ake Lytal Pool Facility Replacement Santaluces Pool Facility Renovation Therapeutic Recreation Pool Resurfacing Aqua Crest Pool Facility Replacement Subtotal for Aquatic Facility Repair and Replacement : A04 - Asphalt Paving & Striping APP Pathway Repairs Dikeeheelee North Pathway Repairs BASCR Pathway Repairs Dikeeheelee Nature Center Pathway Repairs BASCR Dog Park Pathway Repairs Diver Park Pathway Repairs	Parks and Recreation 6,000,000 850,000 64,500 6,000,000 12,914,500 50,000 44,000 40,000 35,000 25,000	6,000,000 850,000 64,500 6,000,000 12,914,500 50,000 44,000 40,000 35,000 25,000	\$86,902 \$605,346 \$501 \$30,727 \$723,477 \$50,000 \$44,000 \$40,000 \$35,000 \$25,000	\$86,90 \$594,94 \$50 \$30,72 \$713,07 \$50,00 \$44,00 \$40,00 \$35,00 \$25,00
A02 - Aquatic Facility Repair and Replacement ake Lytal Pool Facility Replacement Santaluces Pool Facility Renovation Therapeutic Recreation Pool Resurfacing Aqua Crest Pool Facility Replacement Subtotal for Aquatic Facility Repair and Replacement :	Farks and Recreation 6,000,000 850,000 64,500 6,000,000 12,914,500 50,000 44,000 35,000 25,000 25,000	6,000,000 850,000 64,500 6,000,000 12,914,500 50,000 44,000 40,000 35,000 25,000 25,000	\$86,902 \$605,346 \$501 \$30,727 \$723,477 \$50,000 \$44,000 \$40,000 \$35,000 \$25,000	\$86,90 \$594,94 \$50 \$30,72 \$713,07 \$50,00 \$44,00 \$35,00 \$25,00 \$25,00 \$25,00
A02 - Aquatic Facility Repair and Replacement ake Lytal Pool Facility Replacement Santaluces Pool Facility Renovation Therapeutic Recreation Pool Resurfacing Aqua Crest Pool Facility Replacement Subtotal for Aquatic Facility Repair and Replacement : A04 - Asphalt Paving & Striping APP Pathway Repairs Okeeheelee North Pathway Repairs Okeeheelee Nature Center Pathway Repairs	Farks and Recreation 6,000,000 850,000 64,500 6,000,000 12,914,500 50,000 44,000 40,000 35,000 25,000 25,000 25,000	6,000,000 850,000 64,500 6,000,000 12,914,500 44,000 40,000 35,000 25,000 25,000 20,000	\$86,902 \$605,346 \$501 \$30,727 \$723,477 \$50,000 \$44,000 \$35,000 \$25,000 \$25,000 \$25,000	\$86,90 \$594,94 \$50 \$30,72 \$713,07 \$50,00 \$44,00 \$35,00 \$25,00 \$25,00 \$25,00 \$20,00
A02 - Aquatic Facility Repair and Replacement ake Lytal Pool Facility Replacement cantaluces Pool Facility Renovation Therapeutic Recreation Pool Resurfacing aqua Crest Pool Facility Replacement Subtotal for Aquatic Facility Repair and Replacement : A04 - Asphalt Paving & Striping APP Pathway Repairs Disceheelee North Pathway Repairs Disceheelee Nature Center Pathway Repairs Disceheelee Nature Center Pathway Repairs Discensible Sacro Dog Park Pathway Repairs	Farks and Recreation 6,000,000 850,000 64,500 6,000,000 12,914,500 50,000 44,000 40,000 35,000 25,000 25,000 20,000	50,000 44,000 50,000 12,914,500 50,000 44,000 40,000 35,000 25,000 25,000 20,000 16,000	\$86,902 \$605,346 \$501 \$30,727 \$723,477 \$50,000 \$44,000 \$35,000 \$25,000 \$25,000 \$25,000 \$20,000	\$86,90 \$594,94 \$50 \$30,72 \$713,07 \$50,00 \$44,00 \$40,00 \$35,00





West Boynton Park Parking Lot Repairs South Inlet Parking Lot Repairs Ocean Inlet Pathway Repairs Seminole Palms Parking Lot Repairs South Bay Pathway Repairs Veterans Parking Lot Repairs Seminole Palms Pathway Repairs Under Palms Pathway Repairs John Stretch Roadway Reapirs Santaluces Pathway Repairs Veterans Park Pathway Repairs	10,000 8,100 7,000 6,000 5,850 5,000 4,000	10,000 8,100 7,000 5,851 5,850 5,000 4,000	\$10,000 \$8,100 \$7,000 \$5,851 \$5,850 \$9,992	\$10,00 \$3 \$7,00 \$5,81
West Boynton Park Parking Lot Repairs South Inlet Parking Lot Repairs Ocean Inlet Pathway Repairs Seminole Palms Parking Lot Repairs South Bay Pathway Repairs Veterans Parking Lot Repairs Seminole Palms Pathway Repairs John Stretch Roadway Reapirs Santaluces Pathway Repairs Veterans Park Pathway Repairs	8,100 7,000 6,000 5,850 5,000 4,000	8,100 7,000 5,851 5,850 5,000	\$8,100 \$7,000 \$5,851 \$5,850	\$3 \$7,0 0
South Inlet Parking Lot Repairs Ocean Inlet Pathway Repairs Seminole Palms Parking Lot Repairs South Bay Pathway Repairs Veterans Parking Lot Repairs Seminole Palms Pathway Repairs John Stretch Roadway Reapirs Santaluces Pathway Repairs Veterans Park Pathway Repairs	8,100 7,000 6,000 5,850 5,000 4,000	8,100 7,000 5,851 5,850 5,000	\$8,100 \$7,000 \$5,851 \$5,850	\$3 \$7,00
Seminole Palms Parking Lot Repairs South Bay Pathway Repairs Veterans Parking Lot Repairs Seminole Palms Pathway Repairs John Stretch Roadway Reapirs Santaluces Pathway Repairs Veterans Park Pathway Repairs	7,000 6,000 5,850 5,000 4,000	7,000 5,851 5,850 5,000	\$7,000 \$5,851 \$5,850	\$7,0
Ocean Inlet Pathway Repairs Seminole Palms Parking Lot Repairs South Bay Pathway Repairs Veterans Parking Lot Repairs Seminole Palms Pathway Repairs John Stretch Roadway Reapirs Santaluces Pathway Repairs Veterans Park Pathway Repairs West Boynton Park Pathway (Asphalt)	6,000 5,850 5,000 4,000	5,851 5,850 5,000	\$5,851 \$5,850	
South Bay Pathway Repairs Veterans Parking Lot Repairs Seminole Palms Pathway Repairs John Stretch Roadway Reapirs Santaluces Pathway Repairs Veterans Park Pathway Repairs	5,850 5,000 4,000	5,850 5,000	\$5,850	\$5,8
Veterans Parking Lot Repairs Seminole Palms Pathway Repairs John Stretch Roadway Reapirs Santaluces Pathway Repairs Veterans Park Pathway Repairs	5,000 4,000	5,000		
Seminole Palms Pathway Repairs John Stretch Roadway Reapirs Santaluces Pathway Repairs Veterans Park Pathway Repairs	4,000		\$9.992	\$5,8
John Stretch Roadway Reapirs Santaluces Pathway Repairs Veterans Park Pathway Repairs		4,000	40,00 <u>2</u>	
Santaluces Pathway Repairs Veterans Park Pathway Repairs	180,000		\$4,000	\$4,0
Veterans Park Pathway Repairs		180,000	\$0	
	65,000	65,000	\$0	
West Boynton Park Pathway (Asphalt)	45,000	45,000	\$0	
	20,000	20,000	\$0	
Subtotal for Asphalt Paving & Striping :	658,950	658,801	\$353,792	\$320,7
A06 - Athletic Field Renovations				
West Boynton Park Athletic Field Renovation	2,000,000	988,342	\$353	\$3
Buttonwood Park Athletic Field Renovation	1,500,000	11,658	\$11,658	\$11,6
Dyer Park Athletic Field Renovation	6,000,000	6,000,000	\$0	, ,-
Caloosa Park Athletic Field Renovation	4,000,000	4,000,000	\$0	
JPP Athletic Field Renovation	3,220,000	3,220,000	\$0	
Loggers Run Park Athletic Field Renovation	3,200,000	3,200,000	\$0	
Subtotal for Athletic Field Renovations :	19,920,000	17,420,000	\$12,012	\$12,0
B06 - Bridge or Boardwalk Replacement				
BASCR Nature Trail Boardwalk Replacement	225,000	225,000	\$225,000	\$171,9
·	60,000	223,000 0	\$225,000	
Dubois Park Pedestrian Bridge Deck Replacement Beach Access Dune Crossover and Dock Repair and Replacement	75,000	75,000	\$50,000	\$25,7
Subtotal for Bridge or Boardwalk Replacement :	360,000	300,000	\$275,001	\$197,£
E02 - Existing Park Redevelopment or Expansion				
Bert Winters Park Redevelopment	200,000	200,000	\$2,028	\$2,0
Samuel Friedland District Park Expansion	3,000,000	3,000,000	\$0	Ψ2,0
Westgate Park Restroom and Athletic Field Renovation	250,000	250,000	\$0	
	,	•		
Subtotal for Existing Park Redevelopment or Expansion :	3,450,000	3,450,000	\$2,028	\$2,0
F02 - Fencing Replacement				
Countywide Fencing Replacement	70,000	70,000	\$0	
Subtotal for Fencing Replacement :	70,000	70,000	\$0	





Description	Original Budget	Amended Budget	Committed Costs	Expended Costs
	Parks and Recreation			
F04 - Fresh Water Boat Ramps				
IPP Boat Ramp Replacement	400,000	400,000	\$0	:
Subtotal for Fresh Water Boat Ramps :	400,000	400,000	\$0	
G04 - Group Pavilion Replacement				
Jupiter Island Pavilion Replacement	150,000	150,000	\$695	\$6
ake Biwa Pavilion Replacement	300,000	300,000	\$0	
Subtotal for Group Pavilion Replacement :	450,000	450,000	\$695	\$6
N02 - New Park Development				
Community Park New Development	1,000,000	1,000,000	\$101,585	\$67,5
Subtotal for New Park Development :	1,000,000	1,000,000	\$101,585	\$67,5
P02 - Parking Lot Lighting Replacement				
Ocean Inlet Park Street and Parking Lot Light Replacement	84,000	84,000	\$10,180	\$4,3
Jupiter Farms Parking Lot Light Replacement	60,000	60,000	\$13,413	\$5,5
Subtotal for Parking Lot Lighting Replacement :	144,000	144,000	\$36,249	\$15,4
P06 - Playground Replacement				
IPP Osborne Boundless Playground Surface Replacement	175,000	166,839	\$166,839	\$166,8
Playground Replacement Countywide FY17	398,750	555,500	\$369,372	\$55,1
Nest Boynton Park Playground Surface Replacement	85,000	77,052	\$77,052	\$77,0
ake Lytal Park Activity Building Playground Replacement	77,750	77,750	\$77,750	\$77,7
Playground Replacement Countywide FY18	812,000	2,401,750	\$16,079	\$16,0
Playground Replacement Countywide FY19	421,500	375,000	\$2,038	\$2,0
West Boynton Skate Park Repair and Renovation	150,000	150,000	\$150,000	\$150,0
BASCR Boundless Playground Surface Replacement Limestone Creek ADA Playground Surface Replacement	100,000 40,000	100,000 15,984	\$82,256 \$15,984	\$82,2 \$15, 9
Subtotal for Playground Replacement :	2,260,000	3,919,875	\$1,011,564	\$639,7
P08 - Public Building Repair Replacement & Expansion	450.000	450.000	*** 040	40.0
Sunset Cove Amphitheater Sound System Replacement	150,000	150,000	\$3,216 \$1,150	\$3,2
IRE Para Pointing and Bust Treatment	250,000	250,000	\$1,159	\$1,1°
JBE Barn Painting and Rust Treatment	100 000	100 000		
IBE Barn Painting and Rust Treatment IBE Sound System Replacement Ocean Rescue Wooden Guard Tower Repair and Renovation	120,000 60,000	120,000 60,000	\$114,109 \$8,544	\$113,4 \$8,4

Palm Beach County Infrastructure Sales Tax Program Appropriated - Detailed



Description	Original Budget	Amended Budget	Committed Costs	Expended Costs			
Parks and Recreation							
P08 - Public Building Repair Replacement & Expansion							
Dubois Park Var Historic Building Repair and Renovation	250,000	250,000	\$0	9			
Ocean Inlet Park and Marina Renovation and Expansion	0	2,500,000	\$391,718	\$209,26			
Subtotal for Public Building Repair Replacement & Expansion :	1,610,000	4,110,000	\$518,746	\$335,55			
R02 - Restroom Replacement							
Kreusler Park Restroom Replacement-	200,000	200,000	\$79,070	\$79,0			
Subtotal for Restroom Replacement :	200,000	200,000	\$79,070	\$79,07			
S02 - Sanitary Sewer/Septic Systems							
Canal Point Community Center Septic System Replacement	50,000	50,000	\$30,238	\$38			
Loxahatchee Groves Septic System Replacement	50,000	50,000	\$26,620	\$26,6			
Lake Ida West Park Septic System Replacement	150,000	150,000	\$695	\$6			
Juno Park Septic System Replacement	50,000	50,000	\$50,001	\$2			
Jupiter Farms Park Septic System Replacement	50,000	50,000	\$232	\$2			
Okeeheelee Caretaker Septic System Replacement	50,000	50,000	\$232	\$2			
Triangle Park Septic System Replacement	50,000	20,023	\$20,024	\$20,0			
Caloosa Park Septic System Replacement	100,000	100,000	\$0	•			
Gulfstream Park Septic System Replacement	100,000	100,000	\$0				
Duncan Padget Maintenance Office Septic System Replacement	50,000	50,000	\$0				
Veterans Park Irrigation Well Replacement	0	24,262	\$24,262	\$24,2			
Subtotal for Sanitary Sewer/Septic Systems :	700,000	694,285	\$152,304	\$72,6			
S10 - Sport Court Replacement/ Resurfacing							
Haverhill Park Racquetball Court Replacement	270,000	286,251	\$1,252	\$1,2			
Cabana Colony Basketball Court Resurfacing	12,000	12,000	\$1,232 \$12,000	\$12,0			
West Jupiter Park Basketball Court Resurfacing	20,000	20,000	\$20,000	\$20,0			
Caloosa Park Racquetball Court Replacement	658,647	658,647	\$20,000 \$0	φ 2 0,0			
Subtotal for Sport Court Replacement/ Resurfacing :	960,647	976,898	\$33,252	\$33,2			
S12 Sports Lighting Poplessment							
S12 - Sports Lighting Replacement	4.000.000	4 000 000	** **********************************	4400			
Sports Lighting Replacement Countywide FY17	4,200,000	4,200,000	\$143,761	\$129,2			
Sports Lighting Replacement Countywide FY18	1,200,000	1,200,000	\$5,563 \$4,378	\$5,5			
Sports Lighting Replacement Countywide FY19	200,000	200,000	\$1,278	\$1,2			
Sports Lighting Replacement Countywide FY20	1,300,000	1,300,000	\$0				
Subtotal for Sports Lighting Replacement :	6,900,000	6,900,000	\$150,602	\$136,1			





Appropriated - Detailed

Description	Original Budget	Amended Budget	Committed Costs	Expended Costs
Parks at	nd Recreation			
Z90 - Department Reserves				
Parks Department Reserves	0	89,738		
Subtotal for Department Reserves :	0	89,738		
Total for Parks and Recreation:	51,998,097	53,698,097	\$3,450,376	\$2,625,665
P	rogram			
Z90 - Department Reserves				
Program Reserves	0	0		
Subtotal for Department Reserves :	0	0		
Total for Program:	0	0		
Total for Frogram.				
Grand Totals:	262,225,721	263,925,721	\$102,141,938	\$70,367,939