

## Palm Beach County Infrastructure Sales Tax Program

Appropriated - Detailed

Data Date: 10/15/2022

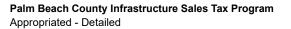
### IST FUNDING THROUGH CURRENT FISCAL YEAR ONLY

Description	Original Budget	Amended Budget	Committed Costs	Expended Costs
	Engineering			
B02 - Belvedere Rd. Canal Piping				
Belvedere Rd. Canal Piping	200,000	300,000	\$488	\$48
Subtotal for Belvedere Rd. Canal Piping :	200,000	300,000	\$488	\$48
B04 - Bridge Modifications				
Smith Sundy Rd. over LWDD Lat. 33 Canal (PB934411)	600,000	1,750,000	\$449,426	\$282,68
Palm Beach Lakes Blvd over FEC R/R (937709)	6,000,000	6,000,000	\$393,131	\$323,64
Lake Osborne Dr. over Lake Bass Canal (PB934354)	600,000	1,500,000	\$374,261	\$252,62
Donald Ross Rd. over Cypress Creek (N Br) (934128)	900,000	242	\$242	\$24
Donald Ross Rd. over Cypress Creek (S Br) (934129)	900,000	242	\$242	\$24
Barwick Rd. over LWDD Lat. 30 Canal (934455)	150,000	600,000	\$976	\$97
Clint Moore Rd. over LWDD E-4 Canal (PB934426)	150,000	0	\$0	\$
East Ocean Ave. (C-812) over Hypoluxo Island Lagoon (934347)	150,000	800,000	\$0	\$
CR-700 over SFWMD L-13 Canal (930085)	0	150,000	\$39,786	\$35,90
CR-880 over SFWMD L-14 Canal @ 6 Mile Bend (930038)	0	500,000	\$813	\$81
Subtotal for Bridge Modifications :	9,450,000	11,300,484	\$1,258,878	\$897,13
B08 - Bridge Replacements				
6th Ave. So. over Lake Osborne (LWDD E-4 Canal)(S Br/ East bound) (934307	6,000,000	6,000,000	\$5,485,745	\$994,04
Florida Mango Rd. over LWDD Lat. 8 Canal (PB934338	700,000	700,000	\$144,977	\$126,68
CR 880 (Old SR 80) Over C-51 Canal (930940	2,700,000	2,700,000	\$13,710	\$13,71
Prairie Rd. over LWDD Lat. 8 Canal (PB934334)	600,000	1,080,000	\$1,079,942	\$1,007,42
Kudza Rd. over LWDD Lat. 8 Canal (934312)	700,000	835,003	\$835,003	\$835,00
Prosperity Farms Rd. over SFWMD C-17 Canal (934116)	2,000,000	8,000,000	\$508,632	\$413,93
Belvedere Rd over E-3 canal (934205 & 934206)	1,800,000	2,100,000	\$408,014	\$248,19
Wabasso Dr. over LWDD Lat. 2 Canal (934237)	700,000	700,000	\$662,300	\$143,25
Congress Ave. over PBC Lat. 2 Canal (934251)	800,000	1,200,000	\$196,838	\$123,49
Sam Senter Rd. over Ocean Canal (SFWMD Lat. 13 Canal) (934513)	600,000	600,000	\$58,800	\$24,19
Congress Ave. over LWDD Lat. 24 Canal (PB934479)	600,000	1,100,000	\$1,086,201	\$113,84
Florida Mango Rd. over LWDD Lat. 9 Canal (PB934337)	700,000	700,000	\$0	\$
Corkscrew Blvd. over SFWMD Miami Canal (934502)	900,000	800,000	\$1,313	\$1,31
Jupiter Beach Rd. over Branch of ICWW (934125)	700,000	500,000	\$23,040	\$7,97
Summit Blvd. over C-51 Canal (934201)	2,000,000	3,000,000	\$8,565	\$8,56
Duda Rd. over SFWMD Lat. 14 Canal (Hillsboro Canal) (934519)	250,000	800,000	\$0	\$
Subtotal for Bridge Replacements :	21,750,000	30,815,003	\$4,868,647	\$2,927,19



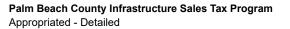


Description	Original Budget	Amended Budget	Committed Costs	Expended Costs
	Engineering			
C02 - CR 880 Canal Bank Stabilization				
CR 880 Canal Bank Stabilization	3,000,000	3,000,000	\$2,613,034	\$2,387,30
Subtotal for CR 880 Canal Bank Stabilization :	3,000,000	3,000,000	\$2,613,034	\$2,387,30
D02 - Drainage (Pipe Replacements)				
Sections of Kirk Road	500,000	413,014	\$413,014	\$413,01
/arious other locations Countywide	1,400,000	1,400,000	\$619,930	\$619,93
Sections of Randolph Siding Rd.	600,000	600,000	\$101,020	\$101,02
Sections of Indiantown Road Pipe	200,000	149,566	\$149,567	\$149,50
Subtotal for Drainage (Pipe Replacements) :	2,700,000	2,562,580	\$1,283,531	\$1,283,53
D04 - Drainage Improvements				
A1A from US1 to Donald Ross	500,000	1,000,000	\$125,682	\$109,42
Congress Ave. north of Linton Blvd.	500,000	500,000	\$33,610	\$33,6
Australian Ave. from Banyan St. to 45th St.	2,000,000	2,000,000	\$1,773,204	\$232,0
Congress Ave. @ Palm Beach Lakes	500,000	500,000	\$0	
Haverhill Rd from Lake Worth Road to 10th Ave.	500,000	500,000	\$95,229	\$1,0
Seminole Colony east (Okeechobee/Military)	300,000	300,000	\$488	\$4
Seminole Colony west (Okeechobee/Military)	200,000	200,000	\$325	\$3
Orange Blvd. from Seminole Pratt Whitney to Royal Palm Beach Blvd.	600,000	600,000	\$0	;
Subtotal for Drainage Improvements :	5,100,000	5,600,000	\$2,028,538	\$376,96
P04 - Pathways				
Hood Road from Briarlake Dr. to W. of Turnpike	200,000	477,261	\$516,735	\$477,26
Belvedere Road canal piping and sidewalk addition (62nd Dr. N. to Haverhill park)	2,400,000	3,600,000	\$92,955	\$3,49
Center St. from Old Dixie Highway to Alt. A1A	400,000	400,000	\$650	\$68
Subtotal for Pathways :	3,000,000	4,477,261	\$610,340	\$481,4
R04 - Resurfacing				
Woolbright Road from Military Trail to Lawrence Road	1,000,000	792,152	\$792,153	\$792,1
Military Trail from PGA Blvd. to Donald Ross Rd.	1,800,000	1,576,226	\$1,576,226	\$1,576,2
Gun Club Rd. from Jog Rd. to Congress Ave.	1,400,000	841,011	\$841,011	\$841,0
Haverhill Rd.from Okeechobee Blvd. to Roebuck Rd.	1,200,000	707,123	\$707,123	\$707,1
Lantana Rd. from west of SR7 to Turnpike	900,000	850,873	\$850,873	\$850,8
CR A1A from Donald Ross Rd. to Marcinski	300,000	237,996	\$237,997	\$237,9
CR 880	2,100,000	2,250,000	\$1,323,079	\$1,323,0
Brown's Farms Road	1,400,000	1,550,000	\$1,158,809	\$1,158,8
Military Tr. from Hypoluxo Rd. to Lake Worth Rd.	2,200,000	1,782,687	\$1,782,688	\$1,782,6



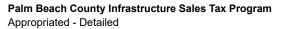


Description	Original Budget	Amended Budget	Committed Costs	Expended Costs
	Engineering			
R04 - Resurfacing				
Lawerence Rd. from Boynton Beach Blvd. to Lantana Rd.	1,600,000	1,691,783	\$1,691,784	\$1,691,784
Northlake Blvd. from Military Trail to Beeline Hwy.	1,500,000	1,296,344	\$1,296,344	\$1,296,344
Okeechobee Blvd. from Sem. Pratt Whitney Rd to Royal Palm Beach Blvd.	1,500,000	1,174,063	\$1,174,063	\$1,174,063
Military Trail from County Line to Palmetto Park Rd	900,000	572,987	\$572,987	\$572,987
Summit Blvd from Military Tr to Congress Ave.	700,000	574,408	<i>\$574,408</i>	\$574,408
Congress Ave. from Miner Rd. to south of Hypoluxo Rd.	600,000	455,403	\$455,402	\$455,402
Golf Road from Military Trail to Congress Ave.	600,000	688,717	\$688,717	\$688,582
Congress Ave. from Lake Ida Rd. to Summit Dr.	500,000	498,454	\$498,453	\$498,453
Cannon Gate (residential roads)	400,000	238,477	\$238,478	\$238,478
Duda Extension from C.R. 880 to Gator Blvd.	300,000	212,005	\$212,006	\$212,006
Sam Center Rd. from C.R. 880 to Gator Blvd.	200,000	181,890	\$181,890	\$181,890
Community Dr. from Haverhill Rd. to Military Trail	200,000	187,044	\$187,044	\$187,044
Pratt Whitney Rd. from Indiantown Rd. to north County line	200,000	133,066	\$133,066	\$133,066
Old Boynton Rd. from Knuth Rd. to Congress Ave.	200,000	192,013	\$192,013	\$192,013
Randolph Siding Rd. from 110th to Jupiter Farms Rd.	200,000	143,770	\$143,771	\$143,771
Jog Road from Lake Ida Rd to Boynton Beach Blvd	1,800,000	2,191,121	\$2,191,122	\$2,191,12
SW 18th St. from SR7 to Boca Rio Rd.	900,000	822,297	\$822,296	\$822,290
Lantana Rd from I-95 to US-1	500,000	600,000	\$2,897	\$2,897
Pinehurst Dr. from Lake Worth Rd. to Forest Hill Blvd.	500,000	536,328	\$536,328	\$536,328
Jog Rd. from Summit Blvd to Gun Club Rd.	400,000	415,825	\$432,763	\$415,82
Frederick Small Rd from Central Blvd. to Military Trail	300,000	287,784	\$287,783	\$287,783
Woolbright Rd. from Lawerence Rd to Congress Ave.	200,000	199,335	\$199,335	\$199,33
Frederick Small Rd. from Military Trail to Palmwood Rd.	200,000	270,040	\$270,040	\$270,040
Northtree (residential roads)	200,000	195,062	\$195,061	\$195,06
Lyons Rd from Hillsboro Canal to Boca Lago Blvd.	1,000,000	724,668	\$724,668	\$724,668
Lake Ida Rd from Congress Ave to Swinton Ave.	700,000	1,200,000	\$694,367	\$655,867
Okeechobee Blvd from Royal Palm Beach Blvd. to Wildcat Way	700,000	629,632	\$629,632	\$629,632
High Ridge Road from Hypoluxo Rd to Lake Osbourne Dr	400,000	378,459	\$378,460	\$378,460
Central Blvd. from Indian Creek Parkway to Indiantown Rd.	300,000	299,984	\$299,985	\$299,985
Boca Rio Rd. from S.W. 18th St. to Glades Rd.	300,000	300,000	\$485	\$485
Prosperity Farms Rd. from Northlake Blvd. to Alamanda Dr.	200,000	199,084	\$199,083	\$199,083
Seacrest Blvd from Gulfstream Blvd. to Hypoluxo Rd.	2,400,000	2,700,000	\$2,120,542	\$1,952,642
Hypoluxo Rd. from Military Trail to U.S. 1	1,400,000	1,568,623	\$1,568,458	\$1,568,458
Congress Ave. from Palm Beach Lakes to 45th St.	1,000,000	1,000,000	\$1,675	\$1,675
Belvedere Rd. from Benoist Farms to Jog Rd.	900,000	916,387	\$916,343	\$916,343
El Clair Ranch Rd from Lake Ida Rd. to Woolbright Rd.	800,000	800,000	\$650,869	\$607,069
Crestwood Blvd. from Folsom Rd. to Okeechobee Blvd.	700,000	700,000	\$661,255	\$605,955
Noolbright Rd. from Congress Ave to Federal Hwy.	600,000	1,230,000	\$924,714	\$877,214
Folsom Rd from Crestwood Blvd. to Okeechobee Blvd.	300,000	300,000	\$298,538	\$298,538
Hatton Hwy. from Gator Blvd. to State Rd 80	300,000	229,379	\$227,086	\$227,086
antana Rd. from Fla. Turnpike to Hagen Ranch Rd	300,000	580,000	\$324,975	\$303,675
Garden Rd. from Bee Line Hwy. to Investment Ln.	300,000	1,000,000	\$24,001	\$1,853
Curlee Rd. from State Rd 80 to West Sugar House Rd.	200,000	128,137	\$128,137	\$128,137
Davis Road from Melaleuca Ln. to Lake Worth Rd.	200,000	242	\$242	\$242
Palmetto Park Rd. from Glades Rd. to Crawford Blvd.	3,700,000	4,800,000	\$4,789,205	\$3,639,082
Jog Rd. from Linton Blvd to Lake Ida Rd	800,000	1,400,000	\$1,230,376	\$2,276





1,000,000 700,000 1,600,000 1,600,000 00 800,000 00 900,000 00 500,000 00 300,000 00 300,000 00 270,000 00 3,280,000 00 370,000 00 570,000 00 650,000 00 650,000 00 720,000	\$976,292 \$434,638 \$1,032,759 \$700,304 \$340,637 \$642,946 \$456,313 \$303,585 \$258,039 \$378,813 \$188,439 \$5,334 \$0 \$0 \$0	\$849,88 \$1,13 \$908,24 \$615,90 \$277,23 \$595,34 \$8 \$56 \$258,03 \$8 \$44 \$5,33
00         700,000           00         1,600,000           00         800,000           00         750,000           00         900,000           00         500,000           00         360,000           00         500,000           00         270,000           00         3,280,000           00         570,000           00         840,000           00         650,000           00         720,000	\$434,638 \$1,032,759 \$700,304 \$340,637 \$642,946 \$456,313 \$303,585 \$258,039 \$378,813 \$188,439 \$5,334 \$0	\$1,10 \$908,25 \$615,90 \$277,20 \$595,34 \$80 \$258,00 \$80 \$40 \$5,30
00         700,000           00         1,600,000           00         800,000           00         750,000           00         900,000           00         500,000           00         360,000           00         500,000           00         270,000           00         3,280,000           00         570,000           00         840,000           00         650,000           00         720,000	\$434,638 \$1,032,759 \$700,304 \$340,637 \$642,946 \$456,313 \$303,585 \$258,039 \$378,813 \$188,439 \$5,334 \$0	\$1,13 \$908,28 \$615,90 \$277,23 \$595,34 \$8 \$51 \$258,03 \$8 \$44 \$5,33
1,600,000 1,600,000 00 800,000 00 750,000 00 900,000 00 360,000 00 300,000 00 270,000 00 3,280,000 00 570,000 00 840,000 00 650,000	\$1,032,759 \$700,304 \$340,637 \$642,946 \$456,313 \$303,585 \$258,039 \$378,813 \$188,439 \$5,334 \$0	\$908,24 \$615,91 \$277,23 \$595,34 \$8 \$55 \$258,01 \$8 \$44 \$5,33
00     800,000       00     750,000       00     900,000       00     500,000       00     360,000       00     500,000       00     270,000       00     3,280,000       00     570,000       00     840,000       00     650,000       00     720,000	\$700,304 \$340,637 \$642,946 \$456,313 \$303,585 \$258,039 \$378,813 \$188,439 \$5,334 \$0	\$615,9 \$277,2 \$595,3 \$8 \$5 \$258,0 \$8 \$4
00     750,000       00     900,000       00     500,000       00     360,000       00     500,000       00     500,000       00     270,000       00     3,280,000       00     570,000       00     840,000       00     650,000       00     720,000	\$340,637 \$642,946 \$456,313 \$303,585 \$258,039 \$378,813 \$188,439 \$5,334 \$0	\$277,2 \$595,3 \$8 \$5 \$258,0 \$8 \$4 \$5,3
00     900,000       00     500,000       00     360,000       00     300,000       00     500,000       00     270,000       00     3,280,000       00     570,000       00     840,000       00     650,000       00     720,000	\$642,946 \$456,313 \$303,585 \$258,039 \$378,813 \$188,439 \$5,334 \$0	\$595,3 \$8 \$5 \$258,0 \$8 \$4 \$5,3
500     500,000       500     360,000       500     300,000       500     500,000       500     270,000       500     3,280,000       500     570,000       500     840,000       500     650,000       500     720,000	\$456,313 \$303,585 \$258,039 \$378,813 \$188,439 \$5,334 \$0	\$8 \$5 \$258,0 \$8 \$4 \$5,3
00     360,000       00     300,000       00     500,000       00     270,000       00     3,280,000       00     570,000       00     840,000       00     650,000       00     720,000	\$303,585 \$258,039 \$378,813 \$188,439 \$5,334 \$0	\$5 \$258,0 \$8 \$4 \$5,3
00     300,000       00     500,000       00     270,000       00     3,280,000       00     570,000       00     840,000       00     650,000       00     720,000	\$258,039 \$378,813 \$188,439 \$5,334 \$0	\$258,0 \$8 \$4 \$5,3
500     500,000       500     270,000       500     3,280,000       500     570,000       500     840,000       500     650,000       500     720,000	\$378,813 \$188,439 \$5,334 \$0 \$0	\$8 \$4 \$5,3
200     270,000       200     3,280,000       200     570,000       200     840,000       200     650,000       200     720,000	\$188,439 \$5,334 \$0 \$0	\$4 \$5,3
3,280,000 570,000 00 840,000 00 650,000 00 720,000	\$5,334 \$0 \$0	\$5,3
570,000 570,000 840,000 00 650,000 720,000	\$0 \$0	
00 840,000 00 650,000 00 720,000	\$0	
00 650,000 00 720,000		
720,000	\$598,000	
00 450,000	\$0	
	\$0	
00 640,000	\$0	
00 600,000	\$0	
580,000	\$0	
00 0	\$0	
300,000	\$300,000	\$300,0
500,000	\$0	
340,000	\$0	
00 80,000	\$0	
00 80,000		
00 85,000	\$0	
00 0	\$0	
00 800,000	\$0	
240,000	\$0	
260,000	\$0	
530,000	\$0	
500,000	\$0	
3,100,000	\$2,556,041	\$799,2
00 68,255,879	\$48,413,247	\$41,062,4
	500,000 340,000 340,000 80,000 80,000 85,000 00 800,000 240,000 00 530,000 00 500,000 3,100,000	00       500,000       \$0         00       340,000       \$0         00       80,000       \$0         00       85,000       \$0         00       \$0       \$0         00       800,000       \$0         00       240,000       \$0         00       260,000       \$0         00       530,000       \$0         00       500,000       \$0         00       3,100,000       \$2,556,041





Description	Original Budget	Amended Budget	Committed Costs	Expended Costs
	Engineering			
S08 - Signals and Signal Systems				
Old Boynton & Military Trail	400,000	484	\$484	\$4
Summit Blvd. & Haverhill Road	400,000	550,000	\$76,501	\$23,1
antana Road & Congress Avenue	400,000	650,000	\$82,806	\$16,2
Boynton Beach Blvd. & Military Trail	400,000	400,000	\$704	\$7
SR 7 (Glades to SW 18th Avenue)	300,000	300,000	\$488	\$4
Boynton Beach Blvd. (SR7 to I-95)	500,000	500,000	\$0	
5th Street & Tamarind Avenue	500,000	500,000	\$0	
Cascades Isle Blvd. & Jog Road	400,000	450,000	\$0	
Oonald Ross Road & Military Trail	400,000	150,000	\$0	
School Zone System Upgrade	0	497,779	\$497,780	\$497,7
Subtotal for Signals and Signal Systems :	6,600,000	7,166,835	\$1,125,025	\$864,2
614 - Street Lighting				
Street Lighting LED Replacements Countywide FY18	1,950,000	1,950,000	\$1,239,253	\$599,7
Street Lighting LED Replacements Countywide FY19	820,000	820,000	\$4,735	\$4,7
Belvedere Homes	180,000	180,000	\$914	\$9
San Castle	180,000	180,000	\$291	\$2
Street Lighting LED Replacements Countywide FY20	12,000	12,000	\$494	\$4
Street Lighting LED Replacements Countywide FY21	2,180,000	2,180,000	\$30,299	\$30,2
SR-7 High Mast Towers Rehab (Hypoluxo to N. of Lake Worth Rd.)	500,000	500,000	\$837	\$8
Southern Blvd. Pines / Wallis Rd. west	180,000	180,000	\$301	\$
imestone Creek	180,000	180,000	\$293	\$2
Street Lighting LED Replacements Countywide FY22	840,000	840,000	\$1,366	\$1,3
Street Lighting LED Replacements Countywide FY23	1,830,000	1,830,000	\$0	
Ranch Haven/Laura Lane	180,000	180,000	\$0	
SR-7 (Whitehorse Dr. to Hypoluxo Rd.)	0	106,000	\$26,617	\$25,0
Subtotal for Street Lighting :	9,032,000	9,138,000	\$1,305,400	\$664,
S16 - Striping				
Sections of Jog Road	700,000	700,000	\$367,761	\$367,7
Sections of Military Trail	600,000	600,000	\$137,185	\$137,
Sections of Congress Avenue	400,000	400,000	\$206,396	\$206,3
Sections of Gateway Blvd.	100,000	100,000	\$76,915	\$76,9
Sections of Seacrest Blvd.	150,000	150,000	\$31,670	\$31,6
ections of Old Dixie Hwy.	250,000	250,000	\$28,512	\$28,5
ections of Clint Moore Road	100,000	100,000	\$47,092	\$47,0
ections of Hagen Ranch Road	100,000	100,000	\$49,680	\$49,6
ections of Palm Beach Lakes Blvd.	50,000	50,000	\$29,252	\$29,2
Sections of Lyons Road	400,000	400,000	\$205,486	\$205,4
Sections of Haverhill Road	300,000	300,000	\$61,199	\$61,
Sections of Belvedere Road	150,000	150,000	\$110,521	\$110,5



Description	Original Budget	Amended Budget	Committed Costs	Expended Costs
	Engineering			
S16 - Striping				
Sections of Indiantown Road Striping	275,000	275,000	\$105,866	\$105,8
Sections of Palmetto Park Road	275,000	275,000	\$52,851	\$52,8
Sections of Hypoluxo Road	175,000	175,000	\$77,328	\$77,3
Sections of Australian Avenue	200,000	200,000	\$82,003	\$82,0
Sections of Lantana Road	175,000	175,000	\$1,257	\$1,2
Sections of Okeechobee Blvd.	100,000	100,000	\$44,721	\$44,7
Sections of 10th Avenue North	100,000	100,000	\$22,440	\$22,4
Sections of 45th Street	100,000	100,000	\$37,964	\$37,9
Sections of Lake Ida Road	100,000	100,000	\$162	\$1
Sections of Lawrence Road	100,000	100,000	\$10,323	\$10,3
Sections of Donald Ross Road	50,000	50,000	\$27,515	\$27,5
Sections of Summit Blvd.	50,000	125,000	\$33,150	\$33,1
Sections of Linton Blvd.	75,000	75,000	\$122	\$1
Sections of Woolbright Road	50,000	50,000	\$81	\$
Subtotal for Striping :	5,300,000	5,375,000	\$1,941,709	\$1,941,7
Z90 - Department Reserves  Engineering Department Reserves  Subtotal for Department Reserves :	0 0	2,467,168 <b>2,467,168</b>		
Total for Engineering:	126,332,000	150,458,210	\$65,448,838	\$52,886,7
Facil	ities Development & Operation	s		
G02 - General Government Facilities				
Four Points	450,000	1,280,000	\$1,200,077	\$87,0
Countywide ADA Renovations	1,300,000	1,300,000	\$466,161	\$254,8
Countywide Radio Replacement	870,000	869,557	\$869,559	\$869,5
Animal Care & Control	21,000,000	13,000,000	\$1,508,082	\$1,172,0
South County Admin Complex Redevelopment	6,000,000	6,000,000	\$627,126	\$250,7
Government Center Renewal/Replacement	26,000,000	22,000,000	\$131,154	\$40,0
Countywide Buildings Renewal/Replacement	4,015,800	4,015,800	\$0	
Subtotal for General Government Facilities :	59,635,800	48,465,357	\$4,802,159	\$2,674,4
H02 - Housing				
Housing Units for Homeless, Extremely Low Income, & Low Income	17,850,000	17,850,000	\$4,496,659	\$878,4
Central County Housing Resource Center	5,700,000	14,943,697	\$12,663,858	\$070,4 \$1,838,5
Ochinal County Housing Nesource Center	5,700,000	14,543,057	φ 12,003,030	φ1,030,5
	23,550,000	32,793,697	\$17,160,517	\$2,717,0



Therapeutic Recreation Pool Resurfacing

North County Pool Facility Repairs and Renovation

Coconut Cove Waterpark Facility Repairs and Renovation

Subtotal for Aquatic Facility Repair and Replacement :

Aqua Crest Pool Facility Replacement

J02 - Judicial  Courthouse Buildout and Renovations  Courthouse Electronics System R&R/Command Center	velopment & Operation: 10,630,027 12,999,700	S		
Courthouse Buildout and Renovations Courthouse Electronics System R&R/Command Center				
Courthouse Electronics System R&R/Command Center				
•	12 999 700	32,500,000	\$0	\$
	12,000,700	12,999,700	\$12,999,700	\$12,974,62
Judicial Partners Records Warehouse	19,435,800	0	\$0	\$
Subtotal for Judicial :	43,065,527	45,499,700	\$12,999,700	\$12,974,62
S04 - Sheriff				
Radios Replacement	7,432,384	7,432,328	\$7,432,329	\$7,432,32
Vehicle Replacement	12,621,503	12,621,503	\$10,951,540	\$10,951,54
Public Safety Equipment	3,727,657	11,182,970	\$0	\$
In car cameras	2,537,205	10,951,540	\$0	\$
Subtotal for Sheriff :	26,318,749	42,188,341	\$18,383,869	\$18,383,86
S06 - Sheriff - FDO				
Evidence Building	21,336,540	21,336,540	\$20,884,243	\$20,594,52
Headquarters R&R	32,702,000	47,679,994	\$46,553,243	\$30,635,62
Main Detention Center Electronics	10,300,000	10,300,000	\$9,819,656	\$9,476,05
Lake Worth West Substation	1,213,460	1,213,460	\$1,087,601	\$1,087,60
PBSO District 1 Substation and Marine Unit	0	1,000,000	\$0	\$
North County Substation	2,800,000	0	\$0	\$
Acreage Substation	3,350,000	3,651,000	\$0	\$
Detention Center Facilities R/R (Phases 3-5)	33,000,000	43,000,000	\$26,301,337	\$19,843,91
Subtotal for Sheriff - FDO :	104,702,000	128,180,994	\$104,646,079	\$81,637,71
Z90 - Department Reserves				
FDO Department Reserves	0	499		
Subtotal for Department Reserves :	0	499		
Total for Facilities Davelonment & Operations:	257,272,076	297,128,588	\$157,992,325	\$118,387,63
Total for Facilities Development & Operations:		237,120,300	ψ101,332,323	φ110,307,63
Parks A02 - Aquatic Facility Repair and Replacement	s and Recreation			
Lake Lytal Pool Facility Replacement	6,000,000	12,152,500	\$433,767	\$227,37
Santaluces Pool Facility Renovation	850,000	850,000	\$594,946	\$594,94

 Prolog Converge
 Printed on: 11/14/2022
 Palm\_Beach
 Page 7

64,500

6,000,000

1,800,000

1,100,000

15,814,500

\$64,500

\$0

\$0

\$137,150

\$1,230,364

\$64,500

\$119,884

\$1,006,708

\$0

64,500

12,152,500


2,062,000

1,449,000

28,730,500




Description	Original Budget	Amended Budget	Committed Costs	Expended Costs
	Parks and Recreation			
A04 - Asphalt Paving & Striping				
IPP Pathway Repairs	50,000	50,000	\$50,000	\$50,00
Okeeheelee North Pathway Repairs	44,000	44,000	\$44,000	\$44,00
BASCR Pathway Repairs	40,000	40,000	\$40,000	\$40,00
Okeeheelee Nature Center Pathway Repairs	35,000	35,000	\$35,000	\$35,00
BASCR Dog Park Pathway Repairs	25,000	25,000	\$25,000	\$25,00
Oyer Park Pathway Repairs	25,000	25,000	\$25,000	\$25,00
ake Ida Dog Park Pathway Repairs	25,000	25,000	\$25,000	\$25,00
Glades Pioneer Pathway Repairs	20,000	20,000	\$20,000	\$20,00
Caloosa Park Pathway Repairs	16,000	16,000	\$16,000	\$16,00
Cabana Colony Pathway Repairs	8,000	8,000	\$8,000	\$8,00
Okeeheelee North Roadway Repairs	15,000	14,999	\$15,000	\$15,00
Vest Boynton Park Parking Lot Repairs	10,000	10,000	\$10,000	\$10,00
outh Inlet Parking Lot Repairs	8,100	8,100	\$8,100	\$8,10
Ocean Inlet Pathway Repairs	7,000	7,000	\$7,000	\$7,00
eminole Palms Parking Lot Repairs	6,000	5,851	\$5,851	\$5,85
outh Bay Pathway Repairs	5,850	5,850	\$5,850	\$5,85
eterans Parking Lot Repairs	5,000	5,000	\$5,001	\$5,00
eminole Palms Pathway Repairs	4,000	4,000	\$4,000	\$4,00
ohn Stretch Roadway Reapirs	180,000	180,000	\$180,000	\$180,00
antaluces Pathway Repairs	65,000	65,000	\$65,000	\$65,00
eterans Park Pathway Repairs	45,000	45,000	\$45,000	\$45,00
Vest Boynton Park Pathway (Asphalt)	20,000	20,000	\$20,000	\$20,00
Okeeheelee North Parking Lot Repairs	65,000	73,900	\$73,900	\$
Countywide Park Roadway and Parking Lot Striping	50,000	58,000	\$3,953	\$9
ake Ida 4th Roadway Repairs	33,000	39,980	\$38,103	\$38,10
Burt Reynolds Parking Lot Repairs	22,650	29,009	\$29,009	\$
Caloosa Park Roadway Repairs	20,000	26,200	\$43	\$4
Ocean Inlet Roadway Reapirs	10,000	12,600	\$20	\$2
riangle Park Parking Lot Repairs	6,400	8,784	\$8,784	\$8,78
Oyer Park Parking Lot Repairs	45,000	54,050	\$0	\$
Burt Reynolds Roadway Repairs	44,550	53,560	\$0	\$
Oubois Park Parking Lot Repairs	35,000	43,150	\$0	\$
Glades Pioneer Park Ashalt Repair & Expansion	0	63,349	\$63,349	\$63,34
Subtotal for Asphalt Paving & Striping :	990,550	1,121,382	\$812,614	\$705,84
06 - Athletic Field Renovations				
Vest Boynton Park Athletic Field Renovation	2,000,000	2,185,000	\$196,900	\$78,74
outtonwood Park Athletic Field Renovation	2,400,000	2,875,000	\$239,984	\$115,56
yer Park Athletic Field Renovation	6,000,000	6,000,000	\$248,229	\$93,85
aloosa Park Athletic Field Renovation	4,000,000	4,000,000	\$243,812	\$90,68
PP Athletic Field Renovation	3,220,000	3,220,000	\$198,672	\$70,5°
oggers Run Park Athletic Field Renovation	3,200,000	2,500,000	\$198,126	\$70,3 \$79,75






Description	Original Budget	Amended Budget	Committed Costs	Expended Costs
	Parks and Recreation			
A06 - Athletic Field Renovations				
Glades Pioneer Park Athletic Field Renovation	2,000,000	1,219,000	\$168,943	\$56,99
Subtotal for Athletic Field Renovations :	22,820,000	21,999,000	\$1,494,666	\$586,09
306 - Bridge or Boardwalk Replacement				
BASCR Nature Trail Boardwalk Replacement	225,000	225,000	\$225,000	\$225,00
Dubois Park Pedestrian Bridge Deck Replacement	60,000	0	\$0	;
Beach Access Dune Crossover and Dock Repair and Replacement	166,360	166,360	\$131,227	\$131,22
Subtotal for Bridge or Boardwalk Replacement :	451,360	391,360	\$356,227	\$356,22
E02 - Existing Park Redevelopment or Expansion				
Bert Winters Park Redevelopment	1,700,000	1,700,000	\$835,246	\$115,17
Samuel Friedland District Park Expansion	3,000,000	3,000,000	\$193,197	\$64,9
Vestgate Park Restroom and Athletic Field Renovation	2,000,000	2,000,000	\$162,235	\$61,8
Dkeeheelee Park South Expansion	3,000,000	2,000,000	\$56,594	\$56,5
South Bay RV Campground Electrical Upgrade	200,000	216,000	\$361	\$30
Acreage Community Park Recreation Center	3,000,000	3,000,000	\$0	:
Subtotal for Existing Park Redevelopment or Expansion :	12,900,000	11,916,000	\$1,247,633	\$298,90
F02 - Fencing Replacement				
Countywide Fencing Replacement	290,001	290,001	\$210,001	\$125,1
Subtotal for Fencing Replacement :	290,001	290,001	\$210,001	\$125,17
F04 - Fresh Water Boat Ramps				
IPP Boat Ramp Replacement	400,000	400,000	\$399,821	\$399,82
BASCR Boat Ramp Replacement	250,000	267,500	\$33,555	\$11,3
Okeeheelee Park Ski Lake Boat Ramp Replacement	400,000	474,000		
Subtotal for Fresh Water Boat Ramps :	1,050,000	1,141,500	\$433,376	\$411,1
G04 - Group Pavilion Replacement				
lupiter Island Pavilion Replacement	150,000	86,044	\$86,044	\$86,0
ake Biwa Pavilion Replacement	300,000	300,000	\$45,215	\$32,79
Countywide Picnic Shelter Replacement	300,000	334,000	\$334,000	\$216,7
Sunset Cove Pavilion Replacement	150,000	159,500	\$9,788	\$2
Carlin Beach Pavilion Replacement	150,000	159,500	\$6,800	\$26
PP Center Drive Pavilion Replacement	150,000	159,500	\$267	\$2
Duncan Padget Park Picnic Area Improvements	0	235,000	\$9,663	\$9,6
rolog Converge Printed on: 11/14/2022 Palm_Beac	sh.			Pa





Description	Original Budget	Amended Budget	Committed Costs	Expended Costs
Parks	and Recreation			
Subtotal for Group Pavilion Replacement :	1,200,000	1,433,544	\$482,115	\$336,37
N02 - New Park Development				
Community Park New Development	5,900,000	2,000,000	\$738,853	\$254,38
Canyon's District Park New Park Development	12,000,000	24,983,740	\$12,229,950	\$10,936,12
Subtotal for New Park Development :	17,900,000	26,983,740	\$12,968,802	\$11,190,50
P02 - Parking Lot Lighting Replacement				
Ocean Inlet Park Street and Parking Lot Light Replacement	84,000	84,000	\$70,981	\$9,69
Jupiter Farms Parking Lot Light Replacement	60,000	100,000	\$61,115	\$13,63
Jupiter Beach Park Parking Lot Light Replacement	250,000	267,500	\$447	\$44
Ocean Reef Park Parking Lot Light Replacement	250,000	267,500	\$14,196	\$11,55
Caloosa Park Light Replacement	200,000	216,000	\$17,828	\$14,33
Carlin Park Parking Lot Light Replacement	200,000	216,000	\$11,788	\$9,50
Buttonwood Parking Lot Light Replacement	87,000	94,610	\$11,417	\$9,2
Dkeeheelee Park Street and Parking Lot Light Replacement	350,000	396,000	\$34,014	\$7,3
Vest Boynton Parking Lot Light Replacement	285,000	327,100	\$13,457	\$12,0
Morikami Park Light Replacement	144,000	167,640	\$17,740	\$2
Pioneer Park Light Replacement	60,000	68,600	\$112	\$1
BASCR Street and Parking Lot Light Replacement	540,000	638,600	\$0	:
JPP Street and Parking Lot Light Replacement	300,000	352,000	\$0	:
Haverhill Park Parking Lot Light Replacement	200,000	238,000	\$0	:
Oyer Park Street and Parking Lot Light Replacement	192,000	229,280	\$0	5
Subtotal for Parking Lot Lighting Replacement :	3,202,000	3,662,830	\$253,095	\$88,20
P06 - Playground Replacement				
JPP Osborne Boundless Playground Surface Replacement	175,000	166,839	\$166,839	\$166,8
Playground Replacement Countywide FY17	398,750	520,262	\$520,263	\$520,2
West Boynton Park Playground Surface Replacement	85,000	77,052	\$77,052	\$77,0
Lake Lytal Park Activity Building Playground Replacement	77,750	77,750	\$77,750	\$77,7
Playground Replacement Countywide FY18	812,000	2,401,750	\$1,114,851	\$63,85
Playground Replacement Countywide FY19	421,500	375,000	\$12,843	\$12,84
Nest Boynton Skate Park Repair and Renovation	150,000	150,000	\$150,000	\$150,0
BASCR Boundless Playground Surface Replacement	100,000	82,256	\$82,256	\$82,2
Limestone Creek ADA Playground Surface Replacement	40,000	15,984	\$15,984	\$15,9
Subtotal for Playground Replacement :	2,260,000	3,866,893	\$2,217,837	\$1,166,83
P08 - Public Building Repair Replacement & Expansion				
Sunset Cove Amphitheater Sound System Replacement	150,000	3,330	\$0	\$
JBE Barn Painting and Rust Treatment	250,000	204,678	\$204,678	\$204,67
		,•	,, <del>-</del>	





126,000   113,455   113,456   111,250   113,455   113,456   111,250   113,455   113,456   111,250   113,455   113,456   111,250   113,455   113,456   111,250   113,455   113,456   111,250   113,455   113,456   111,250   113,455   113,456   111,250   113,455   113,456   111,250   113,455   113,456   111,250   113,455   113,456   111,250   113,455   113,456   113,455   113,456   113,455   113,456   113,455   113,456   113,455   113,456   113,455   113,456   113,455   113,456   113,455   113,455   113,456   113,455   113,	P08 - Public Building Repair Replacement & Expansion  JBE Sound System Replacement  Ocean Rescue Wooden Guard Tower Repair and Renovation  JPP Triplex Building Replacement  Dubois Park Var Historic Building Repair and Renovation  Lake Lytal Multipurpose Complex Building Replacement	120,000			
126,000   113,455   113,456   111,250   113,455   113,456   111,250   113,455   113,456   111,250   113,455   113,456   111,250   113,455   113,456   111,250   113,455   113,456   111,250   113,455   113,456   111,250   113,455   113,456   111,250   113,455   113,456   111,250   113,455   113,456   111,250   113,455   113,456   111,250   113,455   113,456   113,455   113,456   113,455   113,456   113,455   113,456   113,455   113,456   113,455   113,456   113,455   113,456   113,455   113,455   113,456   113,455   113,	UBE Sound System Replacement  Ocean Rescue Wooden Guard Tower Repair and Renovation  UPP Triplex Building Replacement  Oubois Park Var Historic Building Repair and Renovation  Lake Lytal Multipurpose Complex Building Replacement				
December   Rescue Wooden Guard Tower Repair and Renovation   100,000   100,000   \$10,686   \$10	Ocean Rescue Wooden Guard Tower Repair and Renovation  JPP Triplex Building Replacement  Dubois Park Var Historic Building Repair and Renovation  Lake Lytal Multipurpose Complex Building Replacement				
PPP Triplex Building Replacement	JPP Triplex Building Replacement Dubois Park Var Historic Building Repair and Renovation Lake Lytal Multipurpose Complex Building Replacement	100,000	113,455	\$113,456	\$113,4
Subols Park Var Historic Building Repair and Renovation         1,000,000         1,000,000         \$220,298         \$46           Jake Lytal Multipurpose Complex Building Replacement         780,000         863,400         \$1,426         \$1           Jokenbelse Park Socier Complex Building Replacement         780,000         853,400         \$1,426         \$1           Jokenbelse Park Socier Complex Building Replacement         780,000         853,400         \$1,426         \$1           Jake Lytal Park Maintenance Building Replacement         500,000         540,000         \$902         \$1           Jake Lytal Park Maintenance Building Replacement         500,000         540,000         \$902         \$1           Jake Lytal Park Maintenance Building Replacement         780,000         \$64,000         \$902         \$1           John Word Park Am Maintenance Building Replacement         780,000         \$76,000         \$1,837,64         \$1,370           Jer Park Subvision Office Building Replacement         780,000         590,000         \$0         \$0           Jeal Park Maintenance Building Replacement         500,000         595,000         \$0         \$0           Jubicis Park Maintenance Building Replacement         500,000         595,000         \$0         \$0           Vest Defray Regional Park Maintenance Building Rep	Dubois Park Var Historic Building Repair and Renovation  Lake Lytal Multipurpose Complex Building Replacement		100,000	\$10,686	\$10,6
Aske Lytal Multipurpose Complex Building Replacement   780,000   853,400   \$1,426   \$1	Lake Lytal Multipurpose Complex Building Replacement	780,000	780,000	\$118,864	\$69,4
Ace   Lytal Softball Complex Building Replacement   780,000   853,400   \$1,426   \$1		1,000,000	1,000,000	\$220,298	\$46,5
Scheeheelee Park Soccer Complex Building Replacement   780,000   853,400   \$1,426   \$1	also Lytel Coffinal Compley Dyilding Depleasment	780,000	853,400	\$1,426	\$1,4
Lake Ida Park Maintenance Building Replacement         500,000         \$40,000         \$902         1           Lake Lytal Park Maintenance Building Replacement         500,000         540,000         \$902         1           Pinewoods Park Althelic Complex Building Replacement         780,000         876,800         \$1,426         \$1           Decan Inlet Park and Marina Renovation and Expansion         5,000,000         5,700,000         \$1,833,764         \$1,370           Dep Parks Division Office Building Addition         2,500,000         750,000         \$0         \$0           Calcosa Park Var Building Renovation and Replacement         780,000         950,200         \$0         \$0           Canal Point Community Center Building Replacement         500,000         595,000         \$0         \$0           Carlin Park Maintenance Building Replacement         500,000         595,000         \$0         \$0           Vest Delray Regional Park Maintenance Building Replacement         500,000         595,000         \$0         \$0           Vest Delray Regional Park Maintenance Building Replacement         500,000         595,000         \$0         \$0           Vest Delray Regional Park Maintenance Building Replacement         500,000         595,000         \$0         \$0           Vest Delray Regional Park Maintenance Buil	Lake Lytai Solibaii Complex Building Replacement	780,000	853,400	\$1,426	\$1,4
ake Lytal Park Maintenance Building Replacement         500,000         \$40,000         \$902         3.88           Pinewoods Park Athletic Complex Building Replacement         780,000         \$76,000         \$1,426         \$1           Doean Intel Park and Marina Renovation and Expansion         5,000,000         5,700,000         \$1,833,764         \$1,370           PP Parks Division Office Building Addition         2,500,000         750,000         \$0         \$0           Carala Point Community Center Building Replacement         500,000         595,000         \$0         \$0           Carala Point Community Center Building Replacement         500,000         595,000         \$0         \$0           Carala Point Community Center Building Replacement         500,000         595,000         \$0         \$0           Carala Point Community Center Building Replacement         500,000         595,000         \$0         \$0           Carala Point Maintenance Building Replacement         500,000         595,000         \$0         \$0           West Delray Regional Park Maintenance Building Replacement         500,000         595,000         \$0         \$0           West Delray Regional Park Maintenance Building Replacement         500,000         \$88,485         \$88,485         \$88,486         \$88           Subbotal for Pu	Okeeheelee Park Soccer Complex Building Replacement	780,000	853,400	\$1,426	\$1,4
Prinewoods Park Athletic Complex Building Replacement 780,000 876,800 \$1,426 \$1 Decan Inlet Park and Marina Renovation and Expansion 5,000,000 5,700,000 \$1,833,764 \$1,370 Decan Inlet Park and Marina Renovation and Expansion 5,000,000 760,000 \$0 Decan Inlet Park Division Office Building Addition 2,500,000 760,000 \$0 Decan Park Var Building Renovation and Replacement 780,000 950,200 \$0 Decan Park Var Building Renovation and Replacement 780,000 950,000 \$0 Decan Park Var Building Replacement 780,000 595,000 \$0 Decan Park Maintenance Building Replacement 790,000 595,000 \$0 Decan Park Maintenance Building Replacement 800,000 595,000 \$0 Decan Park Maintenance Building Replacement 800,000 \$0 Decan Park Maintenance Building Replacement 800,000 \$0 Decan Park Maintenance Building Replacement 800,000 \$0 Decan Park Maintenance 800,000 \$0	_ake Ida Park Maintenance Building Replacement	500,000	540,000	\$902	\$9
Decean Inlet Park and Marina Renovation and Expansion   5,000,000   5,700,000   \$1,833,764   \$1,370	Lake Lytal Park Maintenance Building Replacement	500,000	540,000	\$902	\$9
PP Parks Division Office Building Addition   2,500,000   750,000   \$0	Pinewoods Park Athletic Complex Building Replacement	780,000	876,800	\$1,426	\$1,4
Caloosa Park Var Building Renovation and Replacement   780,000   950,200   \$0   Carall Point Community Center Building Replacement   500,000   595,000   \$0   Carall Point Community Center Building Replacement   500,000   595,000   \$0   Carall Point Maintenance Building Replacement   500,000   595,000   \$0   Carallin Park Building Repair Replacement   500,000   595,000   \$0   Carallin Park Restroom Replacement   500,000   595,000   \$0   Carallin Park Restroom Replacement   500,000   595,000   \$0   Carallin Park Restroom Replacement   270,000   288,100   4882   Carallin Park East Restroom Replacement   270,000   288,100   4882   Carallin Park East Restroom Replacement   270,000   288,100   4882   Carallin Park East Restroom Replacement   270,000   27	Ocean Inlet Park and Marina Renovation and Expansion	5,000,000	5,700,000	\$1,833,764	\$1,370,6
Carala Point Community Center Building Replacement   500,000   595,000   \$0   Carlin Park Maintenance Building Replacement   500,000   595,000   \$146,670   \$146	JPP Parks Division Office Building Addition	2,500,000	750,000	\$0	:
Carlin Park Maintenance Building Replacement         500,000         595,000         \$0           Dubois Park Maintenance Building Replacement         500,000         595,000         \$0           West Delray Regional Park Maintenance Building Replacement         500,000         595,000         \$0           Sunset Cove Amphitheater Stage Renovations         0         146,670         \$146,670	Caloosa Park Var Building Renovation and Replacement	780,000	950,200	\$0	
Dubois Park Maintenance Building Replacement   500,000   595,000   \$0   \$0   \$0   \$0   \$0   \$0   \$0	Canal Point Community Center Building Replacement	500,000	595,000	\$0	
West Delray Regional Park Maintenance Building Replacement         500,000         595,000         \$0           Sunset Cove Amphitheater Stage Renovations         0         146,670         \$1,822           ROZ - Restroom Replacement         200,000         88,485         \$88,486	Carlin Park Maintenance Building Replacement	500,000	595,000	\$0	
Substotal for Public Building Repair Replacement & Expansion : 16,800,000 16,645,333 \$2,509,255 \$1,822 \$2,509,255 \$1,822 \$3,000 \$2,000 \$2,000 \$2,000 \$2,000 \$3,000	Dubois Park Maintenance Building Replacement	500,000	595,000	\$0	:
Subtotal for Public Building Repair Replacement & Expansion :       16,800,000       16,645,333       \$2,509,255       \$1,822         R02 - Restroom Replacement       200,000       88,485       \$88,486       \$88         Canal Point Restroom Replacement       270,000       288,100       \$482       388         Connot Stretch Pavilion Restroom Replacement       270,000       288,100       \$482       388         Juno Park Restroom Replacement       270,000       288,100       \$482       388         PP Var Restroom Replacement       270,000       288,100       \$482       388         PP Var Restroom Replacement       270,000       288,100       \$482       388         Carlin Park East Restroom Replacement       810,000       908,600       \$1,478       \$1         Carlin Park East Restroom Replacement       270,000       311,200       \$506       388         PP Nursery Restroom Replacement       270,000       319,300       \$0	Nest Delray Regional Park Maintenance Building Replacement	500,000	595,000	\$0	
R02 - Restroom Replacement  Kreusler Park Restroom Replacement- Canal Point Restroom Replacement 270,000 288,100 \$482 510 510 510 510 510 510 510 510 510 510	Sunset Cove Amphitheater Stage Renovations	0	146,670	\$146,670	\$146,6
R02 - Restroom Replacement  Kreusler Park Restroom Replacement- Canal Point Restroom Replacement 270,000 288,100 \$482 510 510 510 510 510 510 510 510 510 510		46 800 000	40 045 222		\$4 922 O
Canal Point Restroom Replacement       270,000       288,100       \$482       50         ohn Stretch Pavilion Restroom Replacement       270,000       288,100       \$482       50         uno Park Restroom Replacement       270,000       288,100       \$482       50         Triangle Park Restroom Replacement       270,000       288,100       \$482       50         PP Var Restroom Replacement       810,000       908,600       \$1,478       \$1         Carlin Park East Restroom Replacement       270,000       311,200       \$506       50         PP Nursery Restroom Replacement       270,000       319,300       \$0	·	200 000	88 485	\$88.486	\$88,4
John Stretch Pavilion Restroom Replacement       270,000       288,100       \$482       5	·			400,100	
Juno Park Restroom Replacement       270,000       288,100       \$482       5         Friangle Park Restroom Replacement       270,000       288,100       \$482       5         JPP Var Restroom Replacement       810,000       908,600       \$1,478       \$1         Carlin Park East Restroom Replacement       270,000       311,200       \$506       5         JPP Nursery Restroom Replacement       270,000       319,300       \$0				\$482	
Triangle Park Restroom Replacement         270,000         288,100         \$482         \$100           IPP Var Restroom Replacement         810,000         908,600         \$1,478         \$100           Carlin Park East Restroom Replacement         270,000         311,200         \$506         \$100           IPP Nursery Restroom Replacement         270,000         319,300         \$0			288.100		\$4
IPP Var Restroom Replacement         810,000         908,600         \$1,478         \$1           Carlin Park East Restroom Replacement         270,000         311,200         \$506         \$1           IPP Nursery Restroom Replacement         270,000         319,300         \$0	John Stretch Pavilion Restroom Replacement	270,000		\$482	\$4 \$4
Carlin Park East Restroom Replacement         270,000         311,200         \$506         \$           JPP Nursery Restroom Replacement         270,000         319,300         \$0	John Stretch Pavilion Restroom Replacement Juno Park Restroom Replacement	270,000 270,000	288,100	\$482 \$482	\$4 \$4 \$4
IPP Nursery Restroom Replacement 270,000 319,300 \$0	John Stretch Pavilion Restroom Replacement Juno Park Restroom Replacement Triangle Park Restroom Replacement	270,000 270,000 270,000	288,100 288,100	\$482 \$482 \$482	\$4 \$4 \$4 \$4
	John Stretch Pavilion Restroom Replacement Juno Park Restroom Replacement Triangle Park Restroom Replacement JPP Var Restroom Replacement	270,000 270,000 270,000 810,000	288,100 288,100 908,600	\$482 \$482 \$482 \$1,478	\$4: \$4: \$4: \$4: \$1,4:
IPP Daycamp Restroom Replacement 270,000 319,300 80	John Stretch Pavilion Restroom Replacement Juno Park Restroom Replacement Friangle Park Restroom Replacement JPP Var Restroom Replacement Carlin Park East Restroom Replacement	270,000 270,000 270,000 810,000 270,000	288,100 288,100 908,600 311,200	\$482 \$482 \$482 \$1,478 \$506	\$4: \$4: \$4: \$4: \$1,4' \$5:
	John Stretch Pavilion Restroom Replacement Juno Park Restroom Replacement Friangle Park Restroom Replacement JPP Var Restroom Replacement Carlin Park East Restroom Replacement JPP Nursery Restroom Replacement	270,000 270,000 270,000 810,000 270,000	288,100 288,100 908,600 311,200 319,300	\$482 \$482 \$482 \$1,478 \$506 \$0	\$4 \$4 \$4 \$4 \$1,4
	John Stretch Pavilion Restroom Replacement Juno Park Restroom Replacement Triangle Park Restroom Replacement JPP Var Restroom Replacement Carlin Park East Restroom Replacement JPP Nursery Restroom Replacement JPP Daycamp Restroom Replacement	270,000 270,000 270,000 810,000 270,000 270,000	288,100 288,100 908,600 311,200 319,300 319,300	\$482 \$482 \$482 \$1,478 \$506 \$0	\$4: \$4: \$4: \$1,4' \$5:
	John Stretch Pavilion Restroom Replacement Juno Park Restroom Replacement Friangle Park Restroom Replacement JPP Var Restroom Replacement Carlin Park East Restroom Replacement JPP Nursery Restroom Replacement	270,000 270,000 270,000 810,000 270,000 270,000 270,000	288,100 288,100 908,600 311,200 319,300 319,300	\$482 \$482 \$482 \$1,478 \$506 \$0 \$0	\$4 \$4 \$4 \$4 \$1,4 \$5
	Canal Control Control	270,000		\$482	
11 Nostron Number 10 Neplacement 270,000 90	ohn Stretch Pavilion Restroom Replacement uno Park Restroom Replacement riangle Park Restroom Replacement PP Var Restroom Replacement carlin Park East Restroom Replacement PP Nursery Restroom Replacement PP Daycamp Restroom Replacement	270,000 270,000 270,000 810,000 270,000 270,000	288,100 288,100 908,600 311,200 319,300 319,300	\$482 \$482 \$482 \$1,478 \$506 \$0	\$4 \$4 \$4 \$1,4
	ohn Stretch Pavilion Restroom Replacement uno Park Restroom Replacement riangle Park Restroom Replacement PP Var Restroom Replacement tarlin Park East Restroom Replacement PP Nursery Restroom Replacement PP Daycamp Restroom Replacement PP Daycamp Restroom Replacement PP Restroom Number 10 Replacement	270,000 270,000 270,000 810,000 270,000 270,000 270,000	288,100 288,100 908,600 311,200 319,300 319,300	\$482 \$482 \$482 \$1,478 \$506 \$0 \$0	\$4 \$4 \$4 \$4 \$1,4



Gulfatream Park Septic System Replacement         100,000         100,000         \$99,985         \$2           Duncan Padget Maintenance Office Septic System Replacement         50,000         50,000         \$5,748         \$           Lake Lyial Park Septic System Replacement         50,000         50,000         \$50,000	Description	Original Budget	Amended Budget	Committed Costs	Expended Costs
Caldons Park Septic System Replacement		Parks and Recreation			
Collection	S02 - Sanitary Sewer/Septic Systems				
Duncan Padget Maintenamor Office Septic System Replacement	Caloosa Park Septic System Replacement	100,000	100,000	\$62,970	\$34,878
Moritanni Park Septic System Replacement   150,000   159,500   \$45,167   \$25	Gulfstream Park Septic System Replacement	100,000	100,000	\$99,965	\$28,477
Late Lytin Park Septic System Replacement   \$0,000   \$4,000   \$400   \$30   Veterans Park Irrigation Weil Replacement   \$0,000   \$4,262   \$34,262   \$32,262   \$33   Subtotal for Sanitary Sewer/Septic Systems : \$96,000   \$1,87,387   \$597,266   \$338   Stitu Sport Court Replacement/ Resurfacing   \$20,000   \$270,000   \$1,860   \$3   Havefull Park Recognisted Court Replacement   \$270,000   \$270,000   \$1,860   \$3   Cabana Colorny Baskabali Court Replacement   \$270,000   \$20,000   \$32,000   \$33   Subtotal for Sport Sport Recursion   \$270,000   \$20,000   \$32,000   \$33   Subtotal for Sport Court Replacement   \$270,000   \$20,000   \$30,000   \$30   Subtotal for Sport Court Replacement   \$270,000   \$28,100   \$29,894   \$3   Subtotal for Sport Court Replacement   \$270,000   \$28,100   \$28,882   Subtotal for Sport Court Replacement   \$35,000   \$30   Sports Lighting Replacement Countywide PY17   \$4,200,000   \$4,113,806   \$33,398   \$333,398   \$33,398   \$335   Sports Lighting Replacement Countywide PY19   \$200,000   \$20,000   \$21,037   \$25   Sports Lighting Replacement Countywide PY19   \$200,000   \$27,000   \$37,2712   \$75   Sports Lighting Replacement Countywide PY20   \$30,000   \$27,420,000   \$27,420,000   \$30,430   \$30,400   Sports Lighting Replacement Countywide PY20   \$30,000   \$3	Duncan Padget Maintenance Office Septic System Replacement	50,000	50,000	\$5,748	\$5,748
Veterans Park Intigation Well Replacement (1990)         50,000         24,262         324,262         32           Subtotal for Sanitary Sewer/Septic Systems :         950,000         1,667,987         3697,266         338           S10 - Sport Court Replacement/ Resurfacing         270,000         270,000         \$1,859         \$           Hewerfull Park Requested Court Resurfacing         12,000         220,000         \$32,000         31,000         32,000	Morikami Park Septic System Replacement	150,000	159,500	\$45,167	\$25,620
Subtotal for Sanitary Sower/Septic Systems :   969,000   1,857,867   3997,266   5385   5385   5395	Lake Lytal Park Septic System Replacement	50,000	54,000	\$90	\$90
Site   Sport Court Replacement   Resurfacing	Veterans Park Irrigation Well Replacement	50,000	24,262	\$24,262	\$24,26
Halverniii Park Racquestail Court Replacement	Subtotal for Sanitary Sewer/Septic Systems :	950,000	1,657,987	\$597,266	\$360,484
Cabana Colony Basketball Court Resurfacing   12,000   12,000   \$12,000   \$21,000   \$32,000   \$	S10 - Sport Court Replacement/ Resurfacing				
Cabana Colony Basketball Court Resurfacing   12,000   12,000   \$12,000   \$21,000   \$32,000   \$	Haverhill Park Racquetball Court Replacement	270,000	270,000	\$1,689	\$1,689
West Jupiter Park Basketball Court Resurfacing         20,000         20,000         \$20,000 <td>·</td> <td></td> <td></td> <td></td> <td>\$12,000</td>	·				\$12,000
Lake Lytal Park Racquetball Court Replacement         270,000         288,100         \$28,882           Duncan Padget Park Racquetball Court Replacement         135,000         0         \$0           Subtotal for Sport Court Replacement/ Resurfacing:         1,517,000         1,400,100         \$92,265         \$3           \$12 - Sports Lighting Replacement         Sports Lighting Replacement Countywide FY17         4,200,000         4,200,000         \$4,113,806         \$3,95           Sports Lighting Replacement Countywide FY18         1,200,000         393,288         \$393,298         \$38           Sports Lighting Replacement Countywide FY19         200,000         200,000         \$21,037         \$2           Sports Lighting Replacement Countywide FY20         1,300,000         97,000         \$792,712         \$75           Sports Lighting Replacement Countywide FY21         4,050,000         3,749,000         \$2,422,068         \$1,70           Sports Lighting Replacement Countywide FY22         900,000         1,0470,000         \$1,633         \$8           Subtotal for Sports Lighting Replacement :         11,850,000         10,473,298         \$7,744,553         \$6,82           Z90 - Department Reserves         0         981,210         \$3,742,467         \$28,41           Total for Parks and Recreation: </td <td>West Jupiter Park Basketball Court Resurfacing</td> <td>20,000</td> <td>20,000</td> <td>\$20,000</td> <td>\$20,000</td>	West Jupiter Park Basketball Court Resurfacing	20,000	20,000	\$20,000	\$20,000
Duncan Padget Park Racquetball Court Replacement         135,000         0         \$0           Subtotal for Sport Court Replacement/ Resurfacing :         1,517,000         1,400,100         \$92,265         \$3           S12 - Sports Lighting Replacement           Sports Lighting Replacement Countywide FY17         4,200,000         4,200,000         \$4,113,806         \$3,95           Sports Lighting Replacement Countywide FY18         1,200,000         393,298         \$393,29		810,000	810,000	\$29,694	\$1,319
Subtotal for Sport Court Replacement/ Resurfacing : 1.517,000 1.400,100 \$92,265 \$33	Lake Lytal Park Racquetball Court Replacement	270,000	288,100	\$28,882	\$482
S12 - Sports Lighting Replacement	Duncan Padget Park Racquetball Court Replacement	135,000	0	\$0	\$6
Sports Lighting Replacement Countywide FY17         4.200,000         4.200,000         \$4,113,806         \$3.95           Sports Lighting Replacement Countywide FY18         1,200,000         393,298         \$393,298         \$38           Sports Lighting Replacement Countywide FY19         200,000         200,000         \$21,037         \$2           Sports Lighting Replacement Countywide FY20         1,300,000         927,000         \$792,712         \$75           Sports Lighting Replacement Countywide FY21         4,050,000         3,749,000         \$2,422,068         \$1,70           Sports Lighting Replacement Countywide FY22         900,000         1,004,000         \$1,633         \$           Subtotal for Sports Lighting Replacement :         11,850,000         10,473,298         \$7,744,553         \$6,82           Z90 - Department Reserves         0         981,210         \$25,41         \$25,41           Forgram           Program           Program           Program           Program Reserves           Program Reserves           Program Reserves           Program Reserves	Subtotal for Sport Court Replacement/ Resurfacing :	1,517,000	1,400,100	\$92,265	\$35,490
Sports Lighting Replacement Countywide FY18         1,200,000         393,298         \$393,298         \$395           Sports Lighting Replacement Countywide FY19         200,000         200,000         \$21,037         \$2           Sports Lighting Replacement Countywide FY20         1,300,000         927,000         \$792,712         \$75           Sports Lighting Replacement Countywide FY21         4,050,000         3,749,000         \$2,422,068         \$1,70           Sports Lighting Replacement Countywide FY22         900,000         1,004,000         \$1,633         \$           Subtotal for Sports Lighting Replacement :         11,850,000         10,473,298         \$7,744,553         \$6,82           Z90 - Department Reserves         0         981,210           Subtotal for Department Reserves :         0         981,210           Total for Parks and Recreation:         113,415,411         136,410,763         \$32,742,467         \$25,41           Program           Z90 - Department Reserves         0         0         0         0	S12 - Sports Lighting Replacement				
Sports Lighting Replacement Countywide FY19   200,000   200,000   \$21,037   \$2   \$25,41   \$	Sports Lighting Replacement Countywide FY17	4,200,000	4,200,000	\$4,113,806	\$3,950,568
Sports Lighting Replacement Countywide FY20         1,300,000         927,000         \$792,712         \$75           Sports Lighting Replacement Countywide FY21         4,050,000         3,749,000         \$2,422,068         \$1,70           Sports Lighting Replacement Countywide FY22         900,000         1,04,000         \$1,633         \$           Subtotal for Sports Lighting Replacement :         11,850,000         10,473,298         \$7,744,553         \$6,82           Z90 - Department Reserves         0         981,210         \$3,742,467         \$2,442,4		1,200,000	393,298	\$393,298	\$393,298
Sports Lighting Replacement Countywide FY21         4,050,000         3,749,000         \$2,422,068         \$1,70           Sports Lighting Replacement Countywide FY22         900,000         1,004,000         \$1,633         \$           Subtotal for Sports Lighting Replacement :         11,850,000         10,473,298         \$7,744,553         \$6,82           Z90 - Department Reserves         0         981,210	Sports Lighting Replacement Countywide FY19	200,000	200,000	\$21,037	\$21,037
Sports Lighting Replacement Countywide FY22         900,000         1,004,000         \$1,633         \$           Subtotal for Sports Lighting Replacement :         11,850,000         10,473,298         \$7,744,553         \$6,82           Z90 - Department Reserves         0         981,210           Subtotal for Department Reserves :         0         981,210           Total for Parks and Recreation:         113,415,411         136,410,763         \$32,742,467         \$25,41           Program           Z90 - Department Reserves           Program Reserves         0         0         0	Sports Lighting Replacement Countywide FY20	1,300,000	927,000	\$792,712	\$754,131
Subtotal for Sports Lighting Replacement :         11,850,000         10,473,298         \$7,744,553         \$6,82           Z90 - Department Reserves         0         981,210	Sports Lighting Replacement Countywide FY21	4,050,000	3,749,000	\$2,422,068	\$1,709,058
Z90 - Department Reserves   20 981,210	Sports Lighting Replacement Countywide FY22	900,000	1,004,000	\$1,633	\$1,633
Parks Department Reserves         0         981,210           Subtotal for Department Reserves :         0         981,210    Total for Parks and Recreation:  113,415,411  136,410,763  \$32,742,467  \$25,41  Program  290 - Department Reserves  Program Reserves  0 0 0	Subtotal for Sports Lighting Replacement :	11,850,000	10,473,298	\$7,744,553	\$6,829,724
Subtotal for Department Reserves :         0         981,210           Total for Parks and Recreation:         113,415,411         136,410,763         \$32,742,467         \$25,41           Program           Z90 - Department Reserves         0         0         0	Z90 - Department Reserves				
Subtotal for Department Reserves :         0         981,210           Total for Parks and Recreation:         113,415,411         136,410,763         \$32,742,467         \$25,41           Program           290 - Department Reserves           Program Reserves         0         0	Parks Department Reserves	0	981,210		
Program  Z90 - Department Reserves  Program Reserves  0 0 0		0	981,210		
Z90 - Department Reserves  Program Reserves  0 0 0	Total for Parks and Recreation:	113,415,411	136,410,763	\$32,742,467	\$25,413,182
Program Reserves 0 0 0		Program			
	Z90 - Department Reserves				
Subtotal for Department Reserves : 0 0	Program Reserves	0	0		
	Subtotal for Department Reserves :	0	0		

### Palm Beach County Infrastructure Sales Tax Program



Appropriated - Detailed

Description	Original Budget	Amended Budget	Committed Costs	Expended Costs
Total for Program:	0	0		
Grand Totals:	497,019,487	583,997,561	\$263,214,543	\$198,179,475