

Plan

- Approved by voters November 8, 2016
- Tax began January 1, 2017
- One-Cent
- Up to 10 Years
 - Ends if \$2.7 billion is collected before September 1st of any year
- Created citizen oversight committees to review spending for compliance with approved projects
- Distribution:

•	School B	oard	50.0%
	3C11001 B	odra	30.0%

• PBC 30.0%

Municipalities 20.0%



Sales Tax

- Surtax applies to all transactions subject to the State Sales Tax
- Tax applies to first \$5,000 of sales price of tangible personal property
- Many items exempt
 - Groceries, baby food, and formula
 - Medicines
- Surtax stays local

Ballot Language

PALM BEACH COUNTY DISTRICT SCHOOLS, CITIES AND COUNTY GOVERNMENT INFRASTRUCTURE ONE-CENT SALES SURTAX

To enhance education by improving district-owned school buildings, equipment, technology and security; purchase school buses, public safety vehicles and equipment; and equip, construct and repair roads, bridges, signals, streetlights, sidewalks, parks, drainage, shoreline and wastewater infrastructure, recreational and governmental facilities; shall the County levy a one-cent sales surtax beginning January 1, 2017 and automatically ending on or before December 31, 2026, with independent oversight by citizen committees?

FOR THE ONE CENT SALES TAX


AGAINST THE ONE CENT SALES TAX

Adopted Project List By Department and Category Total \$709,378,174

Engineering Bridge Modifications/Replacement Roads - Resurfacing/Striping Pathways Signals & Signal Systems - Replacement/Enhancements Street Lighting - New/Replacement CR 880 Canal Bank Stabilization Belvedere Road Canal Piping Drainage Improvements/Pipe Replacements Total	\$	43,400,000 86,600,000 5,000,000 15,000,000 12,000,000 5,000,000 1,000,000 28,000,000
Facilities Sheriff Buildings & Equipment - Replacement/Renovations Judicial Housing General Government - Renewal/Renovations Total	·	186,890,397 74,026,527 31,200,000 95,922,200 388,039,124
Parks Playground Replacement Sports Lighting & Court Replacement Athletic Field Renovations Roadway/Pathway/Bridge/Parking Lot/Access Repairs Aquatic Facility Repair/Replacement Building/Restroom/Septic/Pavillion Repair/Replacement Boat Ramp Replacement New/Existing Park Development/Redevelopment/Expansion Total	\$	2,260,000 13,367,000 22,820,000 5,227,550 17,144,500 27,170,000 1,050,000 36,300,000 125,339,050

Engineering Project Status

- Projects Complete by Engineering
 - 33 Resurfacing \$24.0 m
 - 2 Signal & Signal Systems \$0.7 m
 - 2 Drainage (Pipe Replacements) \$1.3 m
- Projects Completed by others
 - Seminole Dr. bridge over LWDD Lat. 16 Canal (by FDOT) \$0.7 m
 - Okeechobee Blvd & Sapodilla Ave. mast arm signal (by Kravis Center) \$0.5 m
- Projects Started
 - 15 Bridges
 - 16 Resurfacing
 - 23 Restriping
 - 2 Pathway
 - 4 Signal & Signal Systems
 - Many Street Lighting
 - 1 Canal Stabilization
 - 4 Drainage (Improvements)
 - 2 Drainage (Pipe Replacements)



Facilities Project Status

Completed

- Countywide Radio Replacement (General Government Facilities) \$870,000
- Radio Replacements (Sheriff) \$7,432,384

In Close-Out

- PBSO Evidence (Sheriff) \$21,336,540
- Main County Courthouse Electronics System R/R (General Government Facilities) \$12,999,700
- Main Detention Center Electronics (Sheriff) \$10,300,000

Started

- Housing Units for Homeless, Extremely Low & Low Income (Housing) \$25.5M
- Countywide ADA Renovations (General Government Facilities) \$2,539,000
- PBSO Headquarters R/R (Sheriff) \$41,102,000
- Four Points (General Government Facilities) \$450,000
- Detention Center Facilities R/R (Sheriff) \$33,000,000
- Central County Housing Resource Center HRC2 (Housing) \$5,700,000
- Animal Care & Control (General Government Facilities) \$21,000,000

Parks Project Status

	C	ompleted	In Progress
Asphalt Paving and Striping	\$	478,802	\$ 244,009
Aquatic Facility Repair and Replacement		-	888,114
Athletic Field Renovations		-	1,219,132
Bridge or Boardwalk Replacement		225,000	75,214
Existing Park Redevelopment or Expansion		-	448,967
Fencing Replacement		-	125,171
Fresh Water Boat Ramp Replacement		-	399,821
Group Pavilion Replacement		86,044	222,971
New Park Development*		-	11,662,795
Parking Lot Lighting Replacement		-	219,225
Playground Replacement		1,087,104	59,324
Public Building Repair, Replacement and Expansion		113,456	648,949
Restroom Replacement		88,486	-
Sanitary Sewer and Septic System Replacement		79,934	300,944
Sport Court Replacement and Resurfacing		32,000	-
Sport Lighting Replacement		3,741,429	2,741,328
Total	\$	5,932,255	\$ 19,255,964

^{*} Includes Canyon District & Multiple Community Parks

Revenue Summary

	Actual		Estimate		Budget		Projected	
	FY 2	2017 - FY 2020	FY 2021		FY 2022	FY :	2023 - FY 2027	Total
Gross Revenues	\$	313,552,448	\$ 97,000,000	\$	98,165,601	\$	450,408,068	\$ 959,126,117
Interest		7,916,029	2,434,920		2,130,000		10,000,000	22,480,949
Total	\$	321,468,477	\$ 99,434,920	\$	100,295,601	\$	460,408,068	\$ 981,607,065

- FY 2021 estimate of \$97M is 10.6% higher than FY 2019
- FY 2022 Budget is based on State estimate
- FY 2023 and beyond assumes 3% annual increase
- Estimated FY 2022 General Reserves is \$73,556,121
- Surtax will end December 31, 2026

Revenue Summary – Ending a Year Early

		Actual	Estimate		Estimate		Projected			
	FY 2	2017 - FY 2020		FY 2021		FY 2022	FY	2023 - FY 2026		Total
Gross Revenues	\$	313,552,448	\$	97,000,000	\$	100,880,000	\$	356,183,397	\$	867,615,845
Interest		7,916,029		2,434,920		2,130,000		10,000,000		22,480,949
Total	\$	321,468,477	\$	99,434,920	\$	103,010,000	\$	366,183,397	\$	890,096,794

- FY 2022 would need to be 4% higher than FY 2021
- FY 2023 FY 2026 assumes a 4% annual increase


Revenue and Expenditure Summary

	FY 2	Actual 2017 - FY 2020	Estimate FY 2021	Budget FY 2022	FY	Projected 2023 - FY 2027	Total
Gross Revenues Interest	\$	313,552,448 7,916,029	\$ 97,000,000 2,434,920	\$ 98,165,601 2,130,000	\$	450,408,068 10,000,000	\$ 959,126,117 22,480,949
Total	\$	321,468,477	\$ 99,434,920	\$ 100,295,601	\$	460,408,068	\$ 981,607,065
Adopted Projects Changes	\$	262,225,721 1,700,000	\$ 75,246,832 8,400,000	\$ 77,474,597 -	\$	294,431,024 -	\$ 709,378,174 10,100,000
Total	\$	263,925,721	\$ 83,646,832	\$ 77,474,597	\$	294,431,024	\$ 719,478,174


• Estimated Revenues exceeding expenses - \$262.1 million

Projects Current Estimates

- Potential excess funds
 - \$262.1 million
- Additional funds needed for projects
 - \$204.5 million
- Projects were reviewed by consultants and it was determined:
 - Projects were needed
 - Estimates were reasonable







Engineering Project Plan by Category

				Additional		
	Ap	proved Plan	F	unding Needed	Pr	oposed Budget
Belvedere Rd. Canal Piping	\$	1,000,000	9	\$ 400,000	\$	1,400,000
Bridge Modifications		12,200,000		15,352,484		27,552,484
Bridge Replacements		31,855,000		29,634,000		61,489,000
CR 880 Canal Bank Stabilization		5,000,000		-		5,000,000
Drainage (Pipe Replacements)		2,862,580		-		2,862,580
Drainage Improvements		25,000,000		1,100,000		26,100,000
Pathways		5,300,000		1,200,000		6,500,000
Resurfacing		74,278,111		20,275,242		94,553,353
Signals and Signal Systems		14,616,351		450,484		15,066,835
Street Lighting		12,000,000		-		12,000,000
Striping		9,000,000		-		9,000,000
Department Reserve	-	2,887,958		(1,381,000)		1,506,958
	\$	196,000,000		\$ 67,031,210	\$	263,031,210

Belvedere Rd. Canal Piping		Approved oject Budget	Fun	Additional nding Needed	Proposed Budget
Belvedere Rd. Canal Piping	\$	1,000,000	\$	400,000	\$ 1,400,000
Bridge Modifications					
•	\$	000,000	\$	1,150,000	\$ 1,750,000
Palm Beach Lakes Blvd over FEC R/R		6,000,000	•	8,300,000	14,300,000
Lake Osborne Dr. over Lake Bass Canal		600,000		900,000	1,500,000
Donald Ross Rd. over Cypress Creek (N Br)		900,000		(899,758)	242
Donald Ross Rd. over Cypress Creek (S Br)		900,000		(899,758)	242
Barwick Rd. over LWDD Lat. 30 Canal		000,000		3,370,000	3,970,000
Clint Moore Rd. over LWDD E-4 Canal		000,000		(000,000)	-
East Ocean Ave. (C-812) over Hypoluxo Island Lagoon		000,000		4,782,000	5,382,000
CR-700 over SFWMD L-13 Canal		900,000		(750,000)	150,000
Bridge Modifications Total	\$	11,700,000	\$	15,352,484	\$27,052,484
Bridge Replacements					
•	\$	2,000,000	\$	6,000,000	\$ 8,000,000
Belvedere Rd over E-3 Canal	•	1,800,000	'	300,000	2,100,000
Congress Ave. over PBC Lat. 2 Canal		800,000		400,000	1,200,000
Congress Ave. over LWDD Lat. 24 Canal		600,000		500,000	1,100,000

		Approved		Additional	Proposed
Bridge Replacements Cont'd	Pro	oject Budget	Fυ	nding Needed	Budget
Corkscrew Blvd. over SFWMD Miami Canal	\$	900,000	\$	4,475,000	\$ 5,375,000
Jupiter Beach Rd. over Branch of ICWW		700,000		2,329,000	3,029,000
Summit Blvd. over C-51 Canal		10,000,000		11,863,000	21,863,000
Duda Rd. over SFWMD Lat. 14 Canal (Hillsboro Canal)		1,000,000		4,467,000	5,467,000
Seminole Dr. over LWDD Lat. 16 Canal		700,000		(700,000)	
Bridge Replacements Total	\$	18,500,000	\$	29,634,000	\$48,134,000
Drainage Improvements A1A from US1 to Donald Ross	\$	500,000	\$	500,000	\$ 1,000,000
Seminole Colony east (Okeechobee/Military) Seminole Colony west (Okeechobee/Military)	Ψ	1,200,000	Ψ	300,000	1,500,000
Drainage Improvements Total	\$	2,700,000	\$	1,100,000	\$ 3,800,000
Pathways Belvedere Road canal piping and sidewalk addition	\$	2,400,000	\$	1,200,000	\$ 3,600,000
Resurfacing CR 880 Brown's Farms Road	\$	3,000,000 2,000,000	\$	300,000	\$ 3,300,000 2,300,000

	Approved	Additional	Proposed
Resurfacing Cont'd	Project Budget	Funding Needed	Budget
Lantana Rd from I-95 to US-1	\$ 500,000	\$ 100,000	\$ 600,000
Lake Ida Rd from Congress Ave to Swinton Ave.	700,000	500,000	1,200,000
Seacrest Blvd from Gulfstream Blvd. to Hypoluxo Rd.	2,400,000	300,000	2,700,000
Hypoluxo Rd. from Military Trail to U.S. 1	1,400,000	740,000	2,140,000
Congress Ave. from Palm Beach Lakes to 45th St.	1,000,000	250,000	1,250,000
Belvedere Rd. from Benoist Farms to Jog Rd.	900,000	200,000	1,100,000
Woolbright Rd. from Congress Ave to Federal Hwy.	600,000	630,000	1,230,000
Lantana Rd. from Fla. Turnpike to Hagen Ranch Rd	300,000	280,000	580,000
Garden Rd. from Bee Line Hwy. to Investment Ln.	300,000	700,000	1,000,000
Davis Road from Melaleuca Ln. to Lake Worth Rd.	200,000	(199,758)	242
Palmetto Park Rd. from Glades Rd. to Crawford Blvd.	3,700,000	1,100,000	4,800,000
Jog Rd. from Linton Blvd to Lake Ida Rd	800,000	600,000	1,400,000
10Th Ave N. from Pinehurst Dr. to Haverhill Rd.	700,000	300,000	1,000,000
Palm Beach Lakes Blvd. from I-95 to U.S. 1	700,000	900,000	1,600,000
Belvedere Rd. from Jog Rd. to Haverhill Rd.	600,000	200,000	800,000
Westgate Ave. from Military Trail to Congress Ave.	500,000	250,000	750,000
Palm Beach Lakes Blvd. from Okeechobee Blvd. to I-95	400,000	500,000	900,000
S.W. 8th St. from S.W. 65th Ave. to Boca Rio Rd.	400,000	100,000	500,000
Sandy Run Rd. from 120th Place N. to Jupiter Farms Rd.	300,000	60,000	360,000

	Approved	Additional	Proposed
Resurfacing Cont'd	Project Budget	Funding Needed	Budget
Pipers Glen Blvd. from Jog Rd. to Military Trail	\$ 200,000	\$ 300,000	\$ 500,000
Fla Mango Rd. from Belvedere Rd. to N. of Old Okeechobee	200,000	70,000	270,000
Lantana Rd. from Hagen Ranch Rd. to I-95	2,000,000	1,280,000	3,280,000
Rodgers Rd. from County line to Miami Canal Rd.	500,000	70,000	570,000
Orange Blvd. from Seminole Pratt Whitney Rd. to Coconut	500,000	340,000	840,000
Old Boynton Rd. from Military Trail to Knuth Rd.	500,000	150,000	650,000
Haverhill Rd. from Roebuck Rd. to 45th St.	500,000	220,000	720,000
Boca Del Mar (Powerline to Palmetto)	400,000	50,000	450,000
10Th Ave N. from Congress Ave. to I-95	400,000	240,000	640,000
Kirk Rd. from Meleleuca Ln. to Purdy Ln.	400,000	200,000	600,000
Congress Ave. from Okeechobee Blvd. to Palm Beach Lakes	400,000	180,000	580,000
Center St. from Indiantown Rd. to Alt A-1-A	300,000	(300,000)	-
Old Dixie Hwy. from Alt A-1-A to County Line Rd.	300,000	200,000	500,000
Tabit Rd. from Dead End to N.W. Ave G	200,000	140,000	340,000
Eldorado Dr. from Pee Hokey Dr. to Muck City Rd.	200,000	(120,000)	80,000
Seville St. from Pee Hokey Dr. to Muck City Rd.	200,000	(120,000)	80,000
Joe Louis Blvd. from Dead End to Muck City Rd.	200,000	(115,000)	85,000
Rodgers Rd. from County line to E. 1.5 miles	200,000	(200,000)	-
Australian Ave. from 45th St. to Blue Heron Blvd.	200,000	000,000	000,008

	Approved	Additional	Proposed
Resurfacing Cont'd	Project Budget	Funding Needed	Budget
Indian / Scott / Spafford from Okeechobee Blvd. to Gardenia	\$ 200,000	\$ 40,000	\$ 240,000
Lake Ridge Blvd. from State Rd. 7 to Yamato Rd.	200,000	60,000	260,000
Boca Chase Dr. from Waterberry Dr. to State Rd. 7	200,000	330,000	530,000
Flavor Pict Rd. from Jog Rd. to Military Trail	200,000	300,000	500,000
Congress Ave. from Clint Moore Rd. to Lake Ida Rd.	2,400,000	900,000	3,300,000
Military Trail from Palmetto Park Rd to Clint Moore Rd.	2,300,000	800,000	3,100,000
Muck City Rd. from S.R. 700 to State Market Rd.	800,000	150,000	950,000
S.W. 18th St. from Boca Rio Rd. to Military Trail	700,000	600,000	1,300,000
Seminole Manor (residential roads)	500,000	200,000	700,000
Cam Estates (residential roads)	500,000	150,000	650,000
Royal Palm Beach Blvd. from 40th St. to Persimmon Blvd.	400,000	100,000	500,000
Jog Rd. from Forest Hill Blvd. to Summit Blvd.	400,000	300,000	700,000
Lakes of Boca Raton (residential roads)	200,000	600,000	800,000
Wedgeworth Rd. from Dead End to State Rd 880	200,000	(200,000)	-
Purdy Ln. from E-3 Canal to Kirk Rd.	200,000	200,000	400,000
Pioneer Rd. from Dead End to Jog Rd.	200,000	50,000	250,000
Lake Ida Rd. from Hagen Ranch Rd. to Congress Ave.	1,200,000	650,000	1,850,000
Old Dixie Hwy. from South County Line to Spanish River Blvd.	1,200,000	970,000	2,170,000
Corkscrew Blvd. from County line to U.S. 27	900,000	500,000	1,400,000

		Approved		Additional	Proposed
Resurfacing Cont'd	Pro	oject Budget	Fu	nding Needed	Budget
El Clair Ranch Rd. from Atlantic Ave. to Boynton Beach Blvd.	\$	700,000	\$	660,000	\$ 1,360,000
Bolles Canal from U.S. 27 to West 5 Miles		000,000		200,000	800,000
Belvedere Rd. from Australian Ave. to U.S. 1		600,000		300,000	900,000
Hooker Hwy. from Harris Rd. to S.R. 715		600,000		(450,000)	150,000
Judge Winnikoff Rd. from State Rd. 7 to Glades Rd.		500,000		530,000	1,030,000
Meleleuca Ln. from Military Trail to Davis Rd.		300,000		260,000	560,000
Coconut Blvd. from Orange Blvd to Northlake Blvd		300,000		(300,000)	-
Ponderosa Dr. from Judge Winnikoff Rd. to Glades Rd.		300,000		190,000	490,000
Lakeside Green/Willow Pond Rd. (residential roads)		200,000		520,000	720,000
Forest Hill Park, Forest Manor, Nazarene Park(residential roads)		200,000		170,000	370,000
C.R. 827 from U.S. 27 to E. 2 miles		300,000		50,000	350,000
C.R 827 from C.R. 827A to North 1 Mile		200,000		50,000	250,000
Cannon Way. Loop Rd. @ Haverhill Rd.		200,000		100,000	300,000
Resurfacing Total	\$	47,100,000	\$	20,275,242	\$67,375,242

	Approved	Additional	Proposed
Signals and Signal Systems	Project Budget	Funding Needed	Budget
Boynton Beach Blvd. & Seacrest Blvd.	\$ 400,000	\$ 250,000	\$ 650,000
Le Chalet Blvd. & Military Trail	400,000	150,000	550,000
Hypoluxo Road & Military Trail	400,000	250,000	650,000
Old Boynton & Military Trail	400,000	(399,516)	484
Summit Blvd. & Haverhill Road	400,000	150,000	550,000
Lantana Road & Congress Avenue	400,000	250,000	650,000
Cascades Isle Blvd. & Jog Road	400,000	50,000	450,000
Donald Ross Road & Military Trail	400,000	250,000	650,000
Okeechobee Blvd. & Sapodilla Avenue	500,000	(500,000)	
Signals and Signal Systems Total	\$ 3,700,000	\$ 450,484	\$ 4,150,484

Facilities Project Plan by Category

				Additional		
	Αŗ	oproved Plan	Fυ	nding Needs	Pro	posed Budget
General Government Facilities	\$	95,921,757	\$	76,342,896	\$	172,264,653
Housing		31,200,000		9,243,697		40,443,697
Judicial		74,026,527		2,781,610		76,808,137
Sheriff Equipment*		42,188,341		-		42,188,341
Sheriff - FDO		153,102,000		19,178,994		172,280,994
Department Reserve		499		-		499
	\$	396,439,124	\$	107,547,197	\$	503,986,321

^{*} includes body camera's, vehicles, and radios

Facilities Additional Funding - Projects by Category

General Government Facilities	Approved Project Budget		• •			Proposed Budget
Four Points	\$	450,000	\$	830,000	\$	1,280,000
Animal Care & Control		21,000,000		27,289,104		48,289,104
Government Center Renewal/Replacement		26,000,000		43,500,000		69,500,000
Countywide Buildings Renewal/Replacement		16,063,200		1,463,792		17,526,992
810 Datura Building Replacement		23,000,000		3,260,000		26,260,000
General Government Facilities Total	\$	86,513,200	\$	76,342,896	\$1	162,856,096
Central County Housing Resource Center	\$	5,700,000	\$	9,243,697	\$	14,943,697
Judicial						
Judicial Partners Records Warehouse	\$	23,000,000	\$	(23,000,000)	\$	-
Courthouse Buildout and Renovations		38,026,827		25,781,610		63,808,437
Judicial Total	\$	61,026,827	\$	2,781,610	\$	63,808,437
Sheriff - FDO						
Headquarters R&R	\$	41,102,000	\$	6,577,994	\$	47,679,994
Detention Center Facilities R/R (Phases 3-5)		33,000,000		10,000,000		43,000,000
North County Substation		2,800,000		(2,800,000)		-
Acreage Substation		3,350,000		301,000		3,651,000
Detention Facilities R/R (Phase 6)		40,000,000		4,100,000		44,100,000
PBSO District 1 Substation and Marine Unit				1,000,000		1,000,000
Sheriff - FDO Total	\$	120,252,000	\$	19,178,994	\$1	139,430,994

Parks Project Plan by Category

			Additional		
	Approved Plan	n F	funding Needed	Pro	posed Budget
Aquatic Facility Repair and Replacement	\$ 17,144,500) :	\$ 13,175,600	\$	30,320,100
Asphalt Paving & Striping	1,090,400)	67,633		1,158,033
Athletic Field Renovations	23,030,000)	(1,031,000)		21,999,000
Bridge or Boardwalk Replacement	475,000)	-		475,000
Existing Park Redevelopment or Expansion	18,400,000)	1,521,000		19,921,000
Fencing Replacement	500,000)	-		500,000
Fresh Water Boat Ramp Replacement	1,050,000)	91,500		1,141,500
Group Pavilion Replacement	1,371,044	1	62,500		1,433,544
New Park Development*	17,900,000)	12,083,740		29,983,740
Parking Lot Lighting Replacement	3,202,000)	460,830		3,662,830
Playground Replacement	3,866,893	3	-		3,866,893
Public Building Repair Replacement & Expansion	21,323,455	5	2,745,800		24,069,255
Restroom Replacement	3,578,485	5	465,000		4,043,485
Sanitary Sewer/Septic Systems	866,487	7	791,500		1,657,987
Sport Court Replacement/ Resurfacing	1,382,000)	18,100		1,400,100
Sports Lighting Replacement	11,750,000)	(470,000)		11,280,000
Department Reserves	108,786	<u> </u>	(16,251)		92,535
	\$ 127,039,050) :	\$ 29,965,952	\$	157,005,002

Additional

^{*} includes Canyon District & Multiple Community Parks

		Approved		Additional	Proposed
Aquatic Facility Repair and Replacement	Pr	oject Budget	Fυ	nding Needed	Budget
Lake Lytal Pool Facility Replacement	\$	6,000,000	\$	6,152,500	\$ 12,152,500
Aqua Crest Pool Facility Replacement		6,000,000		6,152,500	12,152,500
North County Pool Facility Repairs and Renovation		1,800,000		262,000	2,062,000
Coconut Cove Waterpark Facility Repairs and Renovation		1,100,000		349,000	1,449,000
Calypso Bay Waterpark Facility Repairs and Renovation		1,330,000		259,600	1,589,600
Aquatic Facility Repair and Replacement Total	\$	16,230,000	\$	13,175,600	\$ 29,405,600
Asphalt Paving and Striping					
Okeeheelee North Parking Lot Repairs	\$	65,000	\$	8,900	\$ 73,900
Countywide Park Roadway and Parking Lot Striping		50,000		8,000	58,000
Lake Ida 4th Roadway Repairs		33,000		6,980	39,980
Burt Reynolds Parking Lot Repairs		22,650		6,359	29,009
Caloosa Park Roadway Repairs		20,000		6,200	26,200
Ocean Inlet Roadway Reapirs		10,000		2,600	12,600
Triangle Park Parking Lot Repairs		6,400		2,384	8,784
Dyer Park Parking Lot Repairs		45,000		9,050	54,050
Burt Reynolds Roadway Repairs		44,550		9,010	53,560
Dubois Park Parking Lot Repairs		35,000		8,150	43,150
Asphalt Paving and Striping Total	\$	331,600	\$	67,633	\$ 399,233

	1	Approved		Additional		Proposed
Athletic Field Renovations	Pro	ject Budget	Fur	nding Needed		Budget
West Boynton Park Athletic Field Renovation		2,000,000		185,000		2,185,000
Buttonwood Park Athletic Field Renovation		2,400,000		475,000		2,875,000
Loggers Run Park Athletic Field Renovation		3,200,000		(700,000)		2,500,000
Glades Pioneer Park Athletic Field Renovation		2,210,000		(991,000)		1,219,000
Athletic Field Renovations Total	\$	9,810,000	\$	(1,031,000)	\$	8,779,000
Existing Park Redevelopment or Expansion						
Okeeheelee Park South Expansion	\$	3,500,000	\$	205,000	\$	3,705,000
South Bay RV Campground Electrical Upgrade		200,000		16,000	-	216,000
Riverbend/Loxahatchee River Battlefield Park		5,000,000		1,300,000		6,300,000
Existing Park Redevelopment or Expansion Total	\$	8,700,000	\$	1,521,000	\$	10,221,000
Fresh Water Boat Ramps						
BASCR Boat Ramp Replacement	\$	250,000	\$	17,500	\$	267,500
Okeeheelee Park Ski Lake Boat Ramp Replacement		400,000		74,000		474,000
Fresh Water Boat Ramps Total	\$	650,000	\$	91,500	\$	741,500
Group Pavilion Replacement						
Countywide Picnic Shelter Replacement	\$	300,000	\$	34,000	\$	334,000

Crown Davilian Danlerganant Cantlel		Approved	F	Additional		Proposed
Group Pavilion Replacement Cont'd			ΓUI	nding Needed		Budget
Sunset Cove Pavilion Replacement		150,000		9,500		159,500
Carlin Beach Pavilion Replacement		150,000		9,500		159,500
JPP Center Drive Pavilion Replacement		150,000		9,500		159,500
Group Pavilion Replacement Total	\$	750,000	\$	62,500	\$	812,500
New Park Development						
Community Park New Development	\$	5,900,000	\$	(900,000)	\$	5,000,000
Canyon's District Park New Park Development	•	12,000,000	•	12,983,740	•	24,983,740
New Park Development Total	\$		\$	12,083,740	\$	29,983,740
Parking Lot Lighting Replacement						
Jupiter Farms Parking Lot Light Replacement	\$	60,000	\$	40,000	\$	100,000
Jupiter Beach Park Parking Lot Light Replacement	Ψ	250,000	Ψ	17,500	Ψ	267,500
Ocean Reef Park Parking Lot Light Replacement		250,000		17,500		267,500
		•		·		·
Caloosa Park Light Replacement		200,000		16,000		216,000
Carlin Park Parking Lot Light Replacement		200,000		16,000		216,000
Buttonwood Parking Lot Light Replacement		87,000		7,610		94,610
Okeeheelee Park Street and Parking Lot Light Replacement		350,000		46,000		396,000
West Boynton Parking Lot Light Replacement		285,000		42,100		327,100

Proposed

Additional

Approved

Parking Lot Lighting Replacement Cont'd	Pro	oject Budget	Fur	nding Needed	Budget
Morikami Park Light Replacement		144,000		23,640	167,640
Pioneer Park Light Replacement		60,000		8,600	68,600
BASCR Street and Parking Lot Light Replacement		540,000		98,600	638,600
JPP Street and Parking Lot Light Replacement		300,000		52,000	352,000
Haverhill Park Parking Lot Light Replacement		200,000		38,000	238,000
Dyer Park Street and Parking Lot Light Replacement		192,000		37,280	229,280
Parking Lot Lighting Replacement Total	\$	3,118,000	\$	460,830	\$ 3,578,830
Public Building Repair Replacement and Expansion					
Lake Lytal Multipurpose Complex Building Replacement	\$	780,000	\$	73,400	\$ 853,400
Lake Lytal Softball Complex Building Replacement		780,000		73,400	853,400
Okeeheelee Park Soccer Complex Building Replacement		780,000		73,400	853,400
Lake Ida Park Maintenance Building Replacement		500,000		40,000	540,000
Lake Lytal Park Maintenance Building Replacement		500,000		40,000	540,000
Pinewoods Park Athletic Complex Building Replacement		780,000		96,800	876,800
Ocean Inlet Park and Marina Renovation and Expansion		5,000,000		700,000	5,700,000
JPP Parks Division Office Building Addition		2,500,000		325,000	2,825,000
Caloosa Park Var Building Renovation and Replacement		780,000		170,200	950,200
Canal Point Community Center Building Replacement		500,000		95,000	595,000
Carlin Park Maintenance Building Replacement		500,000		95,000	595,000

		Approved		Additional	Proposed
Public Building Repair Replacement and Expansion Cont'd	Pre	oject Budget	Fυ	nding Needed	Budget
Dubois Park Maintenance Building Replacement		500,000		95,000	595,000
West Delray Regional Park Maintenance Building Replaceme		500,000		95,000	595,000
JPP Maintenance Compound Var Building Replacement		2,000,000		440,000	2,440,000
Sandalfoot Cove Park Athletic Complex Building Replaceme		780,000		168,600	948,600
JPP Campground Var Building Replacement		750,000		165,000	915,000
Public Building Repair Replacement and Expansion Total	\$	17,930,000	\$	2,745,800	\$ 20,675,800
Restroom Replacement					
Canal Point Restroom Replacement	\$	270,000	\$	18,100	\$ 288,100
John Stretch Pavilion Restroom Replacement		270,000		18,100	288,100
Juno Park Restroom Replacement		270,000		18,100	288,100
Triangle Park Restroom Replacement		270,000		18,100	288,100
JPP Var Restroom Replacement		810,000		98,600	908,600
Carlin Park East Restroom Replacement		270,000		41,200	311,200
JPP Nursery Restroom Replacement		270,000		49,300	319,300
JPP Daycamp Restroom Replacement		270,000		49,300	319,300
JPP Restroom Number 10 Replacement		270,000		49,300	319,300
West Jupiter Park Restroom Replacement with Storage		250,000		47,500	297,500
Duncan Padget Park Restroom Replacement		270,000		57,400	327,400
Restroom Replacement Total	\$	3,490,000	\$	465,000	\$ 3,955,000

	/	Approved		Additional	Proposed
Sanitary Sewer and Septic System Replacement	Pro	oject Budget	Fυ	nding Needed	Budget
Juno Park Septic System Replacement	\$	50,000	\$	778,000	\$ 828,000
Morikami Park Septic System Replacement		150,000		9,500	159,500
Lake Lytal Park Septic System Replacement		50,000		4,000	54,000
Sanitary Sewer and Septic System Replacement Total	\$	250,000	\$	791,500	\$ 1,041,500
Sport Court Replacement and Resurfacing					
Lake Lytal Park Racquetball Court Replacement		270,000		18,100	288,100
Sports Lighting Replacement					
Sports Lighting Countywide FY20	\$	1,300,000	\$	(273,000)	\$ 1,027,000
Sports Lighting Countywide FY21		4,050,000		(301,000)	3,749,000
Sports Lighting Countywide FY22		900,000		104,000	1,004,000
Sports Lighting Replacement Total	\$	6,250,000	\$	(470,000)	\$ 5,780,000

Next Steps

- If revenue collections continue through 2026, revenues should cover all projects
- If revenue collections end in 2025, project plan could be short \$38.4 million
- Staff will present to the BCC at the November 23, 2021 Workshop
- Staff will bring amended plan to January BCC meeting for approval



Questions/Comments