PALM BEACH COUNTY, FL

Fiscal Year 2022 Budget in Brief



Palm Beach County Principal Officials

Board of County Commissioners:



Top row from left to right: Maria G. Marino (District 1), Melissa McKinlay (District 6), Gregg K. Weiss (District 2), and Maria Sachs (District 5)

Bottom row from left to right: Robert S. Weinroth (Vice Mayor, District 4), Dave Kerner (Mayor, District 3), and Mack Bernard (District 7)

Constitutional Officers:

Joseph Abruzzo, Clerk of the Circuit Court & Comptroller Dorothy Jacks, Property Appraiser Ric L. Bradshaw, Sheriff Wendy Sartory Link, Supervisor of Elections Anne M. Gannon, Tax Collector

Appointed Officials:

Verdenia C. Baker, County Administrator Denise Nieman, County Attorney Joseph Bergeron, Internal Auditor

Office of Financial Management and Budget:

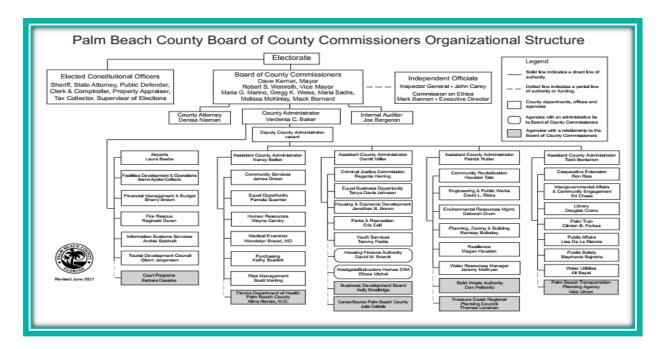
Sherry Brown, OFMB Director Lisa Master, Budget Director Robyn Lawrence, Assistant Budget Director

Form of Government

Palm Beach County became a "Home Rule" Charter County on January 1, 1985. This "Home Rule" allows residents, through their elected commissioners, greater independence in determining how their County government will function and what services it will provide.

Legislative Branch - Board of County Commissioners

- Serve a four-year term; as elected by voters within the district they reside.
- Adopt ordinances and resolutions to establish programs that protect and maintain the health, safety, and welfare of County residents.
- Appoint the County Administrator, who implements Board-approved programs and manages the day-to-day operations of County government.



Other Branches of Government

The Clerk of the Circuit Court and Comptroller, Property Appraiser, Sheriff, Supervisor of Elections, Public Defender, State Attorney, and Tax Collector are the County Officials other than the County Commissioners, who are elected by the voters.

The Palm Beach County School System is governed by a non-partisan elected School Board and operates under the direction of a School Board-Appointed Superintendent. The County Commission has no jurisdiction over the School Board.

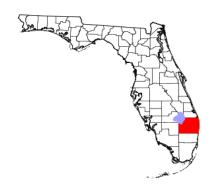
The South Florida Water Management District, Children's Services Council, Health Care District,

• Drainage Districts, Inlet Districts, and municipalities within the County are also not under the authority of the Board of County Commissioners.

Fact Sheet

About Palm Beach County

- Largest in area of Florida's 67 counties.
- 70 miles north of Miami and 150 miles south of Orlando
- Population 1,502,495
- Median Household Income \$63,299
- Per Capita Income \$39,933
- Municipalities 39
- Registered Voters 977,424
- Form of Government Commission County Administrator





47 miles of shoreline



3rd Best Airport in the U.S. Conde Nast Traveler's 2020 Readers' Choice



160 golf courses



17 Museums



More than 110 parks and recreational facilities

operated by Palm Beach County Parks and Recreation

Budget Facts	
Budget	The budget is a plan for the accomplishment of goals and objectives within programs identified as being necessary to the purpose of Palm Beach County government.
Basis for Budgeting	All funds are budgeted using the modified accrual basis of accounting, including proprietary funds. Revenues are recognized if they are measurable and available for use during the year and expenditures are recognized in the period the liabilities are incurred.
Fiscal Year	Palm Beach County's budget is based on a fiscal, rather than calendar year. Thus FY 2022 is from October 1, 2021 through September 30, 2022.
Budget Development Strategy	The budget was developed based on the County's strategic priorities and department strategies. Supplemental requests include critical needs and other priorities. Maintain service levels while attempting not to increase expenses through the implementation of efficiencies and privatization efforts.
	The following is a list of the Stretegic Priorities set by the Board for FY 2022: • Economic Development • Infrastructure

• Environmental Protection

Housing and Homelessness

Long Term Goals & **Policies**

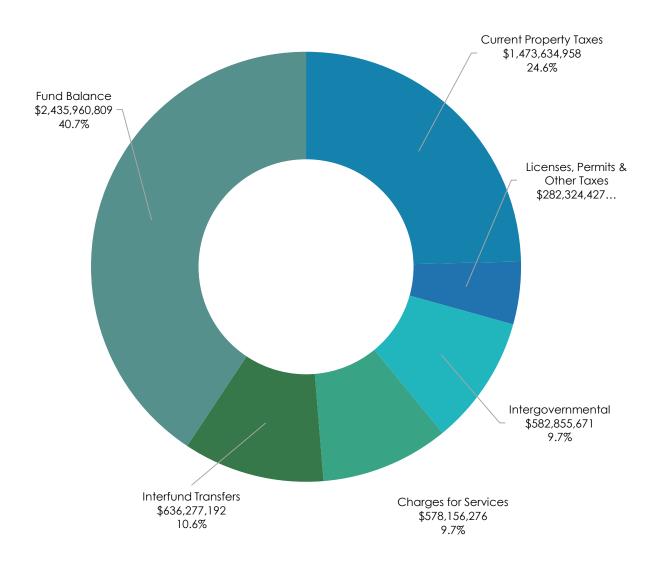
Short Term Goals

Please visit https://discover.pbcgov.org/pzb/planning/pages/comprehensive-plan.aspx view Palm Beach County's Comprehensive Plan.

• Substance Use and Behavior Disorders

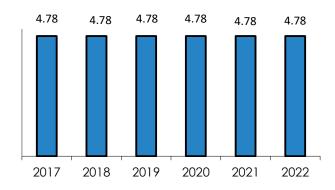
Public Safety

Total of All Sources: \$5,989,209,333

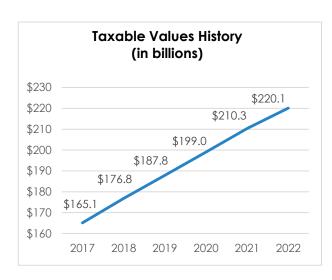


How Countywide Property Tax is Calculated

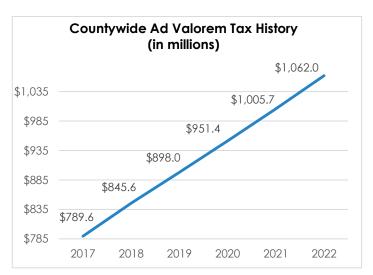
Countywide Operating Millage History (tax per \$1,000 in taxable value)











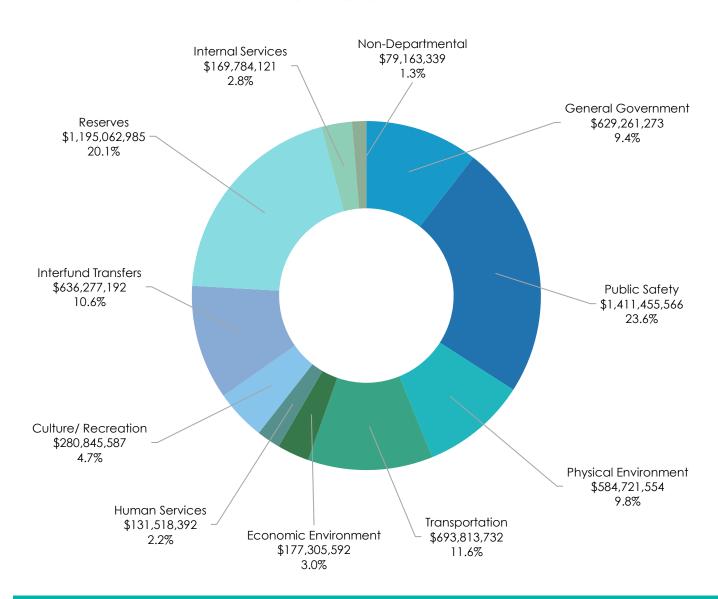
Taxing District	Millage Rate	\$ Generated
Countywide	4.7815	1,062,035,841
Countywide Voted Debt	0.0334	7,425,522
Subtotal	4.8149	
Library District	0.5491	64,676,919
Library District Voted Debt	0.0333	3,922,311
Subtotal	0.5824	
Fire Rescue:		
Main MSTU	3.4581	313,235,018
Jupiter MSTU	1.7880	22,339,347
		1,473,634,958

A property owner with property assessed at \$150,000 and a homestead exemption of \$50,000 will pay the Countywide millage on \$100,000 of taxable value, calculated by the following formula:

(Assessed Value Homestead Exemption) divided by 1,000 x Millage Rate = Property Tax

 $($150,000 - 50,000) / 1,000 \times 4.8149 = 481.49

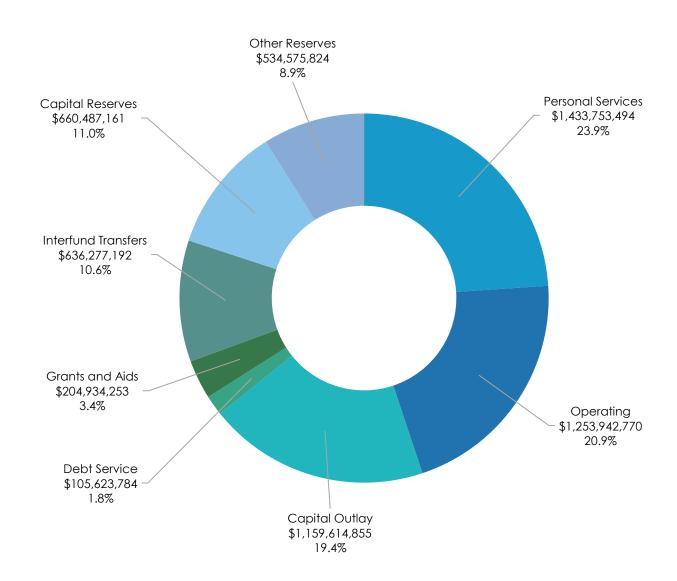
Expenses: By Type



- General Government For the benefit of the public and governmental body
- Public Safety For the safety and security of the public, includes transfer to the Sheriff's Office
- Physical Environment To achieve a satisfactory living environment for the community
- Transportation For developing and improving the flow of vehicles, travelers, and pedestrians
- Economic Environment For the development and improvement of the economic condition
- Human Services With the purpose of promoting the general health and well being of the community
- Culture/Recreation Provide opportunities and facilities for cultural, recreational, and educational programs
- Interfund Transfers Transferred from one County fund to another
- Reserves To provide for unseen expenses, capital projects, fund balances, and payments of principal
- Internal Services For services provided by one County agency to another

Total of All Funds \$5,989,209,333

By Category



- Personal Services for salaries, wages, and related employee benefits
- Operating for goods and services which primarily benefit the current period
- Capital for the acquisition of or addition to fixed assets
- **Debt** Including principal, interest, and other debt services costs (except reserves for debt)
- Grants and Aids Grants, subsidies, and contributions to governmental agencies / private organizations
- Interfund Transfers Transferred from one County fund to another
- Capital Reserves Set aside for the purpose of meeting future expenses for capital projects
- Other Reserves For cash carry forward, contingencies, specific operations, and debt service

FY 2022 Summary of Departmental Tax Equivalent Funding

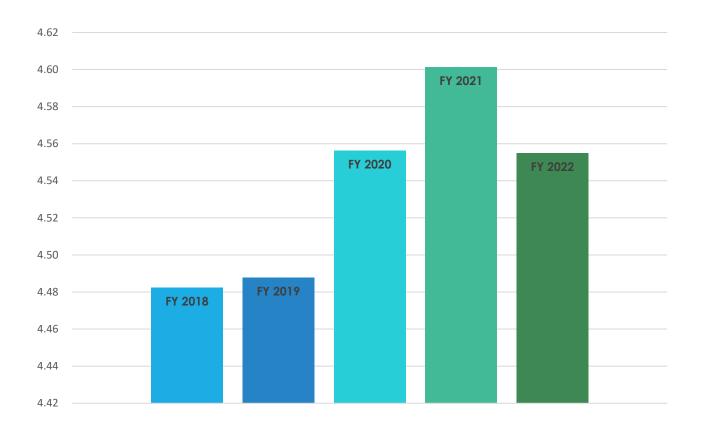
Countywide Departments	Appropriation	Department Generated Revenue	Net Property Taxes	Positions
Community Services	\$ 55,609,517	\$ 23,701,914	\$ 31,907,603	211
County Administration	2,822,492	465,515	2,356,977	12
County Attorney	6,232,927	2,276,300	3,956,627	42
County Commission	3,944,261	_	3,944,261	28
County Cooperative Extension	3,132,430	369,905	2,762,525	31
Engineering & Public Works	64,493,737	16,036,234	48,457,503	469
Environmental Resources Management	48,398,787	30,010,662	18,388,125	127
Facilities Development & Operations	49,732,451	3,254,250	46,478,201	334
Fire Rescue-Dispatch/Drowning Prevention	12,440,986	-	12,440,986	2
Housing & Economic Development	81,718,408	71,168,942	10,549,466	59
Human Resources	3,715,630	-	3,715,630	34
Information System Services	36,567,481	9,336,048	27,231,433	213
Internal Auditor	1,274,532	-	1,274,532	9
Legislative Affairs	656,902	-	656,902	4
Medical Examiner	4,928,291	388,000	4,540,291	28
Office of Financial Management & Budget	4,246,278	631,000	3,615,278	34
Palm Tran	192,472,764	107,052,390	85,420,374	633
Parks & Recreation	84,799,376	22,668,823	62,130,553	600
Planning & Zoning	22,185,599	14,057,374	8,128,225	160
Public Affairs	6,110,895	629,694	5,481,201	47
Public Safety	47,098,830	24,740,908	22,357,922	266
Purchasing	4,652,302	1,610	4,650,692	46
Risk Management	143,105,212	142,702,521	402,691	30
Youth Services	15,520,788	1,038,284	14,482,504	89
Non-Departmental:				
Criminal Justice Commission	3,492,685	2,760,649	732,036	12
Office of Community Revitalization	2,619,163	1,319,400	1,299,763	7
Office of Diversity, Equity and Inclusion	328,037	-	328,037	3
Office of Equal Business Opportunity	1,608,844	3,600	1,605,244	12
Office of Equal Opportunity	1,265,697	330,600	935,097	12
Office of Resilience	836,997	77,012	759,985	3
Total BCC Ad Valorem Funded	\$ 906,012,299	\$ 475,021,635	\$ 430,990,664	3,557

Other Agencies	J	Appropriation	Department Generated Revenue	Net Property Taxes	Positions
Airports	\$	115,271,414	\$ 115,271,414	\$ -	165
Building Division - PZB		54,230,079	 54,230,079	 -	219
County Library		76,797,276	 12,120,357	 64,676,919	456
Fire Rescue - Main MSTU		510,004,363	 196,769,345	 313,235,018	1700
Fleet Management		77,984,037	 77,984,037	 -	59
Jupiter Fire Rescue MSTU		21,463,216	 (876,131)	 22,339,347	29
Tourist Development Council		85,537,034	 85,537,034	 -	5
Water Utilities		202,753,877	 202,753,877	 -	622
Commission on Ethics		771,404	 -	 771,404	5
Office of Inspector General		3,451,756	 918,906	 2,532,850	27
Total Other Agencies	\$	1,148,264,456	\$ 744,708,918	\$ 403,555,538	3,287
Total BCC	\$	2,054,276,755	\$ 1,219,730,553	\$ 834,546,202	6,844
Constitutional Officers					
Clerk of the Circuit Court and Comptroller	\$	16,862,238	\$ 500,000	\$ 16,362,238	151
Property Appraiser		20,870,968	 -	 20,870,968	238
Sheriff's Office		802,282,949	 101,076,964	 701,205,985	4.376
Supervisor of Elections		20,948,539	 1,000,000	 19,948,539	65
Tax Collector		14,520,181	 _	 14,520,181	339
Total - Constitutional Officers	\$	875,484,875	\$ 102,576,964	\$ 772,907,911	5,169
Judicial					
Court Administration	\$	3,229,773	\$ 354,844	\$ 2,874,929	17
Court Related Information Technology		6,793,088	 2,375,000	 4,418,088	19
Law Library		507,043	 340,246	 166,797	5
Public Defender		281,266	 -	 281,266	0
State Attorney		558,334	 -	 558,334	0
Total - Judicial	\$	11,369,504	\$ 3,070,090	\$ 8,299,414	41
Other					
Community Redevelopment Agencies	\$	51,544,652	\$ -	\$ 51,544,652	0
Financially Asstd Agencies/ County Sponsored		13,365,991	-	13,365,991	0
General Government		9,606,544	 100,000	 9,506,544	0
General Government - Indirect Cost Centers		(22,108,699)	-	 (22,108,699)	0
Health Care District		15,000,000	 _	 15,000,000	0
Other County Funded Programs**		22,060,757	 _	 22,060,757	0
Public Health Department		2,177,587	 _	 2,177,587	0
Value Adjustment Board		655,000	 275,000	 380,000	0
Total - Other	\$	92,301,832	\$ 375,000	\$ 91,926,832	\$ -
Grand Total		3,033,432,966	1,325,752,607	1,707,680,359	12,054

^{**} Other County Funded Programs includes the Tri-Rail extension operating deficit, RTA funding, County culture program, and the Department of Juvenile Justice pre-disposition costs.

Employees Population

Because personnel costs are a major portion of the County's operating budget, changes in the number of employees per 1,000 population have a direct relationship to the cost of providing services. A decrease in employees per 1,000 population indicates that the County continues to implement more effective processes to maintain current service levels.



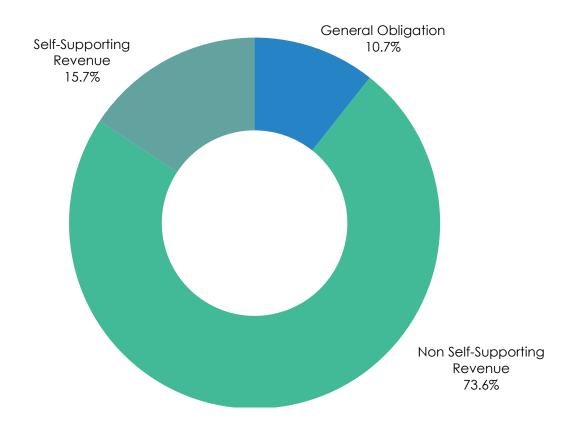
	Total BCC Employees	County Population	Employees per 1,000 population
FY 2018	6,339	1,414,144	4.48
FY 2019	6,433	1,433,417	4.49
FY 2020	6,597	1,447,857	4.56
FY 2021	6,748	1,466,494	4.60
FY 2022	6,844	1,502,495	4.56

^{**} Information on this page regarding population is from Bureau of Economic and Business Research

Debt Service

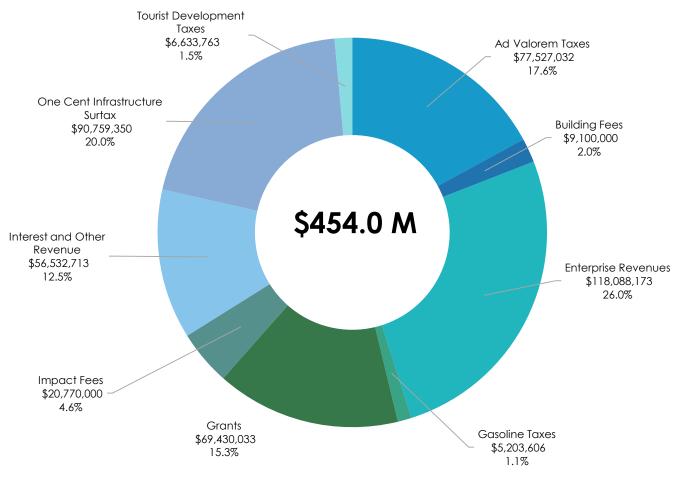
Fiscal Year	Gen	eral Obligation	Non Self- Supporting Revenue	S	elf-Supporting Revenue	То	tal County Debt
2022	\$	10,895,900	\$ 75,227,806	\$	16,053,673	\$	102,177,379
2023		10,894,000	75,150,728		16,056,773		102,101,502
2024		6,956,800	68,546,690		15,972,636		91,476,125
2025		6,960,450	68,450,041		15,976,261		91,386,752
2026		3,450,500	54,940,148		15,974,768		74,365,416
Future		-	468,898,735		166,290,622		635,189,357
Total	\$	39,157,650	\$ 811,214,148	\$	246,324,733	\$	1,096,696,532

FY 2022 Debt Service Payments



FY 2022 Capital Projects

Funding Sources for Projects



New Capital Project Fun	ding by Departme	nt	
Engineering and Public Works	\$	26,020,000	
Facilities Development and Operations		79,866,000	
Information Systems Services		10,000,000	
Miscellaneous/ Non-Department		545,000	
Total General Government Projects	\$	116,431,000	
Building Division (PZB)	\$	9,100,000	
County Library		1,578,000	
Environmental Resources Management		5,050,000	
Fire Resuce		24,368,000	
Five Year Road Program		89,331,000	
Parks and Recreation		16,313,000	
Total Tax Supported Departments	\$	262,171,000	
Airports	\$	12,740,000	
Water Utilities		118,850,000	
Total Enterprise funds	\$	131,590,000	
Total New Funding	\$	393,761,000	