

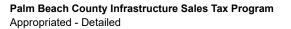
### Palm Beach County Infrastructure Sales Tax Program

Appropriated - Detailed

Data Date: 12/19/2024

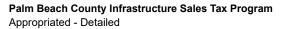
### IST FUNDING THROUGH CURRENT FISCAL YEAR ONLY

Bolary   Belvedere Rd. Canal Piping   \$1,000,000	nended Budget	Committed Costs	Expended Costs
Selvedere Rd. Canal Piping \$1,000,000 Subtotal for Belvedere Rd. Canal Piping : \$600,000 Palm Beach Lakes Bivd over FEC R/R (937709) \$6,000,000 Palm Beach Lakes Bivd over FEC R/R (937709) \$6,000,000 Palm Beach Lakes Bivd over FEC R/R (937709) \$6,000,000 Palm Beach Lakes Bivd over FEC R/R (937709) \$6,000,000 Palm Beach Lakes Bivd over Cypress Creek (N Br) (934128) \$900,000 Palm Ross Rd. over Cypress Creek (N Br) (934129) \$900,000 Palm Ross Rd. over Cypress Creek (N Br) (934129) \$900,000 Palm Ross Rd. over LWDD E-4 Canal (P8934426) \$600,000 Palm Moore Rd. over LWDD E-4 Canal (P8934426) \$600,000 Palm Ross Rd. over SEWMD L-13 Canal (930085) \$200,000 Palm Ross FWMD L-13 Canal (930085) \$200,000 Palm Ross FWMD L-14 Canal (P8934334) \$100,000 Palm Ross FWMD L-14 Canal (P8934334) \$11,000,000 Palm Ross Replacements  Bith Ave. So. over Lake Osborne (LWDD E-4 Canal)(S Br/ East bound) (934307 \$6,000,000 Palmire Rd. over LWDD Lat. 8 Canal (P8934334) \$600,000 Palmire Rd. over LWDD Lat. 8 Canal (P8934334) \$600,000 Palmire Rd. over LWDD Lat. 8 Canal (P8934334) \$600,000 Palmire Rd. over LWDD Lat. 8 Canal (P8934334) \$700,000 Palmire Rd. over LWDD Lat. 2 Canal (934251) \$700,000 Palmess Dr. over LWDD Lat. 2 Canal (934251) \$800,000 Palmess Dr. over LWDD Lat. 2 Canal (934251) \$800,000 Palmess Palm C. over Coean Canal (SFWMD Lat. 13 Canal) (934513) \$600,000 Palmess Palm C. over Coean Canal (SFWMD Lat. 13 Canal) (934513) \$600,000 Palmire Rd. over SFWMD Milami Canal (934337) \$700,000 Palmire Rd. over SFWMD Milami Canal (934327) \$700,000 Palmire Rd. over SFWMD Milami Canal (934251) \$900,000 Palmire Rd. over SFWMD Milami Canal (934251) \$900,000 Palmire Rd. over SFWMD Milami Canal (934251) \$900,000 Palmire Rd. over SFWMD Milami Canal (934201) \$900,000 Palmire Rd. over SFWMD Milami Canal (934201) \$900,000 Palmire Rd. over SFWMD Milami Canal (934201) \$900,000 Palmire Rd. over SFWMD Mila			
Subtotal for Belvedere Rd. Canal Piping:  \$1,000,000  Palm Beach Lakes Bivd over FEC R/R (937709)  Samith Sundy Rd. over LWDD Lat. 33 Canal (PB934411)  Palm Beach Lakes Bivd over FEC R/R (937709)  Samith Sundy Rd. over LWDD Lat. 38 Canal (PB934454)  Samith Sundy Rd. over Cypress Creek (N Br) (934128)  Donald Ross Rd. over Cypress Creek (N Br) (934129)  Sarwick Rd. over LWDD Lat. 30 Canal (934455)  Samith Moore Rd. over LWDD E-4 Canal (PB934426)  Samith Moore Rd. over LWDD E-4 Canal (PB934426)  Samith Moore Rd. over LWDD E-4 Canal (PB934426)  Samith Moore Rd. over LWDD Lat. 30 Canal (934058)  Samith Moore SFWMD L-13 Canal (930085)  Samith Moore SFWMD L-13 Canal (930085)  Samith Canal (934058)  Samith			
### Standard Region	\$1,400,000	\$82,691	\$80,192
Smith Sundy Rd. over LWDD Lat. 33 Canal (PB934411)  Palm Beach Lakes Blvd over FEC R/R (937709)  Sake Osborne Dr. over Lake Bass Canal (PB934354)  Se00,000  Donald Ross Rd. over Cypress Creek (B Br) (934128)  Sp00,000  Donald Ross Rd. over Cypress Creek (B Br) (934129)  Sp00,000  Donald Ross Rd. over LWDD Lat. 30 Canal (934455)  Se00,000  Donald Ross Rd. over LWDD Lat. 30 Canal (934455)  Se00,000  Darwick Rd. over LWDD E-4 Canal (PB934426)  Se00,000  Darwick Rd. over LWDD E-4 Canal (PB934426)  Se00,000  Darwick Rd. over LWDD E-4 Canal (930005)  Ser. 700 over SFWMD L-13 Canal (930005)  Ser. 700 over SFWMD L-14 Canal @ 6 Mile Bend (930038)  Subtotal for Bridge Modifications:  Stitl Ave. So. over Lake Osborne (LWDD E-4 Canal)(S Br/ East bound) (934307  Ser. 880 (Old SR 80) Over C-5-1 Canal (930940  Ser. 880 (Old SR 80) Over C-5-1 Canal (930941)  Ser. 880 (Old SR 80) Over C-5-1 Canal (930940  Paririe Rd. over LWDD Lat. 8 Canal (PB934334)  Se00,000  Paririe Rd. over LWDD Lat. 8 Canal (PB934337)  Se00,000  Prosperity Farms Rd. over SFWMD C-17 Canal (934116)  Selevedere Rd over E-3 canal (934205 & 934206)  Sen. 880 (Old Ser. Over LWDD Lat. 2 Canal (934237)  Congress Ave. over LWDD Lat. 2 Canal (934237)  Se00,000  Dongress Ave. over LWDD Lat. 2 Canal (934251)  Sem. Senter Rd. over Coean Canal (SFWMD Lat. 13 Canal) (934513)  Se00,000  Dongress Ave. over LWDD Lat. 2 Canal (934251)  Sem. Senter Rd. over SFWMD Lat. 14 Canal (PB934337)  Se00,000  Dongress Ave. over LWDD Lat. 14 Canal (PB93437)  Se00,000  Dongress Ave. over LWDD Lat. 14 Canal (PB93437)  Se00,000  Dongress Ave. over LWDD Lat. 14 Canal (PB93437)  Se00,000  Dongress Ave. over LWDD Lat. 2 Canal (934251)  Sem. Senter Rd. over SFWMD Maini Canal (934502)  September Rd. over SFWMD Lat. 14 Canal (PB945479)  September Rd. over SFWMD Lat. 14 Canal (PB945479)  September Rd. over SFWMD Maini Canal (934502)  September Rd. over SFWMD	\$1,400,000	\$82,691	\$80,19
Raim Beach Lakes Bivd over FEC R/R (937709)  Raim Beach Lakes Bivd over FEC R/R (937709)  Rake Osborne Dr. over Lake Bass Canal (PB934354)  Se00,000  Donald Ross Rd. over Cypress Creek (N Br) (934128)  Sendo,000  Donald Ross Rd. over Cypress Creek (S Br) (934129)  Sendo Ross Rd. over LWDD Lat. 30 Canal (934455)  Sendo,000  Sawlick Rd. over LWDD E-4 Canal (PB934426)  Sest Ocean Ave. (C-812) over Hypoluxo Island Lagoon (934347)  Section Over SFWMD L-13 Canal (930085)  SR-880 over SFWMD L-14 Canal @ 6 Mile Bend (930038)  Subtotal for Bridge Modifications:  Stit, Ave. So. over Lake Osborne (LWDD E-4 Canal)(S Br/ East bound) (934307  Setion Over LWDD Lat. 8 Canal (930940)  SR-880 (Old SR 80) Over C-51 Canal (930940)  Prairie Rd. over LWDD Lat. 8 Canal (PB934334)  Section Over LWDD Lat. 8 Canal (934312)  Prosperity Farms Rd. over SFWMD C-17 Canal (934116)  Setvedere Rd over LWDD Lat. 2 Canal (934237)  Setvedere Rd over LWDD Lat. 2 Canal (934227)  Setvedere Rd over C-5 Canal (SFWMD Lat. 13 Canal) (934513)  Setvedere Rd. over LWDD Lat. 2 Canal (934227)  Setvedere Rd. over CWDD Lat. 2 Canal (934227)  Setvedere Rd. over CWDD Lat. 2 Canal (934237)  Setvedere Rd. over SFWMD Lat. 2 Canal (934237)  Setvedere Rd. over CWDD Lat. 2 Canal (934237)  Setvedere Rd. over SFWMD Lat. 2 Canal (934237)  Setvedere Rd. over Setword Det. 2 Canal (934237)  Setvedere Rd. over Setword Det. 2 Canal (934237)  Setvedere Rd. over Setword Det. 2 Canal (934237)  Setword Rd. over Setword Det. 3 Canal (PB934377)  Setword Rd. over Setword Det. 3 Canal (PB934377)  Setword Rd. over Setword Det. 4 Canal (PB934377)  Setword Rd. over Setword Det. 5 Canal (934201)  Setword Rd. over Setword Det. 1 Canal (934500)  Setword Rd. ove			
### Company of the Co	\$1,750,000	\$467,144	\$394,69
Spon,000	\$14,300,000	\$1,684,654	\$650,68
Spond   Spon	\$1,500,000	\$387,214	\$299,87
Sarwick Rd. over LWDD Lat. 30 Canal (934455) \$600,000 clast Ocean Ave. (C-812) over Hypoluxo Island Lagoon (934347) \$600,000 clast Ocean Ave. (C-812) over Hypoluxo Island Lagoon (934347) \$600,000 clast Ocean Ave. (C-812) over Hypoluxo Island Lagoon (934347) \$600,000 clast Ocean Ave. (C-812) over Hypoluxo Island Lagoon (934347) \$600,000 clast Ocean Ave. (C-812) over Hypoluxo Island Lagoon (934347) \$600,000 clast Ocean Ave. (C-812) over Hypoluxo Island Lagoon (934347) \$600,000 clast Ocean Ave. (C-812) over Lydon Lat. (Panal (930038) \$11,100,000 clast Ocean Clast Oce	\$242	\$242	\$24
### ### #### #########################	\$242	\$242	\$24
East Ocean Ave. (C-812) over Hypoluxo Island Lagoon (934347)  \$600,000  \$R-700 over SFWMD L-13 Canal (930085)  \$200,000  \$R-880 over SFWMD L-14 Canal @ 6 Mile Bend (930038)  \$110,000  \$111,100,000  \$11,100,000  \$111,100,000  \$111,100,000  \$111,100,000  \$11	\$600,000	\$305,633	\$61,26
\$200,000 cr. 8FWMD L-13 Canal (930085) \$200,000 cr. 8-880 over SFWMD L-14 Canal @ 6 Mile Bend (930038) \$1100,000 cr. 8-880 over SFWMD L-14 Canal @ 6 Mile Bend (930038) \$111,100,000 cr. 8-880 over SFWMD L-14 Canal @ 6 Mile Bend (930038) \$111,100,000 cr. 8-880 (Did SR Bol) Over C-51 Canal (980940 \$2,700,000 cr. 8-880 (Old SR 80) Over C-51 Canal (930940 \$2,700,000 cr. 8-880 (Old SR 80) Over C-51 Canal (930940 \$2,700,000 cr. 8-880 (Old SR 80) Over C-51 Canal (930940 \$2,700,000 cr. 8-880 (Old SR 80) Over C-51 Canal (930940 \$2,700,000 cr. 8-880 (Old SR 80) Over C-51 Canal (934312) \$700,000 cr. 8-800,000 cr. 8-800 c	\$0	\$0	\$
\$2R-880 over SFWMD L-14 Canal @ 6 Mile Bend (930038) \$11,100,000 \$10,000 \$10,000 \$11,100,000 \$10,000 \$11,100,000 \$10,0	\$800,000	\$478,754	\$97,70
Subtotal for Bridge Modifications : \$11,100,000  308 - Bridge Replacements  Sth Ave. So. over Lake Osborne (LWDD E-4 Canal)(S Br/ East bound) (934307 \$6,000,000 Storida Mango Rd. over LWDD Lat. 8 Canal (PB934338 \$700,000 Prairie Rd. over LWDD Lat. 8 Canal (930940 \$2,700,000 Prairie Rd. over LWDD Lat. 8 Canal (934312) \$700,000 Prairie Rd. over LWDD Lat. 8 Canal (934312) \$700,000 Prosperity Farms Rd. over SFWMD C-17 Canal (934116) \$2,000,000 Prosperity Farms Rd. over SFWMD C-17 Canal (934206) \$1,800,000 Prosperity Farms Rd. over Branch (934205 & 934206) \$1,800,000 Prosperity Farms Rd. over PBC Lat. 2 Canal (934237) \$700,000 Prosperity Farms Rd. over Canal (934201) \$800,000 Prosperity Farms Rd. over PBC Lat. 2 Canal (934237) \$700,000 Prosperity Farms Rd. over Canal (SFWMD Lat. 13 Canal) (934513) \$800,000 Prosperity Farms Rd. over PBC Lat. 2 Canal (934251) \$800,000 Prosperity Farms Rd. over PBC Lat. 2 Canal (934251) \$800,000 Prosperity Farms Rd. over PBC Lat. 2 Canal (PB934479) \$800,000 Prosperity Farms Rd. over PBC Lat. 2 Canal (PB934479) \$800,000 Prosperity Farms Rd. over LWDD Lat. 9 Canal (PB934337) \$700,000 Prosperity Farms Rd. over PBC Lat. 2 Canal (PB934479) \$800,000 Prosperity Farms Rd. over PBC Lat. 2 Canal (PB934479) \$800,000 Prosperity Farms Rd. over PBC Lat. 2 Canal (PB934479) \$800,000 Prosperity Farms Rd. over PBC Lat. 2 Canal (PB934479) \$800,000 Prosperity Farms Rd. over PBC Lat. 2 Canal (PB934479) \$800,000 Prosperity Farms Rd. over PBC Lat. 2 Canal (PB934479) \$800,000 Prosperity Farms Rd. over PBC Lat. 2 Canal (PB934479) \$800,000 Prosperity Farms Rd. over PBC Lat. 2 Canal (PB934479) \$800,000 Prosperity Farms Rd. over PBC Lat. 2 Canal (PB934479) \$800,000 Prosperity Farms Rd. over PBC Lat. 2 Canal (PB934479) \$800,000 Prosperity Farms Rd. over PBC Lat. 2 Canal (PB934479) \$800,000 Prosperity Farms Rd. over PBC Lat. 2 Canal (PB934479) \$800,000 Prosperity Farms Rd. over PBC Lat. 2 Canal (PB934479) \$800,000 Prosperity Farms Rd. over PBC Lat. 2 Canal (PB934479) \$800,000 Prosperity Farms Rd. over PBC Lat. 2 Ca	\$150,000	\$59,659	\$35,94
### Strick Replacements ### Strick Ave. So. over Lake Osborne (LWDD E-4 Canal)(S Br/ East bound) (934307	\$500,000	\$30,092	\$20,27
th Ave. So. over Lake Osborne (LWDD E-4 Canal)(S Br/ East bound) (934307 \$6,000,000 fordad Mango Rd. over LWDD Lat. 8 Canal (PB934338 \$700,000 for Rd. 880 (Old SR 80) Over C-51 Canal (930940 \$2,700,000 for Rd. 8600,000 for Rd.	\$19,600,484	\$3,413,635	\$1,560,92
Section   Sect			
\$2,700,000	\$6,000,000	\$5,917,379	\$5,771,69
### ### ### ### ### ### ### ### ### ##	\$700,000	\$697,423	\$697,16
Audza Rd. over LWDD Lat. 8 Canal (934312)         \$700,000           Prosperity Farms Rd. over SFWMD C-17 Canal (934116)         \$2,000,000           Prosperity Farms Rd. over SFWMD C-17 Canal (934205)         \$1,800,000           Vabasso Dr. over LWDD Lat. 2 Canal (934237)         \$700,000           Congress Ave. over PBC Lat. 2 Canal (934251)         \$800,000           Congress Ave. over LWDD Lat. 24 Canal (PB934479)         \$600,000           Congress Ave. over LWDD Lat. 24 Canal (PB934437)         \$700,000           Congress Ave. over LWDD Lat. 9 Canal (PB934337)         \$700,000           Conkscrew Bivd. over SFWMD Miami Canal (934502)         \$900,000           Conkscrew Bivd. over Branch of ICWW (934125)         \$700,000           Could Rd. over C-51 Canal (934201)         \$2,000,000           Could Rd. over SFWMD Lat. 14 Canal (Hillsboro Canal) (934519)         \$1,000,000           Could Rd. over SFWMD Lat. 14 Canal (Hillsboro Canal) (934519)         \$1,000,000           Could Rd. over SFWMD Lat. 14 Canal (Hillsboro Canal) (934519)         \$1,000,000           Could Rd. over SFWMD Lat. 14 Canal (Hillsboro Canal) (934519)         \$1,000,000           Could Rd. over SFWMD Lat. 14 Canal (Hillsboro Canal) (934519)         \$1,000,000           Could Rd. over SFWMD Lat. 14 Canal (Hillsboro Canal) (934519)         \$1,000,000           Could Rd. over SFWMD Lat. 14 Canal (Hillsboro Canal) (934519)	\$2,700,000	\$13,710	\$13,71
Prosperity Farms Rd. over SFWMD C-17 Canal (934116)  Selvedere Rd over E-3 canal (934205 & 934206)  Stabasso Dr. over LWDD Lat. 2 Canal (934237)  Songress Ave. over PBC Lat. 2 Canal (934251)  Sam Senter Rd. over Ocean Canal (SFWMD Lat. 13 Canal) (934513)  Songress Ave. over LWDD Lat. 24 Canal (PB934479)  Songress Ave. over LWDD Lat. 24 Canal (PB934479)  Florida Mango Rd. over LWDD Lat. 9 Canal (PB934337)  Sorkscrew Blvd. over SFWMD Miami Canal (934502)  Sorkscrew Blvd. over Branch of ICWW (934125)  Sommit Blvd. over C-51 Canal (934201)  Southard Rd. over SFWMD Lat. 14 Canal (Hillsboro Canal) (934519)  Subtotal for Bridge Replacements:  Southout I Bank Stabilization  Screw 880 Canal Bank Stabilization	\$1,008,692	\$1,008,692	\$1,008,69
Selvedere Rd over E-3 canal (934205 & 934206)  Wabasso Dr. over LWDD Lat. 2 Canal (934237)  Songress Ave. over PBC Lat. 2 Canal (934251)  Sam Senter Rd. over Ocean Canal (SFWMD Lat. 13 Canal) (934513)  Songress Ave. over LWDD Lat. 24 Canal (PB934479)  Florida Mango Rd. over LWDD Lat. 9 Canal (PB934337)  Sorkscrew Blvd. over SFWMD Miami Canal (934502)  Upiter Beach Rd. over Branch of ICWW (934125)  Summit Blvd. over C-51 Canal (934201)  Subtotal for Bridge Replacements:  \$22,500,000  Subtotal for Bridge Replacements:  \$5,000,000	\$835,003	\$835,003	\$835,00
Wabasso Dr. over LWDD Lat. 2 Canal (934237)         \$700,000           Congress Ave. over PBC Lat. 2 Canal (934251)         \$800,000           Sam Senter Rd. over Ocean Canal (SFWMD Lat. 13 Canal) (934513)         \$600,000           Congress Ave. over LWDD Lat. 24 Canal (PB934479)         \$600,000           Clorida Mango Rd. over LWDD Lat. 9 Canal (PB934337)         \$700,000           Corkscrew Blvd. over SFWMD Miami Canal (934502)         \$900,000           Supplies Beach Rd. over Branch of ICWW (934125)         \$700,000           Summit Blvd. over C-51 Canal (934201)         \$2,000,000           Outa Rd. over SFWMD Lat. 14 Canal (Hillsboro Canal) (934519)         \$1,000,000           Subtotal for Bridge Replacements:         \$22,500,000           CO2 - CR 880 Canal Bank Stabilization         \$5,000,000	\$8,000,000	\$515,498	\$441,59
Congress Ave. over PBC Lat. 2 Canal (934251)       \$800,000         Sam Senter Rd. over Ocean Canal (SFWMD Lat. 13 Canal) (934513)       \$600,000         Congress Ave. over LWDD Lat. 24 Canal (PB934479)       \$600,000         Clorida Mango Rd. over LWDD Lat. 9 Canal (PB934337)       \$700,000         Corkscrew Blvd. over SFWMD Miami Canal (934502)       \$900,000         Supplies Beach Rd. over Branch of ICWW (934125)       \$700,000         Summit Blvd. over C-51 Canal (934201)       \$2,000,000         Duda Rd. over SFWMD Lat. 14 Canal (Hillsboro Canal) (934519)       \$1,000,000         Subtotal for Bridge Replacements:       \$22,500,000         CO2 - CR 880 Canal Bank Stabilization       \$5,000,000	\$2,100,000	\$615,113	\$288,31
Sam Senter Rd. over Ocean Canal (SFWMD Lat. 13 Canal) (934513)       \$600,000         Congress Ave. over LWDD Lat. 24 Canal (PB934479)       \$600,000         Florida Mango Rd. over LWDD Lat. 9 Canal (PB934337)       \$700,000         Corkscrew Bivd. over SFWMD Miami Canal (934502)       \$900,000         upiter Beach Rd. over Branch of ICWW (934125)       \$700,000         Summit Blvd. over C-51 Canal (934201)       \$2,000,000         Duda Rd. over SFWMD Lat. 14 Canal (Hillsboro Canal) (934519)       \$1,000,000         Subtotal for Bridge Replacements :       \$22,500,000         CO2 - CR 880 Canal Bank Stabilization       \$5,000,000	\$609,467	\$609,467	\$609,40
Congress Ave. over LWDD Lat. 24 Canal (PB934479)         \$600,000           Florida Mango Rd. over LWDD Lat. 9 Canal (PB934337)         \$700,000           Corkscrew Blvd. over SFWMD Miami Canal (934502)         \$900,000           Impiter Beach Rd. over Branch of ICWW (934125)         \$700,000           Summit Blvd. over C-51 Canal (934201)         \$2,000,000           Duda Rd. over SFWMD Lat. 14 Canal (Hillsboro Canal) (934519)         \$1,000,000           Subtotal for Bridge Replacements :         \$22,500,000           CO2 - CR 880 Canal Bank Stabilization         \$5,000,000	\$1,200,000	\$189,077	\$133,03
Storida Mango Rd. over LWDD Lat. 9 Canal (PB934337)   \$700,000	\$600,000	\$73,998	\$73,99
Corkscrew Blvd. over SFWMD Miami Canal (934502)         \$900,000           Jupiter Beach Rd. over Branch of ICWW (934125)         \$700,000           Summit Blvd. over C-51 Canal (934201)         \$2,000,000           Duda Rd. over SFWMD Lat. 14 Canal (Hillsboro Canal) (934519)         \$1,000,000           Subtotal for Bridge Replacements:         \$22,500,000           CO2 - CR 880 Canal Bank Stabilization         \$5,000,000	\$1,100,000	\$1,086,714	\$983,87
\$700,000   \$700,000   \$2,000,	\$700,000	\$4,606	\$4,60
Summit Blvd. over C-51 Canal (934201)       \$2,000,000         Ouda Rd. over SFWMD Lat. 14 Canal (Hillsboro Canal) (934519)       \$1,000,000         Subtotal for Bridge Replacements:       \$22,500,000         CO2 - CR 880 Canal Bank Stabilization       \$5,000,000         CR 880 Canal Bank Stabilization       \$5,000,000	\$5,375,000	\$384,293	\$2,77
Subtotal for Bridge Replacements: \$22,500,000  CO2 - CR 880 Canal Bank Stabilization  CR 880 Canal Bank Stabilization \$5,000,000	\$3,029,000	\$309,513	\$109,46
Subtotal for Bridge Replacements: \$22,500,000  CO2 - CR 880 Canal Bank Stabilization  CR 880 Canal Bank Stabilization \$5,000,000	\$3,000,000	\$829,443	\$578,31
CO2 - CR 880 Canal Bank Stabilization  CR 880 Canal Bank Stabilization  \$5,000,000	\$800,000	\$485,831	\$65,66
CR 880 Canal Bank Stabilization \$5,000,000	\$37,757,162	\$13,575,758	\$11,617,37
Subtotal for CR 880 Canal Bank Stabilization : \$5,000,000	\$5,000,000	\$2,618,726	\$2,392,99
	\$5,000,000	\$2,618,726	\$2,392,99
002 - Drainage (Pipe Replacements)			
Sections of Kirk Road \$500,000	\$413,014	\$413,014	\$413,01





escription	Original Budget	Amended Budget	Committed Costs	Expended Costs
	Engineering			
02 - Drainage (Pipe Replacements)				
arious other locations Countywide	\$1,700,000	\$4,700,000	\$3,780,994	\$3,424,5
ections of Randolph Siding Rd.	\$600,000	\$600,000	\$101,020	\$101,0
ections of Indiantown Road Pipe	\$200,000	\$149,566	\$149,566	\$149,5
subtotal for Drainage (Pipe Replacements) :	\$3,000,000	\$5,862,580	\$4,444,594	\$4,088,1
04 - Drainage Improvements				
1A from US1 to Donald Ross	\$500,000	\$1,000,000	\$125,794	\$120,5
longress Ave. north of Linton Blvd.	\$500,000	\$500,000	\$80,516	\$80,
ustralian Ave. from Banyan St. to 45th St.	\$17,800,000	\$17,800,000	\$4,759,513	\$1,805,8
ongress Ave. @ Palm Beach Lakes	\$500,000	\$500,000	\$0	
averhill Rd from Lake Worth Road to 10th Ave.	\$500,000	\$500,000	\$116,564	\$111,8
eminole Colony east (Okeechobee/Military)	\$1,200,000	\$1,500,000	\$308,767	\$252,2
eminole Colony west (Okeechobee/Military)	\$1,000,000	\$1,300,000	\$154,552	\$117,
range Blvd. from Seminole Pratt Whitney to Royal Palm Beach Blvd.	\$3,000,000	\$3,000,000	\$6,414	\$6,4
Subtotal for Drainage Improvements :	\$25,000,000	\$26,100,000	\$5,552,120	\$2,494,
04 - Pathways				
lood Road from Briarlake Dr. to W. of Turnpike	\$200,000	\$477,261	\$477,261	\$477,
elvedere Road canal piping and sidewalk addition (62nd Dr. N. to Haverhill park)	\$2,400,000	\$3,600,000	\$110,099	\$96,
enter St. from Old Dixie Highway to Alt. A1A	\$400,000	\$740	\$740	\$
andolph Siding Rd. from 110th Ave. N. to Jupiter Farms Rd.	\$400,000	\$400,000	\$1,119	\$1,
eminole Dr. from Lantana Rd. to Tallulah Rd.	\$500,000	\$500,000	\$0	
subtotal for Pathways :	\$3,900,000	\$4,978,001	\$589,219	\$575,
04 - Resurfacing				
Voolbright Road from Military Trail to Lawrence Road	\$1,000,000	\$792,152	\$792,152	\$792,
lilitary Trail from PGA Blvd. to Donald Ross Rd.	\$1,800,000	\$1,576,226	\$1,576,226	\$1,576,
un Club Rd. from Jog Rd. to Congress Ave.	\$1,400,000	\$841,011	\$841,011	\$841,
averhill Rd.from Okeechobee Blvd. to Roebuck Rd.	\$1,200,000	\$707,123	\$707,123	\$707,
antana Rd. from west of SR7 to Turnpike	\$900,000	\$850,873	\$850,873	\$850,
R A1A from Donald Ross Rd. to Marcinski	\$300,000	\$237,996	\$237,996	\$237,
R 880	\$2,700,000	\$2,950,000	\$2,300,799	\$1,836,
rown's Farms Road	\$1,800,000	\$2,050,000	\$1,787,184	\$1,440,
lilitary Tr. from Hypoluxo Rd. to Lake Worth Rd.	\$2,200,000	\$1,782,687	\$1,782,687	\$1,782,
awerence Rd. from Boynton Beach Blvd. to Lantana Rd.	\$1,600,000	\$1,691,783	\$1,691,783	\$1,691,
orthlake Blvd. from Military Trail to Beeline Hwy.	\$1,500,000	\$1,296,344	\$1,296,344	\$1,296,
keechobee Blvd. from Sem. Pratt Whitney Rd to Royal Palm Beach Blvd.	\$1,500,000	\$1,174,063	\$1,174,063	\$1,174,
filitary Trail from County Line to Palmetto Park Rd	\$900,000	\$572,987	\$572,987	\$572,
ummit Blvd from Military Tr to Congress Ave.	\$700,000	\$574,408	\$574,408	\$574,
ongress Ave. from Miner Rd. to south of Hypoluxo Rd.	\$600,000	\$455,403	\$455,403	\$455,
olf Road from Military Trail to Congress Ave.	\$600,000	\$688,717	\$688,717	\$688,
ongress Ave. from Lake Ida Rd. to Summit Dr.	\$500,000	\$498,454	\$498,454	\$498,
annon Gate (residential roads)	\$400,000	\$238,477	\$238,477	\$238,
uda Extension from C.R. 880 to Gator Blvd.	\$300,000	\$212,005	\$212,005	\$212,
am Center Rd. from C.R. 880 to Gator Blvd.	\$200,000	\$181,890	\$181,890	\$181,
community Dr. from Haverhill Rd. to Military Trail	\$200,000	\$187,044	\$187,044	\$187,
ratt Whitney Rd. from Indiantown Rd. to north County line	\$200,000	\$133,066	\$133,066	\$133,






Description	Original Budget	Amended Budget	Committed Costs	Expended Costs
	Engineering			
R04 - Resurfacing				
Randolph Siding Rd. from 110th to Jupiter Farms Rd.	\$200,000	\$143,770	\$143,770	\$143,77
log Road from Lake Ida Rd to Boynton Beach Blvd	\$1,800,000	\$2,191,121	\$2,191,121	\$2,191,12
SW 18th St. from SR7 to Boca Rio Rd.	\$900,000	\$822,297	\$822,297	\$822,29
antana Rd from I-95 to US-1	\$500,000	\$600,000	\$2,920	\$2,92
Pinehurst Dr. from Lake Worth Rd. to Forest Hill Blvd.	\$500,000	\$536,328	\$536,328	\$536,3
log Rd. from Summit Blvd to Gun Club Rd.	\$400,000	\$415,825	\$415,825	\$415,8
Frederick Small Rd from Central Blvd. to Military Trail	\$300,000	\$287,784	\$287,784	\$287,7
Noolbright Rd. from Lawrence Rd to Congress Ave.	\$200,000	\$199,335	\$199,335	\$199,3
rederick Small Rd. from Military Trail to Palmwood Rd.	\$200,000	\$270,040	\$270,040	\$270,0
Northtree (residential roads)	\$200,000	\$195,062	\$195,062	\$195,0
yons Rd from Hillsboro Canal to Boca Lago Blvd.	\$1,000,000	\$724,668	\$724,668	\$724,6
ake Ida Rd from Congress Ave to Swinton Ave.	\$700,000	\$718,003	\$718,003	\$718,00
Okeechobee Blvd from Royal Palm Beach Blvd. to Wildcat Way	\$700,000	\$629,632	\$629,632	\$629,6
ligh Ridge Road from Hypoluxo Rd to Lake Osbourne Dr	\$400,000	\$378,459	\$378,459	\$378,4
Central Blvd. from Indian Creek Parkway to Indiantown Rd.	\$300,000	\$299,984	\$299,984	\$299,9
Roca Rio Rd. from S.W. 18th St. to Glades Rd.	\$300,000	\$300,000	\$485	\$4
Prosperity Farms Rd. from Northlake Blvd. to Alamanda Dr.	\$200,000	\$199,084	\$199,084	\$199,0
Seacrest Blvd from Gulfstream Blvd. to Hypoluxo Rd.	\$2,400,000	\$2,108,325	\$2,108,325	\$2,108,3
lypoluxo Rd. from Military Trail to U.S. 1	\$1,400,000	\$1,568,623	\$1,568,623	\$1,568,6
Congress Ave. from Palm Beach Lakes to 45th St.	\$1,000,000	\$1,250,000	\$887,513	\$887,5
Belvedere Rd. from Benoist Farms to Jog Rd.	\$900,000	\$916,387	\$916,387	\$916,3
El Clair Ranch Rd from Lake Ida Rd. to Woolbright Rd.	\$800,000	\$642,625	\$642,625	\$642,6
Crestwood Blvd. from Folsom Rd. to Okeechobee Blvd.	\$700,000	\$649,276	\$649,276	\$649,2
Voolbright Rd. from Congress Ave to Federal Hwy.	\$600,000	\$928,671	\$928,671	\$928,6
Folsom Rd from Crestwood Blvd. to Okeechobee Blvd.	\$300,000	\$298,537	\$298,537	\$298,5
latton Hwy. from Gator Blvd. to State Rd 80	\$300,000	\$229,379	\$229,379	\$229,3
antana Rd. from Fla. Turnpike to Hagen Ranch Rd	\$300,000	\$335,440	\$335,440	\$335,4
Garden Rd. from Bee Line Hwy. to Investment Ln.	\$300,000	\$1,000,000	\$740,158	\$13,0
Curlee Rd. from State Rd 80 to West Sugar House Rd.	\$200,000	\$128,137	\$128,137	\$128,1
Davis Road from Melaleuca Ln. to Lake Worth Rd.	\$200,000	\$242	\$242	\$2
Palmetto Park Rd. from Glades Rd. to Crawford Blvd.	\$3,700,000	\$4,800,000	\$4,785,712	\$4,139,2
log Rd. from Linton Blvd to Lake Ida Rd	\$800,000	\$1,397,687	\$1,397,687	\$1,397,6
OTh Ave N. from Pinehurst Dr. to Haverhill Rd.	\$700,000	\$989,415	\$989,415	\$989,4
log Rd. from Glades Rd. to Yamato Rd.	\$700,000	\$435,970	\$435,970	\$435,9
Palm Beach Lakes Blvd. from I-95 to U.S. 1	\$700,000	\$1,059,899	\$1,059,899	\$1,059,8
Belvedere Rd. from Jog Rd. to Haverhill Rd.	\$600,000	\$717,209	\$717,209	\$717,2
Vestgate Ave. from Military Trail to Congress Ave.	\$500,000	\$750,000	\$278,144	\$278,1
Palm Beach Lakes Blvd. from Okeechobee Blvd. to I-95	\$400,000	\$658,831	\$658,831	\$658,8
S.W. 8th St. from S.W. 65th Ave. to Boca Rio Rd.	\$400,000	\$405,196	\$405,196	\$405,1
andy Run Rd. from 120th Place N. to Jupiter Farms Rd.	\$300,000	\$312,365	\$312,365	\$312,3
Prosperity Farms Rd. from Hood Rd. to Donald Ross Rd.	\$300,000	\$262,941	\$262,941	\$262,9
Pipers Glen Blvd. from Jog Rd. to Military Trail	\$200,000	\$420,229	\$420,229	\$420,2
la Mango Rd. from Belvedere Rd. to N. of Old Okeechobee Rd.	\$200,000	\$171,186	\$171,186	\$171,1
antana Rd. from Hagen Ranch Rd. to I-95	\$2,000,000	\$3,280,000	\$6,070	\$6,0
Rodgers Rd. from County line to Miami Canal Rd.	\$500,000	\$507,867	\$507,867	\$507,8
Orange Blvd. from Seminole Pratt Whitney Rd. to Coconut Rd.	\$500,000	\$840,000	\$1,908	\$1,9
Old Boynton Rd. from Military Trail to Knuth Rd.	\$500,000	\$632,598	\$632,598	\$632,5
Haverhill Rd. from Roebuck Rd. to 45th St.	\$500,000	\$720,000	\$716,230	\$716,23



Description	Original Budget	Amended Budget	Committed Costs	Expended Costs
	Engineering			
R04 - Resurfacing				
Boca Del Mar (Powerline to Palmetto)	\$400,000	\$424,338	\$424,338	\$424,338
0Th Ave N. from Congress Ave. to I-95	\$400,000	\$640,000	\$607,594	\$607,594
Cirk Rd. from Meleleuca Ln. to Purdy Ln.	\$400,000	\$600,000	\$1,228	\$1,228
Congress Ave. from Okeechobee Blvd. to Palm Beach Lakes Blvd.	\$400,000	\$579,964	\$579,964	\$579,964
Center St. from Indiantown Rd. to Alt A-1-A	\$300,000	\$0	\$0	\$0
Mexander Run from Randolph Siding Rd. to Indiantown Rd.	\$300,000	\$300,000	\$300,000	\$300,000
Old Dixie Hwy. from Alt A-1-A to County Line Rd.	\$300,000	\$500,000	\$1,136	\$1,136
abit Rd. from Dead End to N.W. Ave G	\$200,000	\$340,000	\$772	\$772
Eldorado Dr. from Pee Hokey Dr. to Muck City Rd.	\$200,000	\$41,770	\$41,770	\$41,770
Seville St. from Pee Hokey Dr. to Muck City Rd.	\$200,000	\$50,186	\$50,186	\$50,186
loe Louis Blvd. from Dead End to Muck City Rd.	\$200,000	\$48,191	\$48,191	\$48,191
Rodgers Rd. from County line to E. 1.5 miles	\$200,000	\$0	\$0	\$0
australian Ave. from 45th St. to Blue Heron Blvd.	\$200,000	\$800,000	\$791,446	\$117,446
ndian / Scott / Spafford from Okeechobee Blvd. to Gardinia Ave.	\$200,000	\$240,000	\$545	\$545
ake Ridge Blvd. from State Rd. 7 to Yamato Rd.	\$200,000	\$259,531	\$259,531	\$259,531
Boca Chase Dr. from Waterberry Dr. to State Rd. 7	\$200,000	\$405,741	\$405,741	\$405,741
Flavor Pict Rd. from Jog Rd. to Military Trail	\$200,000	\$434,980	\$434,980	\$434,980
Congress Ave. from Clint Moore Rd. to Lake Ida Rd.	\$2,400,000	\$3,300,000	\$9,234	\$9,234
filitary Trail from Palmetto Park Rd to Clint Moore Rd.	\$2,300,000	\$3,010,398	\$3,010,398	\$3,010,398
luck City Rd. from S.R. 700 to State Market Rd.	\$800,000	\$950,000	\$947,658	\$2,658
.W. 18th St. from Boca Rio Rd. to Military Trail	\$700,000	\$1,300,000	\$155,392	\$52,392
Seminole Manor (residential roads)	\$500,000	\$700,000	\$1,959	\$1,959
Cam Estates (residential roads)	\$500,000	\$650,000	\$1,819	\$1,819
loyal Palm Beach Blvd. from 40th St. to Persimmon Blvd.	\$400,000	\$500,000	\$497,660	\$497,659
og Rd. from Forest Hill Blvd. to Summit Blvd.	\$400,000	\$700,000	\$571,813	\$571,813
cresthaven Blvd. from Jog Rd. to Military Trail	\$300,000	\$600,000	\$0	\$0
akes of Boca Raton (residential roads)	\$200,000	\$740,208	\$740,208	\$740,208
Ritta Rd. from Dead End to Corkscrew Blvd.	\$200,000	\$200,000	\$197,040	\$560
Purdy Ln. from E-3 Canal to Kirk Rd.	\$200,000	\$400,000	\$374,766	\$374,766
Blanchette Trail from Lake Worth Rd. to Arrowhead Dr.	\$200,000	\$200,000	\$198,070	\$560
Pioneer Rd. from Dead End to Jog Rd.	\$200,000	\$250,000	\$245,398	\$214,245
ake Ida Rd. from Hagen Ranch Rd. to Congress Ave.	\$1,200,000	\$1,850,000	\$255,800	\$0
Old Dixie Hwy. from South County Line to Spanish River Blvd.	\$1,200,000	\$2,170,000	\$47,600	\$0
Corkscrew Blvd. from County line to U.S. 27	\$900,000	\$1,400,000	\$0	\$0
El Clair Ranch Rd. from Atlantic Ave. to Boynton Beach Blvd.	\$700,000	\$1,360,000	\$99,700	\$0
Bolles Canal from U.S. 27 to West 5 Miles	\$600,000	\$800,000	\$44,408	\$44,408
selvedere Rd. from Australian Ave. to U.S. 1	\$600,000	\$900,000	\$0	\$0
ooker Hwy. from Harris Rd. to S.R. 715	\$600,000	\$150,000	\$0	\$0
udge Winnikoff Rd. from State Rd. 7 to Glades Rd.	\$500,000	\$1,030,000	\$59,511	\$0
leleleuca Ln. from Military Trail to Davis Rd.	\$300,000	\$560,000	\$0	\$0
oconut Blvd. from Orange Blvd to Northlake Blvd	\$300,000	\$0	\$0	\$0
onderosa Dr. from Judge Winnikoff Rd. to Glades Rd.	\$300,000	\$490,000	\$96,900	\$0
akeside Green/Willow Pond Rd. (residential roads)	\$200,000	\$720,000	\$3,933	\$3,933
oat Ramp Rd. from C.R. 880 to East 1 mile	\$200,000	\$200,000	\$0	\$(
orest Hill Park, Forest Manor, Nazarene Park(residential roads)	\$200,000	\$370,000	\$0	\$0
larris Rd. from Hooker Hwy. to Teddar Rd.	\$200,000	\$200,000	\$0	\$0
Subtotal for Resurfacing :	\$76,200,000	\$88,578,456	\$61,686,958	\$56,795,755





	Original Budget		Committed Costs	Expended Costs
	Engineering			
08 - Signals and Signal Systems				
oynton Beach Blvd. & Seacrest Blvd.	\$400,000	\$650,000	\$72,176	\$14,9
Blue Heron Blvd. & Riviera FS # 2	\$400,000	\$18,572	\$18,572	\$18,5
ideo Detection (80 +/- intersection)	\$1,300,000	\$1,300,000	\$201,920	\$201,9
e Chalet Blvd. & Military Trail	\$400,000	\$550,000	\$111,772	\$81,9
tlantic Avenue & Hamlet Drive	\$400,000	\$400,000	\$670	\$6
5th Street (Military Tr. to Broadway)	\$400,000	\$400,000	\$670	\$6
lypoluxo Road & Military Trail	\$400,000	\$650,000	\$311,282	\$255,2
Old Boynton & Military Trail	\$400,000	\$484	\$484	\$4
ummit Blvd. & Haverhill Road	\$400,000	\$700,000	\$593,040	\$69,8
antana Road & Congress Avenue	\$400,000	\$650,000	\$147,779	\$98,0
oynton Beach Blvd. & Military Trail	\$400,000	\$400,000	\$794	\$7
R 7 (Glades to SW 18th Avenue)	\$300,000	\$300,000	\$555	\$5
oynton Beach Blvd. (SR7 to I-95)	\$500,000	\$500,000	\$0	
5th Street & Tamarind Avenue	\$500,000	\$500,000	\$0	
ascades Isle Blvd. & Jog Road	\$400,000	\$450,000	\$0	
onald Ross Road & Military Trail	\$400,000	\$650,000	\$0	
keechobee Blvd. & Military Trail	\$600,000	\$600,000	\$1,679	\$1,6
keechobee Blvd. & Haverhill Road	\$500,000	\$500,000	\$1,399	\$1,3
orest Hill Blvd. (South Shore Blvd. to I-95)	\$500,000	\$500,000	\$1,399	\$1,3
lostly along US-1/Dixie Highway	\$500,000	\$500,000	\$1,399	\$1,3
chool Zone System Upgrade	\$500,000	\$497,779	\$497,779	\$497,
tlantic Avenue & Military Trail	\$400,000	\$400,000	\$1,119	\$1,
V. Atlantic Avenue (Lyons Rd. to Congress Ave)	\$400,000	\$400,000	\$1,119	\$1,
Subtotal for Signals and Signal Systems :	\$10,800,000	\$11,516,835	\$1,965,609	\$1,249,
14 - Street Lighting				
treet Lighting LED Replacements Countywide FY18	\$1,950,000	\$1,950,000	\$1,791,210	\$1,688,9
treet Lighting LED Replacements Countywide FY19	\$820,000	\$1,120,000	\$1,044,021	\$162,
elvedere Homes	\$180,000	\$180,000	\$914	\$9
an Castle	\$180,000	\$180,000	\$291	\$2
treet Lighting LED Replacements Countywide FY20	\$12,000	\$12,000	\$494	\$4
treet Lighting LED Replacements Countywide FY21	\$2,180,000	\$2,180,000	\$536,837	\$238,2
R-7 High Mast Towers Rehab (Hypoluxo to N. of Lake Worth Rd.)	\$500,000	\$500,000	\$837	\$8
outhern Blvd. Pines / Wallis Rd. west	\$180,000	\$180,000	\$301	\$3
imestone Creek	\$180,000	\$180,000	\$333	\$3
treet Lighting LED Replacements Countywide FY22	\$840,000	\$840,000	\$73,825	\$61,
treet Lighting LED Replacements Countywide FY23	\$1,830,000	\$1,830,000	\$0	
anch Haven/Laura Lane	\$180,000	\$180,000	\$0	
treet Lighting LED Replacements Countywide FY24	\$815,000	\$815,000	\$12,356	\$2,2
leasant Ridge	\$180,000	\$180,000	\$504	\$5
treet Lighting LED Replacements Countywide FY25	\$916,000	\$916,000	\$0	
R-7 (Whitehorse Dr. to Hypoluxo Rd.)	\$106,000	\$106,000	\$27,584	\$26,0
Subtotal for Street Lighting :	\$11,049,000	\$11,349,000	\$3,489,508	\$2,183,
:16 - Striping				
ections of Jog Road	\$900,000	\$900,000	\$499,501	\$421,8




Description	Original Budget	Amended Budget	Committed Costs	Expended Costs
	Engineering			
S16 - Striping	Engineering			
Sections of Congress Avenue	\$600,000	\$600,000	\$241,863	\$241,8
Sections of Gateway Blvd.	\$200,000	\$200,000	\$76,915	\$76,9
Sections of Seacrest Blvd.	\$200,000	\$200,000	\$31,784	\$31,7
Sections of Old Dixie Hwy.	\$250,000	\$250,000	\$28,739	\$28,7
Sections of Clint Moore Road	\$100,000	\$100,000	\$47,104	\$47,
Sections of Hagen Ranch Road	\$200,000	\$200,000	\$59,030	\$59,0
Sections of Palm Beach Lakes Blvd.	\$100,000	\$100,000	\$29,252	\$29,
Sections of Lyons Road	\$600,000	\$600,000	\$243,358	\$243,
Sections of Haverhill Road	\$300,000	\$300,000	\$121,646	\$121,
Sections of Belvedere Road	\$325,000	\$325,000	\$110,882	\$110,8
Sections of Yamato Road	\$175,000	\$175,000	\$120,570	\$120,
Sections of Indiantown Road Striping	\$375,000	\$375,000	\$183,249	\$183,2
Sections of Palmetto Park Road	\$275,000	\$53,078	\$53,078	\$53,
Sections of Hypoluxo Road	\$275,000	\$275,000	\$102,458	\$102,
Sections of Australian Avenue	\$200,000	\$200,000	\$82,032	\$82,
Sections of Lantana Road	\$275,000	\$275,000	\$12,106	\$12,
Sections of Okeechobee Blvd.	\$100,000	\$100,000	\$44,835	\$44,
Sections of 10th Avenue North	\$100,000	\$100,000	\$22,553	\$22,
Sections of 45th Street	\$100,000	\$100,000	\$100,000	\$38,
Sections of Lake Ida Road	\$100,000	\$100,000	\$173	\$
Sections of Lawrence Road	\$200,000	\$200,000	\$10,437	\$10,
Sections of Donald Ross Road	\$175,000	\$175,000	\$49,272	\$49,
Sections of Summit Blvd.	\$200,000	\$200,000	\$33,150	\$33,
Sections of Linton Blvd.	\$125,000	\$125,000	\$279	\$.
Sections of Woolbright Road	\$50,000	\$50,000	\$5,912	\$5,
Subtotal for Striping :	\$7,300,000	\$7,078,078	\$2,849,419	\$2,654,
Z90 - Department Reserves				
Engineering Department Reserves	\$0	\$3,377,614	\$0	
Subtotal for Department Reserves :	\$0	\$3,377,614	\$0	
Total for Engineering:	\$176,849,000	\$222,598,210	\$100,268,237	\$85,693,
Facilit	ies Development & Operation	s		
G02 - General Government Facilities				
Four Points	\$450,000	\$1,280,000	\$1,280,000	\$1,263,
Countywide ADA Renovations	\$2,539,000	\$2,848,758	\$1,130,511	\$1,005,
Countywide Radio Replacement	\$870,000	\$869,557	\$869,557	\$869,
Animal Care & Control	\$21,000,000	\$13,000,000	\$4,906,098	\$1,595,
South County Admin Complex Redevelopment	\$6,000,000	\$6,000,000	\$1,320,410	\$1,264,
Government Center Renewal/Replacement	\$26,000,000	\$76,740,800	\$779,783	\$617,
Countywide Buildings Renewal/Replacement	\$12,047,400	\$14,185,693	\$730,812	\$683,
310 Datura Building Replacement	\$23,000,000	\$9,175,600	\$2,623,559	\$1,147,3
Subtotal for General Government Facilities :	\$91,906,400	\$124,100,408	\$13,640,730	\$8,447,
H02 - Housing				
Housing Units for Homeless, Extremely Low Income, & Low Income	\$22,950,000	\$22,950,000	\$9,276,415	\$6,062,
Central County Housing Resource Center	\$5,700,000	\$14,943,697	\$13,647,994	\$12,907,



Continues   Editorial and Remonstrations	Description	Original Budget	Amended Budget	Committed Costs	Expended Costs
1002 - Judicial	Facilitie	es Development & Operation	ıs		
Counthouse Buildoud and Removalore	Subtotal for Housing :	\$28,650,000	\$37,893,697	\$22,924,410	\$18,970,5
Southbase Destromes System R&RUCommend Center   \$12,900,700   \$12,909,700   \$12,974,824   \$12,000,000   \$30   \$0   \$0   \$0   \$0   \$0   \$0	J02 - Judicial				
Subtoal Fortners Records Warehouse   \$22,080,000   \$0   \$0   \$0   \$0   \$0   \$0   \$0	Courthouse Buildout and Renovations	\$38,026,827	\$67,636,943	\$3,349,206	\$1,494,14
Subtotal for Judicial	Courthouse Electronics System R&R/Command Center	\$12,999,700			\$12,974,6
Sade - Sheriff   Real/os Replacement	Judicial Partners Records Warehouse	\$23,000,000	\$0	\$0	
Stantion Replacement   \$7,432,384   \$7,432,328   \$7,432,328   \$7,432,328   \$37,432,328   \$37,432,328   \$37,432,328   \$31,46hcke Replacement   \$31,621,603   \$312,621,603   \$312,621,603   \$312,621,603   \$312,621,603   \$312,621,603   \$312,621,603   \$312,621,603   \$312,621,603   \$312,621,603   \$312,621,603   \$312,631,604   \$310,891,540	Subtotal for Judicial :	\$74,026,527	\$80,636,643	\$16,323,829	\$14,468,7
	S04 - Sheriff				
State   Select   Se	Radios Replacement	\$7,432,384	\$7,432,328	\$7,432,328	\$7,432,3
### Subtotal for Sheriff :  ##	/ehicle Replacement	\$12,621,503	\$12,621,503	\$12,621,503	\$12,621,
\$42,188,397   \$42,188,397   \$42,188,341   \$37,881,339   \$37,881,339   \$37,881,338   \$37,881,338   \$38,881,385	Public Safety Equipment	\$11,182,970	\$11,182,970	\$6,576,568	\$6,576,5
Section   Sect	n car cameras	\$10,951,540	\$10,951,540	\$10,951,540	\$10,951,5
Severage Substate   Seve	Subtotal for Sheriff :	\$42,188,397	\$42,188,341	\$37,581,939	\$37,581,9
	S06 - Sheriff - FDO				
Main Detention Center Electronics	Evidence Building	\$21,336,540	\$21,336,540	\$21,333,857	\$21,057,5
State   Worth West Substation   \$1,213,460   \$1,213,460   \$1,007,601   \$1	Headquarters R&R	\$32,702,000	\$47,679,994	\$47,678,265	\$47,607,3
Page   District 1 Substation and Marine Unit   \$0 \$1,000,000 \$998,149 \$1 \$1,000,000 \$998,149 \$1,000 \$1,000,000 \$998,149 \$1,000 \$1,000,000 \$1,	Main Detention Center Electronics	\$10,300,000	\$11,556,600	\$9,842,526	\$9,599,0
North County Substation   \$2,800,000   \$0   \$0   \$0   \$0   \$0   \$0   \$	ake Worth West Substation	\$1,213,460	\$1,213,460	\$1,087,601	\$1,087,6
Sample   S	PBSO District 1 Substation and Marine Unit	\$0	\$1,000,000	\$998,149	\$998,1
Selection Center Facilities R/R (Phases 3-5)   \$33,000,000   \$47,802,000   \$32,736,172   \$29	North County Substation	\$2,800,000	\$0	\$0	
Second   S	Acreage Substation	\$3,350,000	\$4,096,422	\$8,292	\$8,2
Subtotal for Sheriff - FDO :   \$127,702,000   \$134,685,016   \$113,684,863   \$108	Detention Center Facilities R/R (Phases 3-5)	\$33,000,000	\$47,802,000	\$32,736,172	\$29,582,2
2790 - Department Reserves   \$0 \$0 \$0 \$0 \$0 \$0 \$0 \$0 \$0 \$0 \$0 \$0 \$0	Detention Facilities R/R (Phase 6) - Repurpose MDC Admissions/ Court	\$23,000,000	\$0	\$0	
Subtotal for Department Reserves   \$0	Subtotal for Sheriff - FDO :	\$127,702,000	\$134,685,016	\$113,684,863	\$109,940,2
Subtotal for Department Reserves : \$0 \$0 \$0 \$0 \$0 \$0 \$0 \$0 \$0 \$0 \$0 \$0 \$0	Z90 - Department Reserves				
State   Stat	FDO Department Reserves	\$0	\$0	\$0	
Parks and Recreation	Subtotal for Department Reserves :	\$0	\$0	\$0	
A02 - Aquatic Facility Repair and Replacement  Lake Lytal Pool Facility Replacement  \$6,000,000 \$30,545,868 \$12,275,618 \$7 Santaluces Pool Facility Renovation \$850,000 \$594,945 \$594,945 \$1 Santaluces Pool Facility Renovation \$64,500 \$64,600 \$64,500 \$64,500 \$64,600 \$64,500 \$64,6	Total for Facilities Development & Operations:	\$364,473,324	\$419,504,105	\$204,155,771	\$189,409,0
Santaluces Pool Facility Replacement   \$6,000,000   \$30,545,868   \$12,275,618   \$7		Parks and Recreation			
Santaluces Pool Facility Renovation \$850,000 \$594,945 \$594,945 \$ \$ \$ \$ \$ \$ \$ \$ \$ \$ \$ \$ \$ \$ \$ \$ \$ \$ \$	A02 - Aquatic Facility Repair and Replacement				
### Therapeutic Recreation Pool Resurfacing #### Sed,500 ### Sed,5	ake Lytal Pool Facility Replacement	\$6,000,000	\$30,545,868	\$12,275,618	\$7,972,7
Aqua Crest Pool Facility Replacement \$6,000,000 \$23,211,428 \$1,720,133 \$9. North County Pool Facility Repairs and Renovation \$1,800,000 \$2,313,564 \$594,349 \$9. Coconut Cove Waterpark Facility Repairs and Renovation \$1,100,000 \$1,625,778 \$3,291 \$1,000,000 \$1,783,531 \$4,448 \$1,720,133 \$9. Coconut Cove Waterpark Facility Repairs and Renovation \$1,330,000 \$1,783,531 \$4,448 \$1,720,133 \$9. Coconut Cove Waterpark Facility Repairs and Renovation \$1,330,000 \$1,783,531 \$4,448 \$1,720,133 \$9. Coconut Cove Waterpark Facility Repairs and Renovation \$1,330,000 \$1,783,531 \$4,448 \$1,000 \$1,783,531 \$1,000 \$1,783,531 \$1,000 \$1,00	Santaluces Pool Facility Renovation	\$850,000	\$594,945	\$594,945	\$594,9
Stock   Stoc	herapeutic Recreation Pool Resurfacing	\$64,500	\$64,500	\$64,500	\$64,5
Coconut Cove Waterpark Facility Repairs and Renovation         \$1,100,000         \$1,625,778         \$3,291           Calypso Bay Waterpark Facility Repairs and Renovation         \$1,330,000         \$1,783,531         \$4,448           Subtotal for Aquatic Facility Repair and Replacement :         \$17,144,500         \$60,139,614         \$15,257,284         \$8           AQ4 - Asphalt Paving & Striping         \$50,000         \$50,000         \$50,000         \$50,000         \$60,139,614         \$15,257,284         \$8           APP Pathway Repairs         \$50,000         \$50,000         \$50,000         \$50,000         \$60,139,614         \$15,257,284         \$8           APP Pathway Repairs         \$50,000         \$50,000         \$50,000         \$50,000         \$60,139,614         \$15,257,284         \$8           APP Pathway Repairs         \$50,000         \$50,000         \$50,000         \$50,000         \$60,139,614         \$15,257,284         \$8           APP Pathway Repairs         \$44,000         \$50,000         \$50,000         \$44,000         \$44,000         \$44,000         \$44,000         \$44,000         \$44,000         \$44,000         \$40,000         \$40,000         \$40,000         \$40,000         \$40,000         \$40,000         \$40,000         \$40,000         \$40,000         \$40,000 <td< td=""><td>Aqua Crest Pool Facility Replacement</td><td>\$6,000,000</td><td>\$23,211,428</td><td>\$1,720,133</td><td>\$177,6</td></td<>	Aqua Crest Pool Facility Replacement	\$6,000,000	\$23,211,428	\$1,720,133	\$177,6
Calypso Bay Waterpark Facility Repairs and Renovation \$1,330,000 \$1,783,531 \$4,448  Subtotal for Aquatic Facility Repair and Replacement: \$17,144,500 \$60,139,614 \$15,257,284 \$8  AQ4 - Asphalt Paving & Striping  JPP Pathway Repairs \$50,000 \$50,000 \$50,000  Okeeheelee North Pathway Repairs \$44,000 \$44,000 \$44,000  BASCR Pathway Repairs \$40,000 \$40,000 \$40,000  Okeeheelee Nature Center Pathway Repairs \$35,000 \$35,000  BASCR Dog Park Pathway Repairs \$25,000 \$25,000	North County Pool Facility Repairs and Renovation	\$1,800,000	\$2,313,564	\$594,349	\$162,7
Subtotal for Aquatic Facility Repair and Replacement : \$17,144,500 \$60,139,614 \$15,257,284 \$8  A04 - Asphalt Paving & Striping  IPP Pathway Repairs \$50,000 \$50,000  Okeeheelee North Pathway Repairs \$44,000 \$44,000 \$44,000  BASCR Pathway Repairs \$40,000 \$40,000 \$40,000  Okeeheelee Nature Center Pathway Repairs \$35,000 \$35,000  BASCR Dog Park Pathway Repairs \$25,000 \$25,000	Coconut Cove Waterpark Facility Repairs and Renovation	\$1,100,000	\$1,625,778	\$3,291	\$3,2
A04 - Asphalt Paving & Striping  IPP Pathway Repairs  Dikeeheelee North Pathway Repairs  \$50,000 \$50,000 \$50,000  \$44,000 \$44,000 \$44,000  \$ASCR Pathway Repairs  \$40,000 \$40,000 \$40,000  Dikeeheelee Nature Center Pathway Repairs  \$35,000 \$35,000 \$35,000  \$ASCR Dog Park Pathway Repairs  \$25,000 \$25,000	Calypso Bay Waterpark Facility Repairs and Renovation	\$1,330,000	\$1,783,531	\$4,448	\$4,4
SECR Dog Park Pathway Repairs   \$50,000   \$50,000   \$50,000   \$50,000   \$50,000   \$50,000   \$6	Subtotal for Aquatic Facility Repair and Replacement :	\$17,144,500	\$60,139,614	\$15,257,284	\$8,980,4
Dkeeheelee North Pathway Repairs       \$44,000       \$44,000       \$44,000         BASCR Pathway Repairs       \$40,000       \$40,000       \$40,000         Dkeeheelee Nature Center Pathway Repairs       \$35,000       \$35,000       \$35,000         BASCR Dog Park Pathway Repairs       \$25,000       \$25,000       \$25,000	A04 - Asphalt Paving & Striping				
BASCR Pathway Repairs         \$40,000         \$40,000         \$40,000           Dkeeheelee Nature Center Pathway Repairs         \$35,000         \$35,000         \$35,000           BASCR Dog Park Pathway Repairs         \$25,000         \$25,000         \$25,000	IPP Pathway Repairs	\$50,000	\$50,000	\$50,000	\$50,
Dkeeheelee Nature Center Pathway Repairs         \$35,000         \$35,000         \$35,000           BASCR Dog Park Pathway Repairs         \$25,000         \$25,000         \$25,000	Okeeheelee North Pathway Repairs	\$44,000	\$44,000	\$44,000	\$44,0
BASCR Dog Park Pathway Repairs \$25,000 \$25,000 \$25,000	BASCR Pathway Repairs	\$40,000	\$40,000	\$40,000	\$40,
	Okeeheelee Nature Center Pathway Repairs	\$35,000	\$35,000	\$35,000	\$35,0
	3ASCR Dog Park Pathway Repairs	\$25,000	\$25,000	\$25,000	\$25,0
rolog Converge Printed on: 1/14/2025 Palm_Beach	rolog Converge Printed on: 1/14/2025 Palm Beach				P




Description	Original Budget	Amended Budget	Committed Costs	Expended Costs
Park	s and Recreation			
A04 - Asphalt Paving & Striping				
Dyer Park Pathway Repairs	\$25,000	\$25,000	\$25,000	\$25,00
Lake Ida Dog Park Pathway Repairs	\$25,000	\$25,000	\$25,000	\$25,00
Glades Pioneer Pathway Repairs	\$20,000	\$20,000	\$20,000	\$20,0
Caloosa Park Pathway Repairs	\$16,000	\$16,000	\$16,000	\$16,0
Cabana Colony Pathway Repairs	\$8,000	\$8,000	\$8,000	\$8,0
Okeeheelee North Roadway Repairs	\$15,000	\$14,999	\$14,999	\$14,9
West Boynton Park Parking Lot Repairs	\$10,000	\$10,000	\$10,000	\$10,0
South Inlet Parking Lot Repairs	\$8,100	\$8,100	\$8,100	\$8,10
Ocean Inlet Pathway Repairs	\$7,000	\$7,000	\$7,000	\$7,00
Seminole Palms Parking Lot Repairs	\$6,000	\$5,851	\$5,851	\$5,8
South Bay Pathway Repairs	\$5,850	\$5,850	\$5,850	\$5,88
Veterans Parking Lot Repairs	\$5,000	\$5,000	\$5,000	\$5,00
Seminole Palms Pathway Repairs	\$4,000	\$4,000	\$4,000	\$4,00
John Stretch Roadway Reapirs	\$180,000	\$180,000	\$180,000	\$180,0
Santaluces Pathway Repairs	\$65,000	\$65,000	\$65,000	\$65,0
Veterans Park Pathway Repairs	\$45,000	\$45,000	\$45,000	\$45,0
Nest Boynton Park Pathway (Asphalt)	\$20,000	\$20,000	\$20,000	\$20,0
Okeeheelee North Parking Lot Repairs	\$65,000	\$73,900	\$73,900	\$73,9
Countywide Park Roadway and Parking Lot Striping	\$50,000	\$58,000	\$47,161	\$40,0
ake Ida 4th Roadway Repairs	\$33,000	\$38,103	\$38,103	\$38,1
Burt Reynolds Parking Lot Repairs	\$22,650	\$29,009	\$29,009	\$29,0
Caloosa Park Roadway Repairs	\$20,000	\$26,200	\$48	\$4
Ocean Inlet Roadway Repairs	\$10,000	\$12,600	\$23	\$2
Triangle Park Parking Lot Repairs	\$6,400	\$8,784	\$8,784	\$8,78
Dyer Park Parking Lot Repairs	\$45,000	\$54,050	\$54,050	\$12
Burt Reynolds Roadway Repairs	\$44,550	\$53,560	\$53,560	\$12
Dubois Park Parking Lot Repairs	\$35,000	\$43,150	\$98	\$9
Glades Pioneer Park Asphalt Repair & Expansion	\$0	\$63,349	\$63,349	\$63,34
Subtotal for Asphalt Paving & Striping :	\$990,550	\$1,119,505	\$1,026,885	\$912,43
A06 - Athletic Field Renovations				
Vest Boynton Park Athletic Field Renovation	\$2,000,000	\$4,387,067	\$3,822,512	\$167,82
Buttonwood Park Athletic Field Renovation	\$2,400,000	\$5,068,828	\$4,471,998	\$226,04
Oyer Park Athletic Field Renovation	\$6,000,000	\$7,724,581	\$6,740,375	\$313,12
Caloosa Park Athletic Field Renovation	\$4,000,000	\$7,812,826	\$6,953,665	\$361,29
IPP Athletic Field Renovation	\$3,220,000	\$3,612,840	\$1,258,038	\$194,78
oggers Run Park Athletic Field Renovation	\$3,200,000	\$3,721,889	\$3,272,486	\$192,74
Glades Pioneer Park Athletic Field Renovation	\$2,000,000	\$4,043,756	\$3,497,143	\$151,39
Subtotal for Athletic Field Renovations :	\$22,820,000	\$36,371,787	\$30,016,217	\$1,607,1
306 - Bridge or Boardwalk Replacement				
BASCR Nature Trail Boardwalk Replacement	\$225,000	\$225,000	\$225,000	\$225,0
Dubois Park Pedestrian Bridge Deck Replacement	\$60,000	\$0	\$0	
Beach Access Dune Crossover and Dock Repair and Replacement	\$250,000	\$250,000	\$145,816	\$145,8
Subtotal for Bridge or Boardwalk Replacement :	\$535,000	\$475,000	\$370,816	\$370,8
E02 - Existing Park Redevelopment or Expansion				
Gramercy Park Expansion	\$0	\$4,000,000	\$3,360,334	\$1,835,78
Prolog Converge Printed on: 1/14/2025 Palm Beach				Pa





Description	Original Budget	Amended Budget	Committed Costs	Expended Costs
Parks	s and Recreation			
02 - Existing Park Redevelopment or Expansion				
ert Winters Park Redevelopment	\$1,700,000	\$1,907,400	\$792,754	\$390,03
amuel Friedland District Park Expansion	\$3,000,000	\$6,196,109	\$5,390,781	\$165,5
Vestgate Park Restroom and Athletic Field Renovation	\$2,000,000	\$2,398,460	\$2,088,682	\$162,2
keeheelee Park South Expansion	\$3,500,000	\$4,157,010	\$56,818	\$56,8
outh Bay RV Campground Electrical Upgrade	\$200,000	\$332,190	\$326,428	\$326,4
creage Community Park Recreation Center	\$3,000,000	\$0	\$0	
creage Community Park Expansion	\$0	\$3,000,000	\$0	
Subtotal for Existing Park Redevelopment or Expansion :	\$13,400,000	\$21,991,169	\$12,015,798	\$2,936,7
02 - Fencing Replacement				
countywide Fencing Replacement	\$500,000	\$500,000	\$376,734	\$169,8
Subtotal for Fencing Replacement :	\$500,000	\$500,000	\$376,734	\$169,8
04 - Fresh Water Boat Ramps				
PP Boat Ramp Replacement	\$400,000	\$448,800	\$400,000	\$400,0
ASCR Boat Ramp Replacement	\$250,000	\$300,135	\$33,659	\$24,4
) Dkeeheelee Park Ski Lake Boat Ramp Replacement	\$400,000	\$531,828	\$877	\$8
Subtotal for Fresh Water Boat Ramps :	\$1,050,000	\$1,280,763	\$434,536	\$425,3
:04 - Group Pavilion Replacement				
upiter Island Pavilion Replacement	\$150,000	\$86,044	\$86,044	\$86,0
ake Biwa Pavilion Replacement	\$300,000	\$291,034	\$291,034	\$291,0
ountywide Picnic Shelter Replacement	\$300,000	\$334,000	\$334,000	\$334,0
unset Cove Pavilion Replacement	\$150,000	\$178,959	\$63,791	\$63,7
arlin Beach Pavilion Replacement	\$150,000	\$178,959	\$6,802	\$6,8
PP Center Drive Pavilion Replacement	\$150,000	\$178,959	\$269	\$2
uncan Padget Park Picnic Area Improvements	\$0	\$263,670	\$70,310	\$35,5
ubtotal for Group Pavilion Replacement :	\$1,200,000	\$1,511,625	\$852,250	\$817,5
02 - New Park Development				
ommunity Park New Development	\$5,900,000	\$5,610,000	\$1,122,047	\$1,024,7
anyon's District Park New Park Development	\$12,000,000	\$44,983,740	\$41,446,939	\$14,688,4
Subtotal for New Park Development :	\$17,900,000	\$50,593,740	\$42,568,986	\$15,713,1
02 - Parking Lot Lighting Replacement				
cean Inlet Park Street and Parking Lot Light Replacement	\$84,000	\$84,000	\$10,870	\$9,6
upiter Farms Parking Lot Light Replacement	\$60,000	\$60,075	\$60,075	\$60,0
upiter Beach Park Parking Lot Light Replacement	\$250,000	\$300,135	\$451	\$4
cean Reef Park Parking Lot Light Replacement	\$250,000	\$267,500	\$267,500	\$267,1
aloosa Park Light Replacement	\$200,000	\$254,880	\$27,713	\$24,2
arlin Park Parking Lot Light Replacement	\$200,000	\$242,352	\$242,352	\$18,8
uttonwood Parking Lot Light Replacement	\$87,000	\$89,745	\$89,745	\$89,7
keeheelee Park Street and Parking Lot Light Replacement	\$350,000	\$655,312	\$43,835	\$37,1
/est Boynton Parking Lot Light Replacement	\$285,000	\$367,006	\$19,596	\$18,1
orikami Park Light Replacement	\$144,000	\$188,092	\$24,090	\$20,5
ioneer Park Light Replacement	\$60,000	\$128,600	\$117,710	\$2
			44.450	
ASCR Street and Parking Lot Light Replacement	\$540,000	\$716,509	\$1,450	\$1,4





Description	Original Budget	Amended Budget	Committed Costs	Expended Costs
Parks a	nd Recreation			
02 - Parking Lot Lighting Replacement				
laverhill Park Parking Lot Light Replacement	\$200,000	\$238,000	\$127,410	\$23,54
yer Park Street and Parking Lot Light Replacement	\$192,000	\$257,252	\$1,083	\$1,08
Subtotal for Parking Lot Lighting Replacement :	\$3,202,000	\$4,244,402	\$1,034,679	\$573,20
906 - Playground Replacement				
PP Osborne Boundless Playground Surface Replacement	\$175,000	\$166,839	\$166,839	\$166,83
Playground Replacement Countywide FY17	\$398,750	\$520,262	\$520,262	\$520,26
Vest Boynton Park Playground Surface Replacement	\$85,000	\$85,000	\$85,000	\$85,00
ake Lytal Park Activity Building Playground Replacement	\$77,750	\$69,802	\$69,802	\$69,80
Playground Replacement Countywide FY18	\$812,000	\$2,694,764	\$1,196,453	\$1,196,45
Playground Replacement Countywide FY19	\$421,500	\$420,750	\$17,222	\$17,22
Vest Boynton Skate Park Repair and Renovation	\$150,000	\$150,000	\$150,000	\$150,00
BASCR Boundless Playground Surface Replacement	\$100,000	\$82,256	\$82,256	\$82,25
imestone Creek ADA Playground Surface Replacement	\$40,000	\$15,984	\$15,984	\$15,98
Subtotal for Playground Replacement :	\$2,260,000	\$4,205,657	\$2,303,818	\$2,303,81
08 - Public Building Repair Replacement & Expansion				
Sunset Cove Amphitheater Sound System Replacement	\$150,000	\$3,330	\$3,330	\$3,33
BE Barn Painting and Rust Treatment	\$250,000	\$204,678	\$204,678	\$204,67
BE Sound System Replacement	\$120,000	\$113,455	\$113,455	\$113,45
Ocean Rescue Wooden Guard Tower Repair and Renovation	\$100,000	\$85,488	\$85,488	\$85,48
PP Triplex Building Replacement	\$780,000	\$875,160	\$133,805	\$110,58
Oubois Park Var Historic Building Repair and Renovation	\$2,000,000	\$2,244,000	\$368,508	\$318,92
ake Lytal Multipurpose Complex Building Replacement	\$780,000	\$957,515	\$1,442	\$1,44
ake Lytal Softball Complex Building Replacement	\$780,000	\$957,515	\$14,527	\$14,52
Okeeheelee Park Soccer Complex Building Replacement	\$780,000	\$957,515	\$1,442	\$1,44
ake Ida Park Maintenance Building Replacement	\$500,000	\$605,880	\$911	\$9
ake Lytal Park Maintenance Building Replacement	\$500,000	\$605,880	\$911	\$91
Pinewoods Park Athletic Complex Building Replacement	\$780,000	\$983,770	\$1,623	\$1,62
Ocean Inlet Park and Marina Renovation and Expansion	\$5,000,000	\$11,108,000	\$2,295,599	\$2,117,56
PP Parks Division Office Building Addition	\$2,500,000	\$3,169,650	\$1,703	\$1,70
Caloosa Park Var Building Renovation and Replacement	\$780,000	\$1,066,124	\$2,158	\$2,15
Canal Point Community Center Building Replacement	\$500,000	\$667,590	\$1,351	\$1,35
Carlin Park Maintenance Building Replacement	\$500,000	\$667,590	\$1,351	\$1,35
Oubois Park Maintenance Building Replacement	\$500,000	\$667,590	\$1,351 \$1,351	\$1,35
Vest Delray Regional Park Maintenance Building Replacement	\$500,000	\$667,590	\$1,351	\$1,35
PP Maintenance Compound Var Building Replacement	\$0	\$2,737,680	\$0 \$0	\$
randalfoot Cove Park Athletic Complex Building Replacement	\$0	\$1,064,329	\$0	\$0.50
PP Campground Var Building Replacement	\$750,000	\$1,026,630	\$2,560	\$2,56
sunset Cove Amphitheater Stage Renovations Subtotal for Public Building Repair Replacement & Expansion:	<i>\$0</i> \$18,550,000	<i>\$146,670</i> \$31,583,629	<i>\$146,670</i> \$3,384,218	<i>\$146,67</i> \$3,133,38
802 - Restroom Replacement	, ,			
(reusier Park Restroom Replacement-	\$200,000	\$88,485	\$88,485	\$88,48
Canal Point Restroom Replacement	\$270,000	\$323,248	\$486	\$48
ohn Stretch Pavilion Restroom Replacement	\$270,000	\$323,248	\$486	\$48
uno Park Restroom Replacement	\$270,000	\$323,248	\$486	\$48
•	,	• • • • •	, , , , ,	***



Description	Original Budget	Amended Budget	Committed Costs	Expended Costs
	Parks and Recreation			
R02 - Restroom Replacement				
PP Var Restroom Replacement	\$810,000	\$1,019,449	\$1,682	\$1,6
Carlin Park East Restroom Replacement	\$270,000	\$349,166	\$576	\$5
PP Nursery Restroom Replacement	\$270,000	\$358,255	\$725	\$73
PP Daycamp Restroom Replacement	\$270,000	\$358,255	\$725	\$7
PP Restroom Number 10 Replacement	\$270,000	\$358,255	\$725	\$7
/est Jupiter Park Restroom Replacement with Storage	\$250,000	\$333,795	\$676	\$6
ouncan Padget Park Restroom Replacement	\$270,000	\$367,343	\$916	\$9
Subtotal for Restroom Replacement :	\$3,690,000	\$4,525,995	\$96,452	\$96,4
02 - Sanitary Sewer/Septic Systems				
anal Point Community Center Septic System Replacement	\$50,000	\$35,647	\$35,647	\$35,6
oxahatchee Groves Septic System Replacement	\$50,000	\$49,702	\$49,702	\$49,7
ake Ida West Park Septic System Replacement	\$150,000	\$89,651	\$89,651	\$89,6
uno Park Septic System Replacement	\$50,000	\$929,016	\$768,823	\$68,9
upiter Farms Park Septic System Replacement	\$50,000	\$36,555	\$36,555	\$36,5
keeheelee Caretaker Septic System Replacement	\$50,000	\$14,680	\$14,680	\$14,6
riangle Park Septic System Replacement	\$50,000	\$20,023	\$20,023	\$20,0
aloosa Park Septic System Replacement	\$100,000	\$63,216	\$63,216	\$63,2
ulfstream Park Septic System Replacement	\$100,000	\$100,000	\$65,444	\$56,1
uncan Padget Maintenance Office Septic System Replacement	\$50,000	\$5,747	\$5,747	\$5,7
lorikami Park Septic System Replacement	\$150,000	\$159,500	\$45,169	\$30,1
ake Lytal Park Septic System Replacement	\$50,000	\$90	\$90	\$
eterans Park Irrigation Well Replacement	\$50,000	\$24,262	\$24,262	\$24,2
ubtotal for Sanitary Sewer/Septic Systems :	\$950,000	\$1,528,089	\$1,219,008	\$494,8
10 - Sport Court Replacement/ Resurfacing				
laverhill Park Racquetball Court Replacement	\$270,000	\$302,940	\$42,867	\$33,3
abana Colony Basketball Court Resurfacing	\$12,000	\$12,000	\$12,000	\$12,0
est Jupiter Park Basketball Court Resurfacing	\$20,000	\$20,000	\$20,000	\$20,0
aloosa Park Racquetball Court Replacement	\$810,000	\$810,000	\$715,837	\$172,8
ake Lytal Park Racquetball Court Replacement	\$270,000	\$323,248	\$40,041	\$33,2
uncan Padget Park Racquetball Court Replacement	\$135,000	\$ <b>0</b>	\$0	
subtotal for Sport Court Replacement/ Resurfacing :	\$1,517,000	\$1,468,188	\$830,745	\$271,3
12 - Sports Lighting Replacement				
ports Lighting Replacement Countywide FY17	\$4,200,000	\$4,200,000	\$4,200,000	\$4,200,0
ports Lighting Replacement Countywide FY18	\$1,200,000	\$393,298	\$393,298	\$393,2
ports Lighting Replacement Countywide FY19	\$200,000	\$21,034	\$21,034	\$21,0
ports Lighting Replacement Countywide FY20	\$1,300,000	\$927,000	\$854,847	\$827,6
ports Lighting Replacement Countywide FY21	\$4,050,000	\$3,749,000	\$2,847,365	\$2,845,8
ports Lighting Replacement Countywide FY22	\$900,000	\$240,881	\$240,881	\$240,8
ubtotal for Sports Lighting Replacement :	\$11,850,000	\$9,531,213	\$8,557,425	\$8,528,7
90 - Department Reserves				
arks Department Reserves	\$0	\$412,994	\$0	
Subtotal for Department Reserves :	\$0	\$412,994	\$0	
otal for Parks and Recreation:	\$117,559,050	\$231,483,370	\$120,345,851	\$47,335,3

### Palm Beach County Infrastructure Sales Tax Program



Appropriated - Detailed

Description	Original Budget	Amended Budget	Committed Costs	Expended Costs
	Program			
Z90 - Department Reserves				
Program Reserves	\$0	\$0	\$0	\$0
Subtotal for Department Reserves :	\$0	\$0	\$0	\$0
Total for Program:	\$0	\$0	\$0	\$0
Grand Totals:	\$658,881,374	\$873,585,685	\$424,769,859	\$322,437,664