PALM BEACH COUNTY INFRASTRUCTURE SURTAX REVENUES AS OF MARCH 03, 2025

	Interest	st Sales Tax TOTAL		BUDGET	Overage/(Shortfall)
FY 2017	\$ 185,642.45	\$ 57,708,049.23	\$ 57,893,691.68	\$ 50,398,384.00	\$ 7,495,307.68
FY 2018	1,217,519.52	84,421,931.28	85,639,450.80	\$ 68,804,213.00	\$ 16,835,237.80
FY 2019	3,628,305.84	87,677,818.33	91,306,124.17	\$ 86,664,185.00	\$ 4,641,939.17
FY 2020	3,220,997.68	83,744,649.26	86,965,646.94	\$ 83,528,323.00	\$ 3,437,323.94
FY 2021	2,434,920.37	99,043,370.81	101,478,291.18	\$ 73,290,340.00	\$ 28,187,951.18
FY 2022	3,120,092.89	119,111,347.47	122,231,440.36	\$ 93,257,321.00	\$ 28,974,119.36
FY 2023	17,145,246.40	124,422,463.94	141,567,710.34	\$ 110,923,179.00	\$ 30,644,531.34
FY 2024	23,865,310.17	127,868,736.51	151,734,046.68	\$ 117,420,000.00	\$ 34,314,046.68
FY 2025	9,317,387.17	33,939,906.06	43,257,293.23	\$ 120,447,643.00	\$ (77,190,349.77)
FY 2026			-		\$ -
FY 2027			-		\$ -
Cumulative	\$ 64,135,422.49	\$ 817,938,272.89	\$ 882,073,695.38	\$ 804,733,588.00	\$ 77,340,107.38

SURTAX - RVSC 3520

AS OF MARCH 03, 2025

FISCAL YEAR 2025							
3520							
REVENUE		BUDGETED	ACTUAL	SURPLUS /	% of		
MONTH				(SHORTFALL)	Budget		
OCT	1	7,928,385.54	8,458,775.69	530,390.15	7.0%		
NOV	2	8,466,991.14	9,456,429.38	989,438.24	7.9%		
DEC	3	9,735,080.30	10,510,171.15	775,090.85	8.7%		
JAN	4	8,474,582.97		-8,474,582.97	0.0%		
FEB	5	8,654,102.71		-8,654,102.71	0.0%		
MAR	6	9,582,774.13		-9,582,774.13	0.0%		
APR	7	8,411,044.67		-8,411,044.67	0.0%		
MAY	8	8,589,445.01		-8,589,445.01	0.0%		
JUN	36	7,725,738.37		-7,725,738.37	0.0%		
JUL	10	7,587,157.37		-7,587,157.37	0.0%		
AUG	11	7,515,852.10		-7,515,852.10	0.0%		
SEP	12	7,844,574.66		-7,844,574.66	0.0%		
Q1 Adj	13	4,745,182.37	5,514,529.84	769,347.47	4.6%		
Q2 Adj	14	5,380,125.38		-5,380,125.38	0.0%		
Q3 Adj	15	4,962,880.73		-4,962,880.73	0.0%		
Q4 Adj	16	4,843,725.53		-4,843,725.53	0.0%		
	_	120,447,643.00	33,939,906.06	-86,507,736.94			

VARIANCE
FROM PRIOR
YEAR
0.5%
5.2%
1.7%
-100.0%
-100.0%
-100.0%
-100.0%
-100.0%
-100.0%
-100.0%
-100.0%
-100.0%
9.5%
-100.0%
-100.0%
-100.0%
100.070

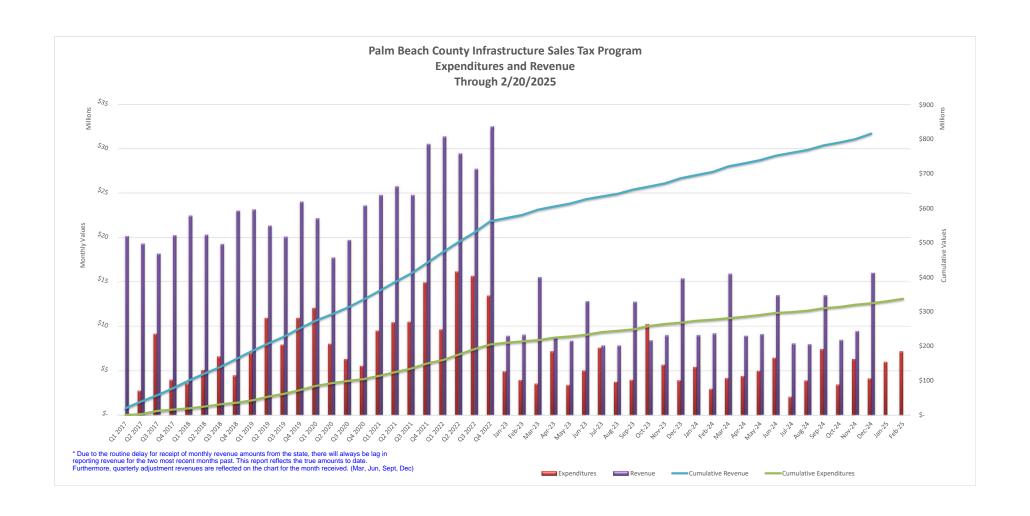
FISCAL YEAR 2024						
	BUDGETED	ACTUAL	SURPLUS / (SHORTFALL)	% of Actual		
OCT NOV	7,798,167.13 8,096,274.24	8,416,874.06 8,988,664.55	618,706.93 892,390.31	6.6% 7.0%		
DEC	10,214,531.28	10,334,883.99	120,352.71	8.1%		
JAN FEB	8,425,788.47 8,536,636.87	8,996,724.14 9,187,304.56	570,935.67 650,667.69	7.0% 7.2%		
MAR APR	9,636,932.55 8,276,852.57	10,173,193.84 8,929,271.08	536,261.29 652,418.51	8.0% 7.0%		
MAY	7,890,727.47	9,118,663.12	1,227,935.65	7.1%		
JUN JUL	7,652,413.79 7,411,830.41	8,201,741.27 8,054,621.93	549,327.48 642,791.52	6.4% 6.3%		
AUG SEP	7,405,127.62 7,816,762.15	7,978,923.36 8,327,899.37	573,795.74 511,137.22	6.2% 6.5%		
Q1 Adj	4,612,538.95	5,037,545.44	425,006.49	3.9%		
Q2 Adj Q3 Adj	4,999,302.61 4,434,222.26	5,711,608.94 5,268,656.76	712,306.33 834,434.50	4.5% 4.1%		
Q4 Adj	4,211,891.64	5,142,160.10 127,868,736.51	930,268.46	4.0%		
	117,420,000.00	127,000,730.31	10,440,730.31	100.0/6		

2025 Collected vs. Budgeted

28.2%

2024 Collected vs. Budgeted

108.9%





Program Summary
Data Date: 2/20/2025

Project #	Description	Original Budget	Amended Budget	Committed Costs	Expended Costs
		Engineering			
1	Belvedere Rd. Canal Piping	\$1,000,000	\$1,400,000	\$84,908	\$82,408
10	Bridge Modifications	\$12,200,000	\$27,552,484	\$3,415,453	\$1,645,349
17	Bridge Replacements	\$31,200,000	\$61,287,162	\$13,585,453	\$11,720,631
1	CR 880 Canal Bank Stabilization	\$5,000,000	\$5,000,000	\$2,619,917	\$2,394,188
4	Drainage (Pipe Replacements)	\$3,000,000	\$5,862,580	\$4,803,508	\$4,447,042
8	Drainage Improvements	\$25,000,000	\$26,100,000	\$5,674,204	\$2,563,615
8	Pathways	\$5,000,000	\$6,078,001	\$592,483	\$583,561
121	Resurfacing	\$77,600,000	\$90,078,456	\$62,565,366	\$60,303,888
29	Signals and Signal Systems	\$15,000,000	\$15,216,835	\$2,167,468	\$1,335,018
17	Street Lighting	\$12,000,000	\$12,300,000	\$3,558,836	\$2,460,773
27	Striping	\$9,000,000	\$8,778,078	\$2,866,840	\$2,628,409
1	Department Reserves	\$0	\$3,377,614		
tal for Engir	neering:	\$196,000,000	\$263,031,210	\$101,934,436	\$90,164,879
	Facilitie	s Development & Operation	s		
8	General Government Facilities	\$95,922,200	\$174,740,000	\$13,814,182	\$8,880,14
2	Housing	\$31,200,000	\$40,443,697	\$22,927,558	\$19,402,040
3	Judicial	\$74,026,527	\$80,636,643	\$16,033,354	\$14,846,292
4	Sheriff	\$42,188,397	\$42,188,341	\$38,043,225	\$38,043,225
9	Sheriff - FDO	\$144,702,000	\$178,785,016	\$114,153,504	\$111,481,210
1	Department Reserves	\$0	\$0		
otal for Facili	ities Development & Operations:	\$388,039,124	\$516,793,697	\$204,971,824	\$192,652,918
		Parks and Recreation			
7	Aquatic Facility Repair and Replacement	\$17,144,500	\$60,139,614	\$15,235,116	\$10,303,334
33	Asphalt Paving & Striping	\$990,550	\$1,119,505	\$1,059,446	\$1,014,108
7	Athletic Field Renovations	\$22,820,000	\$36,371,787	\$30,166,471	\$2,930,640
3	Bridge or Boardwalk Replacement	\$535,000	\$475,000	\$370,867	\$370,867
9	Existing Park Redevelopment or Expansion	\$13,400,000	\$29,054,007	\$11,349,948	\$2,365,977
1	Fencing Replacement	\$500,000	\$500,000	\$498,255	\$169,963
3	Fresh Water Boat Ramps	\$1,050,000	\$1,280,763	\$424,684	\$415,523
7	Group Pavilion Replacement	\$1,200,000	\$1,511,625	\$877,750	\$821,91
3	New Park Development	\$22,900,000	\$50,593,740	\$42,244,424	\$19,815,20
15	Parking Lot Lighting Replacement	\$3,202,000	\$4,244,402	\$1,046,133	\$575,000
9	Playground Replacement	\$2,260,000	\$4,205,657	\$2,314,106	\$2,314,10
23	Public Building Repair Replacement & Expansion	\$21,330,000	\$31,583,629	\$3,392,976	\$3,174,65
12	Restroom Replacement	\$3,690,000	\$4,525,995	\$96,647	\$96,64
13	Sanitary Sewer/Septic Systems	\$950,000	\$1,528,089	\$1,219,347	\$533,22
6	Sport Court Replacement/ Resurfacing	\$1,517,000	\$1,468,188	\$830,745	\$618,02
6	Sports Lighting Replacement	\$11,850,000	\$8,528,731	\$8,528,731	\$8,528,73
_		\$0	\$1,421,238		
1	Department Reserves	***			

Project #	Description	Original Budget	Amended Budget	Committed Costs	Expended Costs
		Program			
1	Department Reserves	\$0	\$0		
Total for Progr	ram:	\$0	\$0		
Grand Totals:		\$709,378,174	\$1,018,376,877	\$426,575,073	\$336,865,714



Appropriated - Summary

Data Date: 2/20/2025

IST FUNDING THROUGH CURRENT FISCAL YEAR ONLY

Project #	Description	Original Budget	Amended Budget	Committed Costs	Expended Costs
		Engineering			
1	Belvedere Rd. Canal Piping	\$1,000,000	\$1,400,000	\$84,908	\$82,408
10	Bridge Modifications	\$11,100,000	\$19,600,484	\$3,415,453	\$1,645,349
16	Bridge Replacements	\$22,500,000	\$37,757,162	\$13,585,453	\$11,720,631
1	CR 880 Canal Bank Stabilization	\$5,000,000	\$5,000,000	\$2,619,917	\$2,394,188
4	Drainage (Pipe Replacements)	\$3,000,000	\$5,862,580	\$4,803,508	\$4,447,042
8	Drainage Improvements	\$25,000,000	\$26,100,000	\$5,674,204	\$2,563,615
5	Pathways	\$3,900,000	\$4,978,001	\$592,483	\$583,561
117	Resurfacing	\$76,200,000	\$88,578,456	\$62,565,366	\$60,303,885
23	Signals and Signal Systems	\$10,800,000	\$11,516,835	\$2,167,468	\$1,335,018
16	Street Lighting	\$11,049,000	\$11,349,000	\$3,558,836	\$2,460,773
27	Striping	\$7,300,000	\$7,078,078	\$2,866,840	\$2,628,409
1	Department Reserves	\$0	\$3,377,614		
otal for Engir	neering:	\$176,849,000	\$222,598,210	\$101,934,436	\$90,164,879
	Facilit	ies Development & Operation	s		
8	General Government Facilities	\$91,906,400	\$124,100,408	\$13,814,182	\$8,880,145
2	Housing	\$28,650,000	\$37,893,697	\$22,927,558	\$19,402,046
3	Judicial	\$74,026,527	\$80,636,643	\$16,033,354	\$14,846,292
4	Sheriff	\$42,188,397	\$42,188,341	\$38,043,225	\$38,043,225
9	Sheriff - FDO	\$127,702,000	\$134,685,016	\$114,153,504	\$111,481,210
1	Department Reserves	\$0	\$0		
otal for Facili	ities Development & Operations:	\$364,473,324	\$419,504,105	\$204,971,824	\$192,652,918
		Parks and Recreation			
7	Aquatic Facility Repair and Replacement	\$17,144,500	\$60,139,614	\$15,235,116	\$10,303,334
33	Asphalt Paving & Striping	\$990,550	\$1,119,505	\$1,059,446	\$1,014,108
7	Athletic Field Renovations	\$22,820,000	\$36,371,787	\$30,166,471	\$2,930,640
3	Bridge or Boardwalk Replacement	\$535,000	\$475,000	\$370,867	\$370,867
8	Existing Park Redevelopment or Expansion	\$13,400,000	\$21,985,407	\$11,349,948	\$2,365,977
1	Fencing Replacement	\$500,000	\$500,000	\$498,255	\$169,963
3	Fresh Water Boat Ramps	\$1,050,000	\$1,280,763	\$424,684	\$415,523
7	Group Pavilion Replacement	\$1,200,000	\$1,511,625	\$877,750	\$821,915
2	New Park Development	\$17,900,000	\$50,593,740	\$42,244,424	\$19,815,20 ²
15	Parking Lot Lighting Replacement	\$3,202,000	\$4,244,402	\$1,046,133	\$575,000
9	Playground Replacement	\$2,260,000	\$4,205,657	\$2,314,106	\$2,314,106
23	Public Building Repair Replacement & Expansion	\$18,550,000	\$31,583,629	\$3,392,976	\$3,174,658



Appropriated - Summary

Project #	Description	Original Budget	Amended Budget	Committed Costs	Expended Costs
		Parks and Recreation			
12	Restroom Replacement	\$3,690,000	\$4,525,995	\$96,647	\$96,647
13	Sanitary Sewer/Septic Systems	\$950,000	\$1,528,089	\$1,219,347	\$533,224
6	Sport Court Replacement/ Resurfacing	\$1,517,000	\$1,468,188	\$830,745	\$618,025
6	Sports Lighting Replacement	\$11,850,000	\$8,528,731	\$8,528,731	\$8,528,731
1	Department Reserves	\$0	\$1,421,238		
Total for Parks	and Recreation:	\$117,559,050	\$231,483,370	\$119,655,648	\$54,047,917
		Program			
1	Department Reserves	\$0	\$0		
Total for Progr	ram:	\$0	\$0		
Grand Totals:		\$658,881,374	\$873,585,685	\$426,575,073	\$336,865,714



Appropriated - Detailed

Data Date: 2/20/2025

IST FUNDING THROUGH CURRENT FISCAL YEAR ONLY

Description	Original Budget	Amended Budget	Committed Costs	Expended Costs
	Engineering			
302 - Belvedere Rd. Canal Piping				
Belvedere Rd. Canal Piping	\$1,000,000	\$1,400,000	\$84,908	\$82,408
Subtotal for Belvedere Rd. Canal Piping :	\$1,000,000	\$1,400,000	\$84,908	\$82,408
304 - Bridge Modifications				
Smith Sundy Rd. over LWDD Lat. 33 Canal (PB934411)	\$600,000	\$1,750,000	\$468,236	\$395,787
Palm Beach Lakes Blvd over FEC R/R (937709)	\$6,000,000	\$14,300,000	\$1,684,654	\$650,688
ake Osborne Dr. over Lake Bass Canal (PB934354)	\$600,000	\$1,500,000	\$387,761	\$300,424
Oonald Ross Rd. over Cypress Creek (N Br) (934128)	\$900,000	\$242	\$242	\$24
Oonald Ross Rd. over Cypress Creek (S Br) (934129)	\$900,000	\$242	\$242	\$24
Barwick Rd. over LWDD Lat. 30 Canal (934455)	\$600,000	\$600,000	\$305,633	\$61,262
Clint Moore Rd. over LWDD E-4 Canal (PB934426)	\$600,000	\$0	\$0	\$6
East Ocean Ave. (C-812) over Hypoluxo Island Lagoon (934347)	\$600,000	\$800,000	\$478,933	\$180,48
CR-700 over SFWMD L-13 Canal (930085)	\$200,000	\$150,000	\$59,659	\$35,942
CR-880 over SFWMD L-14 Canal @ 6 Mile Bend (930038)	\$100,000	\$500,000	\$30,092	\$20,27
Subtotal for Bridge Modifications :	\$11,100,000	\$19,600,484	\$3,415,453	\$1,645,34
808 - Bridge Replacements				
th Ave. So. over Lake Osborne (LWDD E-4 Canal)(S Br/ East bound) (934307	\$6,000,000	\$6,000,000	\$5,917,379	\$5,771,69
lorida Mango Rd. over LWDD Lat. 8 Canal (PB934338	\$700,000	\$700,000	\$697,423	\$697,16
CR 880 (Old SR 80) Over C-51 Canal (930940	\$2,700,000	\$2,700,000	\$13,710	\$13,71
Prairie Rd. over LWDD Lat. 8 Canal (PB934334)	\$600,000	\$1,008,692	\$1,008,692	\$1,008,69
Kudza Rd. over LWDD Lat. 8 Canal (934312)	\$700,000	\$835,003	\$835,003	\$835,00
Prosperity Farms Rd. over SFWMD C-17 Canal (934116)	\$2,000,000	\$8,000,000	\$515,498	\$441,59
Belvedere Rd over E-3 canal (934205 & 934206)	\$1,800,000	\$2,100,000	\$615,113	\$288,31
Nabasso Dr. over LWDD Lat. 2 Canal (934237)	\$700,000	\$609,467	\$609,467	\$609,46
Congress Ave. over PBC Lat. 2 Canal (934251)	\$800,000	\$1,200,000	\$189,077	\$133,03
Sam Senter Rd. over Ocean Canal (SFWMD Lat. 13 Canal) (934513)	\$600,000	\$600,000	\$74,870	\$74,87
Congress Ave. over LWDD Lat. 24 Canal (PB934479)	\$600,000	\$1,100,000	\$1,086,714	\$1,019,01
Florida Mango Rd. over LWDD Lat. 9 Canal (PB934337)	\$700,000	\$700,000	\$4,606	\$4,600
Corkscrew Blvd. over SFWMD Miami Canal (934502)	\$900,000	\$5,375,000	\$388,232	\$6,71
upiter Beach Rd. over Branch of ICWW (934125)	\$700,000	\$3,029,000	\$311,576	\$130,51
Summit Blvd. over C-51 Canal (934201)	\$2,000,000	\$3,000,000	\$831,817	\$620,13
Ouda Rd. over SFWMD Lat. 14 Canal (Hillsboro Canal) (934519)	\$1,000,000	\$800,000	\$486,278	\$66,11
Subtotal for Bridge Replacements :	\$22,500,000	\$37,757,162	\$13,585,453	\$11,720,63
02 - CR 880 Canal Bank Stabilization				
CR 880 Canal Bank Stabilization	\$5,000,000	\$5,000,000	\$2,619,917	\$2,394,18
Subtotal for CR 880 Canal Bank Stabilization :	\$5,000,000	\$5,000,000	\$2,619,917	\$2,394,18
Subtotal for CR 000 Callal Balik Stabilization .				
002 - Drainage (Pipe Replacements)				



escription	Original Budget	Amended Budget	Committed Costs	Expended Costs
	Engineering			
02 - Drainage (Pipe Replacements)				
arious other locations Countywide	\$1,700,000	\$4,700,000	\$4,139,908	\$3,783,4
ections of Randolph Siding Rd.	\$600,000	\$600,000	\$101,020	\$101,0
ections of Indiantown Road Pipe	\$200,000	\$149,566	\$149,566	\$149,5
ubtotal for Drainage (Pipe Replacements) :	\$3,000,000	\$5,862,580	\$4,803,508	\$4,447,0
04 - Drainage Improvements				
1A from US1 to Donald Ross	\$500,000	\$1,000,000	\$125,794	\$120,5
ongress Ave. north of Linton Blvd.	\$500,000	\$500,000	\$80,516	\$80,5
ustralian Ave. from Banyan St. to 45th St.	\$17,800,000	\$17,800,000	\$4,759,513	\$1,863,0
ongress Ave. @ Palm Beach Lakes	\$500,000	\$500,000	\$0	
averhill Rd from Lake Worth Road to 10th Ave.	\$500,000	\$500,000	\$116,653	\$111,9
eminole Colony east (Okeechobee/Military)	\$1,200,000	\$1,500,000	\$309,572	\$253,0
eminole Colony west (Okeechobee/Military)	\$1,000,000	\$1,300,000	\$155,978	\$126,2
range Blvd. from Seminole Pratt Whitney to Royal Palm Beach Blvd.	\$3,000,000	\$3,000,000	\$126,178	\$8,2
ubtotal for Drainage Improvements :	\$25,000,000	\$26,100,000	\$5,674,204	\$2,563,6
04 - Pathways				
ood Road from Briarlake Dr. to W. of Turnpike	\$200,000	\$477,261	\$477,261	\$477,2
elvedere Road canal piping and sidewalk addition (62nd Dr. N. to Haverhill park)	\$2,400,000	\$3,600,000	\$112,805	\$103,8
enter St. from Old Dixie Highway to Alt. A1A	\$400,000	\$740	\$740	\$
andolph Siding Rd. from 110th Ave. N. to Jupiter Farms Rd.	\$400,000	\$400,000	\$1,358	\$1,3
eminole Dr. from Lantana Rd. to Tallulah Rd.	\$500,000	\$500,000	\$319	\$:
ubtotal for Pathways :	\$3,900,000	\$4,978,001	\$592,483	\$583,
04 - Resurfacing				
oolbright Road from Military Trail to Lawrence Road	\$1,000,000	\$792,152	\$792,152	\$792,
lilitary Trail from PGA Blvd. to Donald Ross Rd.	\$1,800,000	\$1,576,226	\$1,576,226	\$1,576,
un Club Rd. from Jog Rd. to Congress Ave.	\$1,400,000	\$841,011	\$841,011	\$841,
averhill Rd.from Okeechobee Blvd. to Roebuck Rd.	\$1,200,000	\$707,123	\$707,123	\$707,
antana Rd. from west of SR7 to Turnpike	\$900,000	\$850,873	\$850,873	\$850,
R A1A from Donald Ross Rd. to Marcinski	\$300,000	\$237,996	\$237,996	\$237,
R 880	\$2,700,000	\$2,950,000	\$2,332,156	\$2,332,
rown's Farms Road	\$1,800,000	\$2,050,000	\$1,821,575	\$1,821,
lilitary Tr. from Hypoluxo Rd. to Lake Worth Rd.	\$2,200,000	\$1,782,687	\$1,782,687	\$1,782,
awerence Rd. from Boynton Beach Blvd. to Lantana Rd.	\$1,600,000	\$1,691,783	\$1,691,783	\$1,691,
orthlake Blvd. from Military Trail to Beeline Hwy.	\$1,500,000	\$1,296,344	\$1,296,344	\$1,296,
keechobee Blvd. from Sem. Pratt Whitney Rd to Royal Palm Beach Blvd.	\$1,500,000	\$1,174,063	\$1,174,063	\$1,174,
lilitary Trail from County Line to Palmetto Park Rd	\$900,000	\$572,987	\$572,987	\$572,
ummit Blvd from Military Tr to Congress Ave.	\$700,000	\$574,408	\$574,408	\$574,
ongress Ave. from Miner Rd. to south of Hypoluxo Rd.	\$600,000	\$455,403	\$455,403	\$455,
olf Road from Military Trail to Congress Ave.	\$600,000	\$688,717	\$688,717	\$688,
ongress Ave. from Lake Ida Rd. to Summit Dr.	\$500,000	\$498,454	\$498,454	\$498,4
annon Gate (residential roads)	\$400,000	\$238,477	\$238,477	\$238,4
uda Extension from C.R. 880 to Gator Blvd.	\$300,000	\$212,005	\$212,005	\$212,0
am Center Rd. from C.R. 880 to Gator Blvd.	\$200,000	\$181,890	\$181,890	\$181,8
ommunity Dr. from Haverhill Rd. to Military Trail	\$200,000	\$187,044	\$187,044	\$187,0
ratt Whitney Rd. from Indiantown Rd. to north County line	\$200,000	\$133,066	\$133,066	\$133,



Description	Original Budget	Amended Budget	Committed Costs	Expended Costs
	Engineering			
R04 - Resurfacing				
Randolph Siding Rd. from 110th to Jupiter Farms Rd.	\$200,000	\$143,770	\$143,770	\$143,7
log Road from Lake Ida Rd to Boynton Beach Blvd	\$1,800,000	\$2,191,121	\$2,191,121	\$2,191,1
SW 18th St. from SR7 to Boca Rio Rd.	\$900,000	\$822,297	\$822,297	\$822,2
antana Rd from I-95 to US-1	\$500,000	\$600,000	\$2,920	\$2,9
Pinehurst Dr. from Lake Worth Rd. to Forest Hill Blvd.	\$500,000	\$536,328	\$536,328	\$536,3
log Rd. from Summit Blvd to Gun Club Rd.	\$400,000	\$415,825	\$415,825	\$415,8
rederick Small Rd from Central Blvd. to Military Trail	\$300,000	\$287,784	\$287,784	\$287,7
Voolbright Rd. from Lawrence Rd to Congress Ave.	\$200,000	\$199,335	\$199,335	\$199,3
rederick Small Rd. from Military Trail to Palmwood Rd.	\$200,000	\$270,040	\$270,040	\$270,0
lorthtree (residential roads)	\$200,000	\$195,062	\$195,062	\$195,0
yons Rd from Hillsboro Canal to Boca Lago Blvd.	\$1,000,000	\$724,668	\$724,668	\$724,6
ake Ida Rd from Congress Ave to Swinton Ave.	\$700,000	\$718,003	\$718,003	\$718,0
Okeechobee Blvd from Royal Palm Beach Blvd. to Wildcat Way	\$700,000	\$629,632	\$629,632	\$629,6
ligh Ridge Road from Hypoluxo Rd to Lake Osbourne Dr	\$400,000	\$378,459	\$378,459	\$378,4
Central Blvd. from Indian Creek Parkway to Indiantown Rd.	\$300,000	\$299,984	\$299,984	\$299,9
Roca Rio Rd. from S.W. 18th St. to Glades Rd.	\$300,000	\$300,000	\$235,485	\$4
Prosperity Farms Rd. from Northlake Blvd. to Alamanda Dr.	\$200,000	\$199,084	\$199,084	\$199,0
Seacrest Blvd from Gulfstream Blvd. to Hypoluxo Rd.	\$2,400,000	\$2,108,325	\$2,108,325	\$2,108,3
lypoluxo Rd. from Military Trail to U.S. 1	\$1,400,000	\$1,568,623	\$1,568,623	\$1,568,6
Congress Ave. from Palm Beach Lakes to 45th St.	\$1,000,000	\$1,250,000	\$887,662	\$887,6
Belvedere Rd. from Benoist Farms to Jog Rd.	\$900,000	\$916,387	\$916,387	\$916,3
El Clair Ranch Rd from Lake Ida Rd. to Woolbright Rd.	\$800,000	\$642,625	\$642,625	\$642,0
Crestwood Blvd. from Folsom Rd. to Okeechobee Blvd.	\$700,000	\$649,276	\$649,276	\$649,2
Voolbright Rd. from Congress Ave to Federal Hwy.	\$600,000	\$928,671	\$928,671	\$928,0
Folsom Rd from Crestwood Blvd. to Okeechobee Blvd.	\$300,000	\$298,537	\$298,537	\$298,5
latton Hwy. from Gator Blvd. to State Rd 80	\$300,000	\$229,379	\$229,379	\$229,3
antana Rd. from Fla. Turnpike to Hagen Ranch Rd	\$300,000	\$335,440	\$335,440	\$335,4
Garden Rd. from Bee Line Hwy. to Investment Ln.	\$300,000	\$1,000,000	\$708,608	\$697,5
Curlee Rd. from State Rd 80 to West Sugar House Rd.	\$200,000	\$128,137	\$128,137	\$128,1
Davis Road from Melaleuca Ln. to Lake Worth Rd.	\$200,000	\$242	\$242	\$2
Palmetto Park Rd. from Glades Rd. to Crawford Blvd.	\$3,700,000	\$4,800,000	\$4,785,712	\$4,139,2
log Rd. from Linton Blvd to Lake Ida Rd	\$800,000	\$1,397,687	\$1,397,687	\$1,397,0
0Th Ave N. from Pinehurst Dr. to Haverhill Rd.	\$700,000	\$989,415	\$989,415	\$989,4
log Rd. from Glades Rd. to Yamato Rd.	\$700,000	\$435,970	\$435,970	\$435,9
Palm Beach Lakes Blvd. from I-95 to U.S. 1	\$700,000	\$1,059,899	\$1,059,899	\$1,059,8
Belvedere Rd. from Jog Rd. to Haverhill Rd.	\$600,000	\$717,209	\$717,209	\$717,2
Vestgate Ave. from Military Trail to Congress Ave.	\$500,000	\$750,000	\$278,144	\$278,1
Palm Beach Lakes Blvd. from Okeechobee Blvd. to I-95	\$400,000	\$658,831	\$658,831	\$658,8
S.W. 8th St. from S.W. 65th Ave. to Boca Rio Rd.	\$400,000	\$405,196	\$405,196	\$405,1
Sandy Run Rd. from 120th Place N. to Jupiter Farms Rd.	\$300,000	\$312,365	\$312,365	\$312,3
Prosperity Farms Rd. from Hood Rd. to Donald Ross Rd.	\$300,000	\$262,941	\$262,941	\$262,9
ripers Glen Blvd. from Jog Rd. to Military Trail	\$200,000	\$420,229	\$420,229	\$420,2
la Mango Rd. from Belvedere Rd. to N. of Old Okeechobee Rd.	\$200,000	\$171,186	\$171,186	\$171,1
antana Rd. from Hagen Ranch Rd. to I-95	\$2,000,000	\$3,280,000	\$6,070	\$6,0
Rodgers Rd. from County line to Miami Canal Rd.	\$500,000	\$507,867	\$507,867	\$507,8
Orange Blvd. from Seminole Pratt Whitney Rd. to Coconut Rd.	\$500,000	\$840,000	\$1,908	\$1,9
Did Boynton Rd. from Military Trail to Knuth Rd.	\$500,000	\$632,598	\$632,598	\$632,
laverhill Rd. from Roebuck Rd. to 45th St.	\$500,000 \$500,000	\$720,000	\$ 716,230	\$ 71 6,2



Description	Original Budget	Amended Budget	Committed Costs	Expended Costs
	Engineering			
R04 - Resurfacing				
Boca Del Mar (Powerline to Palmetto)	\$400,000	\$424,338	\$424,338	\$424,338
10Th Ave N. from Congress Ave. to I-95	\$400,000	\$640,000	\$607,594	\$607,594
Kirk Rd. from Meleleuca Ln. to Purdy Ln.	\$400,000	\$600,000	\$1,363	\$1,363
Congress Ave. from Okeechobee Blvd. to Palm Beach Lakes Blvd.	\$400,000	\$579,964	\$579,964	\$579,964
Center St. from Indiantown Rd. to Alt A-1-A	\$300,000	\$0	\$0	\$0
Alexander Run from Randolph Siding Rd. to Indiantown Rd.	\$300,000	\$300,000	\$300,000	\$300,000
Old Dixie Hwy. from Alt A-1-A to County Line Rd.	\$300,000	\$500,000	\$1,136	\$1,136
Tabit Rd. from Dead End to N.W. Ave G	\$200,000	\$340,000	\$772	\$772
Eldorado Dr. from Pee Hokey Dr. to Muck City Rd.	\$200,000	\$41,770	\$41,770	\$41,770
Seville St. from Pee Hokey Dr. to Muck City Rd.	\$200,000	\$50,186	\$50,186	\$50,186
Joe Louis Blvd. from Dead End to Muck City Rd.	\$200,000	\$48,191	\$48,191	\$48,191
Rodgers Rd. from County line to E. 1.5 miles	\$200,000	\$0	\$0	\$6
Australian Ave. from 45th St. to Blue Heron Blvd.	\$200,000	\$800,000	\$791,446	\$117,446
ndian / Scott / Spafford from Okeechobee Blvd. to Gardinia Ave.	\$200,000	\$240,000	\$545	\$545
Lake Ridge Blvd. from State Rd. 7 to Yamato Rd.	\$200,000	\$259,531	\$259,531	\$259,53
Boca Chase Dr. from Waterberry Dr. to State Rd. 7	\$200,000	\$405,741	\$405,741	\$405,74
Flavor Pict Rd. from Jog Rd. to Military Trail	\$200,000	\$434,980	\$434,980	\$434,98
Congress Ave. from Clint Moore Rd. to Lake Ida Rd.	\$2,400,000	\$3,300,000	\$11,200	\$11,200
Military Trail from Palmetto Park Rd to Clint Moore Rd.	\$2,300,000	\$3,010,398	\$3,010,398	\$3,010,39
Muck City Rd. from S.R. 700 to State Market Rd.	\$800,000	\$950,000	\$948,224	\$913,224
S.W. 18th St. from Boca Rio Rd. to Military Trail	\$700,000	\$1,300,000	\$156,167	\$53,16
Seminole Manor (residential roads)	\$500,000	\$700,000	\$2,376	\$2,376
Cam Estates (residential roads)	\$500,000	\$650,000	\$2,206	\$2,206
Royal Palm Beach Blvd. from 40th St. to Persimmon Blvd.	\$400,000	\$500,000	\$497,958	\$497,957
log Rd. from Forest Hill Blvd. to Summit Blvd.	\$400,000	\$700,000	\$655,772	\$572,790
Lakes of Boca Raton (residential roads)	\$200,000	\$740,208	\$740,208	\$740,20
Ritta Rd. from Dead End to Corkscrew Blvd.	\$200,000	\$200,000	\$197,852	\$197,852
Purdy Ln. from E-3 Canal to Kirk Rd.	\$200,000	\$400,000	\$375,005	\$375,008
Blanchette Trail from Lake Worth Rd. to Arrowhead Dr.	\$200,000	\$200,000	\$198,189	\$679
Pioneer Rd. from Dead End to Jog Rd.	\$200,000	\$250,000	\$238,673	\$238,673
Lake Ida Rd. from Hagen Ranch Rd. to Congress Ave.	\$1,200,000	\$1,850,000	\$251,840	\$123,940
Old Dixie Hwy. from South County Line to Spanish River Blvd.	\$1,200,000	\$2,170,000	\$48,986	\$1,386
Corkscrew Blvd. from County line to U.S. 27	\$900,000	\$1,400,000	\$894	\$89
El Clair Ranch Rd. from Atlantic Ave. to Boynton Beach Blvd.	\$700,000	\$1,360,000	\$100,569	\$86
Bolles Canal from U.S. 27 to West 5 Miles	\$600,000	\$800,000	\$44,919	\$44,91
Belvedere Rd. from Australian Ave. to U.S. 1	\$600,000	\$900,000	\$575	\$57
Hooker Hwy. from Harris Rd. to S.R. 715	\$600,000	\$150,000	\$96	\$9
ludge Winnikoff Rd. from State Rd. 7 to Glades Rd.	\$500,000	\$1,030,000	\$60,169	\$60,16
Meleleuca Ln. from Military Trail to Davis Rd.	\$300,000	\$560,000	\$358	\$35
Coconut Blvd. from Orange Blvd to Northlake Blvd	\$300,000	\$0	\$0	\$
Ponderosa Dr. from Judge Winnikoff Rd. to Glades Rd.	\$300,000	\$490,000	\$48,174	\$48,174
akeside Green/Willow Pond Rd. (residential roads)	\$200,000	\$720,000	\$4,393	\$4,393
Boat Ramp Rd. from C.R. 880 to East 1 mile	\$200,000	\$200,000	\$128	\$12
Forest Hill Park, Forest Manor, Nazarene Park(residential roads)	\$200,000	\$370,000	\$236	\$23
Harris Rd. from Hooker Hwy. to Teddar Rd.	\$200,000	\$200,000	\$128	\$128
Cresthaven Blvd. from Jog Rd. to Military Trail	\$300,000	\$600,000	\$572,502	\$571,262
Subtotal for Resurfacing :	\$76,200,000	\$88,578,456	\$62,565,366	\$60,303,885



Engineerin: S08 - Signals and Signal Systems Boynton Beach Blvd. & Seacrest Blvd. Blue Heron Blvd. & Rivlera FS # 2 Video Detection (80 +/- intersection) Le Chalet Blvd. & Military Trail Atlantic Avenue & Hamilet Drive 45th Street (Military Tr. to Broadway) Hypoptuxo Road & Military Trail Old Boynton & Military Trail Summit Blvd. & Haverhill Road Lantana Road & Congress Avenue Boynton Beach Blvd. & Military Trail System of System Blvd. & Haverhill Road Lantana Road & Congress Avenue Boynton Beach Blvd. & Military Trail Stry (Glades to SW 18th Avenue) Boynton Beach Blvd. & System (System System) Boynton Beach Blvd. & Jog Road Donald Ross Road & Military Trail Okeechobee Blvd. & Jog Road Donald Ross Road & Military Trail Okeechobee Blvd. & Haverhill Road Forest Hill Blvd. (South Shorle Blvd. to 1-95) Mostly along US-1/Dixle Highway School Zone System Upgrade Atlantic Avenue & Military Trail W. Atlantic Avenue & Military Trail W. Atlantic Avenue (Lyons Rd. to Congress Ave) Subtotal for Signals and Signal Systems: S14 - Street Lighting Street Lighting LED Replacements Countywide FY18 Street Lighting LED Replacements Countywide FY20 Street Lighting LED Replacements Countywide FY20 Street Lighting LED Replacements Countywide FY21 Street Lighting LED Replacements Countywide FY21 Street Lighting LED Replacements Countywide FY22 Street Lighting LED Replacements Countywide FY23	\$400,000 \$400,000 \$1,300,000 \$400,000 \$400,000 \$400,000 \$400,000 \$400,000 \$400,000 \$400,000 \$400,000 \$500,000 \$500,000 \$500,000 \$500,000 \$500,000 \$500,000 \$500,000 \$500,000	\$650,000 \$18,572 \$1,300,000 \$550,000 \$400,000 \$4400,000 \$650,000 \$484 \$700,000 \$650,000 \$400,000 \$500,000 \$500,000 \$650,000 \$650,000 \$500,000 \$650,000 \$650,000 \$650,000 \$500,000 \$500,000 \$500,000	\$72,176 \$18,572 \$202,397 \$111,772 \$670 \$6670 \$311,984 \$484 \$593,040 \$151,775 \$794 \$5555 \$0 \$2,960 \$191,997 \$0 \$2,036 \$1,697 \$1,697	\$14,9 \$18,5 \$202,3 \$81,9 \$6 \$6 \$258,6 \$4 \$69,8 \$102,0 \$7 \$5 \$2,9 \$72,8 \$2,0 \$1,6 \$1,6 \$1,6
Boynton Beach Blvd. & Seacrest Blvd. Blue Heron Blvd. & Riviera FS # 2 Video Detection (80 +/- intersection) Le Chalet Blvd. & Military Trail Atlantic Avenue & Hamilet Drive 45th Street (Military Trail Old Boynton & Military Trail Summit Blvd. & Haverhill Road Lantana Road & Congress Avenue Boynton Beach Blvd. & Military Trail SR7 (Glades to SW 18th Avenue) Boynton Beach Blvd. & Military Trail Street & Tamarind Avenue Cascades Isle Blvd. & Jog Road Donald Ross Road & Military Trail Okeechobee Blvd. & Mavenill Road Donald Ross Road & Military Trail Okeechobee Blvd. & Mavenill Road Forest Hill Blvd. (South Shore Blvd. to I-95) Mostly along US-1/Dixie Highway School Zone System Upgrade Atlantic Avenue & Military Trail W. Atlantic Avenue & Military Trail W. Atlantic Avenue Williary Trail W. Atlantic Avenue Kullitary Trail W. Atlantic Avenue Signals and Signal Systems: State Lighting LED Replacements Countywide FY18 Street Lighting LED Replacements Countywide FY20 Street Lighting LED Replacements Countywide FY21 Street Lighting LED Replacements Countywide FY21 Street Lighting LED Replacements Countywide FY21 Street Lighting LED Replacements Countywide FY22 Street Lighting LED Replacements Countywide FY23	\$400,000 \$1,300,000 \$400,000 \$400,000 \$400,000 \$400,000 \$400,000 \$400,000 \$500,000 \$500,000 \$500,000 \$500,000 \$500,000 \$500,000 \$500,000 \$500,000	\$18,572 \$1,300,000 \$550,000 \$400,000 \$400,000 \$484 \$700,000 \$650,000 \$400,000 \$500,000 \$500,000 \$650,000 \$500,000 \$500,000 \$500,000 \$500,000 \$500,000 \$500,000	\$18,572 \$202,397 \$111,772 \$670 \$670 \$311,984 \$484 \$593,040 \$151,775 \$794 \$555 \$0 \$2,960 \$191,997 \$0 \$2,036 \$1,697 \$1,697	\$18,5 \$202,3 \$81,9 \$6 \$6 \$6 \$258,6 \$4 \$69,8 \$102,0 \$7 \$5 \$2,9 \$72,8 \$2,0 \$1,6 \$1,6
Blue Heron Blvd. & Riviera FS # 2 Video Detection (80 +/- intersection) Le Chalet Blvd. & Military Trail Atlantic Avenue & Hamilet Drive 45th Street (Military Tr. to Broadway) Hypoluxo Road & Military Trail Old Boynton & Military Trail Summit Blvd. & Haverhill Road Lantana Road & Congress Avenue Boynton Beach Blvd. & Military Trail SRT (Glades to SW 18th Avenue) Boynton Beach Blvd. & Military Trail SRT (Glades to SW 18th Avenue) Boynton Beach Blvd. & Military Trail SRT (Glades to SW 18th Avenue) Boynton Beach Blvd. & Jog Road Donald Ross Road & Military Trail Okeechobee Blvd. & Haverhill Road Donald Ross Road & Military Trail Okeechobee Blvd. & Maverhill Road Forest Hill Blvd. (South Shore Blvd. to I-95) Mostly along US-1/Dixie Highway School Zone System Upgrade Atlantic Avenue (Lyons Rd. to Congress Ave) Subtotal for Signals and Signal Systems: S14 - Street Lighting Street Lighting LED Replacements Countywide FY18 Street Lighting LED Replacements Countywide FY20 Street Lighting LED Replacements Countywide FY21 Street Lighting LED Replacements Countywide FY20 Street Lighting LED Replacements Countywide FY21 SR-7 High Mast Towers Rehab (Hypoluxo to N. of Lake Worth Rd.) Southern Bivd. Pines / Wallis Rd. west Limestone Creek Street Lighting LED Replacements Countywide FY22 Street Lighting LED Replacements Countywide FY23 Street Lighting LED Replacements Countywide FY22 Street Lighting LED Replacements Countywide FY22 Street Lighting LED Replacements Countywide FY22 Street Lighting LED Replacements Countywide FY23	\$400,000 \$1,300,000 \$400,000 \$400,000 \$400,000 \$400,000 \$400,000 \$400,000 \$500,000 \$500,000 \$500,000 \$500,000 \$500,000 \$500,000 \$500,000 \$500,000	\$18,572 \$1,300,000 \$550,000 \$400,000 \$400,000 \$484 \$700,000 \$650,000 \$400,000 \$500,000 \$500,000 \$650,000 \$500,000 \$500,000 \$500,000 \$500,000 \$500,000 \$500,000	\$18,572 \$202,397 \$111,772 \$670 \$670 \$311,984 \$484 \$593,040 \$151,775 \$794 \$555 \$0 \$2,960 \$191,997 \$0 \$2,036 \$1,697 \$1,697	\$18,5 \$202,3 \$81,9 \$6 \$6 \$6 \$258,6 \$4 \$69,8 \$102,0 \$7 \$5 \$2,9 \$72,8 \$2,0 \$1,6 \$1,6
Video Detection (80 +/- intersection) Le Chalet Blvd. & Military Trail Atlantic Avenue & Hamlet Drive 45th Street (Military Tr. to Broadway) Hypoluxo Road & Military Trail Old Boynton & Military Trail Summit Blvd. & Haverhill Road Lantana Road & Congress Avenue Boynton Beach Blvd. & Military Trail SR 7 (Glades to SW 18th Avenue) Boynton Beach Blvd. & Military Trail SR 7 (Glades to SW 18th Avenue) Boynton Beach Blvd. & Syonad Donald Ross Road & Military Trail Okeechobee Blvd. & Jog Road Donald Ross Road & Military Trail Okeechobee Blvd. & Military Trail Okeechobee Blvd. & Haverhill Road Forest Hill Blvd. (South Shore Blvd. to I-95) Mostly along US-1/Dixie Highway School Zone System Upgrade Atlantic Avenue & Military Trail W. Atlantic Avenue & Military Trail W. Atlantic Avenue (Lyons Rd. to Congress Ave) Subtotal for Signals and Signal Systems: S14 - Street Lighting Street Lighting LED Replacements Countywide FY18 Street Lighting LED Replacements Countywide FY20 Street Lighting LED Replacements Countywide FY22 Street Lighting LED Replacements Countywide FY23	\$1,300,000 \$400,000 \$400,000 \$400,000 \$400,000 \$400,000 \$400,000 \$500,000 \$500,000 \$500,000 \$500,000 \$500,000 \$500,000 \$500,000 \$500,000	\$1,300,000 \$550,000 \$400,000 \$400,000 \$650,000 \$484 \$700,000 \$650,000 \$400,000 \$500,000 \$500,000 \$650,000 \$650,000 \$500,000 \$500,000 \$500,000 \$500,000	\$202,397 \$111,772 \$670 \$670 \$311,984 \$484 \$593,040 \$151,775 \$794 \$555 \$0 \$2,960 \$191,997 \$0 \$2,036 \$1,697 \$1,697	\$202,3 \$81,9 \$6 \$6 \$258,6 \$4 \$69,8 \$102,0 \$7 \$5 \$2,9 \$72,8
Le Chalet Blvd. & Military Trail Atlantic Avenue & Hamlet Drive 45th Street (Military Tr. to Broadway) Hypoluxo Road & Military Trail Old Boynton & Military Trail Summit Blvd. & Haverhill Road Lantana Road & Congress Avenue Boynton Beach Blvd. & Military Trail SR 7 (Glades to SW 18th Avenue) Boynton Beach Blvd. & Military Trail SR 7 (Glades to SW 18th Avenue) Boynton Beach Blvd. (SR7 to I-95) 15th Street & Tamarind Avenue Cascades Isle Blvd. & Jog Road Donald Ross Road & Military Trail Okeechobee Blvd. & Military Trail Okeechobee Blvd. & Maverhill Road Forest Hill Blvd. (South Shore Blvd. to I-95) Mostly along US-1/Dixie Highway School Zone System Upgrade Atlantic Avenue & Military Trail W. Atlantic Avenue & Military Trail W. Atlantic Avenue (Lyons Rd. to Congress Ave) Subtotal for Signals and Signal Systems: S14 - Street Lighting Street Lighting LED Replacements Countywide FY19 Belvedere Homes San Castle Street Lighting LED Replacements Countywide FY20 Street Lighting LED Replacements Countywide FY21 SR-7 High Mast Towers Rehab (Hypoluxo to N. of Lake Worth Rd.) Southern Blvd. Pines / Wallis Rd. west Limestone Creek Street Lighting LED Replacements Countywide FY22 Street Lighting LED Replacements Countywide FY23 Street Lighting LED Replacements Countywide FY22 Street Lighting LED Replacements Countywide FY23	\$400,000 \$400,000 \$400,000 \$400,000 \$400,000 \$400,000 \$500,000 \$500,000 \$500,000 \$500,000 \$500,000 \$500,000 \$500,000 \$500,000 \$500,000	\$550,000 \$400,000 \$400,000 \$650,000 \$484 \$700,000 \$650,000 \$400,000 \$500,000 \$450,000 \$650,000 \$650,000 \$500,000 \$500,000 \$500,000 \$500,000	\$111,772 \$670 \$670 \$311,984 \$484 \$593,040 \$151,775 \$794 \$555 \$0 \$2,960 \$191,997 \$0 \$2,036 \$1,697 \$1,697	\$81,9 \$6 \$6 \$258,6 \$4 \$69,8 \$102,0 \$7 \$5 \$2,9 \$72,8 \$2,0 \$1,6
Atlantic Avenue & Hamlet Drive 45th Street (Military Tr. to Broadway) Hypoluxo Road & Military Trail Old Boynton & Military Trail Summit Blvd. & Haverhill Road Lantana Road & Congress Avenue Boynton Beach Blvd. & Military Trail SR 7 (Glades to SW 18th Avenue) Boynton Beach Blvd. & Military Trail SR 7 (Glades to SW 18th Avenue) Boynton Beach Blvd. & Ror to 1-95) 15th Street & Tamarind Avenue Cascades Isle Blvd. & Jog Road Donald Ross Road & Military Trail Okeechobee Blvd. & Military Trail Okeechobee Blvd. & Haverhill Road Forest Hill Blvd. (South Shore Blvd. to 1-95) Mostly along US-1/Dike Highway School Zone System Upgrade Atlantic Avenue & Military Trail W. Atlantic Avenue & Military Trail W. Atlantic Avenue (Lyons Rd. to Congress Ave) Subtotal for Signals and Signal Systems: S14 - Street Lighting Street Lighting LED Replacements Countywide FY18 Street Lighting LED Replacements Countywide FY20 Street Lighting LED Replacements Countywide FY21 SR-7 High Mast Towers Rehab (Hypoluxo to N. of Lake Worth Rd.) Southern Blvd. Pines / Wallis Rd. west Limestone Creek Street Lighting LED Replacements Countywide FY22 Street Lighting LED Replacements Countywide FY23	\$400,000 \$400,000 \$400,000 \$400,000 \$400,000 \$400,000 \$500,000 \$500,000 \$500,000 \$500,000 \$500,000 \$500,000 \$500,000 \$500,000	\$400,000 \$400,000 \$650,000 \$484 \$700,000 \$650,000 \$400,000 \$500,000 \$500,000 \$650,000 \$650,000 \$500,000 \$500,000 \$500,000	\$670 \$670 \$311,984 \$484 \$593,040 \$151,775 \$794 \$555 \$0 \$2,960 \$191,997 \$0 \$2,036 \$1,697 \$1,697	\$6 \$258,6 \$4 \$69,8 \$102,0 \$7 \$5 \$2,9 \$72,8 \$1,6 \$1,6
45th Street (Military Tr. to Broadway) Hypoluxo Road & Military Trail Old Boynton & Military Trail Summit Blvd. & Haverhill Road Lantana Road & Congress Avenue Boynton Beach Blvd. & Military Trail SR 7 (Glades to SW 18th Avenue) Boynton Beach Blvd. (SR7 to 1-95) 15th Street & Tamarind Avenue Cascades Isle Blvd. & Jog Road Donald Ross Road & Military Trail Okeechobee Blvd. & Military Trail Okeechobee Blvd. & Military Trail Okeechobee Blvd. & Haverhill Road Forest Hill Blvd. (South Shore Blvd. to 1-95) Mostly along US-1/Dixie Highway School Zone System Upgrade Atlantic Avenue & Military Trail W. Atlantic Avenue & Military Trail W. Atlantic Avenue (Lyons Rd. to Congress Ave) Subtotal for Signals and Signal Systems: S14 - Street Lighting Street Lighting LED Replacements Countywide FY18 Street Lighting LED Replacements Countywide FY20 Street Lighting LED Replacements Countywide FY20 Street Lighting LED Replacements Countywide FY21 SR-7 High Mast Towers Rehab (Hypoluxo to N. of Lake Worth Rd.) Southern Blvd. Pines / Wallis Rd. west Limestone Creek Street Lighting LED Replacements Countywide FY22 Street Lighting LED Replacements Countywide FY23	\$400,000 \$400,000 \$400,000 \$400,000 \$400,000 \$500,000 \$500,000 \$400,000 \$600,000 \$500,000 \$500,000 \$500,000 \$500,000 \$500,000	\$400,000 \$650,000 \$484 \$700,000 \$650,000 \$400,000 \$500,000 \$500,000 \$650,000 \$650,000 \$500,000 \$500,000 \$500,000	\$670 \$311,984 \$484 \$593,040 \$151,775 \$794 \$555 \$0 \$2,960 \$191,997 \$0 \$2,036 \$1,697 \$1,697	\$6 \$258,6 \$4 \$69,8 \$102,0 \$7 \$5 \$2,9 \$72,8 \$2,0 \$1,6
Hypoluxo Road & Military Trail Old Boynton & Military Trail Summit Blvd. & Haverhill Road Lantana Road & Congress Avenue Boynton Beach Blvd. & Military Trail SR 7 (Glades to SW 18th Avenue) Boynton Beach Blvd. (SR7 to 1-95) 15th Street & Tamarind Avenue Cascades Isle Blvd. & Jog Road Donald Ross Road & Military Trail Okeechobee Blvd. Store Blvd. to 1-95) Mostly along US-1/Dixie Highway School Zone System Upgrade Atlantic Avenue & Military Trail W. Atlantic Avenue & Military Trail W. Atlantic Avenue (Lyons Rd. to Congress Ave) Subtotal for Signals and Signal Systems: S14 - Street Lighting ESTreet Lighting LED Replacements Countywide FY18 Street Lighting LED Replacements Countywide FY20 Street Lighting LED Replacements Countywide FY21 SR-7 High Mast Towers Rehab (Hypoluxo to N. of Lake Worth Rd.) Southern Blvd. Pines / Wallis Rd. west Limestone Creek Street Lighting LED Replacements Countywide FY22 Street Lighting LED Replacements Countywide FY23	\$400,000 \$400,000 \$400,000 \$400,000 \$500,000 \$500,000 \$400,000 \$600,000 \$500,000 \$500,000 \$500,000 \$500,000 \$500,000	\$650,000 \$484 \$700,000 \$650,000 \$400,000 \$300,000 \$500,000 \$500,000 \$650,000 \$650,000 \$500,000 \$500,000 \$500,000	\$311,984 \$484 \$593,040 \$151,775 \$794 \$555 \$0 \$2,960 \$191,997 \$0 \$2,036 \$1,697 \$1,697	\$258,6 \$4 \$69,8 \$102,0 \$7 \$5 \$2,9 \$72,8 \$2,0 \$1,6 \$1,6
Old Boynton & Military Trail Summit Blvd. & Haverhill Road Lantana Road & Congress Avenue Boynton Beach Blvd. & Military Trail SR 7 (Glades to SW 18th Avenue) Boynton Beach Blvd. (SR7 to 1-95) 15th Street & Tamarind Avenue Cascades Isle Blvd. & Jog Road Donald Ross Road & Military Trail Okeechobee Blvd. & Military Trail Okeechobee Blvd. & Military Trail Okeechobee Blvd. & Haverhill Road Forest Hill Blvd. (South Shore Blvd. to I-95) Mostly along US-1/Dixle Highway School Zone System Upgrade Atlantic Avenue & Military Trail W. Atlantic Avenue & Military Trail W. Atlantic Avenue (Lyons Rd. to Congress Ave) Subtotal for Signals and Signal Systems: S14 - Street Lighting Street Lighting LED Replacements Countywide FY18 Street Lighting LED Replacements Countywide FY20 Street Lighting LED Replacements Countywide FY21 SR-7 High Mast Towers Rehab (Hypoluxo to N. of Lake Worth Rd.) Southern Blvd. Pines / Wallis Rd. west Limestone Creek Street Lighting LED Replacements Countywide FY22 Street Lighting LED Replacements Countywide FY22 Street Lighting LED Replacements Countywide FY22 Street Lighting LED Replacements Countywide FY23	\$400,000 \$400,000 \$400,000 \$400,000 \$500,000 \$500,000 \$400,000 \$600,000 \$500,000 \$500,000 \$500,000 \$500,000	\$484 \$700,000 \$650,000 \$400,000 \$300,000 \$500,000 \$500,000 \$650,000 \$600,000 \$500,000 \$500,000	\$484 \$593,040 \$151,775 \$794 \$555 \$0 \$2,960 \$191,997 \$0 \$2,036 \$1,697 \$1,697	\$69,6 \$102,0 \$7 \$5 \$2,6 \$72,8 \$1,6 \$1,6
Summit Blvd. & Haverhill Road Lantana Road & Congress Avenue Boynton Beach Blvd. & Military Trail SR 7 (Glades to SW 18th Avenue) Boynton Beach Blvd. (SR7 to I-95) 15th Street & Tamarind Avenue Cascades Isle Blvd. & Jog Road Donald Ross Road & Military Trail Okeechobee Blvd. & Military Trail Okeechobee Blvd. & Military Trail Okeechobee Blvd. & Haverhill Road Forest Hill Blvd. (South Shore Blvd. to I-95) Mostly along US-1/Dixle Highway School Zone System Upgrade Atlantic Avenue & Military Trail W. Atlantic Avenue (Lyons Rd. to Congress Ave) Subtotal for Signals and Signal Systems: S14 - Street Lighting Street Lighting LED Replacements Countywide FY18 Street Lighting LED Replacements Countywide FY19 Belvedere Homes San Castle Street Lighting LED Replacements Countywide FY20 Street Lighting LED Replacements Countywide FY21 SR-7 High Mast Towers Rehab (Hypoluxo to N. of Lake Worth Rd.) Southern Blvd. Pines / Wallis Rd. west Limestone Creek Street Lighting LED Replacements Countywide FY22 Street Lighting LED Replacements Countywide FY22 Street Lighting LED Replacements Countywide FY22 Street Lighting LED Replacements Countywide FY23	\$400,000 \$400,000 \$400,000 \$300,000 \$500,000 \$400,000 \$600,000 \$500,000 \$500,000 \$500,000 \$500,000	\$700,000 \$650,000 \$400,000 \$300,000 \$500,000 \$450,000 \$650,000 \$600,000 \$500,000 \$500,000	\$593,040 \$151,775 \$794 \$555 \$0 \$2,960 \$191,997 \$0 \$2,036 \$1,697 \$1,697	\$69,8 \$102,0 \$7 \$8 \$2,9 \$72,8 \$2,0 \$1,6
Lantana Road & Congress Avenue Boynton Beach Blvd. & Military Trail SR 7 (Glades to SW 18th Avenue) Boynton Beach Blvd. (SR7 to I-95) 15th Street & Tamarind Avenue Cascades Isle Blvd. & Jog Road Donald Ross Road & Military Trail Okeechobee Blvd. & Military Trail Okeechobee Blvd. & Haverhill Road Forest Hill Blvd. (South Shore Blvd. to I-95) Mostly along US-1/Dixie Highway School Zone System Upgrade Atlantic Avenue & Military Trail W. Atlantic Avenue (Lyons Rd. to Congress Ave) Subtotal for Signals and Signal Systems: S14 - Street Lighting Street Lighting LED Replacements Countywide FY18 Street Lighting LED Replacements Countywide FY19 Belvedere Homes San Castle Street Lighting LED Replacements Countywide FY20 Street Lighting LED Replacements Countywide FY21 SR-7 High Mast Towers Rehab (Hypoluxo to N. of Lake Worth Rd.) Southern Blvd. Pines / Wallis Rd. west Limestone Creek Street Lighting LED Replacements Countywide FY22 Street Lighting LED Replacements Countywide FY23 Street Lighting LED Replacements Countywide FY23 Street Lighting LED Replacements Countywide FY23	\$400,000 \$400,000 \$300,000 \$500,000 \$400,000 \$400,000 \$500,000 \$500,000 \$500,000 \$500,000 \$400,000	\$650,000 \$400,000 \$300,000 \$500,000 \$500,000 \$450,000 \$650,000 \$500,000 \$500,000	\$151,775 \$794 \$555 \$0 \$2,960 \$191,997 \$0 \$2,036 \$1,697 \$1,697	\$102,0 \$7 \$5 \$2,0 \$72,8 \$2,0 \$1,6 \$1,6
Boynton Beach Blvd. & Military Trail SR 7 (Glades to SW 18th Avenue) Boynton Beach Blvd. (SR7 to I-95) 15th Street & Tamarind Avenue Cascades Isle Blvd. & Jog Road Donald Ross Road & Military Trail Okeechobee Blvd. & Military Trail Okeechobee Blvd. & Military Trail Okeechobee Blvd. & Haverhill Road Forest Hill Blvd. (South Shore Blvd. to I-95) Mostly along US-1/Dixle Highway School Zone System Upgrade Atlantic Avenue & Military Trail W. Atlantic Avenue (Lyons Rd. to Congress Ave) Subtotal for Signals and Signal Systems: S14 - Street Lighting Street Lighting LED Replacements Countywide FY18 Street Lighting LED Replacements Countywide FY19 Belvedere Homes San Castle Street Lighting LED Replacements Countywide FY20 Street Lighting LED Replacements Countywide FY21 SR-7 High Mast Towers Rehab (Hypoluxo to N. of Lake Worth Rd.) Southern Blvd. Pines / Wallis Rd. west Limestone Creek Street Lighting LED Replacements Countywide FY22 Street Lighting LED Replacements Countywide FY23 Street Lighting LED Replacements Countywide FY22 Street Lighting LED Replacements Countywide FY23	\$400,000 \$300,000 \$500,000 \$400,000 \$400,000 \$500,000 \$500,000 \$500,000 \$500,000 \$400,000	\$400,000 \$300,000 \$500,000 \$500,000 \$450,000 \$650,000 \$500,000 \$500,000 \$500,000	\$794 \$555 \$0 \$2,960 \$191,997 \$0 \$2,036 \$1,697 \$1,697	\$7 \$2,5 \$72,6 \$1,6 \$1,6
SR 7 (Glades to SW 18th Avenue) 30 oynton Beach Blvd. (SR7 to I-95) 15th Street & Tamarind Avenue Cascades Isle Blvd. & Jog Road Donald Ross Road & Military Trail Decechobee Blvd. & Military Trail Decechobee Blvd. & Military Trail Decechobee Blvd. & Haverhill Road Forest Hill Blvd. (South Shore Blvd. to I-95) Mostly along US-1/Dixie Highway School Zone System Upgrade Atlantic Avenue & Military Trail W. Atlantic Avenue (Lyons Rd. to Congress Ave) Subtotal for Signals and Signal Systems: S14 - Street Lighting Street Lighting LED Replacements Countywide FY18 Street Lighting LED Replacements Countywide FY19 Belvedere Homes San Castle Street Lighting LED Replacements Countywide FY20 Street Lighting LED Replacements Countywide FY21 SR-7 High Mast Towers Rehab (Hypoluxo to N. of Lake Worth Rd.) Southern Blvd. Pines / Wallis Rd. west Limestone Creek Street Lighting LED Replacements Countywide FY22 Street Lighting LED Replacements Countywide FY23 Street Lighting LED Replacements Countywide FY22 Street Lighting LED Replacements Countywide FY23	\$300,000 \$500,000 \$500,000 \$400,000 \$400,000 \$500,000 \$500,000 \$500,000 \$400,000	\$300,000 \$500,000 \$500,000 \$450,000 \$650,000 \$600,000 \$500,000 \$500,000	\$555 \$0 \$2,960 \$191,997 \$0 \$2,036 \$1,697 \$1,697	\$2,6 \$72,8 \$72,8 \$1,6 \$1,6
Boynton Beach Blvd. (SR7 to I-95) 15th Street & Tamarind Avenue Cascades Isle Blvd. & Jog Road Donald Ross Road & Military Trail Okeechobee Blvd. & Military Trail Okeechobee Blvd. & Military Trail Okeechobee Blvd. & Haverhill Road Forest Hill Blvd. (South Shore Blvd. to I-95) Mostly along US-1/Dixie Highway School Zone System Upgrade Atlantic Avenue & Military Trail W. Atlantic Avenue & Military Trail W. Atlantic Avenue (Lyons Rd. to Congress Ave) Subtotal for Signals and Signal Systems: S14 - Street Lighting Street Lighting LED Replacements Countywide FY18 Street Lighting LED Replacements Countywide FY19 Belvedere Homes San Castle Street Lighting LED Replacements Countywide FY20 Street Lighting LED Replacements Countywide FY21 SR-7 High Mast Towers Rehab (Hypoluxo to N. of Lake Worth Rd.) Southern Blvd. Pines / Wallis Rd. west Limestone Creek Street Lighting LED Replacements Countywide FY22 Street Lighting LED Replacements Countywide FY23 Street Lighting LED Replacements Countywide FY23	\$500,000 \$500,000 \$400,000 \$400,000 \$600,000 \$500,000 \$500,000 \$500,000 \$400,000	\$500,000 \$500,000 \$450,000 \$650,000 \$600,000 \$500,000 \$500,000	\$0 \$2,960 \$191,997 \$0 \$2,036 \$1,697 \$1,697	\$2,5 \$72,8 \$2,0 \$1,6 \$1,6
Cascades Isle Blvd. & Jog Road Conald Ross Road & Military Trail Dikeechobee Blvd. & Military Trail Dikeechobee Blvd. & Military Trail Dikeechobee Blvd. & Haverhill Road Forest Hill Blvd. (South Shore Blvd. to I-95) Wostly along US-1/Dixie Highway School Zone System Upgrade Atlantic Avenue & Military Trail W. Atlantic Avenue & Military Trail W. Atlantic Avenue (Lyons Rd. to Congress Ave) Subtotal for Signals and Signal Systems: S14 - Street Lighting Street Lighting LED Replacements Countywide FY18 Street Lighting LED Replacements Countywide FY19 Belvedere Homes San Castle Street Lighting LED Replacements Countywide FY20 Street Lighting LED Replacements Countywide FY21 SR-7 High Mast Towers Rehab (Hypoluxo to N. of Lake Worth Rd.) Southern Blvd. Pines / Wallis Rd. west Limestone Creek Street Lighting LED Replacements Countywide FY22 Street Lighting LED Replacements Countywide FY23 Street Lighting LED Replacements Countywide FY23	\$500,000 \$400,000 \$400,000 \$600,000 \$500,000 \$500,000 \$500,000 \$400,000	\$500,000 \$450,000 \$650,000 \$600,000 \$500,000 \$500,000	\$2,960 \$191,997 \$0 \$2,036 \$1,697 \$1,697	\$72,6 \$2,6 \$1,6
Cascades Isle Blvd. & Jog Road Donald Ross Road & Military Trail Okeechobee Blvd. & Military Trail Okeechobee Blvd. & Military Trail Okeechobee Blvd. & Haverhill Road Forest Hill Blvd. (South Shore Blvd. to I-95) Mostly along US-1/Dixie Highway School Zone System Upgrade Atlantic Avenue & Military Trail W. Atlantic Avenue (Lyons Rd. to Congress Ave) Subtotal for Signals and Signal Systems: S14 - Street Lighting Street Lighting LED Replacements Countywide FY18 Street Lighting LED Replacements Countywide FY19 Belvedere Homes San Castle Street Lighting LED Replacements Countywide FY20 Street Lighting LED Replacements Countywide FY21 SR-7 High Mast Towers Rehab (Hypoluxo to N. of Lake Worth Rd.) Southern Blvd. Pines / Wallis Rd. west Limestone Creek Street Lighting LED Replacements Countywide FY22 Street Lighting LED Replacements Countywide FY23 Street Lighting LED Replacements Countywide FY22 Street Lighting LED Replacements Countywide FY23	\$400,000 \$400,000 \$600,000 \$500,000 \$500,000 \$500,000 \$400,000	\$450,000 \$650,000 \$600,000 \$500,000 \$500,000	\$191,997 \$0 \$2,036 \$1,697 \$1,697	\$72,6 \$2,6 \$1,6
Donald Ross Road & Military Trail Okeechobee Blvd. & Military Trail Okeechobee Blvd. & Haverhill Road Forest Hill Blvd. (South Shore Blvd. to I-95) Mostly along US-1/Dixie Highway School Zone System Upgrade Atlantic Avenue & Military Trail W. Atlantic Avenue (Lyons Rd. to Congress Ave) Subtotal for Signals and Signal Systems: S14 - Street Lighting Street Lighting LED Replacements Countywide FY18 Street Lighting LED Replacements Countywide FY19 Belvedere Homes San Castle Street Lighting LED Replacements Countywide FY20 Street Lighting LED Replacements Countywide FY21 SR-7 High Mast Towers Rehab (Hypoluxo to N. of Lake Worth Rd.) Southern Blvd. Pines / Wallis Rd. west Limestone Creek Street Lighting LED Replacements Countywide FY22 Street Lighting LED Replacements Countywide FY23	\$400,000 \$600,000 \$500,000 \$500,000 \$500,000 \$500,000	\$650,000 \$600,000 \$500,000 \$500,000	\$0 \$2,036 \$1,697 \$1,697	\$2,(\$1,6 \$1,6
Okeechobee Blvd. & Military Trail Okeechobee Blvd. & Haverhill Road Forest Hill Blvd. (South Shore Blvd. to I-95) Mostly along US-1/Dixie Highway School Zone System Upgrade Atlantic Avenue & Military Trail W. Atlantic Avenue (Lyons Rd. to Congress Ave) Subtotal for Signals and Signal Systems: S14 - Street Lighting Street Lighting LED Replacements Countywide FY18 Street Lighting LED Replacements Countywide FY19 Belvedere Homes San Castle Street Lighting LED Replacements Countywide FY20 Street Lighting LED Replacements Countywide FY21 SR-7 High Mast Towers Rehab (Hypoluxo to N. of Lake Worth Rd.) Southern Blvd. Pines / Wallis Rd. west Limestone Creek Street Lighting LED Replacements Countywide FY22 Street Lighting LED Replacements Countywide FY23 Street Lighting LED Replacements Countywide FY22 Street Lighting LED Replacements Countywide FY23	\$600,000 \$500,000 \$500,000 \$500,000 \$400,000	\$600,000 \$500,000 \$500,000 \$500,000	\$2,036 \$1,697 \$1,697 \$1,697	\$1,6 \$1,6
Okeechobee Blvd. & Haverhill Road Forest Hill Blvd. (South Shore Blvd. to I-95) Mostly along US-1/Dixie Highway School Zone System Upgrade Atlantic Avenue & Military Trail W. Atlantic Avenue (Lyons Rd. to Congress Ave) Subtotal for Signals and Signal Systems: S14 - Street Lighting Street Lighting LED Replacements Countywide FY18 Street Lighting LED Replacements Countywide FY19 Belvedere Homes San Castle Street Lighting LED Replacements Countywide FY20 Street Lighting LED Replacements Countywide FY21 SR-7 High Mast Towers Rehab (Hypoluxo to N. of Lake Worth Rd.) Southern Blvd. Pines / Wallis Rd. west Limestone Creek Street Lighting LED Replacements Countywide FY22 Street Lighting LED Replacements Countywide FY23 Street Lighting LED Replacements Countywide FY22 Street Lighting LED Replacements Countywide FY23	\$500,000 \$500,000 \$500,000 \$500,000 \$400,000	\$500,000 \$500,000 \$500,000	\$1,697 \$1,697 \$1,697	\$1,6 \$1,6
Forest Hill Blvd. (South Shore Blvd. to I-95) Mostly along US-1/Dixie Highway School Zone System Upgrade Atlantic Avenue & Military Trail W. Atlantic Avenue (Lyons Rd. to Congress Ave) Subtotal for Signals and Signal Systems: S14 - Street Lighting Street Lighting LED Replacements Countywide FY18 Street Lighting LED Replacements Countywide FY19 Belvedere Homes San Castle Street Lighting LED Replacements Countywide FY20 Street Lighting LED Replacements Countywide FY21 SR-7 High Mast Towers Rehab (Hypoluxo to N. of Lake Worth Rd.) Southern Blvd. Pines / Wallis Rd. west Limestone Creek Street Lighting LED Replacements Countywide FY22 Street Lighting LED Replacements Countywide FY22 Street Lighting LED Replacements Countywide FY23	\$500,000 \$500,000 \$500,000 \$400,000	\$500,000 \$500,000	\$1,697 \$1,697	\$1,6
Mostly along US-1/Dixie Highway School Zone System Upgrade Atlantic Avenue & Military Trail W. Atlantic Avenue (Lyons Rd. to Congress Ave) Subtotal for Signals and Signal Systems: S14 - Street Lighting Street Lighting LED Replacements Countywide FY18 Street Lighting LED Replacements Countywide FY19 Belvedere Homes San Castle Street Lighting LED Replacements Countywide FY20 Street Lighting LED Replacements Countywide FY21 SR-7 High Mast Towers Rehab (Hypoluxo to N. of Lake Worth Rd.) Southern Blvd. Pines / Wallis Rd. west Limestone Creek Street Lighting LED Replacements Countywide FY22 Street Lighting LED Replacements Countywide FY23 Street Lighting LED Replacements Countywide FY23	\$500,000 \$500,000 \$400,000	\$500,000	\$1,697	
Atlantic Avenue & Military Trail M. Atlantic Avenue (Lyons Rd. to Congress Ave) Subtotal for Signals and Signal Systems: S14 - Street Lighting Street Lighting LED Replacements Countywide FY18 Street Lighting LED Replacements Countywide FY19 Selvedere Homes San Castle Street Lighting LED Replacements Countywide FY20 Street Lighting LED Replacements Countywide FY21 SR-7 High Mast Towers Rehab (Hypoluxo to N. of Lake Worth Rd.) Southern Blvd. Pines / Wallis Rd. west Limestone Creek Street Lighting LED Replacements Countywide FY22 Street Lighting LED Replacements Countywide FY23	\$500,000 \$400,000			\$1,6
Atlantic Avenue & Military Trail W. Atlantic Avenue (Lyons Rd. to Congress Ave) Subtotal for Signals and Signal Systems: S14 - Street Lighting Street Lighting LED Replacements Countywide FY18 Street Lighting LED Replacements Countywide FY19 Selvedere Homes San Castle Street Lighting LED Replacements Countywide FY20 Street Lighting LED Replacements Countywide FY21 SR-7 High Mast Towers Rehab (Hypoluxo to N. of Lake Worth Rd.) Southern Blvd. Pines / Wallis Rd. west Limestone Creek Street Lighting LED Replacements Countywide FY22 Street Lighting LED Replacements Countywide FY23	\$400,000			
M. Atlantic Avenue (Lyons Rd. to Congress Ave) Subtotal for Signals and Signal Systems: S14 - Street Lighting Street Lighting LED Replacements Countywide FY18 Street Lighting LED Replacements Countywide FY19 Selvedere Homes San Castle Street Lighting LED Replacements Countywide FY20 Street Lighting LED Replacements Countywide FY21 SR-7 High Mast Towers Rehab (Hypoluxo to N. of Lake Worth Rd.) Southern Blvd. Pines / Wallis Rd. west Limestone Creek Street Lighting LED Replacements Countywide FY22 Street Lighting LED Replacements Countywide FY23		\$497,779	\$497,779	\$497,
Subtotal for Signals and Signal Systems: S14 - Street Lighting Street Lighting LED Replacements Countywide FY18 Street Lighting LED Replacements Countywide FY19 Belvedere Homes San Castle Street Lighting LED Replacements Countywide FY20 Street Lighting LED Replacements Countywide FY21 SR-7 High Mast Towers Rehab (Hypoluxo to N. of Lake Worth Rd.) Southern Blvd. Pines / Wallis Rd. west Limestone Creek Street Lighting LED Replacements Countywide FY22 Street Lighting LED Replacements Countywide FY23	£400 000	\$400,000	\$1,358	\$1,3
S14 - Street Lighting Street Lighting LED Replacements Countywide FY18 Street Lighting LED Replacements Countywide FY19 Belvedere Homes San Castle Street Lighting LED Replacements Countywide FY20 Street Lighting LED Replacements Countywide FY21 SR-7 High Mast Towers Rehab (Hypoluxo to N. of Lake Worth Rd.) Southern Blvd. Pines / Wallis Rd. west Limestone Creek Street Lighting LED Replacements Countywide FY22 Street Lighting LED Replacements Countywide FY22 Street Lighting LED Replacements Countywide FY23	\$400,000	\$400,000	\$1,358	\$1,3
Street Lighting LED Replacements Countywide FY18 Street Lighting LED Replacements Countywide FY19 Belvedere Homes San Castle Street Lighting LED Replacements Countywide FY20 Street Lighting LED Replacements Countywide FY21 SR-7 High Mast Towers Rehab (Hypoluxo to N. of Lake Worth Rd.) Southern Blvd. Pines / Wallis Rd. west Limestone Creek Street Lighting LED Replacements Countywide FY22 Street Lighting LED Replacements Countywide FY23	\$10,800,000	\$11,516,835	\$2,167,468	\$1,335,0
Street Lighting LED Replacements Countywide FY19 Belvedere Homes Ban Castle Street Lighting LED Replacements Countywide FY20 Street Lighting LED Replacements Countywide FY21 BR-7 High Mast Towers Rehab (Hypoluxo to N. of Lake Worth Rd.) Southern Blvd. Pines / Wallis Rd. west Limestone Creek Street Lighting LED Replacements Countywide FY22 Street Lighting LED Replacements Countywide FY23				
Belvedere Homes San Castle Street Lighting LED Replacements Countywide FY20 Street Lighting LED Replacements Countywide FY21 SR-7 High Mast Towers Rehab (Hypoluxo to N. of Lake Worth Rd.) Southern Blvd. Pines / Wallis Rd. west Limestone Creek Street Lighting LED Replacements Countywide FY22 Street Lighting LED Replacements Countywide FY23	\$1,950,000	\$1,950,000	\$1,820,922	\$1,751,7
San Castle Street Lighting LED Replacements Countywide FY20 Street Lighting LED Replacements Countywide FY21 SR-7 High Mast Towers Rehab (Hypoluxo to N. of Lake Worth Rd.) Southern Blvd. Pines / Wallis Rd. west Limestone Creek Street Lighting LED Replacements Countywide FY22 Street Lighting LED Replacements Countywide FY23	\$820,000	\$1,120,000	\$1,044,413	\$329,8
Street Lighting LED Replacements Countywide FY20 Street Lighting LED Replacements Countywide FY21 SR-7 High Mast Towers Rehab (Hypoluxo to N. of Lake Worth Rd.) Southern Blvd. Pines / Wallis Rd. west Limestone Creek Street Lighting LED Replacements Countywide FY22 Street Lighting LED Replacements Countywide FY23	\$180,000	\$180,000	\$914	\$9
Street Lighting LED Replacements Countywide FY21 SR-7 High Mast Towers Rehab (Hypoluxo to N. of Lake Worth Rd.) Southern Blvd. Pines / Wallis Rd. west Limestone Creek Street Lighting LED Replacements Countywide FY22 Street Lighting LED Replacements Countywide FY23	\$180,000	\$180,000	\$291	\$2
SR-7 High Mast Towers Rehab (Hypoluxo to N. of Lake Worth Rd.) Southern Blvd. Pines / Wallis Rd. west Limestone Creek Street Lighting LED Replacements Countywide FY22 Street Lighting LED Replacements Countywide FY23	\$12,000	\$12,000	\$494	\$4
Southern Blvd. Pines / Wallis Rd. west Limestone Creek Street Lighting LED Replacements Countywide FY22 Street Lighting LED Replacements Countywide FY23	\$2,180,000	\$2,180,000	\$537,363	\$238,7
Limestone Creek Street Lighting LED Replacements Countywide FY22 Street Lighting LED Replacements Countywide FY23	\$500,000	\$500,000	\$837	\$8
Street Lighting LED Replacements Countywide FY22 Street Lighting LED Replacements Countywide FY23	\$180,000	\$180,000	\$301	\$3
Street Lighting LED Replacements Countywide FY23	\$180,000	\$180,000	\$333	\$3
	\$840,000	\$840,000	\$73,825	\$67,4
	\$1,830,000	\$1,830,000	\$0	
Ranch Haven/Laura Lane	\$180,000	\$180,000	\$0	
Street Lighting LED Replacements Countywide FY24	\$815,000	\$815,000	\$18,726	\$18,7
Pleasant Ridge	\$180,000	\$180,000	\$611	\$6
Street Lighting LED Replacements Countywide FY25		\$916,000	\$32,222	\$24,3
SR-7 (Whitehorse Dr. to Hypoluxo Rd.)	\$916,000		\$27,584	\$26,0
Subtotal for Street Lighting :	\$916,000 \$106,000	\$106,000		40.
S16 - Striping			\$3,558,836	\$2,460,7
Sections of Jog Road	\$106,000	\$106,000	\$3,558,836	\$2,460, ⁻
Sections of Military Trail	\$106,000	\$106,000	\$3,558,836 \$494,448	\$2,460, 1



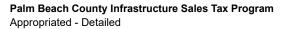
Description	Original Budget	Amended Budget	Committed Costs	Expended Costs
	Fueles		30313	
S16 - Striping	Engineering			
Sections of Congress Avenue	\$600,000	\$600,000	\$241,986	\$241,9
Sections of Gateway Blvd.	\$200,000		\$76,978	\$76,9
Sections of Seacrest Blvd.	\$200,000		\$31,816	\$31,8
Sections of Old Dixie Hwy.	\$250,000		\$28,739	\$28,7
Sections of Clint Moore Road	\$100,000	\$100,000	\$47,104	\$47,
Sections of Hagen Ranch Road	\$200,000	\$200,000	\$59,090	\$59,0
Sections of Palm Beach Lakes Blvd.	\$100,000	\$100,000	\$29,284	\$29,
Sections of Lyons Road	\$600,000	\$600,000	\$243,486	\$243,4
Sections of Haverhill Road	\$300,000	\$300,000	\$121,646	\$121,
Sections of Belvedere Road	\$325,000	\$325,000	\$110,989	\$110,
Sections of Yamato Road	\$175,000	\$175,000	\$120,570	\$120,
Sections of Indiantown Road Striping	\$375,000	\$375,000	\$204,720	\$183,
Sections of Palmetto Park Road	\$275,000		\$53,078	\$53,
Sections of Hypoluxo Road	\$275,000		\$102,518	\$102,
Sections of Australian Avenue	\$200,000	\$200,000	\$82,032	\$82,
Sections of Lantana Road	\$275,000	\$275,000	\$12,165	\$12,
Sections of Okeechobee Blvd.	\$100,000	\$100,000	\$44,835	\$44,
Sections of 10th Avenue North	\$100,000	\$100,000	\$22,553	\$22,
Sections of 45th Street	\$100,000	\$100,000	\$100,000	\$53,
Sections of Lake Ida Road	\$100,000	\$100,000	\$173	\$
Sections of Lawrence Road	\$200,000	\$200,000	\$10,501	\$10,
Sections of Donald Ross Road	\$175,000	\$175,000	\$49,346	\$49,
Sections of Summit Blvd.	\$200,000	\$200,000	\$33,198	\$33,
Sections of Linton Blvd.	\$125,000	\$125,000	\$309	\$
Sections of Woolbright Road	\$50,000	\$50,000	\$5,912	\$5,
Subtotal for Striping :	\$7,300,000	\$7,078,078	\$2,866,840	\$2,628,
290 - Department Reserves				
Engineering Department Reserves	\$0	\$3,377,614	\$0	
Subtotal for Department Reserves :	\$0	\$3,377,614	\$0	
Total for Engineering:	\$176,849,000	\$222,598,210	\$101,934,436	\$90,164,
	Facilities Development & Operation	ns		
G02 - General Government Facilities				
Four Points	\$450,000	\$1,280,000	\$1,280,000	\$1,263,
Countywide ADA Renovations	\$2,539,000	\$2,848,758	\$1,131,272	\$1,015,
Countywide Radio Replacement	\$870,000	\$869,557	\$869,557	\$869,
Animal Care & Control	\$21,000,000	\$13,000,000	\$4,915,894	\$1,844,
South County Admin Complex Redevelopment	\$6,000,000	\$6,000,000	\$1,376,166	\$1,271,
Government Center Renewal/Replacement	\$26,000,000	\$76,740,800	\$792,769	\$630,
Countywide Buildings Renewal/Replacement	\$12,047,400	\$14,185,693	\$744,810	\$688,
810 Datura Building Replacement	\$23,000,000	\$9,175,600	\$2,703,715	\$1,296,
Subtotal for General Government Facilities :	\$91,906,400	\$124,100,408	\$13,814,182	\$8,880,
H02 - Housing				
Housing Units for Homeless, Extremely Low Income, & Low Income	\$22,950,000	\$22,950,000	\$9,279,564	\$6,494,
Central County Housing Resource Center	\$5,700,000	\$14,943,697	\$13,647,994	\$12,907,
	Palm Beach			P



Description	Original Budget	Amended Budget	Committed Costs	Expended Costs
Facilities	Development & Operation	IS .		
Subtotal for Housing :	\$28,650,000	\$37,893,697	\$22,927,558	\$19,402,0
J02 - Judicial				
Courthouse Buildout and Renovations	\$38,026,827	\$67,636,943	\$3,058,730	\$1,871,6
Courthouse Electronics System R&R/Command Center	\$12,999,700	\$12,999,700	\$12,974,624	\$12,974,6
Judicial Partners Records Warehouse	\$23,000,000	\$0	\$0	
Subtotal for Judicial :	\$74,026,527	\$80,636,643	\$16,033,354	\$14,846,2
S04 - Sheriff				
Radios Replacement	\$7,432,384	\$7,432,328	\$7,432,328	\$7,432,3
/ehicle Replacement	\$12,621,503	\$12,621,503	\$12,621,503	\$12,621,
Public Safety Equipment	\$11,182,970	\$11,182,970	\$7,037,854	\$7,037,8
n car cameras	\$10,951,540	\$10,951,540	\$10,951,540	\$10,951,5
Subtotal for Sheriff :	\$42,188,397	\$42,188,341	\$38,043,225	\$38,043,2
S06 - Sheriff - FDO				
Evidence Building	\$21,336,540	\$21,336,540	\$21,333,857	\$21,057,5
Headquarters R&R	\$32,702,000	\$47,679,994	\$47,599,725	\$47,528,7
Main Detention Center Electronics	\$10,300,000	\$11,556,600	\$9,842,526	\$9,599,0
ake Worth West Substation	\$1,213,460	\$1,213,460	\$1,087,601	\$1,087,6
PBSO District 1 Substation and Marine Unit	\$0	\$1,000,000	\$998,149	\$998,1
lorth County Substation	\$2,800,000	\$0	\$0	
Acreage Substation	\$3,350,000	\$4,096,422	\$8,292	\$8,2
Detention Center Facilities R/R (Phases 3-5)	\$33,000,000	\$47,802,000	\$33,283,354	\$31,201,7
Detention Facilities R/R (Phase 6) - Repurpose MDC Admissions/ Court	\$23,000,000	\$0	\$0	
Subtotal for Sheriff - FDO :	\$127,702,000	\$134,685,016	\$114,153,504	\$111,481,2
Z90 - Department Reserves				
FDO Department Reserves	\$0	\$0	\$0	
Subtotal for Department Reserves :	\$0	\$0	\$0	
Total for Facilities Development & Operations:	\$364,473,324	\$419,504,105	\$204,971,824	\$192,652,9
Pi	arks and Recreation			
A02 - Aquatic Facility Repair and Replacement				
ake Lytal Pool Facility Replacement	\$6,000,000	\$30,545,868	\$12,241,253	\$9,104,0
Santaluces Pool Facility Renovation	\$850,000	\$594,945	\$594,945	\$594,9
Therapeutic Recreation Pool Resurfacing	\$64,500	\$64,500	\$64,500	\$64,5
Aqua Crest Pool Facility Replacement	\$6,000,000	\$23,211,428	\$1,723,053	\$304,4
North County Pool Facility Repairs and Renovation	\$1,800,000	\$2,313,564	\$602,678	\$226,6
Coconut Cove Waterpark Facility Repairs and Renovation	\$1,100,000	\$1,625,778	\$3,291	\$3,2
Calypso Bay Waterpark Facility Repairs and Renovation	\$1,330,000	\$1,783,531	\$5,395	\$5,3
Subtotal for Aquatic Facility Repair and Replacement :	\$17,144,500	\$60,139,614	\$15,235,116	\$10,303,
A04 - Asphalt Paving & Striping				
IPP Pathway Repairs	\$50,000	\$50,000	\$50,000	\$50,
Okeeheelee North Pathway Repairs	\$44,000	\$44,000	\$44,000	\$44,0
BASCR Pathway Repairs	\$40,000	\$40,000	\$40,000	\$40,0
Okeeheelee Nature Center Pathway Repairs	\$35,000	\$35,000	\$35,000	\$35,0
BASCR Dog Park Pathway Repairs	\$25,000	\$25,000	\$25,000	\$25,0
Prolog Converge Printed on: 3/13/2025 Palm_Beach				P




Description	Original Budget	Amended Budget	Committed Costs	Expended Costs
Park	s and Recreation			
A04 - Asphalt Paving & Striping				
Dyer Park Pathway Repairs	\$25,000	\$25,000	\$25,000	\$25,00
Lake Ida Dog Park Pathway Repairs	\$25,000	\$25,000	\$25,000	\$25,0
Glades Pioneer Pathway Repairs	\$20,000	\$20,000	\$20,000	\$20,0
Caloosa Park Pathway Repairs	\$16,000	\$16,000	\$16,000	\$16,0
Cabana Colony Pathway Repairs	\$8,000	\$8,000	\$8,000	\$8,0
Okeeheelee North Roadway Repairs	\$15,000	\$14,999	\$14,999	\$14,9
Nest Boynton Park Parking Lot Repairs	\$10,000	\$10,000	\$10,000	\$10,0
South Inlet Parking Lot Repairs	\$8,100	\$8,100	\$8,100	\$8,1
Ocean Inlet Pathway Repairs	\$7,000	\$7,000	\$7,000	\$7,0
Seminole Palms Parking Lot Repairs	\$6,000	\$5,851	\$5,851	\$5,8
South Bay Pathway Repairs	\$5,850	\$5,850	\$5,850	\$5,8
/eterans Parking Lot Repairs	\$5,000	\$5,000	\$5,000	\$5,0
Seminole Palms Pathway Repairs	\$4,000	\$4,000	\$4,000	\$4,0
John Stretch Roadway Reapirs	\$180,000	\$180,000	\$180,000	\$180,0
Santaluces Pathway Repairs	\$65,000	\$65,000	\$65,000	\$65,0
/eterans Park Pathway Repairs	\$45,000	\$45,000	\$45,000	\$45,0
Nest Boynton Park Pathway (Asphalt)	\$20,000	\$20,000	\$20,000	\$20,0
Okeeheelee North Parking Lot Repairs	\$65,000	\$73,900	\$73,900	\$73,9
Countywide Park Roadway and Parking Lot Striping	\$50,000	\$58,000	\$49,446	\$47,1
ake Ida 4th Roadway Repairs	\$33,000	\$38,103	\$38,103	\$38,1
Burt Reynolds Parking Lot Repairs	\$22,650	\$29,009	\$29,009	\$29,0
Caloosa Park Roadway Repairs	\$20,000	\$26,200	\$48	\$-
Ocean Inlet Roadway Repairs	\$10,000	\$12,600	\$23	\$2
riangle Park Parking Lot Repairs	\$6,400	\$8,784	\$8,784	\$8,7
Oyer Park Parking Lot Repairs	\$45,000	\$54,050	\$48,467	\$48,46
Burt Reynolds Roadway Repairs	\$44,550	\$53,560	\$46,365	\$46,36
Dubois Park Parking Lot Repairs	\$35,000	\$43,150	\$43,151	\$
Glades Pioneer Park Asphalt Repair & Expansion	\$0	\$63,349	\$63,349	\$63,3
Subtotal for Asphalt Paving & Striping :	\$990,550	\$1,119,505	\$1,059,446	\$1,014,10
NO6 - Athletic Field Renovations				
Vest Boynton Park Athletic Field Renovation	\$2,000,000	\$4,387,067	\$3,849,383	\$235,45
Buttonwood Park Athletic Field Renovation	\$2,400,000	\$5,068,828	\$4,504,140	\$307,5
Oyer Park Athletic Field Renovation	\$6,000,000	\$7,724,581	\$6,781,896	\$426,95
Caloosa Park Athletic Field Renovation	\$4,000,000	\$7,812,826	\$6,959,070	\$432,25
PP Athletic Field Renovation	\$3,220,000	\$3,612,840	\$1,259,055	\$275,1
oggers Run Park Athletic Field Renovation	\$3,200,000	\$3,721,889	\$3,289,302	\$1,035,3
Glades Pioneer Park Athletic Field Renovation	\$2,000,000	\$4,043,756	\$3,523,626	\$217,8
Subtotal for Athletic Field Renovations :	\$22,820,000	\$36,371,787	\$30,166,471	\$2,930,6
806 - Bridge or Boardwalk Replacement				
BASCR Nature Trail Boardwalk Replacement	\$225,000	\$225,000	\$225,000	\$225,0
Dubois Park Pedestrian Bridge Deck Replacement	\$60,000	\$0	\$0	
Beach Access Dune Crossover and Dock Repair and Replacement	\$250,000	\$250,000	\$145,867	\$145,8
Subtotal for Bridge or Boardwalk Replacement :	\$535,000	\$475,000	\$370,867	\$370,8
E02 - Existing Park Redevelopment or Expansion				
Gramercy Park Expansion	\$0	\$4,000,000	\$2,776,066	\$1,260,0
Printed on: 3/13/2025 Palm Beach				Pa





escription	Original Budget	Amended Budget	Committed Costs	Expended Costs
P	arks and Recreation			
02 - Existing Park Redevelopment or Expansion				
ert Winters Park Redevelopment	\$1,700,000	\$1,907,400	\$665,496	\$271,54
amuel Friedland District Park Expansion	\$3,000,000	\$6,196,109	\$5,431,283	\$256,4
/estgate Park Restroom and Athletic Field Renovation	\$2,000,000	\$2,398,460	\$2,092,064	\$192,93
keeheelee Park South Expansion	\$3,500,000	\$4,157,010	\$58,611	\$58,6
outh Bay RV Campground Electrical Upgrade	\$200,000	\$326,428	\$326,428	\$326,4
creage Community Park Recreation Center	\$3,000,000	\$0	\$0	
creage Community Park Expansion	\$0	\$3,000,000	\$0	
ubtotal for Existing Park Redevelopment or Expansion :	\$13,400,000	\$21,985,407	\$11,349,948	\$2,365,9
02 - Fencing Replacement				
ountywide Fencing Replacement	\$500,000	\$500,000	\$498,255	\$169,9
ubtotal for Fencing Replacement :	\$500,000	\$500,000	\$498,255	\$169,9
04 - Fresh Water Boat Ramps				
PP Boat Ramp Replacement	\$400,000	\$448,800	\$390,148	\$390,1
ASCR Boat Ramp Replacement	\$250,000	\$300,135	\$33,659	\$24,4
keeheelee Park Ski Lake Boat Ramp Replacement	\$400,000	\$531,828	\$877	\$8
ubtotal for Fresh Water Boat Ramps :	\$1,050,000	\$1,280,763	\$424,684	\$415,5
<u> </u>				
04 - Group Pavilion Replacement	4450.000	400.044	400.044	400
upiter Island Pavilion Replacement	\$150,000	\$86,044	\$86,044	\$86,0
ake Biwa Pavilion Replacement	\$300,000	\$291,034	\$291,034	\$291,0
ountywide Picnic Shelter Replacement	\$300,000	\$334,000 \$470,050	\$334,000	\$334,0
unset Cove Pavilion Replacement	\$150,000	\$178,959	\$63,791	\$63,7
arlin Beach Pavilion Replacement	\$150,000	\$178,959	\$6,802	\$6,8
PP Center Drive Pavilion Replacement	\$150,000	\$178,959	\$269	\$2
uncan Padget Park Picnic Area Improvements	\$0	\$263,670	\$95,811	\$39,9
ubtotal for Group Pavilion Replacement :	\$1,200,000	\$1,511,625	\$877,750	\$821,9
02 - New Park Development				
ommunity Park New Development	\$5,900,000	\$5,610,000	\$1,147,865	\$1,072,5
anyon's District Park New Park Development	\$12,000,000	\$44,983,740	\$41,096,559	\$18,742,6
ubtotal for New Park Development :	\$17,900,000	\$50,593,740	\$42,244,424	\$19,815,2
02 - Parking Lot Lighting Replacement				
cean Inlet Park Street and Parking Lot Light Replacement	\$84,000	\$84,000	\$10,870	\$9,6
upiter Farms Parking Lot Light Replacement	\$60,000	\$60,075	\$60,075	\$60,0
upiter Beach Park Parking Lot Light Replacement	\$250,000	\$300,135	\$451	\$4
cean Reef Park Parking Lot Light Replacement	\$250,000	\$267,500	\$267,500	\$267,1
aloosa Park Light Replacement	\$200,000	\$254,880	\$27,713	\$24,2
arlin Park Parking Lot Light Replacement	\$200,000	\$242,352	\$242,352	\$19,4
uttonwood Parking Lot Light Replacement	\$87,000	\$89,745	\$89,745	\$89,7
keeheelee Park Street and Parking Lot Light Replacement	\$350,000	\$655,312	\$43,835	\$37,1
est Boynton Parking Lot Light Replacement	\$285,000	\$367,006	\$19,596	\$18,1
orikami Park Light Replacement	\$144,000	\$188,092	\$24,652	\$21,1
oneer Park Light Replacement	\$60,000	\$128,600	\$128,601	\$2
ASCR Street and Parking Lot Light Replacement	\$540,000	\$716,509	\$1,450	\$1,4
toort offort and I arking Lot Light replacement				• ,





Description	Original Budget	Amended Budget	Committed Costs	Expended Costs
Parks a	nd Recreation			
P02 - Parking Lot Lighting Replacement				
laverhill Park Parking Lot Light Replacement	\$200,000	\$238,000	\$127,410	\$24,17
Oyer Park Street and Parking Lot Light Replacement	\$192,000	\$257,252	\$1,083	\$1,08
Subtotal for Parking Lot Lighting Replacement :	\$3,202,000	\$4,244,402	\$1,046,133	\$575,00
P06 - Playground Replacement				
IPP Osborne Boundless Playground Surface Replacement	\$175,000	\$166,839	\$166,839	\$166,83
Playground Replacement Countywide FY17	\$398,750	\$520,262	\$520,262	\$520,26
Vest Boynton Park Playground Surface Replacement	\$85,000	\$85,000	\$85,000	\$85,00
ake Lytal Park Activity Building Playground Replacement	\$77,750	\$69,802	\$69,802	\$69,80
Playground Replacement Countywide FY18	\$812,000	\$2,694,764	\$1,206,741	\$1,206,74
Playground Replacement Countywide FY19	\$421,500	\$420,750	\$17,222	\$17,22
Vest Boynton Skate Park Repair and Renovation	\$150,000	\$150,000	\$150,000	\$150,00
BASCR Boundless Playground Surface Replacement	\$100,000	\$82,256	\$82,256	\$82,25
imestone Creek ADA Playground Surface Replacement	\$40,000	\$15,984	\$15,984	\$15,98
Subtotal for Playground Replacement :	\$2,260,000	\$4,205,657	\$2,314,106	\$2,314,10
08 - Public Building Repair Replacement & Expansion				
Sunset Cove Amphitheater Sound System Replacement	\$150,000	\$3,330	\$3,330	\$3,33
BE Barn Painting and Rust Treatment	\$250,000	\$204,678	\$204,678	\$204,67
BE Sound System Replacement	\$120,000	\$113,455	\$113,455	\$113,45
Ocean Rescue Wooden Guard Tower Repair and Renovation	\$100,000	\$85,488	\$85,488	\$85,48
PP Triplex Building Replacement	\$780,000	\$875,160	\$133,805	\$110,58
Dubois Park Var Historic Building Repair and Renovation	\$2,000,000	\$2,244,000	\$372,968	\$333,33
ake Lytal Multipurpose Complex Building Replacement	\$780,000	\$957,515	\$1,442	\$1,44
ake Lytal Softball Complex Building Replacement	\$780,000	\$957,515	\$14,527	\$14,52
Dkeeheelee Park Soccer Complex Building Replacement	\$780,000	\$957,515	\$1,442	\$1,44
ake Ida Park Maintenance Building Replacement	\$500,000	\$605,880	\$911	\$9
ake Lytal Park Maintenance Building Replacement	\$500,000	\$605,880	\$911	\$91
Pinewoods Park Athletic Complex Building Replacement	\$780,000	\$983,770	\$1,623	\$1,62
Ocean Inlet Park and Marina Renovation and Expansion	\$5,000,000	\$11,108,000	\$2,295,599	\$2,140,12
PP Parks Division Office Building Addition	\$2,500,000	\$3,169,650	\$3,029	\$3,02
Caloosa Park Var Building Renovation and Replacement	\$780,000	\$1,066,124	\$2,158	\$2,15
Canal Point Community Center Building Replacement	\$500,000	\$667,590	\$1,351	\$1,35
Carlin Park Maintenance Building Replacement	\$500,000	\$667,590	\$1,351	\$1,35
Oubois Park Maintenance Building Replacement	\$500,000	\$667,590	\$1,351 \$1,351	\$1,35
Vest Delray Regional Park Maintenance Building Replacement PP Maintenance Compound Var Building Replacement	\$500,000	\$667,590	\$1,351 \$1,740	\$1,35 \$1,74
PP Maintenance Compound var Building Replacement Sandalfoot Cove Park Athletic Complex Building Replacement	\$0	\$2,737,680	\$1,749	\$1,74
	\$0	\$1,064,329	\$680	\$68
PP Campground Var Building Replacement	\$750,000	\$1,026,630 \$1,46,670	\$3,106 \$146,670	\$3,10 \$146.63
sunset Cove Amphitheater Stage Renovations Subtotal for Public Building Repair Replacement & Expansion:	<i>\$0</i> \$18,550,000	<i>\$146,670</i> \$31,583,629	\$146,670 \$3,392,976	<i>\$146,67</i> \$3,174,65
R02 - Restroom Replacement	, ,			
Kreusler Park Restroom Replacement-	\$200,000	\$88,485	\$88,485	\$88,48
Canal Point Restroom Replacement	\$270,000	\$323,248	\$486	\$48
ohn Stretch Pavilion Restroom Replacement	\$270,000	\$323,248	\$486	\$48
uno Park Restroom Replacement	\$270,000	\$323,248	\$486	\$48
•	,	*, -	\$486	***



Description	Original Budget	Amended Budget	Committed Costs	Expended Costs
	Parks and Recreation			
R02 - Restroom Replacement				
PP Var Restroom Replacement	\$810,000	\$1,019,449	\$1,682	\$1,68
arlin Park East Restroom Replacement	\$270,000	\$349,166	\$576	\$57
PP Nursery Restroom Replacement	\$270,000	\$358,255	\$725	\$72
PP Daycamp Restroom Replacement	\$270,000	\$358,255	\$725	\$7
PP Restroom Number 10 Replacement	\$270,000	\$358,255	\$725	\$7
/est Jupiter Park Restroom Replacement with Storage	\$250,000	\$333,795	\$676	\$6
uncan Padget Park Restroom Replacement	\$270,000	\$367,343	\$1,111	\$1,1
subtotal for Restroom Replacement :	\$3,690,000	\$4,525,995	\$96,647	\$96,6
02 - Sanitary Sewer/Septic Systems				
anal Point Community Center Septic System Replacement	\$50,000	\$35,647	\$35,647	\$35,6
oxahatchee Groves Septic System Replacement	\$50,000	\$49,702	\$49,702	\$49,7
ake Ida West Park Septic System Replacement	\$150,000	\$89,651	\$89,651	\$89,6
uno Park Septic System Replacement	\$50,000	\$929,016	\$769,163	\$107,3
upiter Farms Park Septic System Replacement	\$50,000	\$36,555	\$36,555	\$36,5
keeheelee Caretaker Septic System Replacement	\$50,000	\$14,680	\$14,680	\$14,6
riangle Park Septic System Replacement	\$50,000	\$20,023	\$20,023	\$20,0
aloosa Park Septic System Replacement	\$100,000	\$63,216	\$63,216	\$63,2
ulfstream Park Septic System Replacement	\$100,000	\$100,000	\$65,444	\$56,1
uncan Padget Maintenance Office Septic System Replacement	\$50,000	\$5,747	\$5,747	\$5,7
orikami Park Septic System Replacement	\$150,000	\$159,500	\$45,169	\$30,1
ake Lytal Park Septic System Replacement	\$50,000	\$90	\$90	\$
eterans Park Irrigation Well Replacement	\$50,000	\$24,262	\$24,262	\$24,2
ubtotal for Sanitary Sewer/Septic Systems :	\$950,000	\$1,528,089	\$1,219,347	\$533,2
10 - Sport Court Replacement/ Resurfacing				
averhill Park Racquetball Court Replacement	\$270,000	\$302,940	\$42,867	\$33,3
abana Colony Basketball Court Resurfacing	\$12,000	\$12,000	\$12,000	\$12,0
/est Jupiter Park Basketball Court Resurfacing	\$20,000	\$20,000	\$20,000	\$20,0
aloosa Park Racquetball Court Replacement	\$810,000	\$810,000	\$715,837	\$519,4
ake Lytal Park Racquetball Court Replacement	\$270,000	\$323,248	\$40,041	\$33,2
uncan Padget Park Racquetball Court Replacement	\$135,000	\$0	\$0	
ubtotal for Sport Court Replacement/ Resurfacing :	\$1,517,000	\$1,468,188	\$830,745	\$618,0
12 - Sports Lighting Replacement				
ports Lighting Replacement Countywide FY17	\$4,200,000	\$4,200,000	\$4,200,000	\$4,200,0
ports Lighting Replacement Countywide FY18	\$1,200,000	\$393,298	\$393,298	\$393,2
ports Lighting Replacement Countywide FY19	\$200,000	\$21,034	\$21,034	\$21,0
ports Lighting Replacement Countywide FY20	\$1,300,000	\$827,659	\$827,659	\$827,6
ports Lighting Replacement Countywide FY21	\$4,050,000	\$2,845,859	\$2,845,859	\$2,845,8
ports Lighting Replacement Countywide FY22	\$900,000	\$240,881	\$240,881	\$240,8
ubtotal for Sports Lighting Replacement :	\$11,850,000	\$8,528,731	\$8,528,731	\$8,528,7
90 - Department Reserves				
arks Department Reserves	\$0	\$1,421,238	\$0	
Subtotal for Department Reserves :	\$0	\$1,421,238	\$0	
otal for Parks and Recreation:	\$117,559,050	\$231,483,370	\$119,655,648	\$54,047,9



Appropriated - Detailed

Description	Original Budget	Amended Budget	Committed Costs	Expended Costs
	Program			
Z90 - Department Reserves				
Program Reserves	\$0	\$0	\$0	\$0
Subtotal for Department Reserves :	\$0	\$0	\$0	\$0
Total for Program:	\$0	\$0	\$0	\$0
Grand Totals:	\$658,881,374	\$873,585,685	\$426,575,073	\$336,865,714



FY 2017 Projects

Project Name	Category
	Engineering

Started Projects

Lake Osborne Dr. over Lake Bass CanalBridge ModificationsPalm Beach Lakes Blvd over FEC R/RBridge ModificationsSmith Sundy Rd. over LWDD Lat. 33 CanalBridge Modifications

CR 880 Canal Bank Stabilization CR 880 Canal Bank Stabilization

Brown's Farms Road Resurfacing
CR 880 Resurfacing
Sections of Clint Moore Road Striping
Sections of Congress Avenue Striping
Sections of Gateway Blvd. Striping

Sections of Hagen Ranch Road Striping
Sections of Jog Road Striping
Sections of Military Trail Striping
Sections of Old Dixie Hwy. Striping
Sections of Palm Beach Lakes Blvd. Striping
Sections of Seacrest Blvd. Striping

Future Projects

None

Completed Projects

Sections of Kirk Road Drainage (Pipe Replacements)

CR A1A from Donald Ross Rd. to Marcinski

Gun Club Rd. from Jog Rd. to Congress Ave.

Haverhill Rd.from Okeechobee Blvd. to Roebuck Rd.

Lantana Rd. from west of SR7 to Turnpike

Military Trail from PGA Blvd. to Donald Ross Rd.

Woolbright Road from Military Trail to Lawrence Road

Resurfacing

Resurfacing

Kudza Rd. over LWDD Lat. 8 CanalBridge ReplacementsPrairie Rd. over LWDD Lat. 8 CanalBridge Replacements



FY 2017 Projects

Project Name Category

Facilities Development & Operations

Started Projects

Countywide ADA Renovations General Government Facilities

Housing Units for Homeless, Extremely Low Income, & Low Income

Courthouse Electronics System R&R/Command Center

Judicial

Evidence Building

Headquarters R&R

Sheriff - FDO

Sheriff - FDO

Main Detention Center Electronics Sheriff - FDO

Future Projects

None

Completed Projects

Countywide Radio Replacement General Government Facilities

Radios Replacement Sheriff

Parks and Recreation

Started Projects

Lake Lytal Pool Facility Replacement Aquatic Facility Repair and Replacement

Community Park New Development (Paulette Burdick Park)

West Boynton Park Athletic Field Renovation (FY18 & 23 - Transfer 18-07)

Buttonwood Park Athletic Field Renovation (FY21 & 23 - Transfer #18-07)

Athletic Field Renovations

Future Projects

None

Completed Projects

Sunset Cove Amphitheater Sound System Replacement Public Building Repair Replacement and Expansion

 JPP Osborne Boundless Playground Surface Replacement
 Playground Replacement

 West Boynton Park Playground Surface Replacement
 Playground Replacement

 Vrougler Park Postroom Poplacement
 Postroom Poplacement

Kreusler Park Restroom Replacement

Lake Lytal Park Activity Building Playground Replacement

Playground Replacement

Playground Replacement

Canal Point Community Center Septic System Replacement

Sanitary Sewer and Septic System Replacement

Playground Replacement - Countywide FY 17 Playground Replacement

Therapeutic Recreation Pool Resurfacing Aquatic Facility Repair and Replacement

Sports Field Lighting Replacement - Countywide FY17 Sports Lighting Replacement

Loxahatchee Groves Septic System Replacement
Santaluces Pool Facility Renovation
Sanitary Sewer and Septic System Replacement
Aquatic Facility Repair and Replacement



FY 2018 Projects

	Project Name	Category
	Engineering	
Started	Projects	
	Sections of Randolph Siding Rd.	Drainage (Pipe Replacements)
	Various other locations Countywide	Drainage (Pipe Replacements)
	Video Detection (80 +/- intersection)	Signals and Signal Systems
	Street Lighting LED replacements - Countywide	Street Lighting
	Sections of 10th Avenue North	Striping
	Sections of 45th Street	Striping
	Sections of Australian Avenue	Striping
	Sections of Belvedere Road	Striping
	Sections of Haverhill Road	Striping
	Sections of Hypoluxo Road	Striping
	Sections of Indiantown Road Striping	Striping
	Sections of Lyons Road	Striping
	Sections of Okeechobee Blvd.	Striping
	Sections of Summit Blvd.	Striping
	Sections of Yamato Road	Striping
	Boynton Beach Blvd. & Seacrest Blvd.	Signals and Signal Systems
	Belvedere Rd over E-3 canal	Bridge Replacements
		- ·

Bridge Replacements

Striping

Future Projects

None

Prosperity Farms Rd. over SFWMD C-17 Canal

Sections of Lantana Road



FY 2018 Projects

F	Project Name	Category
mplet	ed Projects	
C	Dkeechobee Blvd. from Sem. Pratt Whitney Rd to Royal Palm Beach Blvd.	Resurfacing
F	Pratt Whitney Rd. from Indiantown Rd. to north County line	Resurfacing
C	Cannon Gate (residential roads)	Resurfacing
N	Northlake Blvd. from Military Trail to Beeline Hwy.	Resurfacing
	Ouda Extension from C.R. 880 to Gator Blvd.	Resurfacing
C	Old Boynton Rd. from Knuth Rd. to Congress Ave.	Resurfacing
C	Congress Ave. from Lake Ida Rd. to Summit Dr.	Resurfacing
C	Congress Ave. from Miner Rd. to south of Hypoluxo Rd.	Resurfacing
C	Community Dr. from Haverhill Rd. to Military Trail	Resurfacing
N	Military Trail from County Line to Palmetto Park Rd	Resurfacing
F	Randolph Siding Rd. from 110th to Jupiter Farms Rd.	Resurfacing
S	Sam Center Rd. from C.R. 880 to Gator Blvd.	Resurfacing
S	Summit Blvd from Military Tr to Congress Ave.	Resurfacing
G	Golf Road from Military Trail to Congress Ave.	Resurfacing
N	Military Tr. from Hypoluxo Rd. to Lake Worth Rd.	Resurfacing
S	Sections of Indiantown Road Pipe	Drainage (Pipe Replacements)
L	awrence Rd. from Boynton Beach Blvd. to Lantana Rd.	Resurfacing
S	School Zone System Upgrade	Signals and Signal Systems
E	Blue Heron Blvd. & Riviera FS # 2	Signals and Signal Systems
Н	Hood Road from Briarlake Dr. to W. of Turnpike	Pathways
V	Nabasso Dr. over LWDD Lat. 2 Canal	Bridge Replacements
S	Sections of Palmetto Park Road	Striping

Facilities Development & Operations

Started Projects

Detention Center Facilities R/R (Phases 3-5)

Sheriff - FDO

Four Points General Government Facilities

Future Projects

None

Completed Projects

Vehicle Replacement Sheriff

Parks and Recreation

Started Projects

Ocean Inlet Park and Marina Renovation Public Building Repair Replacement and Expansion

Beach Access Dune Crossover and Dock Repair and Replacement Bridge or Boardwalk Replacement

Bert Winters Park Redevelopment Existing Park Redevelopment or Expansion

Playground Replacement - Countywide FY18 Playground Replacement

Juno Park Septic System Replacement Sanitary Sewer and Septic System Replacement



FY 2018 Projects

Project Name

Completed Projects

Triangle Park Septic System Replacement Veterans Park Irrigation Well Replacement

BASCR Dog Park Pathway Repairs

BASCR Pathway Repairs

Cabana Colony Pathway Repairs Caloosa Park Pathway Repairs Dyer Park Pathway Repairs Glades Pioneer Pathway Repairs

JPP Pathway Repairs

Lake Ida Dog Park Pathway Repairs

Okeeheelee Nature Center Pathway Repairs

Okeeheelee North Pathway Repairs

Dubois Park Pedestrian Bridge Deck Replacement Cabana Colony Basketball Court Resurfacing

West Boynton Skate Park Repair and Renovation

JBE Sound System Replacement
Jupiter Island Pavilion Replacement

BASCR Nature Trail Boardwalk Replacement
Jupiter Farms Park Septic System Replacement
Sports Field Lighting Replacement - Countywide FY18

JBE Barn Painting and Rust Treatment

Ocean Rescue Wooden Guard Tower Repair and Renovation

Lake Ida West Park Septic System Replacement
Okeeheelee Caretaker Septic System Replacement

Category

Sanitary Sewer and Septic System Replacement Sanitary Sewer and Septic System Replacement

Asphalt Paving and Striping

Bridge or Boardwalk Replacement

Sport Court Replacement and Resurfacing

Playground Replacement

Public Building Repair Replacement and Expansion

Group Pavilion Replacement Bridge or Boardwalk Replacement

Sanitary Sewer and Septic System Replacement

Sports Lighting Replacement

Public Building Repair Replacement and Expansion Public Building Repair Replacement and Expansion Sanitary Sewer and Septic System Replacement Sanitary Sewer and Septic System Replacement

Future Projects



FY 2019 Projects

Project Name	Category
	Engineering

Started Projects

SR-7 (Whitehorse Dr. to Hypoluxo Rd.)

CR 880 (Old SR 80) Over C-51 Canal

Florida Mango Rd. over LWDD Lat. 8 Canal

Street Lighting LED replacements - Countywide FY19

Street Lighting LED replacements - Street Lighting

Congress Ave. over PBC Lat. 2 Canal Bridge Replacements
Congress Ave. over LWDD Lat. 24 Canal Bridge Replacements
Sam Senter Rd. over Ocean Canal (SFWMD Lat. 13 Canal) Bridge Replacements

A1A from US1 to Donald Ross

Lantana Rd from I-95 to US-1

Resurfacing

Future Projects

Belvedere Homes Street Lighting

Completed Projects

Northtree (residential roads) Resurfacing Jog Road from Lake Ida Rd to Boynton Beach Blvd Resurfacing Pinehurst Dr. from Lake Worth Rd. to Forest Hill Blvd. Resurfacing Frederick Small Rd from Central Blvd. to Military Trail Resurfacing Frederick Small Rd. from Military Trail to Palmwood Rd. Resurfacing SW 18th St. from SR7 to Boca Rio Rd. Resurfacing Jog Rd. from Summit Blvd to Gun Club Rd. Resurfacing Woolbright Rd. from Lawrence Rd to Congress Ave. Resurfacing

Facilities Development & Operations

Sheriff - FDO

Started Projects

Animal Care & Control General Government Facilities
Central County Housing Resource Center Housing

Lake Worth West Substation

Future Projects

None

Completed Projects



FY 2019 Projects

Project Name	Category
	Parks and Recreation

Started Projects

Aqua Crest Aquatic Complex Major Renovation and Reconstruction Ocean Inlet Park Street/Parking Lot Lighting Replacement LED Lights West Boynton Parking Lot Light Replacement (Transfer #19-02) Playground Replacement - Countywide FY19 Aquatic Facility Repair and Replacement Parking Lot Lighting Replacement Parking Lot Lighting Replacement Playground Replacement

Future Projects

None

Completed Projects

Seminole Palms Pathways (Asphalt)
West Jupiter Park Basketball Court Resurfacing
Limestone Creek ADA Playground Surface Replacement
Seminole Palms Parking Lot - Striping
Ocean Inlet Pathways (Asphalt)
West Boynton Park Parking Lot - Striping
South Bay Park - Pathway Repairs
South Inlet Parking Lot - Striping
Veterans Memorial Park Parking Lot - Striping
BASCR Boundless Playground Surface Replacement
Okeeheelee North Roadways
Jupiter Farms Park Street/Parking Lot Lighting Replacement LED Lights
Sports Field Lighting Replacement - FY19

Asphalt Paving & Striping
Sport Court Replacement/Resurfacing
Playground Replacement
Asphalt Paving & Striping
Playground Replacement
Asphalt Paving & Striping
Playground Replacement
Sports Lighting Replacement



FY 2020 Projects

Project Name	Category
	Engineering

Started Projects

6th Ave. So. over Lake Osborne (LWDD E-4 Canal)(S Br/ East bound)

Bridge Replacements

Florida Mango Rd. over LWDD Lat. 9 Canal

Bridge Replacements

Congress Avenue at Palm Beach Lakes Blvd. (FY21&23 - Transfer #20-02)

Drainage Improvements

Drainage Improvements

Sections of Lawrence Road

Striping
Sections of Donald Ross Road

Striping
Sections of Donald Ross Road

Striping
Sections of Donald Ross Road

Striping

Boca Rio Rd. from S.W. 18th St. to Glades Rd.

Countywide Street Lighting FY20 (frmly Boca Chase Drive (Cain Blvd. to 102 Way

Street Lighting

South)

Future Projects

San Castle Street Lighting
Sections of Lake Ida Road Striping

Completed Projects

Okeechobee Blvd from Royal Palm Beach Blvd. to Wildcat Way
Resurfacing
High Ridge Road from Hypoluxo Rd to Lake Osbourne Dr
Resurfacing
Central Blvd. from Indian Creek Parkway to Indiantown Rd.
Resurfacing
Lyons Rd from Hillsboro Canal to Boca Lago Blvd.
Resurfacing
Prosperity Farms Rd. from Northlake Blvd. to Alamanda Dr.
Resurfacing
Alexander Run from Randolph Siding Rd. to Indiantown Rd. (Transfer #20-12)
Resurfacing
Lake Ida Rd from Congress Ave to Swinton Ave.
Resurfacing

Facilities Development & Operations

Started Projects

South County Admin Complex Redevelopment General Government Facilities

Future Projects

None

Completed Projects



FY 2020 Projects

Project Name	Category
	Parks and Recreation

Started Projects

Dyer Park Athletic Field Renovation
Caloosa Park Athletic Field Renovation

JPP Athletic Field Renovation

Loggers Run Park Athletic Field Renovation Samuel Friedland District Park Expansion

JPP Boat Ramp Replacement Countywide Fencing Replacement

Duncan Padget Maintenance Office Septic System Replacement

JPP Triplex Building Replacement

Westgate Park Restroom and Athletic Field Renovation Dubois Park Var Historic Building Repair and Renovation

Gulfstream Park Septic System Replacement Caloosa Park Racquetball Court Replacement

Future Projects

None

Completed Projects

Santaluces Pathway Repairs West Boynton Park Pathway (Asphalt)

Veterans Park Pathway Repairs
John Stretch Roadway Repairs

Caloosa Park Septic System Replacement

Lake Biwa Pavilion Replacement

Sports Lighting Replacement Countywide FY20

Athletic Field Renovations

Athletic Field Renovations

Athletic Field Renovations

Athletic Field Renovations

Existing Park Redevelopment or Expansion

Fresh Water Boat Ramps

Fencing Replacement

Sanitary Sewer and Septic System Replacement

Public Building Repair Replacement and Expansion

Existing Park Redevelopment or Expansion

Public Building Repair Replacement and Expansion Sanitary Sewer and Septic System Replacement

Sport Court Replacement and Resurfacing

Asphalt Paving and Striping Asphalt Paving and Striping Asphalt Paving and Striping Asphalt Paving and Striping

Sanitary Sewer and Septic System Replacement

Group Pavilion Replacement Sports Lighting Replacement



FY 2021 Projects

Project Name	Category
	Engineering

Started Projects

Australian Ave. from Banyan St. to 45th St. **Drainage Improvements**

Belvedere Road canal piping and sidewalk addition (62nd Dr. N. to Haverhill park) **Pathways**

Le Chalet Blvd. & Military Trail Signals and Signal Systems Hypoluxo Road & Military Trail Signals and Signal Systems

Jupiter Beach Rd. over Branch of ICWW (934125) **Bridge Replacements**

Countywide Street Lighting FY21 (frmly Military Trail (Lake Worth to Clint Moore) Street Lighting Garden Rd. from Bee Line Hwy. to Investment Ln. Resurfacing

Haverhill Rd from Lake Worth Road to 10th Ave. **Drainage Improvements**

Congress Ave. from Palm Beach Lakes to 45th St. Resurfacing

SR-7 High Mast Towers Rehab (Hypoluxo to N. of Lake Worth Rd.) Street Lighting **Bridge Replacements**

Corkscrew Blvd. over SFWMD Miami Canal (934502)

Future Projects

Atlantic Avenue & Hamlet Drive Signals and Signal Systems 45th Street (Military Tr. to Broadway) Signals and Signal Systems

Southern Blvd. Pines / Wallis Rd. west Street Lighting

Completed Projects

Old Boynton & Military Trail Signals and Signal Systems Davis Road from Melaleuca Ln. to Lake Worth Rd. Resurfacing

Donald Ross Rd. over Cypress Creek (N Br) (934128) **Bridge Modifications**

Bridge Modifications Donald Ross Rd. over Cypress Creek (S Br) (934129)

Hatton Hwy. from Gator Blvd. to State Rd 80 Resurfacing Curlee Rd. from State Rd 80 to West Sugar House Rd. Resurfacing

Hypoluxo Rd. from Military Trail to U.S. 1 Resurfacing Belvedere Rd. from Benoist Farms to Jog Rd. Resurfacing El Clair Ranch Rd from Lake Ida Rd. to Woolbright Rd. Resurfacing

Crestwood Blvd. from Folsom Rd. to Okeechobee Blvd. Resurfacing Folsom Rd from Crestwood Blvd. to Okeechobee Blvd. Resurfacing Lantana Rd. from Fla. Turnpike to Hagen Ranch Rd Resurfacing

Woolbright Rd. from Congress Ave to Federal Hwy. Resurfacing Seacrest Blvd from Gulfstream Blvd. to Hypoluxo Rd. Resurfacing

Facilities Development & Operations

Started Projects

None

Future Projects

None

Completed Projects



FY 2021 Projects

Project Name	Category
	Parks and Recreation

Started Projects

Okeeheelee Park South Expansion

Canyon District Park

Ocean Reef Park Parking Lot Light Replacement

Caloosa Park Light Replacement

Lake Lytal Park Septic System Replacement

Carlin Park Parking Lot Light Replacement

Sunset Cove Pavilion Replacement

Carlin Beach Pavilion Replacement

JPP Center Drive Pavilion Replacement

Buttonwood Parking Lot Light Replacement

Glades Pioneer Park Athletic Field Renovation

Duncan Padgett Park Picnic Area Improvements

Morikami Park Septic System Replacement

Lake Lytal Park Racquetball Court Replacement

BASCR Boat Ramp Replacement

Future Projects

Lake Lytal Multipurpose Complex Building Replacement

Lake Lytal Softball Complex Building Replacement

Okeeheelee Park Soccer Complex Building Replacement

Lake Ida Park Maintenance Building Replacement

Lake Lytal Park Maintenance Building Replacement

Canal Point Restroom Replacement

John Stretch Pavilion Restroom Replacement

Juno Park Restroom Replacement

Triangle Park Restroom Replacement

Jupiter Beach Park Parking Lot Light Replacement

Completed Projects (*Note Removed from Project Plan)

*Duncan Padget Park Racquetball Court Replacement Glades Pioneer Park Asphalt Repair and Expansion

Sunset Cove Amphitheater Stage Renovations

Countywide Picnic Shelter Replacement

Sports Lighting Replacement Countywide FY21

South Bay RV Campground Electrical Upgrade

Existing Park Redevelopment or Expansion

New Park Development

Parking Lot Lighting Replacement

Parking Lot Lighting Replacement

Sanitary Sewer and Septic System Replacement

Parking Lot Lighting Replacement

Group Pavilion Replacement

Group Pavilion Replacement

Group Pavilion Replacement

Parking Lot Lighting Replacement

Athletic Field Renovations

Group Pavilion Replacement

Sanitary Sewer and Septic System Replacement

Sport Court Replacement and Resurfacing

Fresh Water Boat Ramps

Public Building Repair Replacement and Expansion

Restroom Replacement

Restroom Replacement

Restroom Replacement

Restroom Replacement

Parking Lot Lighting Replacement

Sport Court Replacement and Resurfacing

Asphalt Paving and Striping

Public Building Repair Replacement and Expansion

Group Pavilion Replacement

Sports Lighting Replacement

Existing Park Redevelopment or Expansion



FY 2022 Projects

Project Name	Category
	Engineering

Signals and Signal Systems

Signals and Signal Systems

Belvedere Rd. Canal Piping

Bridge Modifications

Bridge Modifications

Bridge Modifications

Bridge Replacements

Drainage Improvements

Drainage Improvements

Resurfacing

Street Lighting

Street Lighting

Striping

Resurfacing

Striping

Started Projects

Palmetto Park Rd. from Glades Rd. to Crawford Blvd. Resurfacing Westgate Ave. from Military Trail to Congress Ave. Resurfacing

Summit Blvd. & Haverhill Road Lantana Road & Congress Avenue Barwick Rd. over LWDD Lat. 30 Canal CR-700 over SFWMD L-13 Canal

CR-880 over SFWMD L-14 Canal @ 6 Mile Bend

Belvedere Rd. Canal Piping Summit Blvd. over C-51 Canal

Lantana Rd. from Hagen Ranch Rd. to I-95 Seminole Colony east (Okeechobee/Military) Seminole Colony west (Okeechobee/Military)

Sections of Woolbright Road

Countywide Street Lighting FY22 (frmly Okeechobee Blvd. (Turnpike to WPB City Limits)

Future Projects

Boynton Beach Blvd. & Military Trail Signals and Signal Systems SR 7 (Glades to SW 18th Avenue) Signals and Signal Systems

Limestone Creek
Sections of Linton Blvd.

Completed Projects (*Note Removed from Project Plan)

Military Trail from Palmetto Park Rd to Clint Moore Rd.

*Clint Moore Rd. over LWDD E-4 Canal Bridge Modifications

Center St. from Old Dixie Highway to Alt. A1A **Pathways** Prosperity Farms Rd. from Hood Rd. to Donald Ross Rd. Resurfacing Sandy Run Rd. from 120th Place N. to Jupiter Farms Rd. Resurfacing S.W. 8th St. from S.W. 65th Ave. to Boca Rio Rd. Resurfacing Jog Rd. from Linton Blvd to Lake Ida Rd Resurfacing 10Th Ave N. from Pinehurst Dr. to Haverhill Rd. Resurfacing Jog Rd. from Glades Rd. to Yamato Rd. Resurfacing Palm Beach Lakes Blvd. from I-95 to U.S. 1 Resurfacing Belvedere Rd. from Jog Rd. to Haverhill Rd. Resurfacing Palm Beach Lakes Blvd. from Okeechobee Blvd. to I-95 Resurfacing Pipers Glen Blvd. from Jog Rd. to Military Trail Resurfacing Fla Mango Rd. from Belvedere Rd. to N. of Old Okeechobee Rd. Resurfacing



FY 2022 Projects

Project Name	Category
	Facilities Development & Operations

Started Projects

Government Center Renewal/Replacement
PBSO District 1 Substation and Marine Unit
Courthouse Buildout and Renovations

Public Safety Equipment

Sheriff - FDO Judicial Sheriff

General Government Facilities

Future Projects

None

Completed Projects (*Note Removed from Project Plan)

*Judicial Partners Records Warehouse Judicial

*North County Substation Sheriff - FDO
In car cameras Sheriff

Parks and Recreation

Started Projects

Haverhill Park Raquetball Court Replacement (FY22 - Transfer #19-02 & 19-06)

Morikami Park Light Replacement Okeeheelee Park Street and Parking Lot Light Replacement

Countywide Park Roadway and Parking Lot Striping
Caloosa Park Roadway Repairs

Pioneer Park Light Replacement

Future Projects

JPP Var Restroom Replacement

Pinewoods Park Athletic Complex Building Replacement

Okeeheelee Park Ski Lake Boat Ramp Replacement Carlin Park East Restroom Replacement

Ocean Inlet Roadway Repairs

Restroom Replacement

Public Building Repair Replacement and Expansion

Sport Court Replacement and Resurfacing

Parking Lot Lighting Replacement

Parking Lot Lighting Replacement

Parking Lot Lighting Replacement

Asphalt Paving and Striping

Asphalt Paving and Striping

Fresh Water Boat Ramps Restroom Replacement Asphalt Paving and Striping

Completed Projects(*Note Removed from Project Plan)

Okeeheelee North Parking Lot Repairs Burt Reynolds Parking Lot Repairs Lake Ida 4th Roadway Repairs Triangle Park Parking Lot Repairs

Sports Lighting Replacement Countywide FY22

*Acreage Community Park Recreation Center(Transfer to T203)

Asphalt Paving and Striping Asphalt Paving and Striping

Asphalt Paving and Striping
Asphalt Paving and Striping

Sports Lighting Replacement

Existing Park Redevelopment or Expansion



FY 2023 Projects

Project Name	Category
	Engineering

Started Projects

Haverhill Rd. from Roebuck Rd. to 45th St.

Resurfacing
10Th Ave N. from Congress Ave. to I-95

Australian Ave. from 45th St. to Blue Heron Blvd.

Cresthaven Blvd. from Jog Rd. to Military Trail.

Resurfacing

Donald Ross Road & Military Trail

Cascades Isle Blvd. & Jog Road

Signals and Signal Systems

15th Street & Tamarind Avenue

East Ocean Ave over Hypoluxo Island Lagoon

Countywide Street Lighting FY 23 (frmly Lyons Rd (Lantana to Boynton Beach Blvd)

Signals and Signal Systems

Bridge Modifications

Street Lighting

Duda Rd. over SFWMD Lat. 14 Canal (Hillsboro Canal) (934519)

Bridge Replacements

Future Projects

Orange Blvd. from Seminole Pratt Whitney to Royal Palm Beach Blvd.

Orange Blvd. from Seminole Pratt Whitney Rd. to Coconut Rd.

Kirk Rd. from Meleleuca Ln. to Purdy Ln.

Resurfacing

Resurfacing

Old Dixie Hwy. from Alt A-1-A to County Line Rd.

Tabit Rd. from Dead End to N.W. Ave G

Indian / Scott / Spafford from Okeechobee Blvd. to Gardinia Ave.

Resurfacing
Resurfacing

Boynton Beach Blvd. (SR7 to I-95) Signals and Signal Systems

Ranch Haven/Laura Lane Street Lighting

Completed Projects (*Note Removed from Project Plan)

*Rodgers Rd. from County line to E 1.5 miles. Resurfacing Eldorado Dr. from Pee Hokey Dr. to Muck City Rd. Resurfacing Seville St. from Pee Hokey Dr. to Muck City Rd. Resurfacing Joe Louis Blvd. from Dead End to Muck City Rd. Resurfacing Rodgers Rd. from County line to Miami Canal Rd. Resurfacing Lake Ridge Blvd. from State Rd. 7 to Yamato Rd. Resurfacing Flavor Pict Rd. from Jog Rd. to Military Trail Resurfacing Old Boynton Rd. from Military Trail to Knuth Rd. Resurfacing Boca Del Mar (Powerline to Palmetto) Resurfacing Boca Chase Dr. from Waterberry Dr. to State Rd. 7 Resurfacing Congress Ave. from Okeechobee Blvd. to Palm Beach Lakes Blvd. Resurfacing



FY 2023 Projects

Project Name Category

Facilities Development & Operations

Started Projects

Countywide Buildings Renewal/Replacement General Government Facilities

Future Projects

Acreage Substation Sheriff - FDO

Completed Projects

None

Parks and Recreation

Started Projects

Acreage Community Park Expansion

North County Pool Facility Repairs and Renovation Haverhill Park Parking Lot Light Replacement

Dyer Park Parking Lot Repairs Burt Reynolds Roadway Repairs Dubois Park Parking Lot Repairs

Coconut Cove Waterpark Facility Repairs and Renovation

JPP Parks Division Office Building Addition

Future Projects

JPP Street and Parking Lot Light Replacement
BASCR Street and Parking Lot Light Replacement
Dyer Park Street and Parking Lot Light Replacement
Canal Point Community Center Building Replacement
Carlin Park Maintenance Building Replacement
Dubois Park Maintenance Building Replacement
Caloosa Park Var Building Renovation and Replacement
West Delray Regional Park Maintenance Building Replacement

JPP Nursery Restroom Replacement JPP Daycamp Restroom Replacement JPP Restroom Number 10 Replacement

West Jupiter Park Restroom Replacement with Storage

Parking Lot Lighting Replacement Parking Lot Lighting Replacement Parking Lot Lighting Replacement

Existing Park Redevelopment or Expansion

Aquatic Facility Repair and Replacement

Aquatic Facility Repair and Replacement

Parking Lot Lighting Replacement

Asphalt Paving and Striping

Asphalt Paving and Striping Asphalt Paving and Striping

Public Building Repair Replacement and Expansion Public Building Repair Replacement and Expansion

Public Building Repair Replacement and Expansion

Restroom Replacement Restroom Replacement Restroom Replacement Restroom Replacement

Completed Projects



FY 2024 Projects

Project Name	Category
Engineering	
tarted Projects	
Congress Ave. from Clint Moore Rd. to Lake Ida Rd.	Resurfacing
Muck City Rd. from S.R. 700 to State Market Rd.	Resurfacing
S.W. 18th St. from Boca Rio Rd. to Military Trail	Resurfacing
Seminole Manor (residential roads)	Resurfacing
Cam Estates (residential roads)	Resurfacing
Royal Palm Beach Blvd. from 40th St. to Persimmon Blvd.	Resurfacing
Jog Rd. from Forest Hill Blvd. to Summit Blvd.	Resurfacing
Ritta Rd. from Dead End to Corkscrew Blvd.	Resurfacing
Purdy Ln. from E-3 Canal to Kirk Rd.	Resurfacing
Blanchette Trail from Lake Worth Rd. to Arrowhead Dr.	Resurfacing
Pioneer Rd. from Dead End to Jog Rd.	Resurfacing
Countrywide Street Lighting FY24 (frmly Woolbright Road(Hagen Ranch Road to Knuth Road)	Street Lighting
uture Projects	
Okeechobee Blvd. & Military Trail	Signals and Signal Systems
Okeechobee Blvd. & Haverhill Road	Signals and Signal Systems
Forest Hill Blvd. (South Shore Blvd. to I-95)	Signals and Signal Systems
Mostly along US-1/Dixie Highway	Signals and Signal Systems
Atlantic Avenue & Military Trail	Signals and Signal Systems
W. Atlantic Avenue (Lyons Rd. to Congress Ave.)	Signals and Signal Systems
Pleasant Ridge	Street Lighting
Randolph Siding Rd. from 110th Ave to N to Jupiter Farms Rd.	Pathway
completed Projects	
Lakes of Boca Raton (residential roads)	Resurfacing
(o

Facilities Development & Operations

Started Projects

None

Future Projects

None

Completed Projects



FY 2024 Projects

Project Name	Category	
	Parks and Recreation	

Started Projects

None

Future Projects

Calypso Bay Waterpark Facility Repairs and Renovation JPP Campground Var Building Replacement Duncan Padget Park Restroom Replacement Aquatic Facility Repair and Replacement Public Building Repair Replacement and Expansion Restroom Replacement

Completed Projects



FY 2025 Projects

Project Name	Category	
Engineering		
arted Projects		
Lake Ida Rd. from Hagen Ranch Rd. to Congress Ave.	Resurfacing	
Old Dixie Hwy. from South County Line to Spanish River Blvd.	Resurfacing	
El Clair Ranch Rd. from Atlantic Ave. to Boynton Beach Blvd.	Resurfacing	
Bolles Canal Rd. from U.S. 27 to West 5 Miles	Resurfacing	
Judge Winnikoff Rd. from State Rd. 7 to Glades Rd.	Resurfacing	
Ponderosa Dr. from Judge Winnikoff Rd. to Glades Rd.	Resurfacing	
iture Projects		
Seminole Dr. from Lantana Rd. to Tallulah Rd.	Pathways	
Corkscrew Blvd. from County line to U.S. 27	Resurfacing	
Belvedere Rd. from Australian Ave. to U.S. 1	Resurfacing	
Hooker Hwy. from Harris Rd. to S.R. 715	Resurfacing	
Meleleuca Ln. from Military Trail to Davis Rd.	Resurfacing	
Lakeside Green/Willow Pond Rd. (residential roads)	Resurfacing	
Boat Ramp Rd. from C.R. 880 to East 1 mile	Resurfacing	
Forest Hill Park, Forest Manor, Nazarene Park(residential roads)	Resurfacing	
Harris Rd. from Hooker Hwy. to Teddar Rd.	Resurfacing	
Countywide Street Lighting FY25 (frmly Discretionary Projects - 438 lights)	Stree Lighting	

Completed Projects

None

Facilities Development & Operations

Started Projects

None

Future Projects

None

Completed Projects

None

Parks and Recreation

Started Projects

None

Future Projects

JPP Maintenance Compound Various Building Replacement Sandalfoot Cove Park Athletic Complex Building Replacement

Public Building Repair Replacement and Expansion Public Building Repair Replacement and Expansion

Completed Projects

PALM BEACH COUNTY INFRASTRUCTURE SALES TAX TYPE 3 TRANSFER PROJECT: Detention Center Facilities R/R (Phases 3-5) CATEGORY: Sheriff - FDO O019 PROJECT NO. DISTRICT NO.: 3/CW CONSTRUCTION DEPARTMENT: Facilities Dev. & Ops. DEPT. TRANSFER #: 25-02 OPERATING DEPARTMENT: Facilities Dev. & Ops. A Type 3 Transfer authorizes a transfer to and from the IST Program Reserves. Summary of Transfer Details: The IST Project Plan allocates \$47,802,000 for the phased renewal/replacement (R/R) of major building systems at the Main Detention Center (MDC) on Gun Club Road in unincorporated West Palm Beach. Only the West Tower remains to be completed, which will be a 4th and final phase rather than a 5th phase remaining as a result of project evolution. A balance of \$14,469,236 in IST funds remains for this purpose, in addition to \$2,296,939 of ad valorem funds, for a total of \$16,766,175. The complete scope of work that is the subject of a Guaranteed Maximum Price (GMP) contract and ready for BCC approval totals \$39,789,934, creating a deficit of \$23,023,759. A transfer from the IST Program Reserve is needed as additional funds slated for the facility in the IST Project Plan (Q020, Detention Facilities R/R (Phase 6) - Repurpose MDC Admissions/Court) will not become available until October 1, 2025. Delaying this work in wait for that future funding availability risks increased costs given market conditions (e.g., potential tariffs, inflation) and contractor remobilization. A companion Type 3 Transfer (FDO 25-03) is proceeding concurrently that would reduce the budget amount of Q020 in FY2026 in the same amount as this transfer from the IST Program Reserve, such that there would be no net fiscal impact to the Program Reserve or IST Project Plan. This Type 3 transfer will: Authorize transfer from IST Program Reserves to an Approved Project Budget. Authorize transfer from IST Program Reserves to a new Project Budget. ☐ Authorize transfer to Program Reserve from Departmental Reserve. ☐ Authorize transfer to Program Reserve from Approved Project Budget. Approved Project Budget: \$47.802.000 Amount to be increased/decreased: +\$23,023,759 Project Budget after this Transfer: \$70,825,759 Reserve Balance Before this Transfer: \$101,977,471 Reserve Balance After this Transfer \$78,953,712* Description of Timing Impacts to an Approved Project as a Result of this Transfer: The related scope of work will become positioned for an immediate commencement subject to BCC approval of same and the GMP contract. *Balance would be restored on October 1, 2025 subject to BCC approval of both this transfer and FDO 25-03. Recommended by Jacobs Project Management: PALM BEACH COUNTY Recommended by OFMB: Requested by Operating Dept.: Title: Title: Project Manager Date: 3/20/2025 Date: PALM BEACH COUNTY Recommended by IST Oversight Committee: Requested by Construction Dept.: Legal Sufficiency - CAO By: Same Date: Title:____ Title: Date: Date: Recommended by Administration: By: Title:_____ Date: Rev. 2/20/18

PALM BEACH COUNTY INFRASTRUCTURE SALES TAX TYPE 3 TRANSFER PROJECT: Detention Facilities R/R (Phase 6) – Repurpose MDC CATEGORY: Sheriff - FDO Admissions/Court PROJECT NO. O020 DISTRICT NO.: 3/CW CONSTRUCTION DEPARTMENT: Facilities Dev. & Ops. DEPT. TRANSFER #: 25-03 Facilities Dev. & Ops. OPERATING DEPARTMENT: A Type 3 Transfer authorizes a transfer to and from the IST Program Reserves. Summary of Transfer Details: The IST Project Plan allocates \$44,100,000 for previously planned interior renovations at the Main Detention Center (MDC) on Gun Club Road in unincorporated West Palm Beach. Funding consists of \$27,000,000 in FY2026 and \$17,100,000 in FY2027. As a result of: 1) court facilities at MDC now being planned to remain unchanged in accordance with the Palm Beach County Judicial Facilities Master Plan approved by the BCC on June 7, 2022; 2) uncertainty regarding the optimal admission space and operational approach; and 3) assignment of higher priority to R/R work to sustain operations and preserve the integrity of the facility, a revised funding plan and scope of work is now appropriate. Specifically, a companion Type 3 Transfer (FDO 25-02) proposes to transfer \$23,023,759 from the IST Program Reserve to immediately advance planned R/R of the West Tower. This transfer would reduce the project budget amount in FY2026 in the same amount to replenish the IST Program Reserve, such that there would be no net fiscal impact to the Program Reserve or IST Project Plan. At the same time, this transfer proposes to rename Q020 as "Detention Facilities R/R and Improvements" to recognize the continuation of R/R work and other various improvements to be implemented for improved operations and safety using the remaining \$21,076,241 project balance. This Type 3 transfer will: Authorize transfer from IST Program Reserves to an Approved Project Budget. ☐ Authorize transfer from IST Program Reserves to a new Project Budget. Authorize transfer to Program Reserve from Departmental Reserve. Authorize transfer to Program Reserve from Approved Project Budget. Approved Project Budget: \$44,100,000 Amount to be increased/decreased: -\$23,023,759 Project Budget after this Transfer: \$21,076,241 Reserve Balance Before this Transfer: \$78,953,712 Reserve Balance After this Transfer \$101,977,471* Description of Timing Impacts to an Approved Project as a Result of this Transfer: This transfer has no impact on project timing. *Balance would be restored on October 1, 2025 subject to BCC approval of both this transfer and FDO 25-02. Recommended by Jacobs Project Management: PALM BEACH COUNTY Recommended by OFMB: Requested by Operating Dept.: By:____ Title: Title: Project Manager Date:_____ Date: 3/20/2025 Recommended by IST Oversight Requested by Construction Dept.: Committee: Legal Sufficiency - CAO Date:_____ Title:___ Date: Date: Recommended by Administration: Title: Rev. 2/20/18