

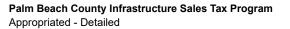
Palm Beach County Infrastructure Sales Tax Program

Appropriated - Detailed

Data Date: 11/21/2024


IST FUNDING THROUGH CURRENT FISCAL YEAR ONLY

| Description | Original Budget | Amended Budget | Committed Costs | Expended Costs |
|---|-----------------|----------------|--------------------|----------------|
| En | gineering | | | |
| 302 - Belvedere Rd. Canal Piping | | | | |
| Belvedere Rd. Canal Piping | \$1,000,000 | \$1,400,000 | \$86,191 | \$79,15 |
| Subtotal for Belvedere Rd. Canal Piping : | \$1,000,000 | \$1,400,000 | \$86,191 | \$79,15 |
| 304 - Bridge Modifications | | | | |
| Smith Sundy Rd. over LWDD Lat. 33 Canal (PB934411) | \$600,000 | \$1,750,000 | \$467,144 | \$394,699 |
| Palm Beach Lakes Blvd over FEC R/R (937709) | \$6,000,000 | \$14,300,000 | \$1,675,490 | \$612,91 |
| ake Osborne Dr. over Lake Bass Canal (PB934354) | \$600,000 | \$1,500,000 | \$387,214 | \$299,87 |
| Oonald Ross Rd. over Cypress Creek (N Br) (934128) | \$900,000 | \$242 | \$242 | \$24 |
| Oonald Ross Rd. over Cypress Creek (S Br) (934129) | \$900,000 | \$242 | \$242 | \$24 |
| Barwick Rd. over LWDD Lat. 30 Canal (934455) | \$600,000 | \$600,000 | \$305,633 | \$56,013 |
| Clint Moore Rd. over LWDD E-4 Canal (PB934426) | \$600,000 | \$0 | \$0 | \$ |
| East Ocean Ave. (C-812) over Hypoluxo Island Lagoon (934347) | \$600,000 | \$800,000 | \$478,754 | \$97,70 |
| CR-700 over SFWMD L-13 Canal (930085) | \$200,000 | \$150,000 | \$59,659 | \$35,94 |
| CR-880 over SFWMD L-14 Canal @ 6 Mile Bend (930038) | \$100,000 | \$500,000 | \$30,092 | \$20,27 |
| Subtotal for Bridge Modifications : | \$11,100,000 | \$19,600,484 | \$3,404,471 | \$1,517,90 |
| 808 - Bridge Replacements | | | | |
| ith Ave. So. over Lake Osborne (LWDD E-4 Canal)(S Br/ East bound) (934307 | \$6,000,000 | \$6,000,000 | \$5,917,379 | \$5,771,69 |
| Florida Mango Rd. over LWDD Lat. 8 Canal (PB934338 | \$700,000 | \$700,000 | \$697,423 | \$697,16 |
| CR 880 (Old SR 80) Over C-51 Canal (930940 | \$2,700,000 | \$2,700,000 | \$13,710 | \$13,71 |
| Prairie Rd. over LWDD Lat. 8 Canal (PB934334) | \$600,000 | \$1,008,692 | \$1,008,692 | \$1,008,69 |
| Kudza Rd. over LWDD Lat. 8 Canal (934312) | \$700,000 | \$835,003 | \$835,003 | \$835,00 |
| Prosperity Farms Rd. over SFWMD C-17 Canal (934116) | \$2,000,000 | \$8,000,000 | \$515,498 | \$441,59 |
| Belvedere Rd over E-3 canal (934205 & 934206) | \$1,800,000 | \$2,100,000 | \$615,113 | \$288,31 |
| Nabasso Dr. over LWDD Lat. 2 Canal (934237) | \$700,000 | \$609,467 | \$609,467 | \$609,46 |
| Congress Ave. over PBC Lat. 2 Canal (934251) | \$800,000 | \$1,200,000 | \$189,077 | \$133,03 |
| Sam Senter Rd. over Ocean Canal (SFWMD Lat. 13 Canal) (934513) | \$600,000 | \$600,000 | \$73,998 | \$67,22 |
| Congress Ave. over LWDD Lat. 24 Canal (PB934479) | \$600,000 | \$1,100,000 | \$1,086,714 | \$983,87 |
| Florida Mango Rd. over LWDD Lat. 9 Canal (PB934337) | \$700,000 | \$700,000 | \$4,606 | \$4,60 |
| Corkscrew Blvd. over SFWMD Miami Canal (934502) | \$900,000 | \$5,375,000 | \$384,293 | \$2,77 |
| lupiter Beach Rd. over Branch of ICWW (934125) | \$700,000 | \$3,029,000 | \$309,513 | \$109,46 |
| Summit Blvd. over C-51 Canal (934201) | \$2,000,000 | \$3,000,000 | \$831,507 | \$578,31 |
| Ouda Rd. over SFWMD Lat. 14 Canal (Hillsboro Canal) (934519) | \$1,000,000 | \$800,000 | \$485,831 | \$44,66 |
| Subtotal for Bridge Replacements : | \$22,500,000 | \$37,757,162 | \$13,577,822 | \$11,589,60 |
| C02 - CR 880 Canal Bank Stabilization | | | | |
| CR 880 Canal Bank Stabilization | \$5,000,000 | \$5,000,000 | \$2,618,726 | \$2,392,99 |
| Subtotal for CR 880 Canal Bank Stabilization : | \$5,000,000 | \$5,000,000 | \$2,618,726 | \$2,392,99 |
| 002 - Drainage (Pipe Replacements) | | | | |
| Sections of Kirk Road | \$500,000 | \$413,014 | \$413,014 | \$413,01 |
| | | | | |



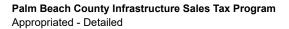


| escription | Original Budget | Amended Budget | Committed Costs | Expended Costs |
|--|-----------------|----------------|--------------------|----------------|
| | Engineering | | | |
| 02 - Drainage (Pipe Replacements) | | | | |
| arious other locations Countywide | \$1,700,000 | \$4,700,000 | \$3,806,021 | \$429,1 |
| ections of Randolph Siding Rd. | \$600,000 | \$600,000 | \$101,020 | \$101,0 |
| ections of Indiantown Road Pipe | \$200,000 | \$149,566 | \$149,566 | \$149,5 |
| ubtotal for Drainage (Pipe Replacements) : | \$3,000,000 | \$5,862,580 | \$4,469,621 | \$1,092,7 |
| 04 - Drainage Improvements | | | | |
| 1A from US1 to Donald Ross | \$500,000 | \$1,000,000 | \$125,794 | \$120,5 |
| ongress Ave. north of Linton Blvd. | \$500,000 | \$500,000 | \$80,516 | \$80,5 |
| ustralian Ave. from Banyan St. to 45th St. | \$17,800,000 | \$17,800,000 | \$4,660,026 | \$1,351,5 |
| ongress Ave. @ Palm Beach Lakes | \$500,000 | \$500,000 | \$0 | |
| averhill Rd from Lake Worth Road to 10th Ave. | \$500,000 | \$500,000 | \$116,564 | \$111,8 |
| eminole Colony east (Okeechobee/Military) | \$1,200,000 | \$1,500,000 | \$308,767 | \$252,2 |
| eminole Colony west (Okeechobee/Military) | \$1,000,000 | \$1,300,000 | \$154,552 | \$113,1 |
| range Blvd. from Seminole Pratt Whitney to Royal Palm Beach Blvd. | \$3,000,000 | \$3,000,000 | \$6,414 | \$6,4 |
| ubtotal for Drainage Improvements : | \$25,000,000 | \$26,100,000 | \$5,452,633 | \$2,036, |
| 04 - Pathways | | | | |
| ood Road from Briarlake Dr. to W. of Turnpike | \$200,000 | \$477,261 | \$477,261 | \$477,2 |
| elvedere Road canal piping and sidewalk addition (62nd Dr. N. to Haverhill park) | \$2,400,000 | \$3,600,000 | \$110,099 | \$96,7 |
| enter St. from Old Dixie Highway to Alt. A1A | \$400,000 | \$740 | \$740 | \$ |
| andolph Siding Rd. from 110th Ave. N. to Jupiter Farms Rd. | \$400,000 | \$400,000 | \$1,119 | \$1, |
| eminole Dr. from Lantana Rd. to Tallulah Rd. | \$500,000 | \$500,000 | \$0 | |
| ubtotal for Pathways : | \$3,900,000 | \$4,978,001 | \$589,219 | \$575, |
| 04 - Resurfacing | | | | |
| oolbright Road from Military Trail to Lawrence Road | \$1,000,000 | \$792,152 | \$792,152 | \$792, |
| ilitary Trail from PGA Blvd. to Donald Ross Rd. | \$1,800,000 | \$1,576,226 | \$1,576,226 | \$1,576, |
| un Club Rd. from Jog Rd. to Congress Ave. | \$1,400,000 | \$841,011 | \$841,011 | \$841, |
| averhill Rd.from Okeechobee Blvd. to Roebuck Rd. | \$1,200,000 | \$707,123 | \$707,123 | \$707, |
| antana Rd. from west of SR7 to Turnpike | \$900,000 | \$850,873 | \$850,873 | \$850, |
| R A1A from Donald Ross Rd. to Marcinski | \$300,000 | \$237,996 | \$237,996 | \$237, |
| R 880 | \$2,700,000 | \$2,950,000 | \$2,300,799 | \$1,836,7 |
| rown's Farms Road | \$1,800,000 | \$2,050,000 | \$1,692,184 | \$1,440,1 |
| ilitary Tr. from Hypoluxo Rd. to Lake Worth Rd. | \$2,200,000 | \$1,782,687 | \$1,782,687 | \$1,782, |
| awerence Rd. from Boynton Beach Blvd. to Lantana Rd. | \$1,600,000 | \$1,691,783 | \$1,691,783 | \$1,691, |
| orthlake Blvd. from Military Trail to Beeline Hwy. | \$1,500,000 | \$1,296,344 | \$1,296,344 | \$1,296, |
| keechobee Blvd. from Sem. Pratt Whitney Rd to Royal Palm Beach Blvd. | \$1,500,000 | \$1,174,063 | \$1,174,063 | \$1,174, |
| ilitary Trail from County Line to Palmetto Park Rd | \$900,000 | \$572,987 | \$572,987 | \$572, |
| ummit Blvd from Military Tr to Congress Ave. | \$700,000 | \$574,408 | \$574,408 | \$574, |
| ongress Ave. from Miner Rd. to south of Hypoluxo Rd. | \$600,000 | \$455,403 | \$455,403 | \$455, |
| olf Road from Military Trail to Congress Ave. | \$600,000 | \$688,717 | \$688,717 | \$688, |
| ongress Ave. from Lake Ida Rd. to Summit Dr. | \$500,000 | \$498,454 | \$498,454 | \$498,4 |
| annon Gate (residential roads) | \$400,000 | \$238,477 | \$238,477 | \$238,4 |
| uda Extension from C.R. 880 to Gator Blvd. | \$300,000 | \$212,005 | \$212,005 | \$212, |
| am Center Rd. from C.R. 880 to Gator Blvd. | \$200,000 | \$181,890 | \$181,890 | \$181, |
| ommunity Dr. from Haverhill Rd. to Military Trail | \$200,000 | \$187,044 | \$187,044 | \$187,0 |
| ratt Whitney Rd. from Indiantown Rd. to north County line | \$200,000 | \$133,066 | \$133,066 | \$133, |






| Description | Original Budget | Amended Budget | Committed Costs | Expended Costs |
|---|-----------------|----------------|--------------------|-----------------|
| | Engineering | | | |
| R04 - Resurfacing | | | | |
| Randolph Siding Rd. from 110th to Jupiter Farms Rd. | \$200,000 | \$143,770 | \$143,770 | \$143,77 |
| log Road from Lake Ida Rd to Boynton Beach Blvd | \$1,800,000 | \$2,191,121 | \$2,191,121 | \$2,191,12 |
| SW 18th St. from SR7 to Boca Rio Rd. | \$900,000 | \$822,297 | \$822,297 | \$822,2 |
| antana Rd from I-95 to US-1 | \$500,000 | \$600,000 | \$2,920 | \$2,92 |
| Pinehurst Dr. from Lake Worth Rd. to Forest Hill Blvd. | \$500,000 | \$536,328 | \$536,328 | \$536,3 |
| log Rd. from Summit Blvd to Gun Club Rd. | \$400,000 | \$415,825 | \$415,825 | \$415,8 |
| rederick Small Rd from Central Blvd. to Military Trail | \$300,000 | \$287,784 | \$287,784 | \$287,7 |
| Voolbright Rd. from Lawrence Rd to Congress Ave. | \$200,000 | \$199,335 | \$199,335 | \$199,3 |
| rederick Small Rd. from Military Trail to Palmwood Rd. | \$200,000 | \$270,040 | \$270,040 | \$270,0 |
| lorthtree (residential roads) | \$200,000 | \$195,062 | \$195,062 | \$195,0 |
| yons Rd from Hillsboro Canal to Boca Lago Blvd. | \$1,000,000 | \$724,668 | \$724,668 | \$724,6 |
| ake Ida Rd from Congress Ave to Swinton Ave. | \$700,000 | \$718,003 | \$718,003 | \$718,0 |
| Dkeechobee Blvd from Royal Palm Beach Blvd. to Wildcat Way | \$700,000 | \$629,632 | \$629,632 | \$629,6 |
| high Ridge Road from Hypoluxo Rd to Lake Osbourne Dr | \$400,000 | \$378,459 | \$378,459 | \$378,4 |
| Central Blvd. from Indian Creek Parkway to Indiantown Rd. | \$300,000 | \$299,984 | \$299,984 | \$299,9 |
| Roca Rio Rd. from S.W. 18th St. to Glades Rd. | \$300,000 | \$300,000 | \$485 | \$4 |
| Prosperity Farms Rd. from Northlake Blvd. to Alamanda Dr. | \$200,000 | \$199,084 | \$199,084 | \$199,0 |
| eacrest Blvd from Gulfstream Blvd. to Hypoluxo Rd. | \$2,400,000 | \$2,108,325 | \$2,108,325 | \$2,108,3 |
| lypoluxo Rd. from Military Trail to U.S. 1 | \$1,400,000 | \$1,568,623 | \$1,568,623 | \$1,568,6 |
| ongress Ave. from Palm Beach Lakes to 45th St. | \$1,000,000 | \$1,250,000 | \$866,414 | \$866,4 |
| elvedere Rd. from Benoist Farms to Jog Rd. | \$900,000 | \$916,387 | \$916,387 | \$916,3 |
| l Clair Ranch Rd from Lake Ida Rd. to Woolbright Rd. | \$800,000 | \$642,625 | \$642,625 | \$642,0 |
| restwood Blvd. from Folsom Rd. to Okeechobee Blvd. | \$700,000 | \$649,276 | \$649,276 | \$649,2 |
| Voolbright Rd. from Congress Ave to Federal Hwy. | \$600,000 | \$928,671 | \$928,671 | \$928,6 |
| olsom Rd from Crestwood Blvd. to Okeechobee Blvd. | \$300,000 | \$298,537 | \$298,537 | \$298, |
| latton Hwy. from Gator Blvd. to State Rd 80 | \$300,000 | \$229,379 | \$229,379 | \$229, |
| antana Rd. from Fla. Turnpike to Hagen Ranch Rd | \$300,000 | \$335,440 | \$335,440 | \$335,4 |
| arden Rd. from Bee Line Hwy. to Investment Ln. | \$300,000 | \$1,000,000 | \$740,158 | \$13,0 |
| urlee Rd. from State Rd 80 to West Sugar House Rd. | \$200,000 | \$128,137 | \$128,137 | \$128 ,1 |
| avis Road from Melaleuca Ln. to Lake Worth Rd. | \$200,000 | \$242 | \$242 | \$2 |
| almetto Park Rd. from Glades Rd. to Crawford Blvd. | \$3,700,000 | \$4,800,000 | \$4,785,712 | \$4,139,2 |
| og Rd. from Linton Blvd to Lake Ida Rd | \$800,000 | \$1,397,687 | \$1,397,687 | \$1,397,6 |
| 0Th Ave N. from Pinehurst Dr. to Haverhill Rd. | \$700,000 | \$989,415 | \$989,415 | \$989,4 |
| og Rd. from Glades Rd. to Yamato Rd. | \$700,000 | \$435,970 | \$435,970 | \$435,9 |
| Palm Beach Lakes Blvd. from I-95 to U.S. 1 | \$700,000 | \$1,059,899 | \$1,059,899 | \$1,059,8 |
| Belvedere Rd. from Jog Rd. to Haverhill Rd. | \$600,000 | \$717,209 | \$717,209 | \$717,2 |
| Vestgate Ave. from Military Trail to Congress Ave. | \$500,000 | \$750,000 | \$278,144 | \$278,1 |
| alm Beach Lakes Blvd. from Okeechobee Blvd. to I-95 | \$400,000 | \$658,831 | \$658,831 | \$658,8 |
| .W. 8th St. from S.W. 65th Ave. to Boca Rio Rd. | \$400,000 | \$405,196 | \$405,196 | \$405,1 |
| andy Run Rd. from 120th Place N. to Jupiter Farms Rd. | \$300,000 | \$312,365 | \$312,365 | \$312,3 |
| rosperity Farms Rd. from Hood Rd. to Donald Ross Rd. | \$300,000 | \$262,941 | \$262,941 | \$262,9 |
| ipers Glen Blvd. from Jog Rd. to Military Trail | \$200,000 | \$420,229 | \$420,229 | \$420,2 |
| la Mango Rd. from Belvedere Rd. to N. of Old Okeechobee Rd. | \$200,000 | \$171,186 | \$171,186 | \$171,1 |
| antana Rd. from Hagen Ranch Rd. to I-95 | \$2,000,000 | \$3,280,000 | \$6,070 | \$6,0 |
| Rodgers Rd. from County line to Miami Canal Rd. | \$500,000 | \$507,867 | \$507,867 | \$507,8 |
| Orange Blvd. from Seminole Pratt Whitney Rd. to Coconut Rd. | \$500,000 | \$840,000 | \$1,908 | \$1,9 |
| Old Boynton Rd. from Military Trail to Knuth Rd. | \$500,000 | \$632,598 | \$632,598 | \$632,5 |
| laverhill Rd. from Roebuck Rd. to 45th St. | \$500,000 | \$720,000 | \$716,230 | \$715,5 |





| Description | Original Budget | Amended Budget | Committed Costs | Expended Costs |
|---|-----------------|----------------|--------------------|----------------|
| | Engineering | | | |
| R04 - Resurfacing | | | | |
| Boca Del Mar (Powerline to Palmetto) | \$400,000 | \$424,338 | \$424,338 | \$424,338 |
| 10Th Ave N. from Congress Ave. to I-95 | \$400,000 | \$640,000 | \$588,494 | \$588,494 |
| Kirk Rd. from Meleleuca Ln. to Purdy Ln. | \$400,000 | \$600,000 | \$1,058 | \$1,058 |
| Congress Ave. from Okeechobee Blvd. to Palm Beach Lakes Blvd. | \$400,000 | \$580,000 | \$579,157 | \$551,613 |
| Center St. from Indiantown Rd. to Alt A-1-A | \$300,000 | \$0 | \$0 | \$6 |
| Alexander Run from Randolph Siding Rd. to Indiantown Rd. | \$300,000 | \$300,000 | \$300,000 | \$300,00 |
| Old Dixie Hwy. from Alt A-1-A to County Line Rd. | \$300,000 | \$500,000 | \$1,136 | \$1,13 |
| Tabit Rd. from Dead End to N.W. Ave G | \$200,000 | \$340,000 | \$772 | \$77 |
| Eldorado Dr. from Pee Hokey Dr. to Muck City Rd. | \$200,000 | \$41,770 | \$41,770 | \$41,77 |
| Seville St. from Pee Hokey Dr. to Muck City Rd. | \$200,000 | \$50,186 | \$50,186 | \$50,18 |
| Joe Louis Blvd. from Dead End to Muck City Rd. | \$200,000 | \$48,191 | \$48,191 | \$48,19 |
| Rodgers Rd. from County line to E. 1.5 miles | \$200,000 | \$0 | \$0 | \$ |
| Australian Ave. from 45th St. to Blue Heron Blvd. | \$200,000 | \$800,000 | \$791,446 | \$117,44 |
| ndian / Scott / Spafford from Okeechobee Blvd. to Gardinia Ave. | \$200,000 | \$240,000 | \$545 | \$54 |
| ake Ridge Blvd. from State Rd. 7 to Yamato Rd. | \$200,000 | \$259,531 | \$259,531 | \$259,53 |
| Boca Chase Dr. from Waterberry Dr. to State Rd. 7 | \$200,000 | \$405,741 | \$405,741 | \$405,74 |
| - Flavor Pict Rd. from Jog Rd. to Military Trail | \$200,000 | \$434,980 | \$434,980 | \$434,98 |
| Congress Ave. from Clint Moore Rd. to Lake Ida Rd. | \$2,400,000 | \$3,300,000 | \$9,234 | \$9,23 |
| filitary Trail from Palmetto Park Rd to Clint Moore Rd. | \$2,300,000 | \$3,010,398 | \$3,010,398 | \$3,010,39 |
| luck City Rd. from S.R. 700 to State Market Rd. | \$800,000 | \$950,000 | \$947,658 | \$2,65 |
| .W. 18th St. from Boca Rio Rd. to Military Trail | \$700,000 | \$1,300,000 | \$155,392 | \$52,39 |
| Seminole Manor (residential roads) | \$500,000 | \$700,000 | \$1,959 | \$1,95 |
| Cam Estates (residential roads) | \$500,000 | \$650,000 | \$1,819 | \$1,81 |
| Royal Palm Beach Blvd. from 40th St. to Persimmon Blvd. | \$400,000 | \$500,000 | \$497,660 | \$497,65 |
| log Rd. from Forest Hill Blvd. to Summit Blvd. | \$400,000 | \$700,000 | \$571,813 | \$571,81 |
| Cresthaven Blvd. from Jog Rd. to Military Trail | \$300,000 | \$600,000 | \$0 | \$ |
| akes of Boca Raton (residential roads) | \$200,000 | \$800,000 | \$739,962 | \$739,96 |
| Ritta Rd. from Dead End to Corkscrew Blvd. | \$200,000 | \$200,000 | \$174,040 | \$56 |
| Purdy Ln. from E-3 Canal to Kirk Rd. | \$200,000 | \$400,000 | \$374,766 | \$374,76 |
| Blanchette Trail from Lake Worth Rd. to Arrowhead Dr. | \$200,000 | \$200,000 | \$14,560 | \$56 |
| Pioneer Rd. from Dead End to Jog Rd. | \$200,000 | \$250,000 | \$226,322 | \$195,16 |
| ake Ida Rd. from Hagen Ranch Rd. to Congress Ave. | \$1,200,000 | \$1,850,000 | \$255,800 | \$ 195,10 |
| | | | | \$ |
| Old Dixie Hwy. from South County Line to Spanish River Blvd. | \$1,200,000 | \$2,170,000 | \$47,600 | |
| Corkscrew Blvd. from County line to U.S. 27 | \$900,000 | \$1,400,000 | \$0 \$99,700 | \$ |
| Il Clair Ranch Rd. from Atlantic Ave. to Boynton Beach Blvd. | \$700,000 | \$1,360,000 | | \$ 44.46 |
| colles Canal from U.S. 27 to West 5 Miles | \$600,000 | \$800,000 | \$44,408 | \$44,40 |
| elvedere Rd. from Australian Ave. to U.S. 1 | \$600,000 | \$900,000 | \$0 | 9 |
| looker Hwy. from Harris Rd. to S.R. 715 | \$600,000 | \$150,000 | \$0 | \$ |
| udge Winnikoff Rd. from State Rd. 7 to Glades Rd. | \$500,000 | \$1,030,000 | \$118,600 | \$ |
| Meleleuca Ln. from Military Trail to Davis Rd. | \$300,000 | \$560,000 | \$0 | \$ |
| coconut Blvd. from Orange Blvd to Northlake Blvd | \$300,000 | \$0 | \$0 | \$ |
| Ponderosa Dr. from Judge Winnikoff Rd. to Glades Rd. | \$300,000 | \$490,000 | \$96,900 | \$ |
| akeside Green/Willow Pond Rd. (residential roads) | \$200,000 | \$720,000 | \$0 | \$ |
| oat Ramp Rd. from C.R. 880 to East 1 mile | \$200,000 | \$200,000 | \$0 | \$ |
| orest Hill Park, Forest Manor, Nazarene Park(residential roads) | \$200,000 | \$370,000 | \$0 | \$ |
| Harris Rd. from Hooker Hwy. to Teddar Rd. | \$200,000 | \$200,000 | \$0 | \$ |
| Subtotal for Resurfacing : | \$76,200,000 | \$88,638,284 | \$61,380,106 | \$56,703,11 |






| Description | Original Budget | Amended Budget | Committed Costs | Expended Costs |
|--|-----------------|----------------|--------------------|----------------|
| | Engineering | | | |
| S08 - Signals and Signal Systems | | | | |
| Boynton Beach Blvd. & Seacrest Blvd. | \$400,000 | \$650,000 | \$72,176 | \$14,9 |
| Blue Heron Blvd. & Riviera FS # 2 | \$400,000 | \$18,572 | \$18,572 | \$18,5 |
| /ideo Detection (80 +/- intersection) | \$1,300,000 | \$1,300,000 | \$201,920 | \$201,9 |
| e Chalet Blvd. & Military Trail | \$400,000 | \$550,000 | \$111,772 | \$81,9 |
| Atlantic Avenue & Hamlet Drive | \$400,000 | \$400,000 | \$670 | \$6 |
| 15th Street (Military Tr. to Broadway) | \$400,000 | \$400,000 | \$670 | \$6 |
| Hypoluxo Road & Military Trail | \$400,000 | \$650,000 | \$296,210 | \$255,2 |
| Old Boynton & Military Trail | \$400,000 | \$484 | \$484 | \$4 |
| Summit Blvd. & Haverhill Road | \$400,000 | \$700,000 | \$593,040 | \$69,8 |
| antana Road & Congress Avenue | \$400,000 | \$650,000 | \$155,315 | \$98,0 |
| Boynton Beach Blvd. & Military Trail | \$400,000 | \$400,000 | \$794 | \$7 |
| SR 7 (Glades to SW 18th Avenue) | \$300,000 | \$300,000 | \$555 | \$5 |
| Boynton Beach Blvd. (SR7 to I-95) | \$500,000 | \$500,000 | \$0 | ** |
| 15th Street & Tamarind Avenue | \$500,000 | \$500,000 | \$0 | |
| Cascades Isle Blvd. & Jog Road | \$400,000 | \$450,000 | \$0 | |
| Oonald Ross Road & Military Trail | \$400,000 | \$650,000 | \$0 | |
| Okeechobee Blvd. & Military Trail | \$600,000 | \$600,000 | \$1,679 | \$1,6 |
| Dkeechobee Blvd. & Haverhill Road | \$500,000 | \$500,000 | \$1,399 | \$1,3 |
| Forest Hill Blvd. (South Shore Blvd. to I-95) | \$500,000 | \$500,000 | \$1,399 | \$1,3 |
| Mostly along US-1/Dixie Highway | \$500,000 | \$500,000 | \$1,399 | \$1,3 |
| School Zone System Upgrade | \$500,000 | \$497,779 | \$497,779 | \$497,7 |
| Atlantic Avenue & Military Trail | \$400,000 | \$400,000 | \$1,119 | \$1,1 |
| V. Atlantic Avenue (Lyons Rd. to Congress Ave) | \$400,000 | \$400,000 | \$1,119 | \$1,1 |
| Subtotal for Signals and Signal Systems : | \$10,800,000 | \$11,516,835 | \$1,958,073 | \$1,249,5 |
| S14 - Street Lighting | | | | |
| Street Lighting LED Replacements Countywide FY18 | \$1,950,000 | \$1,950,000 | \$1,789,303 | \$1,011,7 |
| Street Lighting LED Replacements Countywide FY19 | \$820,000 | \$1,120,000 | \$1,040,431 | \$71,7 |
| Belvedere Homes | \$180,000 | \$180,000 | \$914 | \$9 |
| San Castle | \$180,000 | \$180,000 | \$291 | \$2 |
| Street Lighting LED Replacements Countywide FY20 | \$12,000 | \$12,000 | \$494 | \$4 |
| Street Lighting LED Replacements Countywide FY21 | \$2,180,000 | \$2,180,000 | \$536,837 | \$238,2 |
| SR-7 High Mast Towers Rehab (Hypoluxo to N. of Lake Worth Rd.) | \$500,000 | \$500,000 | \$837 | \$8 |
| Southern Blvd. Pines / Wallis Rd. west | \$180,000 | \$180,000 | \$301 | \$3 |
| imestone Creek | \$180,000 | \$180,000 | \$333 | \$3 |
| street Lighting LED Replacements Countywide FY22 | \$840,000 | \$840,000 | \$71,401 | \$56,5 |
| Street Lighting LED Replacements Countywide FY23 | \$1,830,000 | \$1,830,000 | \$0 | Ψ00,0 |
| Ranch Haven/Laura Lane | \$180,000 | \$180,000 | \$0 | |
| Street Lighting LED Replacements Countywide FY24 | \$815,000 | \$815,000 | \$12,356 | \$2,2 |
| Pleasant Ridge | \$180,000 | \$180,000 | \$504 | \$5 |
| treet Lighting LED Replacements Countywide FY25 | \$916,000 | \$916,000 | \$0 | Ψ |
| SR-7 (Whitehorse Dr. to Hypoluxo Rd.) | \$106,000 | \$106,000 | \$27,584 | \$26,0 |
| Subtotal for Street Lighting: | \$11,049,000 | \$11,349,000 | \$3,481,587 | \$1,410,3 |
| S16 - Striping | | | | |
| Sections of Jog Road | \$900,000 | \$900,000 | \$499,501 | \$421,8 |
| | | | | . ,- |

Palm Beach County Infrastructure Sales Tax Program Appropriated - Detailed



| Description | Original Budget | Amended Budget | Committed Costs | Expended Costs |
|--|------------------------------------|----------------|--------------------|----------------|
| | Engineering | | | |
| S16 - Striping | Engineering | | | |
| Sections of Congress Avenue | \$600,000 | \$600,000 | \$241,863 | \$241,8 |
| Sections of Gateway Blvd. | \$200,000 | \$200,000 | \$76,915 | \$76,9 |
| Sections of Seacrest Blvd. | \$200,000 | \$200,000 | \$31,784 | \$31, |
| Sections of Old Dixie Hwy. | \$250,000 | \$250,000 | \$28,739 | \$28, |
| Sections of Clint Moore Road | \$100,000 | \$100,000 | \$47,104 | \$47, |
| Sections of Hagen Ranch Road | \$200,000 | \$200,000 | \$59,030 | \$59,0 |
| Sections of Palm Beach Lakes Blvd. | \$100,000 | \$100,000 | \$29,252 | \$29, |
| Sections of Lyons Road | \$600,000 | \$600,000 | \$243,358 | \$243, |
| Sections of Haverhill Road | \$300,000 | \$300,000 | \$121,646 | \$121, |
| Sections of Belvedere Road | \$325,000 | \$325,000 | \$110,876 | \$110, |
| Sections of Yamato Road | \$175,000 | \$175,000 | \$124,169 | \$94,3 |
| Sections of Indiantown Road Striping | \$375,000 | \$375,000 | \$183,249 | \$183, |
| Sections of Palmetto Park Road | \$275,000 | \$53,078 | \$53,078 | \$53, |
| Sections of Hypoluxo Road | \$275,000 | \$275,000 | \$102,458 | \$102, |
| Sections of Australian Avenue | \$200,000 | \$200,000 | \$82,032 | \$82, |
| Sections of Lantana Road | \$275,000 | \$275,000 | \$12,106 | \$12, |
| Sections of Okeechobee Blvd. | \$100,000 | \$100,000 | \$44,835 | \$44, |
| Sections of 10th Avenue North | \$100,000 | \$100,000 | \$22,553 | \$22, |
| Sections of 45th Street | \$100,000 | \$100,000 | \$97,622 | \$38, |
| Sections of Lake Ida Road | \$100,000 | \$100,000 | \$173 | \$ |
| Sections of Lawrence Road | \$200,000 | \$200,000 | \$10,437 | \$10, |
| Sections of Donald Ross Road | \$175,000 | \$175,000 | \$49,272 | \$49, |
| Sections of Summit Blvd. | \$200,000 | \$200,000 | \$33,150 | \$33, |
| Sections of Linton Blvd. | \$125,000 | \$125,000 | \$279 | \$ |
| Sections of Woolbright Road | \$50,000 | \$50,000 | \$5,912 | \$5, |
| Subtotal for Striping : | \$7,300,000 | \$7,078,078 | \$2,875,454 | \$2,335, |
| Z90 - Department Reserves | | | | |
| Engineering Department Reserves | \$0 | \$3,317,786 | \$0 | |
| Subtotal for Department Reserves : | \$0 | \$3,317,786 | \$0 | |
| Total for Engineering: | \$176,849,000 | \$222,598,210 | \$99,893,902 | \$80,983, |
| | Facilities Development & Operation | s | | |
| G02 - General Government Facilities | | | | |
| Four Points | \$450,000 | \$1,280,000 | \$1,280,000 | \$1,263, |
| Countywide ADA Renovations | \$2,539,000 | \$2,848,758 | \$1,130,511 | \$1,003, |
| Countywide Radio Replacement | \$870,000 | \$869,557 | \$869,557 | \$869, |
| Animal Care & Control | \$21,000,000 | \$13,000,000 | \$4,905,884 | \$1,572, |
| South County Admin Complex Redevelopment | \$6,000,000 | \$6,000,000 | \$1,320,410 | \$1,264, |
| Government Center Renewal/Replacement | \$26,000,000 | \$76,740,800 | \$779,783 | \$617, |
| Countywide Buildings Renewal/Replacement | \$12,047,400 | \$14,185,693 | \$730,812 | \$683, |
| 10 Datura Building Replacement | \$23,000,000 | \$9,175,600 | \$2,623,559 | \$1,036, |
| Subtotal for General Government Facilities : | \$91,906,400 | \$124,100,408 | \$13,640,515 | \$8,310 |
| H02 - Housing | | | | |
| Housing Units for Homeless, Extremely Low Income, & Low Income | \$22,950,000 | \$22,950,000 | \$9,559,165 | \$6,345, |
| Central County Housing Resource Center | \$5,700,000 | \$14,943,697 | \$13,647,994 | \$12,907, |
| | | | | P |



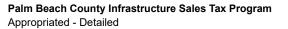


| | Operation \$28,650,000 \$38,026,827 \$12,999,700 \$23,000,000 \$74,026,527 | \$37,893,697 \$67,636,943 \$12,999,700 \$0 \$80,636,643 | \$23,207,159 \$3,044,848 \$12,974,624 \$0 | \$19,253,3° \$1,189,33 |
|--|---|---|--|---------------------------|
| J02 - Judicial Courthouse Buildout and Renovations Courthouse Electronics System R&R/Command Center Judicial Partners Records Warehouse Subtotal for Judicial: | \$38,026,827 \$12,999,700 \$23,000,000 | \$67,636,943 \$12,999,700 \$0 | \$3,044,848 \$12,974,624 | \$1,189,33 |
| Courthouse Buildout and Renovations Courthouse Electronics System R&R/Command Center Judicial Partners Records Warehouse Subtotal for Judicial: S04 - Sheriff | \$12,999,700 \$23,000,000 | \$12,999,700 \$0 | \$12,974,624 | |
| Courthouse Electronics System R&R/Command Center Judicial Partners Records Warehouse Subtotal for Judicial: S04 - Sheriff | \$12,999,700 \$23,000,000 | \$12,999,700 \$0 | \$12,974,624 | |
| Judicial Partners Records Warehouse Subtotal for Judicial : S04 - Sheriff | \$23,000,000 | \$12,999,700 \$0 | \$12,974,624 | |
| Subtotal for Judicial : S04 - Sheriff | | | \$0 | \$12,974,6 |
| S04 - Sheriff | \$74,026,527 | \$80,636,643 | | |
| | | | \$16,019,471 | \$14,163,9 |
| Radios Replacement | | | | |
| | \$7,432,384 | \$7,432,328 | \$7,432,328 | \$7,432,3 |
| Vehicle Replacement | \$12,621,503 | \$12,621,503 | \$12,621,503 | \$12,621,5 |
| Public Safety Equipment | \$11,182,970 | \$11,182,970 | \$5,194,863 | \$5,194,8 |
| n car cameras | \$10,951,540 | \$10,951,540 | \$10,951,540 | \$10,951,5 |
| Subtotal for Sheriff : | \$42,188,397 | \$42,188,341 | \$36,200,233 | \$36,200,2 |
| S06 - Sheriff - FDO | | | | |
| Evidence Building | \$21,336,540 | \$21,336,540 | \$21,333,857 | \$21,014,5 |
| Headquarters R&R | \$32,702,000 | \$47,679,994 | \$47,678,265 | \$47,607,3 |
| Main Detention Center Electronics | \$10,300,000 | \$11,556,600 | \$9,842,526 | \$9,599,0 |
| ake Worth West Substation | \$1,213,460 | \$1,213,460 | \$1,087,601 | \$1,087,6 |
| PBSO District 1 Substation and Marine Unit | \$0 | \$1,000,000 | \$998,149 | \$998,1 |
| North County Substation | \$2,800,000 | \$0 | \$0 | |
| Acreage Substation | \$3,350,000 | \$4,096,422 | \$8,292 | \$8,2 |
| Detention Center Facilities R/R (Phases 3-5) | \$33,000,000 | \$47,802,000 | \$32,736,172 | \$29,582,2 |
| Detention Facilities R/R (Phase 6) - Repurpose MDC Admissions/ Court | \$23,000,000 | \$0 | \$0 | |
| Subtotal for Sheriff - FDO : | \$127,702,000 | \$134,685,016 | \$113,684,863 | \$109,897,3 |
| Z90 - Department Reserves | | | | |
| FDO Department Reserves | \$0 | \$0 | \$0 | |
| Subtotal for Department Reserves : | \$0 | \$0 | \$0 | |
| Total for Facilities Development & Operations: | \$364,473,324 | \$419,504,105 | \$202,752,242 | \$187,824,9 |
| Parks and Recrea | tion | | | |
| A02 - Aquatic Facility Repair and Replacement | | | | |
| ake Lytal Pool Facility Replacement | \$6,000,000 | \$30,545,868 | \$12,219,251 | \$7,916,4 |
| Santaluces Pool Facility Renovation | \$850,000 | \$594,945 | \$594,945 | \$594,9 |
| Therapeutic Recreation Pool Resurfacing | \$64,500 | \$64,500 | \$64,500 | \$64,5 |
| Aqua Crest Pool Facility Replacement | \$6,000,000 | \$23,211,428 | \$1,720,133 | \$177,6 |
| North County Pool Facility Repairs and Renovation | \$1,800,000 | \$2,313,564 | \$594,349 | \$162,7 |
| Coconut Cove Waterpark Facility Repairs and Renovation | \$1,100,000 | \$1,625,778 | \$3,291 | \$3,2 |
| Calypso Bay Waterpark Facility Repairs and Renovation | \$1,330,000 | \$1,783,531 | \$4,448 | \$4,4 |
| Subtotal for Aquatic Facility Repair and Replacement : | \$17,144,500 | \$60,139,614 | \$15,200,917 | \$8,924,0 |
| 004 - Asphalt Paving & Striping | | | | |
| IPP Pathway Repairs | \$50,000 | \$50,000 | \$50,000 | \$50,0 |
| Okeeheelee North Pathway Repairs | \$44,000 | \$44,000 | \$44,000 | \$44,0 |
| BASCR Pathway Repairs | \$40,000 | \$40,000 | \$40,000 | \$40,0 |
| Okeeheelee Nature Center Pathway Repairs | \$35,000 | \$35,000 | \$35,000 | \$35,0 |
| BASCR Dog Park Pathway Repairs | \$25,000 | \$25,000 | \$25,000 | \$25,0 |
| rolog Converge Printed on: 12/11/2024 Palm_Beach | | | | P |

Palm Beach County Infrastructure Sales Tax Program Appropriated - Detailed




| Description | Original Budget | Amended Budget | Committed Costs | Expended Costs |
|--|------------------|------------------|--------------------|----------------|
| Park | s and Recreation | | | |
| A04 - Asphalt Paving & Striping | | | | |
| Dyer Park Pathway Repairs | \$25,000 | \$25,000 | \$25,000 | \$25,0 |
| Lake Ida Dog Park Pathway Repairs | \$25,000 | \$25,000 | \$25,000 | \$25,0 |
| Glades Pioneer Pathway Repairs | \$20,000 | \$20,000 | \$20,000 | \$20,0 |
| Caloosa Park Pathway Repairs | \$16,000 | \$16,000 | \$16,000 | \$16,0 |
| Cabana Colony Pathway Repairs | \$8,000 | \$8,000 | \$8,000 | \$8,0 |
| Okeeheelee North Roadway Repairs | \$15,000 | <i>\$14</i> ,999 | \$14,999 | \$14,9 |
| Vest Boynton Park Parking Lot Repairs | \$10,000 | \$10,000 | \$10,000 | \$10,0 |
| South Inlet Parking Lot Repairs | \$8,100 | \$8,100 | \$8,100 | \$8,1 |
| Ocean Inlet Pathway Repairs | \$7,000 | \$7,000 | \$7,000 | \$7,0 |
| Seminole Palms Parking Lot Repairs | \$6,000 | \$5,851 | \$5,851 | \$5,8 |
| South Bay Pathway Repairs | \$5,850 | \$5,850 | \$5,850 | \$5,8 |
| /eterans Parking Lot Repairs | \$5,000 | \$5,000 | \$5,000 | \$5,0 |
| Seminole Palms Pathway Repairs | \$4,000 | \$4,000 | \$4,000 | \$4,0 |
| John Stretch Roadway Reapirs | \$180,000 | \$180,000 | \$180,000 | \$180, |
| Santaluces Pathway Repairs | \$65,000 | \$65,000 | \$65,000 | \$65,0 |
| /eterans Park Pathway Repairs | \$45,000 | \$45,000 | \$45,000 | \$45,0 |
| Vest Boynton Park Pathway (Asphalt) | \$20,000 | \$20,000 | \$20,000 | \$20,0 |
| Okeeheelee North Parking Lot Repairs | \$65,000 | \$73,900 | \$73,900 | \$73,9 |
| Countywide Park Roadway and Parking Lot Striping | \$50,000 | \$58,000 | \$40,074 | \$40,0 |
| ake Ida 4th Roadway Repairs | \$33,000 | \$38,103 | \$38,103 | \$38, |
| Burt Reynolds Parking Lot Repairs | \$22,650 | \$29,009 | \$29,009 | \$29,0 |
| Caloosa Park Roadway Repairs | \$20,000 | \$26,200 | \$48 | \$ |
| Ocean Inlet Roadway Repairs | \$10,000 | \$12,600 | \$23 | 5 |
| riangle Park Parking Lot Repairs | \$6,400 | \$8,784 | \$8,784 | \$8, |
| Oyer Park Parking Lot Repairs | \$45,000 | \$54,050 | \$54,050 | \$ |
| surt Reynolds Roadway Repairs | \$44,550 | \$53,560 | \$53,560 | \$ |
| Oubois Park Parking Lot Repairs | \$35,000 | \$43,150 | \$98 | 5 |
| Glades Pioneer Park Asphalt Repair & Expansion | \$0 | \$63,349 | \$63,349 | \$63, |
| Subtotal for Asphalt Paving & Striping : | \$990,550 | \$1,119,505 | \$1,019,798 | \$912, |
| N06 - Athletic Field Renovations | | | | |
| Vest Boynton Park Athletic Field Renovation | \$2,000,000 | \$4,387,067 | \$3,822,512 | \$167,8 |
| Buttonwood Park Athletic Field Renovation | \$2,400,000 | \$5,068,828 | \$4,471,998 | \$226,0 |
| Oyer Park Athletic Field Renovation | \$6,000,000 | \$7,724,581 | \$6,740,375 | \$313, |
| Caloosa Park Athletic Field Renovation | \$4,000,000 | \$7,812,826 | \$6,953,665 | \$361,2 |
| PP Athletic Field Renovation | \$3,220,000 | \$3,612,840 | \$1,258,038 | \$194,7 |
| oggers Run Park Athletic Field Renovation | \$3,200,000 | \$3,721,889 | \$3,272,486 | \$192,7 |
| Glades Pioneer Park Athletic Field Renovation | \$2,000,000 | \$4,043,756 | \$3,497,143 | \$151,3 |
| Subtotal for Athletic Field Renovations : | \$22,820,000 | \$36,371,787 | \$30,016,217 | \$1,607, |
| 806 - Bridge or Boardwalk Replacement | | | | |
| BASCR Nature Trail Boardwalk Replacement | \$225,000 | \$225,000 | \$225,000 | \$225,0 |
| Dubois Park Pedestrian Bridge Deck Replacement | \$60,000 | \$0 | \$0 | |
| each Access Dune Crossover and Dock Repair and Replacement | \$250,000 | \$250,000 | \$145,816 | \$145,8 |
| Subtotal for Bridge or Boardwalk Replacement : | \$535,000 | \$475,000 | \$370,816 | \$370, |
| E02 - Existing Park Redevelopment or Expansion | | | | |
| Gramercy Park Expansion | \$0 | \$4,000,000 | \$2,760,728 | \$1,236,1 |
| | | | | |






| escription | Original Budget | Amended Budget | Committed Costs | Expended Costs |
|--|-----------------|----------------|--------------------|----------------|
| Parks | and Recreation | | | |
| 02 - Existing Park Redevelopment or Expansion | | | | |
| ert Winters Park Redevelopment | \$1,700,000 | \$1,907,400 | \$792,754 | \$390,03 |
| amuel Friedland District Park Expansion | \$3,000,000 | \$6,196,109 | \$5,390,781 | \$165,5 |
| /estgate Park Restroom and Athletic Field Renovation | \$2,000,000 | \$2,398,460 | \$2,088,682 | \$162,2 |
| keeheelee Park South Expansion | \$3,500,000 | \$4,157,010 | \$56,818 | \$56,8 |
| outh Bay RV Campground Electrical Upgrade | \$200,000 | \$332,190 | \$326,428 | \$261,8 |
| creage Community Park Recreation Center | \$3,000,000 | \$3,000,000 | \$0 | |
| creage Community Park Expansion | \$0 | \$0 | \$0 | |
| subtotal for Existing Park Redevelopment or Expansion : | \$13,400,000 | \$21,991,169 | \$11,416,191 | \$2,272,5 |
| 02 - Fencing Replacement | | | | |
| ountywide Fencing Replacement | \$500,000 | \$500,000 | \$376,734 | \$169,8 |
| subtotal for Fencing Replacement : | \$500,000 | \$500,000 | \$376,734 | \$169,8 |
| 04 - Fresh Water Boat Ramps | | | | |
| PP Boat Ramp Replacement | \$400,000 | \$448,800 | \$400,000 | \$400,0 |
| ASCR Boat Ramp Replacement | \$250,000 | \$300,135 | \$33,659 | \$24,4 |
| keeheelee Park Ski Lake Boat Ramp Replacement | \$400,000 | \$531,828 | \$877 | \$8 |
| subtotal for Fresh Water Boat Ramps : | \$1,050,000 | \$1,280,763 | \$434,536 | \$425,3 |
| :04 - Group Pavilion Replacement | | | | |
| upiter Island Pavilion Replacement | \$150,000 | \$86,044 | \$86,044 | \$86,0 |
| ake Biwa Pavilion Replacement | \$300,000 | \$291,034 | \$291,034 | \$291,0 |
| Countywide Picnic Shelter Replacement | \$300,000 | \$334,000 | \$334,000 | \$334,0 |
| unset Cove Pavilion Replacement | \$150,000 | \$178,959 | \$63,791 | \$63,7 |
| arlin Beach Pavilion Replacement | \$150,000 | \$178,959 | \$6,802 | \$6,8 |
| PP Center Drive Pavilion Replacement | \$150,000 | \$178,959 | \$269 | \$2 |
| uncan Padget Park Picnic Area Improvements | \$0 | \$263,670 | \$64,278 | \$29,5 |
| subtotal for Group Pavilion Replacement : | \$1,200,000 | \$1,511,625 | \$846,218 | \$811,5 |
| 02 - New Park Development | | | | |
| ommunity Park New Development | \$5,900,000 | \$5,610,000 | \$1,102,618 | \$997,4 |
| anyon's District Park New Park Development | \$12,000,000 | \$44,983,740 | \$41,062,572 | \$13,454,6 |
| subtotal for New Park Development : | \$17,900,000 | \$50,593,740 | \$42,165,190 | \$14,452,0 |
| 02 - Parking Lot Lighting Replacement | | | | |
| cean Inlet Park Street and Parking Lot Light Replacement | \$84,000 | \$84,000 | \$10,870 | \$9,6 |
| upiter Farms Parking Lot Light Replacement | \$60,000 | \$60,075 | \$60,075 | \$60,0 |
| upiter Beach Park Parking Lot Light Replacement | \$250,000 | \$300,135 | \$451 | \$4 |
| cean Reef Park Parking Lot Light Replacement | \$250,000 | \$267,500 | \$267,500 | \$267,1 |
| aloosa Park Light Replacement | \$200,000 | \$254,880 | \$27,713 | \$24,2 |
| arlin Park Parking Lot Light Replacement | \$200,000 | \$242,352 | \$21,176 | \$18,8 |
| uttonwood Parking Lot Light Replacement | \$87,000 | \$89,745 | \$89,745 | \$89,7 |
| keeheelee Park Street and Parking Lot Light Replacement | \$350,000 | \$655,312 | \$43,835 | \$37,1 |
| /est Boynton Parking Lot Light Replacement | \$285,000 | \$367,006 | \$19,596 | \$18,1 |
| orikami Park Light Replacement | \$144,000 | \$188,092 | \$24,090 | \$20,5 |
| ioneer Park Light Replacement | \$60,000 | \$128,600 | \$117,710 | \$2 |
| ACCD Street and Darking Lat Light Danlagement | \$540,000 | \$716,509 | \$1,450 | \$1,4 |
| ASCR Street and Parking Lot Light Replacement | | | | |

 Prolog Converge
 Printed on: 12/11/2024
 Palm_Beach
 Page 9





| Description | Original Budget | Amended Budget | Committed Costs | Expended Costs |
|---|-----------------|----------------|--------------------|----------------|
| Parks | and Recreation | | | |
| P02 - Parking Lot Lighting Replacement | | | | |
| Haverhill Park Parking Lot Light Replacement | \$200,000 | \$238,000 | \$127,410 | \$23,54 |
| Oyer Park Street and Parking Lot Light Replacement | \$192,000 | \$257,252 | \$1,083 | \$1,08 |
| Subtotal for Parking Lot Lighting Replacement : | \$3,202,000 | \$4,244,402 | \$813,502 | \$573,20 |
| P06 - Playground Replacement | | | | |
| IPP Osborne Boundless Playground Surface Replacement | \$175,000 | \$166,839 | \$166,839 | \$166,83 |
| Playground Replacement Countywide FY17 | \$398,750 | \$520,262 | \$520,262 | \$520,26 |
| Nest Boynton Park Playground Surface Replacement | \$85,000 | \$85,000 | \$85,000 | \$85,00 |
| ake Lytal Park Activity Building Playground Replacement | \$77,750 | \$69,802 | \$69,802 | \$69,80 |
| Playground Replacement Countywide FY18 | \$812,000 | \$2,694,764 | \$1,180,719 | \$1,180,71 |
| Playground Replacement Countywide FY19 | \$421,500 | \$420,750 | \$17,222 | \$17,22 |
| Nest Boynton Skate Park Repair and Renovation | \$150,000 | \$150,000 | \$150,000 | \$150,00 |
| BASCR Boundless Playground Surface Replacement | \$100,000 | \$82,256 | \$82,256 | \$82,25 |
| Limestone Creek ADA Playground Surface Replacement | \$40,000 | \$15,984 | \$15,984 | \$15,98 |
| Subtotal for Playground Replacement : | \$2,260,000 | \$4,205,657 | \$2,288,084 | \$2,288,08 |
| P08 - Public Building Repair Replacement & Expansion | | | | |
| Sunset Cove Amphitheater Sound System Replacement | \$150,000 | \$3,330 | \$3,330 | \$3,33 |
| BE Barn Painting and Rust Treatment | \$250,000 | \$204,678 | \$204,678 | \$204,67 |
| BE Sound System Replacement | \$120,000 | \$113,455 | \$113,455 | \$113,45 |
| Ocean Rescue Wooden Guard Tower Repair and Renovation | \$100,000 | \$85,488 | \$85,488 | \$85,48 |
| PP Triplex Building Replacement | \$780,000 | \$875,160 | \$133,805 | \$110,58 |
| Oubois Park Var Historic Building Repair and Renovation | \$2,000,000 | \$2,244,000 | \$316,558 | \$316,55 |
| ake Lytal Multipurpose Complex Building Replacement | \$780,000 | \$957,515 | \$1,442 | \$1,44 |
| ake Lytal Softball Complex Building Replacement | \$780,000 | \$957,515 | \$14,527 | \$14,52 |
| Okeeheelee Park Soccer Complex Building Replacement | \$780,000 | \$957,515 | \$1,442 | \$1,44 |
| ake Ida Park Maintenance Building Replacement | \$500,000 | \$605,880 | \$911 | \$91 |
| .ake Lytal Park Maintenance Building Replacement | \$500,000 | \$605,880 | \$911 | \$91 |
| Pinewoods Park Athletic Complex Building Replacement | \$780,000 | \$983,770 | \$1,623 | \$1,62 |
| Ocean Inlet Park and Marina Renovation and Expansion | \$5,000,000 | \$11,108,000 | \$2,295,599 | \$2,117,56 |
| PP Parks Division Office Building Addition | \$2,500,000 | \$3,169,650 | \$1,703 | \$1,70 |
| Caloosa Park Var Building Renovation and Replacement | \$780,000 | \$1,066,124 | \$2,158 | \$2,15 |
| Canal Point Community Center Building Replacement | \$500,000 | \$667,590 | \$1,351 | \$1,35 |
| Carlin Park Maintenance Building Replacement | \$500,000 | \$667,590 | \$1,351 | \$1,35 |
| Oubois Park Maintenance Building Replacement | \$500,000 | \$667,590 | \$1,351 | \$1,35 |
| Vest Delray Regional Park Maintenance Building Replacement | \$500,000 | \$667,590 | \$1,351 | \$1,35 |
| IPP Maintenance Compound Var Building Replacement | \$0 | \$2,737,680 | \$0 | \$ |
| Sandalfoot Cove Park Athletic Complex Building Replacement | \$0 | \$1,064,329 | \$0 | \$ |
| PP Campground Var Building Replacement | \$750,000 | \$1,026,630 | \$2,560 | \$2,56 |
| Sunset Cove Amphitheater Stage Renovations | \$0 | \$146,670 | \$146,670 | \$146,67 |
| Subtotal for Public Building Repair Replacement & Expansion : | \$18,550,000 | \$31,583,629 | \$3,332,268 | \$3,131,01 |
| R02 - Restroom Replacement | | | | |
| Kreusier Park Restroom Replacement- | \$200,000 | \$88,485 | \$88,485 | \$88,48 |
| Canal Point Restroom Replacement | \$270,000 | \$323,248 | \$486 | \$48 |
| Iohn Stretch Pavilion Restroom Replacement | \$270,000 | \$323,248 | \$486 | \$48 |
| Juno Park Restroom Replacement | \$270,000 | \$323,248 | \$486 | \$48 |
| Friangle Park Restroom Replacement | \$270,000 | \$323,248 | \$486 | \$48 |
| Tango Can Noonoon Nopidoonion | Ψ210,000 | Ψυζυ,ζ+υ | Ψ+υυ | φ40 |





| Description | Original Budget | Amended Budget | Committed Costs | Expended Costs |
|--|----------------------|----------------|--------------------|----------------|
| | Parks and Recreation | | | |
| R02 - Restroom Replacement | | | | |
| JPP Var Restroom Replacement | \$810,000 | \$1,019,449 | \$1,682 | \$1,68 |
| Carlin Park East Restroom Replacement | \$270,000 | \$349,166 | \$576 | \$5 |
| PP Nursery Restroom Replacement | \$270,000 | \$358,255 | \$725 | \$7 |
| IPP Daycamp Restroom Replacement | \$270,000 | \$358,255 | \$725 | \$7 |
| PP Restroom Number 10 Replacement | \$270,000 | \$358,255 | \$725 | \$7 |
| Vest Jupiter Park Restroom Replacement with Storage | \$250,000 | \$333,795 | \$676 | \$6 |
| Duncan Padget Park Restroom Replacement | \$270,000 | \$367,343 | \$916 | \$9 |
| Subtotal for Restroom Replacement : | \$3,690,000 | \$4,525,995 | \$96,452 | \$96,4 |
| 602 - Sanitary Sewer/Septic Systems | | | | |
| Canal Point Community Center Septic System Replacement | \$50,000 | \$35,647 | \$35,647 | \$35,6 |
| Loxahatchee Groves Septic System Replacement | \$50,000 | \$49,702 | \$49,702 | \$49,7 |
| Lake Ida West Park Septic System Replacement | \$150,000 | \$89,651 | \$89,651 | \$89, |
| Juno Park Septic System Replacement | \$50,000 | \$929,016 | \$768,823 | \$68,9 |
| lupiter Farms Park Septic System Replacement | \$50,000 | \$36,555 | \$36,555 | \$36, |
| Okeeheelee Caretaker Septic System Replacement | \$50,000 | \$14,680 | \$14,680 | \$14, |
| Triangle Park Septic System Replacement | \$50,000 | \$20,023 | \$20,023 | \$20,0 |
| Caloosa Park Septic System Replacement | \$100,000 | \$63,216 | \$63,216 | \$63, |
| Gulfstream Park Septic System Replacement | \$100,000 | \$100,000 | \$65,444 | \$56, |
| Ouncan Padget Maintenance Office Septic System Replacement | \$50,000 | \$5,747 | \$5,747 | \$5,7 |
| Morikami Park Septic System Replacement | \$150,000 | \$159,500 | \$45,169 | \$30, |
| ake Lytal Park Septic System Replacement | \$50,000 | \$90 | \$90 | \$ |
| Veterans Park Irrigation Well Replacement | \$50,000 | \$24,262 | \$24,262 | \$24,2 |
| Subtotal for Sanitary Sewer/Septic Systems : | \$950,000 | \$1,528,089 | \$1,219,008 | \$494,8 |
| 610 - Sport Court Replacement/ Resurfacing | | | | |
| Haverhill Park Racquetball Court Replacement | \$270,000 | \$302,940 | \$42,867 | \$33,3 |
| Cabana Colony Basketball Court Resurfacing | \$12,000 | \$12,000 | \$12,000 | \$12,0 |
| Nest Jupiter Park Basketball Court Resurfacing | \$20,000 | \$20,000 | \$20,000 | \$20,0 |
| Caloosa Park Racquetball Court Replacement | \$810,000 | \$810,000 | \$715,837 | \$172,8 |
| ake Lytal Park Racquetball Court Replacement | \$270,000 | \$323,248 | \$40,041 | \$33,2 |
| Duncan Padget Park Racquetball Court Replacement | \$135,000 | \$0 | \$0 | |
| Subtotal for Sport Court Replacement/ Resurfacing : | \$1,517,000 | \$1,468,188 | \$830,745 | \$271,3 |
| S12 - Sports Lighting Replacement | | | | |
| Sports Lighting Replacement Countywide FY17 | \$4,200,000 | \$4,200,000 | \$4,200,000 | \$4,200,0 |
| Sports Lighting Replacement Countywide FY18 | \$1,200,000 | \$393,298 | \$393,298 | \$393,2 |
| Sports Lighting Replacement Countywide FY19 | \$200,000 | \$21,034 | \$21,034 | \$21,0 |
| Sports Lighting Replacement Countywide FY20 | \$1,300,000 | \$927,000 | \$854,847 | \$827,6 |
| Sports Lighting Replacement Countywide FY21 | \$4,050,000 | \$3,749,000 | \$2,847,365 | \$2,845,8 |
| Sports Lighting Replacement Countywide FY22 | \$900,000 | \$240,881 | \$240,881 | \$240,8 |
| Subtotal for Sports Lighting Replacement : | \$11,850,000 | \$9,531,213 | \$8,557,425 | \$8,528, |
| 790 - Department Reserves | | | | |
| Parks Department Reserves | \$0 | \$412,994 | \$0 | |
| Subtotal for Department Reserves : | \$0 | \$412,994 | \$0 | |
| Total for Parks and Recreation: | \$117,559,050 | \$231,483,370 | \$118,984,101 | \$45,329, |

Palm Beach County Infrastructure Sales Tax Program



Appropriated - Detailed

| Description | Original Budget | Amended Budget | Committed Costs | Expended Costs |
|------------------------------------|-----------------|----------------|-----------------|----------------|
| | Program | | | |
| Z90 - Department Reserves | | | | |
| Program Reserves | \$0 | \$0 | \$0 | \$0 |
| Subtotal for Department Reserves : | \$0 | \$0 | \$0 | \$0 |
| Total for Program: | \$0 | \$0 | \$0 | \$0 |
| Grand Totals: | \$658,881,374 | \$873,585,685 | \$421,630,245 | \$314,137,647 |
| Granu rotals. | φ000,001,074 | ψ013,303,003 | Ψ421,000,240 | ψ514,157,047 |