

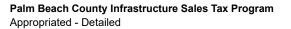
Palm Beach County Infrastructure Sales Tax Program

Appropriated - Detailed

Data Date: 11/16/2023

IST FUNDING THROUGH CURRENT FISCAL YEAR ONLY

Subtotal for Belvedero Rd. Canal Piping: \$1,000,000 \$1,000,000 \$73,500 \$25,11	Description	Original Budget	Amended Budget	Committed Costs	Expended Costs
Subtotal for Belvedere Rd. Canal Piping \$1,000,000 \$1,400,000 \$73,530 \$25,11		Engineering			
Subtotal for Belvedere Rd. Canal Piping: \$1,000,000 \$1,000,000 \$73,500 \$25,11	302 - Belvedere Rd. Canal Piping				
Section Sect	Belvedere Rd. Canal Piping	\$1,000,000	\$1,400,000	\$73,530	\$25,19
Smith Sundy Rd. over LWDD Lat. 33 Canal (PB934411) Family Beach Lakes Blvd over FEC RR (937700) \$8,000,000 \$8,000,000 \$1,158,000,000 \$1,1	Subtotal for Belvedere Rd. Canal Piping :	\$1,000,000	\$1,400,000	\$73,530	\$25,19
Parlin Bench Lakes Bivd over FEC RIR (937708) Parlin Bench Lakes Bivd over FEC RIR (937708) Parlin Bench Lakes Bivd over FEC RIR (937708) Parlin Bench Lakes Bivd over Cyprass Creek (18 8) (934728) Parlin Riv Riv Cyprass Creek (18 8) (934729) Parlin Riv Cy	B04 - Bridge Modifications				
Sease Colorine Dr. over Lake Basis Canal (PB934354) \$00000 \$1,000,000 \$342 \$242 \$242 \$240	Smith Sundy Rd. over LWDD Lat. 33 Canal (PB934411)	\$600,000	\$1,750,000	\$455,021	\$341,92
	Palm Beach Lakes Blvd over FEC R/R (937709)	\$6,000,000	\$6,000,000	\$1,518,876	\$332,56
State Stat	ake Osborne Dr. over Lake Bass Canal (PB934354)	\$600,000	\$1,500,000	\$384,113	\$296,77
Samukik Rd. over LWDD Lat. 30 Canal (934455) \$600,000 \$600,000 \$268,223 \$2.3	Oonald Ross Rd. over Cypress Creek (N Br) (934128)	\$900,000	\$242	\$242	\$24
Stant Moore Rd. over LWDD E-4 Canal (PB934426) \$10,000 \$20 \$30	Oonald Ross Rd. over Cypress Creek (S Br) (934129)	\$900,000	\$242	\$242	\$24
Seas Cocan Ave. (C-812) over Hypotius Island Lagoon (934347) \$150,000 \$150,000 \$50,000 \$59,659 \$35,65 \$35,67 \$35,67 \$35,000 \$150,000 \$59,659 \$35,65 \$35,67 \$35,000 \$150,000 \$59,659 \$35,65 \$35,65 \$35,000 \$100,000 \$59,000 \$29,928 \$20,11 \$35,000 \$11,300,484 \$27,21,459 \$1,035,22 \$30,25 \$30,2	Barwick Rd. over LWDD Lat. 30 Canal (934455)	\$600,000	\$600,000	\$268,223	\$2,33
Ser. Property Property Ser.	Clint Moore Rd. over LWDD E-4 Canal (PB934426)	\$600,000	\$0	\$0	\$
\$20.00	East Ocean Ave. (C-812) over Hypoluxo Island Lagoon (934347)	\$150,000	\$800,000	\$5,155	\$5,15
Subtotal for Bridge Modifications : \$10,850,000 \$11,300,484 \$2,721,459 \$1,035,2 308 - Bridge Replacements Sith Ave. So. over Lake Osborne (LWDD E-4 Canal)(S Bir/ East bound) (934307 \$6,000,000 \$6,000,000 \$5,665,200 \$3,777,7 Fordida Mango Rd. over LWDD Lat. 8 Canal (PB934338 \$700,000 \$27,000,000 \$13,710 \$13,7 Prairie Rd. over LWDD Lat. 8 Canal (PB934334) \$200,000 \$2,700,000 \$11,000,692 \$1,000,692	CR-700 over SFWMD L-13 Canal (930085)	\$200,000	\$150,000	\$59,659	\$35,94
888 - Bridge Replacements 8th Ave. So. over Lake Osborne (LWDD E-4 Canal)(S Br/ East bound) (934307 \$6,000,000 \$5,000,000 \$5,606,200 \$3,777,77 - Florida Mango Rd. over LWDD Lat. 8 Canal (FB934338 \$700,000 \$2,700,000 \$13,710 \$13,7 - Florida Mango Rd. over LWDD Lat. 8 Canal (939940 \$2,700,000 \$2,700,000 \$1,008,692 \$1,00	CR-880 over SFWMD L-14 Canal @ 6 Mile Bend (930038)	\$100,000	\$500,000	\$29,928	\$20,11
Sth Ave. So. over Lake Osborne (LWDD E-4 Canal)(S Br/ East bound) (934307 \$6,000,000 \$6,000,000 \$6,605,200 \$3,777,77.	Subtotal for Bridge Modifications :	\$10,650,000	\$11,300,484	\$2,721,459	\$1,035,29
Storida Mango Rd. over LWDD Lat. 8 Canal (PB94338 \$700,000 \$2,700,000 \$13,710 \$13,77	808 - Bridge Replacements				
\$\frac{1}{12} \text{Reg} (0id SR 80) \text{Over C-51 Canal (930940} \qua	ith Ave. So. over Lake Osborne (LWDD E-4 Canal)(S Br/ East bound) (934307	\$6,000,000	\$6,000,000	\$5,665,200	\$3,777,75
### ### ### ### ### ### ### ### ### ##	Florida Mango Rd. over LWDD Lat. 8 Canal (PB934338	\$700,000	\$700,000	\$697,423	\$697,16
Kudza Rd. over LWDD Lat. 8 Canal (934312) \$700,000 \$835,003 \$836,995 \$835,00 Prosperity Farms Rd. over SFWMD C-17 Canal (934116) \$2,000,000 \$8,000,000 \$515,498 \$441,51 Belvedere Rd over E-3 canal (934205 & 934206) \$1,800,000 \$2,100,000 \$615,113 \$288,3 Ababass Dr. over LWDD Lat. 2 Canal (934237) \$700,000 \$700,000 \$539,037 \$349,71 Congress Ave. over PBC Lat. 2 Canal (934251) \$800,000 \$1,200,000 \$198,827 \$132,71 Sam Senter Rd. over Ocean Canal (SFWMD Lat. 13 Canal) (934513) \$600,000 \$600,000 \$662,277 \$40,4 Congress Ave. over LWDD Lat. 24 Canal (PB934337) \$600,000 \$1,100,000 \$1,086,714 \$114,3 Forriskscrew Blvd. over SFWMD Minimi Canal (934502) \$900,000 \$800,000 \$1,437 \$1,4 Uplier Beach Rd. over Branch of ICWW (934125) \$700,000 \$500,000 \$30,74,75 \$32,0 Summit Blvd. over C-51 Canal (934201) \$2,000,000 \$30,000,000 \$5,709 \$5,709 Subtotal for Bridge Replacements : \$21,750,000 \$30,743,695 \$12,365,996 \$7,790,5 <td>CR 880 (Old SR 80) Over C-51 Canal (930940</td> <td>\$2,700,000</td> <td>\$2,700,000</td> <td>\$13,710</td> <td>\$13,71</td>	CR 880 (Old SR 80) Over C-51 Canal (930940	\$2,700,000	\$2,700,000	\$13,710	\$13,71
Prosperity Farms Rd. over SFWMD C-17 Canal (934116) \$2,000,000 \$8,000,000 \$515,498 \$441,5 \$2,000,000 \$1,000,00	Prairie Rd. over LWDD Lat. 8 Canal (PB934334)	\$600,000	\$1,008,692	\$1,008,692	\$1,008,69
Selvedere Rd over E-3 canal (934205 & 934206) \$1,800,000 \$2,100,000 \$615,113 \$288,3 Nabasso Dr. over LWDD Lat. 2 Canal (934237) \$700,000 \$700,000 \$539,037 \$349,77 Congress Ave. over PBC Lat. 2 Canal (934251) \$800,000 \$1,200,000 \$198,827 \$132,77 Sam Senter Rd. over Ocean Canal (SFWMD Lat. 13 Canal) (934513) \$600,000 \$600,000 \$600,000 \$68,277 \$40,44 Congress Ave. over LWDD Lat. 24 Canal (PB934479) \$600,000 \$1,100,000 \$1,086,714 \$114,39 Conferes Ave. over LWDD Lat. 9 Canal (PB934337) \$700,000 \$700,000 \$0 Confescrew Blvd. over SFWMD Miami Canal (934502) \$900,000 \$800,000 \$1,437 \$1,44 Uputer Beach Rd. over Branch of ICWW (934125) \$700,000 \$500,000 \$307,475 \$32,00 Committed Blvd. over C-51 Canal (934201) \$2,000,000 \$3,000,000 \$806,291 \$51,88 Could Rd. over SFWMD Lat. 14 Canal (Hillisboro Canal) (934519) \$250,000 \$30,743,695 \$12,365,996 \$7,790,55 CO2 - CR 880 Canal Bank Stabilization \$5,000,000 \$5,000,000 \$2,613,129 \$2,387,45 CO2 - Drainage (Pipe Replacements)	Kudza Rd. over LWDD Lat. 8 Canal (934312)	\$700,000	\$835,003	\$836,595	\$835,00
Wabasso Dr. over LWDD Lat. 2 Canal (934237) \$700,000 \$700,000 \$539,037 \$349,77 Congress Ave. over PBC Lat. 2 Canal (934251) \$800,000 \$1,200,000 \$198,827 \$132,77 Sam Senter Rd. over Ocean Canal (SFWMD Lat. 13 Canal) (934513) \$600,000 \$600,000 \$600,000 \$1,100,000 \$1,086,714 \$114,3 Congress Ave. over LWDD Lat. 24 Canal (PB934479) \$600,000 \$700,000 \$1,000,000	Prosperity Farms Rd. over SFWMD C-17 Canal (934116)	\$2,000,000	\$8,000,000	\$515,498	\$441,59
Sempress Ave. over PBC Lat. 2 Canal (934251) \$800,000 \$1,200,000 \$198,827 \$132,77 \$40,40 \$100,000 \$66,277 \$40,40 \$100,000 \$66,277 \$40,40 \$100,000 \$66,277 \$40,40 \$100,000 \$1,000,000 \$1,006,714 \$114,30 \$100,000 \$1,000,000 \$1,006,714 \$114,30 \$100,000 \$1,000,000 \$1,000,000 \$1,006,714 \$114,30 \$100,000 \$1,000,000	Belvedere Rd over E-3 canal (934205 & 934206)	\$1,800,000	\$2,100,000	\$615,113	\$288,31
Sam Senter Rd. over Ocean Canal (SFWMD Lat. 13 Canal) (934513) \$600,000 \$600,000 \$68,277 \$40,40 Congress Ave. over LWDD Lat. 24 Canal (PB934479) \$600,000 \$1,100,000 \$1,086,714 \$114,30 Florida Mango Rd. over LWDD Lat. 9 Canal (PB934337) \$700,000 \$700,000 \$0 \$0 Corkscrew Blvd. over SFWMD Miami Canal (934502) \$900,000 \$800,000 \$1,437 \$1,40 Florida Bank over Branch of ICWW (934125) \$700,000 \$500,000 \$307,475 \$32,00 Florida Blvd. over C-51 Canal (934201) \$2,000,000 \$3,000,0	Nabasso Dr. over LWDD Lat. 2 Canal (934237)	\$700,000	\$700,000	\$539,037	\$349,78
Scongress Ave. over LWDD Lat. 24 Canal (PB934479) \$600,000 \$1,100,000 \$1,086,714 \$114,33	Congress Ave. over PBC Lat. 2 Canal (934251)	\$800,000	\$1,200,000	\$198,827	\$132,75
Spont Spon	Sam Senter Rd. over Ocean Canal (SFWMD Lat. 13 Canal) (934513)	\$600,000	\$600,000	\$68,277	\$40,40
Supplier Beach Rd. over Branch of ICWW (934125) \$900,000 \$800,000 \$1,437 \$1,437	Congress Ave. over LWDD Lat. 24 Canal (PB934479)	\$600,000	\$1,100,000	\$1,086,714	\$114,35
Summit Blvd. over Branch of ICWW (934125) \$700,000 \$500,000 \$307,475 \$32,00	Florida Mango Rd. over LWDD Lat. 9 Canal (PB934337)	\$700,000	\$700,000	\$0	\$
\$2,000,000 \$3,000,000 \$806,291 \$51,80	Corkscrew Blvd. over SFWMD Miami Canal (934502)	\$900,000	\$800,000	\$1,437	\$1,43
Duda Rd. over SFWMD Lat. 14 Canal (Hillsboro Canal) (934519) \$250,000 \$800,000 \$5,709 \$5,709 Subtotal for Bridge Replacements : \$21,750,000 \$30,743,695 \$12,365,996 \$7,790,5 C02 - CR 880 Canal Bank Stabilization \$5,000,000 \$5,000,000 \$2,613,129 \$2,387,4 Subtotal for CR 880 Canal Bank Stabilization : \$5,000,000 \$5,000,000 \$2,613,129 \$2,387,4 D02 - Drainage (Pipe Replacements)	Jupiter Beach Rd. over Branch of ICWW (934125)	\$700,000	\$500,000	\$307,475	\$32,02
Subtotal for Bridge Replacements : \$21,750,000 \$30,743,695 \$12,365,996 \$7,790,5 C02 - CR 880 Canal Bank Stabilization \$5,000,000 \$5,000,000 \$2,613,129 \$2,387,4 Subtotal for CR 880 Canal Bank Stabilization : \$5,000,000 \$5,000,000 \$2,613,129 \$2,387,4 D02 - Drainage (Pipe Replacements) \$5,000,000 \$5,000,000 \$2,613,129 \$2,387,4	Summit Blvd. over C-51 Canal (934201)	\$2,000,000	\$3,000,000	\$806,291	\$51,83
C02 - CR 880 Canal Bank Stabilization CR 880 Canal Bank Stabilization Subtotal for CR 880 Canal Bank Stabilization: \$5,000,000 \$5,000,000 \$2,613,129 \$2,387,4000000000000000000000000000000000000	Ouda Rd. over SFWMD Lat. 14 Canal (Hillsboro Canal) (934519)	\$250,000	\$800,000	\$5,709	\$5,70
CR 880 Canal Bank Stabilization \$5,000,000 \$5,000,000 \$2,613,129 \$2,387,40 Subtotal for CR 880 Canal Bank Stabilization: \$5,000,000 \$5,000,000 \$2,613,129 \$2,387,40 D02 - Drainage (Pipe Replacements) \$2,000,000 \$2,000,000 \$2,613,129 \$2,387,40	Subtotal for Bridge Replacements :	\$21,750,000	\$30,743,695	\$12,365,996	\$7,790,52
Subtotal for CR 880 Canal Bank Stabilization : \$5,000,000 \$5,000,000 \$2,613,129 \$2,387,4	C02 - CR 880 Canal Bank Stabilization				
2002 - Drainage (Pipe Replacements)	CR 880 Canal Bank Stabilization	\$5,000,000	\$5,000,000	\$2,613,129	\$2,387,40
	Subtotal for CR 880 Canal Bank Stabilization :	\$5,000,000	\$5,000,000	\$2,613,129	\$2,387,40
Sections of Kirk Road \$500,000 \$413,014 \$413,014 \$413,0	002 - Drainage (Pipe Replacements)				
	Sections of Kirk Road	\$500,000	\$413,014	\$413,014	\$413,01






Description	Original Budget	Amended Budget	Committed Costs	Expended Costs
	Engineering			
002 - Drainage (Pipe Replacements)				
arious other locations Countywide	\$1,600,000	\$1,600,000	\$1,208,085	\$1,183,3
Sections of Randolph Siding Rd.	\$600,000	\$600,000	\$101,020	\$101,0
Sections of Indiantown Road Pipe	\$200,000	\$149,566	\$149,567	\$149,
Subtotal for Drainage (Pipe Replacements) :	\$2,900,000	\$2,762,580	\$1,871,686	\$1,846,
004 - Drainage Improvements				
11A from US1 to Donald Ross	\$500,000	\$1,000,000	\$125,794	\$109,
Congress Ave. north of Linton Blvd.	\$500,000	\$500,000	\$80,516	\$57,
sustralian Ave. from Banyan St. to 45th St.	\$10,000,000	\$10,000,000	\$1,982,316	\$1,110,
Congress Ave. @ Palm Beach Lakes	\$500,000	\$500,000	\$0	
laverhill Rd from Lake Worth Road to 10th Ave.	\$500,000	\$500,000	\$107,195	\$97,
Seminole Colony east (Okeechobee/Military)	\$1,200,000	\$1,500,000	\$299,742	\$147,I
Seminole Colony west (Okeechobee/Military)	\$1,000,000	\$1,300,000	\$148,557	\$4,
Orange Blvd. from Seminole Pratt Whitney to Royal Palm Beach Blvd.	\$600,000	\$600,000	\$2,637	\$2,
Subtotal for Drainage Improvements :	\$14,800,000	\$15,900,000	\$2,746,758	\$1,529,
P04 - Pathways				
Hood Road from Briarlake Dr. to W. of Turnpike	\$200,000	\$477,261	\$477,261	\$477,
Belvedere Road canal piping and sidewalk addition (62nd Dr. N. to Haverhill park)	\$2,400,000	\$3,600,000	\$97,209	\$66,
Center St. from Old Dixie Highway to Alt. A1A	\$400,000	\$740	\$740	\$
Randolph Siding Rd. from 110th Ave. N. to Jupiter Farms Rd.	\$400,000	\$400,000	\$0	
Subtotal for Pathways :	\$3,400,000	\$4,478,001	\$575,210	\$544
R04 - Resurfacing				
Voolbright Road from Military Trail to Lawrence Road	\$1,000,000	\$792,152	\$792,153	\$792,
filitary Trail from PGA Blvd. to Donald Ross Rd.	\$1,800,000	\$1,576,226	\$1,576,226	\$1,576,
Gun Club Rd. from Jog Rd. to Congress Ave.	\$1,400,000	\$841,011	\$841,011	\$841,
laverhill Rd.from Okeechobee Blvd. to Roebuck Rd.	\$1,200,000	\$707,123	\$707,123	\$707,
antana Rd. from west of SR7 to Turnpike	\$900,000	\$850,873	\$850,873	\$850,
CR A1A from Donald Ross Rd. to Marcinski	\$300,000	\$237,996	\$237,997	\$237,
CR 880	\$2,400,000	\$2,600,000	\$2,150,865	\$1,323,
Brown's Farms Road	\$1,600,000	\$1,800,000	\$1,509,374	\$1,159,
filitary Tr. from Hypoluxo Rd. to Lake Worth Rd.	\$2,200,000	\$1,782,687	\$1,782,688	\$1,782,
awerence Rd. from Boynton Beach Blvd. to Lantana Rd.	\$1,600,000	\$1,691,783	\$1,691,784	\$1,691,
lorthlake Blvd. from Military Trail to Beeline Hwy.	\$1,500,000	\$1,296,344	\$1,296,344	\$1,296,
Okeechobee Blvd. from Sem. Pratt Whitney Rd to Royal Palm Beach Blvd.	\$1,500,000	\$1,174,063	\$1,174,063	\$1,174,
filitary Trail from County Line to Palmetto Park Rd	\$900,000	\$572,987	\$572,987	\$572,
Summit Blvd from Military Tr to Congress Ave.	\$700,000	\$574,408	\$574,408	\$574,
Congress Ave. from Miner Rd. to south of Hypoluxo Rd.	\$600,000	\$455,403	\$455,402	\$455
olf Road from Military Trail to Congress Ave.	\$600,000	\$688,717	\$688,717	\$688
ongress Ave. from Lake Ida Rd. to Summit Dr.	\$500,000	\$498,454	\$498,453	\$498
annon Gate (residential roads)	\$400,000	\$238,477	\$238,478	\$238
uda Extension from C.R. 880 to Gator Blvd.	\$300,000	\$212,005	\$212,006	\$212
am Center Rd. from C.R. 880 to Gator Blvd.	\$200,000	\$181,890	\$181,890	\$181
Community Dr. from Haverhill Rd. to Military Trail	\$200,000	\$187,044	\$187,044	\$187
ratt Whitney Rd. from Indiantown Rd. to north County line	\$200,000	\$133,066	\$133,066	\$133,
	\$200,000	\$192,013	\$192,013	\$192,
Old Boynton Rd. from Knuth Rd. to Congress Ave.	\$200,000	Ψ132,013	y.u=,u.u	V.V=

Prolog ConvergePrinted on: 12/8/2023Palm_BeachPage 2 of 11



Description	Original Budget	Amended Budget	Committed Costs	Expended Costs
	Engineering			
R04 - Resurfacing				
log Road from Lake Ida Rd to Boynton Beach Blvd	\$1,800,000	\$2,191,121	\$2,191,122	\$2,191,1
SW 18th St. from SR7 to Boca Rio Rd.	\$900,000	\$822,297	\$822,296	\$822,2
Lantana Rd from I-95 to US-1	\$500,000	\$600,000	\$2,920	\$2,9
Pinehurst Dr. from Lake Worth Rd. to Forest Hill Blvd.	\$500,000	\$536,328	\$536,328	\$536,
log Rd. from Summit Blvd to Gun Club Rd.	\$400,000	\$415,825	\$432,763	\$415,
Frederick Small Rd from Central Blvd. to Military Trail	\$300,000	\$287,784	\$287,783	\$287,
Noolbright Rd. from Lawerence Rd to Congress Ave.	\$200,000	\$199,335	\$199,335	\$199,
rederick Small Rd. from Military Trail to Palmwood Rd.	\$200,000	\$270,040	\$270,040	\$270,
Northtree (residential roads)	\$200,000	\$195,062	\$195,061	\$195,
yons Rd from Hillsboro Canal to Boca Lago Blvd.	\$1,000,000	\$724,668	\$724,668	\$724,
ake Ida Rd from Congress Ave to Swinton Ave.	\$700,000	\$718,003	\$718,003	\$718,
Okeechobee Blvd from Royal Palm Beach Blvd. to Wildcat Way	\$700,000	\$629,632	\$629,632	\$629,
ligh Ridge Road from Hypoluxo Rd to Lake Osbourne Dr	\$400,000	\$378,459	\$378,460	\$378,
Central Blvd. from Indian Creek Parkway to Indiantown Rd.	\$300,000	\$299,984	\$299,985	\$299,
Boca Rio Rd. from S.W. 18th St. to Glades Rd.	\$300,000	\$300,000	\$295,485	\$
Prosperity Farms Rd. from Northlake Blvd. to Alamanda Dr.	\$200,000	\$199,084	\$199,083	\$199,
Seacrest Blvd from Gulfstream Blvd. to Hypoluxo Rd.	\$2,400,000	\$2,108,325	\$2,108,325	\$2,108,
Hypoluxo Rd. from Military Trail to U.S. 1	\$1,400,000	\$1,568,623	\$1,568,623	\$1,568,
Congress Ave. from Palm Beach Lakes to 45th St.	\$1,000,000	\$1,250,000	\$901,675	\$1,
Belvedere Rd. from Benoist Farms to Jog Rd.	\$900,000	\$916,387	\$916,343	\$916,
El Clair Ranch Rd from Lake Ida Rd. to Woolbright Rd.	\$800,000	\$642,625	\$642,625	\$642
Crestwood Bivd. from Folsom Rd. to Okeechobee Bivd.	\$700,000	\$649,276	\$649,276	\$649
Noolbright Rd. from Congress Ave to Federal Hwy.	\$600,000	\$928,671	\$928,671	\$928
Folsom Rd from Crestwood Blvd. to Okeechobee Blvd.	\$300,000	\$298,537	\$298,538	\$298,
Hatton Hwy. from Gator Blvd. to State Rd 80	\$300,000	\$229,379	\$227,086	\$227,
antana Rd. from Fla. Turnpike to Hagen Ranch Rd	\$300,000	\$335,440	\$335,440	\$335
Sarden Rd. from Bee Line Hwy. to Investment Ln.	\$300,000	\$1,000,000	\$24,158	\$13,
Curlee Rd. from State Rd 80 to West Sugar House Rd.	\$200,000	\$128,137	\$128,137	\$128
Davis Road from Melaleuca Ln. to Lake Worth Rd.	\$200,000	\$242	\$242	\$
Palmetto Park Rd. from Glades Rd. to Crawford Blvd.	\$3,700,000	\$4,800,000	\$4,672,357	\$3,994,
og Rd. from Linton Blvd to Lake Ida Rd	\$800,000	\$1,400,000	\$1,367,393	\$1,367,
0Th Ave N. from Pinehurst Dr. to Haverhill Rd.	\$700,000	\$1,000,000	\$978,677	\$978,
log Rd. from Glades Rd. to Yamato Rd.	\$700,000	\$700,000	\$393,070	\$393,
Palm Beach Lakes Blvd. from I-95 to U.S. 1	\$700,000	\$1,600,000	\$990,746	\$990,
Belvedere Rd. from Jog Rd. to Haverhill Rd.	\$600,000	\$800,000	\$679,165	\$679,
Vestgate Ave. from Military Trail to Congress Ave.	\$500,000	\$750,000	\$278,144	\$278,
Palm Beach Lakes Blvd. from Okeechobee Blvd. to I-95	\$400,000	\$900,000	\$629,354	\$629,
S.W. 8th St. from S.W. 65th Ave. to Boca Rio Rd.	\$400,000	\$405,195	\$405,195	\$405
Sandy Run Rd. from 120th Place N. to Jupiter Farms Rd.	\$300,000	\$312,365	\$312,365	\$312
Prosperity Farms Rd. from Hood Rd. to Donald Ross Rd.	\$300,000	\$262,941	\$262,941	\$262,
ipers Glen Blvd. from Jog Rd. to Military Trail	\$200,000	\$500,000	\$395,314	\$395,
la Mango Rd. from Belvedere Rd. to N. of Old Okeechobee Rd.	\$200,000	\$270,000	\$165,010	\$149,
antana Rd. from Hagen Ranch Rd. to I-95	\$2,000,000	\$3,280,000	\$6,070	\$6,
Rodgers Rd. from County line to Miami Canal Rd.	\$500,000	\$570,000	\$516,614	\$466,
Orange Blvd. from Seminole Pratt Whitney Rd. to Coconut Rd.	\$500,000	\$840,000	\$1,671	\$400,
		\$650,000		\$579,
Old Boynton Rd. from Military Trail to Knuth Rd.	\$500,000	φυου,υυυ	\$627,233	φ3/9,

 Prolog Converge
 Printed on: 12/8/2023
 Palm_Beach
 Page 3 of 11





escription	Original Budget	Amended Budget	Committed Costs	Expended Costs
	Engineering			
04 - Resurfacing				
oca Del Mar (Powerline to Palmetto)	\$400,000	\$450,000	\$398,051	\$363,0
OTh Ave N. from Congress Ave. to I-95	\$400,000	\$640,000	\$639,392	\$1,4
irk Rd. from Meleleuca Ln. to Purdy Ln.	\$400,000	\$600,000	\$1,058	\$1,0
ongress Ave. from Okeechobee Blvd. to Palm Beach Lakes Blvd.	\$400,000	\$580,000	\$578,888	\$1,2
enter St. from Indiantown Rd. to Alt A-1-A	\$300,000	\$0	\$0	
lexander Run from Randolph Siding Rd. to Indiantown Rd.	\$300,000	\$300,000	\$300,000	\$300,0
ld Dixie Hwy. from Alt A-1-A to County Line Rd.	\$300,000	\$500,000	\$882	\$8
abit Rd. from Dead End to N.W. Ave G	\$200,000	\$340,000	\$676	\$6
ldorado Dr. from Pee Hokey Dr. to Muck City Rd.	\$200,000	\$41,770	\$41,769	\$41,7
eville St. from Pee Hokey Dr. to Muck City Rd.	\$200,000	\$50,186	\$50,185	\$50,
pe Louis Blvd. from Dead End to Muck City Rd.	\$200,000	\$48,191	\$48,190	\$48,
odgers Rd. from County line to E. 1.5 miles	\$200,000	\$0	\$0	
ustralian Ave. from 45th St. to Blue Heron Blvd.	\$200,000	\$800,000	\$799,013	\$1,7
dian / Scott / Spafford from Okeechobee Blvd. to Gardinia Ave.	\$200,000	\$240,000	\$477	\$4
ake Ridge Blvd. from State Rd. 7 to Yamato Rd.	\$200,000	\$260,000	\$0	
oca Chase Dr. from Waterberry Dr. to State Rd. 7	\$200,000	\$530,000	\$0	
lavor Pict Rd. from Jog Rd. to Military Trail	\$200,000	\$500,000	\$0	
ongress Ave. from Clint Moore Rd. to Lake Ida Rd.	\$2,400,000	\$3,300,000	\$0	
ilitary Trail from Palmetto Park Rd to Clint Moore Rd.	\$2,300,000	\$3,100,000	\$2,781,019	\$2,593,5
uck City Rd. from S.R. 700 to State Market Rd.	\$800,000	\$950,000	\$0	, , , , , , , , , , , , , , , , , , , ,
.W. 18th St. from Boca Rio Rd. to Military Trail	\$700,000	\$1,300,000	\$0	
eminole Manor (residential roads)	\$500,000	\$700,000	\$0	
am Estates (residential roads)	\$500,000	\$650,000	\$0	
oyal Palm Beach Blvd. from 40th St. to Persimmon Blvd.	\$400,000	\$500,000	\$0	
og Rd. from Forest Hill Blvd. to Summit Blvd.	\$400,000	\$700,000	\$0	
	\$300,000	\$600,000	\$0	
resthaven Blvd. from Jog Rd. to Military Trail				
akes of Boca Raton (residential roads)	\$200,000	\$800,000	\$0	
itta Rd. from Dead End to Corkscrew Blvd.	\$200,000	\$200,000	\$0	
urdy Ln. from E-3 Canal to Kirk Rd.	\$200,000	\$400,000	\$0	
lanchette Trail from Lake Worth Rd. to Arrowhead Dr.	\$200,000	\$200,000	\$0	
ioneer Rd. from Dead End to Jog Rd.	\$200,000	\$250,000	\$0	
ubtotal for Resurfacing :	\$67,700,000	\$77,542,404	\$54,641,510	\$48,497,0
08 - Signals and Signal Systems				
oynton Beach Blvd. & Seacrest Blvd.	\$400,000	\$650,000	\$72,176	\$14,9
lue Heron Blvd. & Riviera FS # 2	\$400,000	\$18,572	\$18,574	\$18,
ideo Detection (80 +/- intersection)	\$1,300,000	\$1,300,000	\$199,597	\$199,
e Chalet Blvd. & Military Trail	\$400,000	\$550,000	\$88,677	\$45,
tlantic Avenue & Hamlet Drive	\$400,000	\$400,000	\$670	\$6
5th Street (Military Tr. to Broadway)	\$400,000	\$400,000	\$670	\$6
ypoluxo Road & Military Trail	\$400,000	\$650,000	\$149,739	\$70,5
ld Boynton & Military Trail	\$400,000	\$484	\$484	\$-
ummit Blvd. & Haverhill Road	\$400,000	\$550,000	\$111,154	\$47,8
antana Road & Congress Avenue	\$400,000	\$650,000	\$136,339	\$39,
oynton Beach Blvd. & Military Trail	\$400,000	\$400,000	\$794	\$7
R 7 (Glades to SW 18th Avenue)	\$300,000	\$300,000	\$555	\$5
oynton Beach Blvd. (SR7 to I-95)	\$500,000	\$500,000	\$0	

Prolog ConvergePrinted on: 12/8/2023Palm_BeachPage 4 of 11



Description	Original Budget	Amended Budget	Committed Costs	Expended Costs
	Engineering			
S08 - Signals and Signal Systems				
15th Street & Tamarind Avenue	\$500,000	\$500,000	\$0	
Cascades Isle Blvd. & Jog Road	\$400,000	\$450,000	\$0	
Donald Ross Road & Military Trail	\$400,000	\$650,000	\$0	
Dkeechobee Blvd. & Military Trail	\$600,000	\$600,000	\$0	
Dkeechobee Blvd. & Haverhill Road	\$500,000	\$500,000	\$0	
Forest Hill Blvd. (South Shore Blvd. to I-95)	\$500,000	\$500,000	\$0	
Mostly along US-1/Dixie Highway	\$500,000	\$500,000	\$0	
School Zone System Upgrade	\$500,000	\$497,779	\$497,780	\$497,7
Atlantic Avenue & Military Trail	\$400,000	\$400,000	\$0	
N. Atlantic Avenue (Lyons Rd. to Congress Ave)	\$400,000	\$400,000	\$0	
Subtotal for Signals and Signal Systems :	\$10,800,000	\$11,366,835	\$1,277,211	\$937,
S14 - Street Lighting				
Street Lighting LED Replacements Countywide FY18	\$1,950,000	\$1,950,000	\$1,825,986	\$632,9
Street Lighting LED Replacements Countywide FY19	\$820,000	\$820,000	\$262,123	\$8,0
Belvedere Homes	\$180,000	\$180,000	\$914	\$9
San Castle	\$180,000	\$180,000	\$291	\$2
Street Lighting LED Replacements Countywide FY20	\$12,000	\$12,000	\$494	\$4
Street Lighting LED Replacements Countywide FY21	\$2,180,000	\$2,180,000	\$261,406	\$81,6
SR-7 High Mast Towers Rehab (Hypoluxo to N. of Lake Worth Rd.)	\$500,000	\$500,000	\$837	\$8
Southern Blvd. Pines / Wallis Rd. west	\$180,000	\$180,000	\$301	\$3
Limestone Creek	\$180,000	\$180,000	\$333	\$3
Street Lighting LED Replacements Countywide FY22	\$840,000	\$840,000	\$1,554	\$1,5
Street Lighting LED Replacements Countywide FY23	\$1,830,000	\$1,830,000	\$0	
Ranch Haven/Laura Lane	\$180,000	\$180,000	\$0	
Street Lighting LED Replacements Countywide FY24	\$815,000	\$815,000	\$0	
Pleasant Ridge	\$180,000	\$180,000	\$0	
SR-7 (Whitehorse Dr. to Hypoluxo Rd.)	\$0	\$106,000	\$27,584	\$26,0
Subtotal for Street Lighting :	\$10,027,000	\$10,133,000	\$2,381,824	\$753,4
S16 - Striping				
Sections of Jog Road	\$900,000	\$900,000	\$493,063	\$389,5
Sections of Military Trail	\$700,000	\$700,000	\$405,524	\$137,4
Sections of Congress Avenue	\$500,000	\$500,000	\$241,555	\$241,5
Sections of Gateway Blvd.	\$100,000	\$100,000	\$76,915	\$76,9
Sections of Seacrest Blvd.	\$150,000	\$150,000	\$31,770	\$31,7
Sections of Old Dixie Hwy.	\$250,000	\$250,000	\$28,711	\$28,
Sections of Clint Moore Road	\$100,000	\$100,000	\$47,104	\$47,
Sections of Hagen Ranch Road	\$200,000	\$200,000	\$58,750	\$49,6
Sections of Palm Beach Lakes Blvd.	\$50,000	\$50,000	\$29,252	\$29,2
Sections of Lyons Road	\$400,000	\$400,000	\$243,358	\$243,3
Sections of Haverhill Road	\$300,000	\$300,000	\$127,312	\$103,4
Sections of Belvedere Road	\$275,000	\$275,000	\$110,533	\$110,
Sections of Yamato Road	\$175,000	\$175,000	\$94,356	\$94,3
Sections of Indiantown Road Striping	\$275,000	\$275,000	\$183,221	\$183,2
Sections of Palmetto Park Road	\$275,000	\$275,000	\$53,050	\$53,0
Sections of Hypoluxo Road	\$275,000	\$275,000	\$102,178	\$102,

Prolog ConvergePrinted on: 12/8/2023Palm_BeachPage 5 of 11



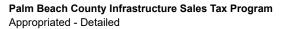
escription	Original Budget	Amended Budget	Committed Costs	Expended Costs
	Engineering			
16 - Striping				
ections of Australian Avenue	\$200,000	\$200,000	\$82,032	\$82,03
ections of Lantana Road	\$275,000	\$275,000	\$14,644	\$1,2
ections of Okeechobee Blvd.	\$100,000	\$100,000	\$44,821	\$44,83
ections of 10th Avenue North	\$100,000	\$100,000	\$22,539	\$22,5
ections of 45th Street	\$100,000	\$100,000	\$82,607	\$38,0
ections of Lake Ida Road	\$100,000	\$100,000	\$173	\$1
ections of Lawrence Road	\$100,000	\$100,000	\$10,423	\$10,4
ections of Donald Ross Road	\$175,000	\$175,000	\$48,922	\$48,9
ections of Summit Blvd.	\$50,000	\$125,000	\$33,150	\$33,1
ections of Linton Blvd.	\$125,000	\$125,000	\$139	\$1
ections of Woolbright Road	\$50,000	\$50,000	\$5,912	\$5,9
ubtotal for Striping :	\$6,300,000	\$6,375,000	\$2,672,012	\$2,209,5
90 - Department Reserves				
ngineering Department Reserves	\$0	\$4,751,210	\$0	
ubtotal for Department Reserves :	\$0	\$4,751,210	\$0	
otal for Engineering:	\$154,327,000	\$181,753,209	\$83,940,326	\$67,557,3
Facilitie	es Development & Operation	IS		
02 - General Government Facilities				
our Points	\$450,000	\$1,280,000	\$1,232,902	\$1,232,9
ountywide ADA Renovations	\$2,000,000	\$2,000,000	\$1,115,976	\$624,2
ountywide Radio Replacement	\$870,000	\$869,557	\$869,559	\$869,5
nimal Care & Control	\$21,000,000	\$13,000,000	\$1,518,085	\$1,485,8
outh County Admin Complex Redevelopment	\$6,000,000	\$6,000,000	\$1,271,978	\$639,9
overnment Center Renewal/Replacement	\$26,000,000	\$32,000,000	\$623,214	\$348,6
ountywide Buildings Renewal/Replacement	\$8,031,600	\$8,031,600	\$10,427	\$10,4
10 Datura Building Replacement	\$0	\$2,600,000	\$2,355,533	\$261,7
ubtotal for General Government Facilities :	\$64,351,600	\$65,781,157	\$8,997,675	\$5,473,2
02 - Housing				
ousing Units for Homeless, Extremely Low Income, & Low Income	\$20,400,000	\$20,400,000	\$9,199,342	\$2,441,3
entral County Housing Resource Center	\$5,700,000	\$14,943,697	\$13,282,251	\$11,773,6
ubtotal for Housing :	\$26,100,000	\$35,343,697	\$22,481,593	\$14,214,9
02 - Judicial				
ourthouse Buildout and Renovations	\$35,565,827	\$63,808,437	\$197,584	\$88,1
ourthouse Electronics System R&R/Command Center	\$12,999,700	\$12,999,700	\$12,999,700	\$12,974,6
udicial Partners Records Warehouse	\$23,000,000	\$0	\$0	Ţ · _, _ , , , ,
ubtotal for Judicial :	\$71,565,527	\$76,808,137	\$13,197,284	\$13,062,8
04 - Sheriff				
adios Replacement	\$7,432,384	\$7,432,328	\$7,432,329	\$7,432,3
ehicle Replacement	\$12,621,503	\$12,621,503	\$10,951,540	\$10,951,5
	¢7.455.214	\$11,182,970	\$0	
ublic Safety Equipment	\$7,455,314	, , . ,		
ublic Safety Equipment	\$6,744,373	\$10,951,540	\$8,759,228	\$8,759,2

Prolog ConvergePrinted on: 12/8/2023Palm_BeachPage 6 of 11



Description	Original Budget	Amended Budget	Committed Costs	Expended Costs
Fa	cilities Development & Operation	s		
S06 - Sheriff - FDO				
Evidence Building	\$21,336,540	\$21,336,540	\$21,228,138	\$20,924,0
Headquarters R&R	\$32,702,000	\$47,679,994	\$47,395,109	\$45,673,1
Main Detention Center Electronics	\$10,300,000	\$10,300,000	\$9,832,818	\$9,589,3
_ake Worth West Substation	\$1,213,460	\$1,213,460	\$1,087,601	\$1,087,6
PBSO District 1 Substation and Marine Unit	\$0	\$1,000,000	\$998,149	\$953,2
North County Substation	\$2,800,000	\$0	\$0	
Acreage Substation	\$3,350,000	\$3,651,000	\$7,263	\$7,2
Detention Center Facilities R/R (Phases 3-5)	\$33,000,000	\$43,000,000	\$30,899,981	\$26,856,4
Subtotal for Sheriff - FDO :	\$104,702,000	\$128,180,994	\$111,449,059	\$105,090,9
290 - Department Reserves				
	\$0	\$499	\$0	
Subtotal for Department Reserves :	\$0	\$499	\$0	
Total for Facilities Development & Operations:	\$300,972,701	\$348,302,825	\$183,268,708	\$164,985,1
	Parks and Recreation			
A02 - Aquatic Facility Repair and Replacement				
ake Lytal Pool Facility Replacement	\$6,000,000	\$12,152,500	\$2,901,028	\$1,166,2
Santaluces Pool Facility Renovation	\$850,000	\$850,000	\$594,946	\$594,9
Therapeutic Recreation Pool Resurfacing	\$64,500	\$64,500	\$64,500	\$64,
Aqua Crest Pool Facility Replacement	\$6,000,000	\$12,152,500	\$162,128	\$142,0
North County Pool Facility Repairs and Renovation	\$1,800,000	\$2,062,000	\$8,824	\$8,8
Coconut Cove Waterpark Facility Repairs and Renovation	\$1,100,000	\$1,449,000	\$2,882	\$2,8
Calypso Bay Waterpark Facility Repairs and Renovation	\$1,330,000	\$1,589,600	\$0	
Subtotal for Aquatic Facility Repair and Replacement :	\$17,144,500	\$30,320,100	\$3,734,309	\$1,979,4
A04 - Asphalt Paving & Striping				
IPP Pathway Repairs	\$50,000	\$50,000	\$50,000	\$50,0
Okeeheelee North Pathway Repairs	\$44,000	\$44,000	\$44,000	\$44,0
BASCR Pathway Repairs	\$40,000	\$40,000	\$40,000	\$40,0
Okeeheelee Nature Center Pathway Repairs	\$35,000	\$35,000	\$35,000	\$35,0
BASCR Dog Park Pathway Repairs	\$25,000	\$25,000	\$25,000	\$25,0
Oyer Park Pathway Repairs	\$25,000	\$25,000	\$25,000	\$25,0
ake Ida Dog Park Pathway Repairs	\$25,000	\$25,000	\$25,000	\$25,0
Glades Pioneer Pathway Repairs	\$20,000	\$20,000	\$20,000	\$20,0
Caloosa Park Pathway Repairs	\$16,000	\$16,000	\$16,000	\$16,0
Cabana Colony Pathway Repairs	\$8,000	\$8,000	\$8,000	\$8,
Okeeheelee North Roadway Repairs	\$15,000	\$14,999	\$15,000	\$15,0
Vest Boynton Park Parking Lot Repairs	\$10,000	\$10,000	\$10,000	\$10,0
South Inlet Parking Lot Repairs	\$8,100	\$8,100	\$8,100	\$8,
Ocean Inlet Pathway Repairs	\$7,000	\$7,000	\$7,000	\$7,0
Seminole Palms Parking Lot Repairs	\$6,000	\$5,851	\$5,851	\$5,8
South Bay Pathway Repairs	\$5,850	\$5,850	\$5,850	\$5,8
leterans Parking Lot Repairs	\$5,000	\$5,000	\$5,001	\$5,0
Seminole Palms Pathway Repairs	\$4,000	\$4,000	\$4,000	\$4,0
lohn Stretch Roadway Reapirs	\$180,000	\$180,000	\$180,000	\$180,0
Santaluces Pathway Repairs	\$65,000	\$65,000	\$65,000	\$65,0


Prolog ConvergePrinted on: 12/8/2023Palm_BeachPage 7 of 11





Description	Original Budget	Amended Budget	Committed Costs	Expended Costs
Parks	and Recreation			
A04 - Asphalt Paving & Striping				
Veterans Park Pathway Repairs	\$45,000	\$45,000	\$45,000	\$45,00
West Boynton Park Pathway (Asphalt)	\$20,000	\$20,000	\$20,000	\$20,0
Okeeheelee North Parking Lot Repairs	\$65,000	\$73,900	\$73,900	\$73,9
Countywide Park Roadway and Parking Lot Striping	\$50,000	\$58,000	\$17,604	\$17,6
ake Ida 4th Roadway Repairs	\$33,000	\$38,103	\$38,103	\$38,1
Burt Reynolds Parking Lot Repairs	\$22,650	\$29,009	\$29,009	\$29,0
Caloosa Park Roadway Repairs	\$20,000	\$26,200	\$26,200	\$
Ocean Inlet Roadway Reapirs	\$10,000	\$12,600	\$23	\$
riangle Park Parking Lot Repairs	\$6,400	\$8,784	\$8,784	\$8,7
lyer Park Parking Lot Repairs	\$45,000	\$54,050	\$108	\$1
turt Reynolds Roadway Repairs	\$44,550	\$53,560	\$107	\$1
Oubois Park Parking Lot Repairs	\$35,000	\$43,150	\$86	\$
Glades Pioneer Park Ashalt Repair & Expansion	\$0	\$63,349	\$63,349	\$63,3
Subtotal for Asphalt Paving & Striping :	\$990,550	\$1,119,505	\$916,075	\$889,9
.06 - Athletic Field Renovations				
Vest Boynton Park Athletic Field Renovation	\$2,000,000	\$2,185,000	\$200,393	\$91,3
Buttonwood Park Athletic Field Renovation	\$2,400,000	\$2,875,000	\$243,528	\$131,2
Oyer Park Athletic Field Renovation	\$6,000,000	\$6,000,000	\$251,294	\$110,8
Caloosa Park Athletic Field Renovation	\$4,000,000	\$4,000,000	\$245,130	\$103,7
PP Athletic Field Renovation	\$3,220,000	\$3,220,000	\$200,075	\$85,9
oggers Run Park Athletic Field Renovation	\$3,200,000	\$2,500,000	\$200,165	\$90,8
Glades Pioneer Park Athletic Field Renovation	\$2,000,000	\$1,219,000	\$173,686	\$82,7
Subtotal for Athletic Field Renovations :	\$22,820,000	\$21,999,000	\$1,514,270	\$696,8
306 - Bridge or Boardwalk Replacement				
BASCR Nature Trail Boardwalk Replacement	\$225,000	\$225,000	\$225,000	\$225,0
Dubois Park Pedestrian Bridge Deck Replacement	\$60,000	\$0	\$0	
Beach Access Dune Crossover and Dock Repair and Replacement	\$221,360	\$221,360	\$145,652	\$145,6
Subtotal for Bridge or Boardwalk Replacement :	\$506,360	\$446,360	\$370,652	\$370,6
02 - Existing Park Redevelopment or Expansion				
ert Winters Park Redevelopment	\$1,700,000	\$1,700,000	\$830,270	\$378,3
Samuel Friedland District Park Expansion	\$3,000,000	\$3,000,000	\$196,902	\$82,7
Vestgate Park Restroom and Athletic Field Renovation	\$2,000,000	\$2,000,000	\$166,178	\$73,4
Okeeheelee Park South Expansion	\$3,500,000	\$2,000,000	\$56,818	\$56,8
South Bay RV Campground Electrical Upgrade	\$200,000	\$332,190	\$1,549	\$1,5
creage Community Park Recreation Center	\$3,000,000	\$3,000,000	\$0	
Subtotal for Existing Park Redevelopment or Expansion :	\$13,400,000	\$12,032,190	\$1,251,716	\$592,9
02 - Fencing Replacement				
Countywide Fencing Replacement	\$428,001	\$428,001	\$290,000	\$169,4
Subtotal for Fencing Replacement :	\$428,001	\$428,001	\$290,000	\$169,4
04 - Fresh Water Boat Ramps				
PP Boat Ramp Replacement	\$400,000	\$400,000	\$400,000	\$400,0
BASCR Boat Ramp Replacement	\$250,000	\$267,500	\$33,559	\$18,9
Dkeeheelee Park Ski Lake Boat Ramp Replacement	\$400,000	\$474,000	\$877	\$8
ACCUSED CALL ON LUNO DOLL FRAME PROPRIESTING	Ψ+00,000	Ψτ. τ,000	ΨΟΤΤ	Ψ

Prolog ConvergePrinted on: 12/8/2023Palm_BeachPage 8 of 11





Description	Original Budget	Amended Budget	Committed Costs	Expended Costs
	Parks and Recreation			
Subtotal for Fresh Water Boat Ramps :	\$1,050,000	\$1,141,500	\$434,436	\$419,77
G04 - Group Pavilion Replacement				
lupiter Island Pavilion Replacement	\$150,000	\$86,044	\$86,044	\$86,0
ake Biwa Pavilion Replacement	\$300,000	\$340,000	\$291,023	\$40,2
Countywide Picnic Shelter Replacement	\$300,000	\$334,000	\$334,000	\$334,0
Sunset Cove Pavilion Replacement	\$150,000	\$159,500	\$9,791	\$9,7
arlin Beach Pavilion Replacement	\$150,000	\$159,500	\$6,802	\$2
PP Center Drive Pavilion Replacement	\$150,000	\$159,500	\$269	\$2
uncan Padget Park Picnic Area Improvements	\$0	\$235,000	\$9,663	\$9,6
subtotal for Group Pavilion Replacement :	\$1,200,000	\$1,473,544	\$737,593	\$480,3
02 - New Park Development				
pmmunity Park New Development	\$5,900,000	\$5,000,000	\$908,284	\$716,3
anyon's District Park New Park Development	\$12,000,000	\$24,983,740	\$12,300,804	\$11,229,4
subtotal for New Park Development :	\$17,900,000	\$29,983,740	\$13,209,088	\$11,945,7
02 - Parking Lot Lighting Replacement				
cean Inlet Park Street and Parking Lot Light Replacement	\$84,000	\$84,000	\$10,870	\$9,6
upiter Farms Parking Lot Light Replacement	\$60,000	\$100,000	\$61,124	\$60,0
ipiter Beach Park Parking Lot Light Replacement	\$250,000	\$267,500	\$451	\$4
cean Reef Park Parking Lot Light Replacement	\$250,000	\$267,500	\$267,501	Ψ¬ \$157,1
aloosa Park Light Replacement	\$200,000	\$216,000	\$23,981	\$14,9
arlin Park Parking Lot Light Replacement	\$200,000	\$216,000	\$18,217	\$10, ²
uttonwood Parking Lot Light Replacement	\$87,000	\$94,610	\$89,745	\$89,1
keeheelee Park Street and Parking Lot Light Replacement	\$350,000	\$396,000	\$43,263	\$36,5
/est Boynton Parking Lot Light Replacement	\$285,000	\$327,100	\$19,022	\$12,0
lorikami Park Light Replacement	\$144,000	\$167,640	\$23,487	\$19,9
ioneer Park Light Replacement	\$60,000	\$68,600	\$127	\$1
ASCR Street and Parking Lot Light Replacement	\$540,000	\$638,600	\$1,270	\$1,2
PP Street and Parking Lot Light Replacement	\$300,000	\$352,000	\$700	\$7,2
averhill Park Parking Lot Light Replacement	\$200,000	\$238,000	\$20,095	\$17,5
yer Park Street and Parking Lot Light Replacement	\$192,000	\$229,280	\$456	\$4
subtotal for Parking Lot Lighting Replacement :	\$3,202,000	\$3,662,830	\$580,309	\$430,2
06 - Playground Replacement				
PP Osborne Boundless Playground Surface Replacement	\$175,000	\$166,839	\$166,839	\$166,8
layground Replacement Countywide FY17	\$398,750	\$520,262	\$520,263	\$520,2
est Boynton Park Playground Surface Replacement	\$85,000	\$77,052	\$77,052	\$77,0
ake Lytal Park Activity Building Playground Replacement	\$77,750	\$77,750	\$77,750	\$77,7
ayground Replacement Countywide FY18	\$812,000	\$2,401,750	\$1,141,086	\$1,139,0
layground Replacement Countywide FY19	\$421,500	\$375,000	\$12,843	\$12,8
est Boynton Skate Park Repair and Renovation	\$150,000	\$150,000	\$150,000	\$150,0
ASCR Boundless Playground Surface Replacement	\$100,000	\$82,256	\$82,256	\$82,2
mestone Creek ADA Playground Surface Replacement	\$40,000	\$15,984	\$15,984	\$15,9
ubtotal for Playground Replacement :	\$2,260,000	\$3,866,893	\$2,244,072	\$2,242,0
08 - Public Building Repair Replacement & Expansion				
unset Cove Amphitheater Sound System Replacement	\$150,000	\$3,330	\$3,331	\$3,3
			-	
olog Converge Printed on: 12/8/2023 Palm_B	each			Page 9

Prolog ConvergePrinted on: 12/8/2023Palm_BeachPage 9 of 11



Description	Original Budget	Amended Budget	Committed Costs	Expended Costs
Pa	rks and Recreation			
P08 - Public Building Repair Replacement & Expansion				
IBE Barn Painting and Rust Treatment	\$250,000	\$204,678	\$204,678	\$204,6
IBE Sound System Replacement	\$120,000	\$113,455	\$113,456	\$113,4
Ocean Rescue Wooden Guard Tower Repair and Renovation	\$100,000	\$100,000	\$85,488	\$85,4
IPP Triplex Building Replacement	\$780,000	\$780,000	\$133,805	\$109,6
Dubois Park Var Historic Building Repair and Renovation	\$1,400,585	\$1,400,585	\$304,156	\$296,3
ake Lytal Multipurpose Complex Building Replacement	\$780,000	\$853,400	\$1,442	\$1,4
ake Lytal Softball Complex Building Replacement	\$780,000	\$853,400	\$1,442	\$1,4
Okeeheelee Park Soccer Complex Building Replacement	\$780,000	\$853,400	\$1,442	\$1,4
ake Ida Park Maintenance Building Replacement	\$500,000	\$540,000	\$911	\$9
ake Lytal Park Maintenance Building Replacement	\$500,000	\$540,000	\$911	\$9
Pinewoods Park Athletic Complex Building Replacement	\$780,000	\$876,800	\$1,623	\$1,6
Ocean Inlet Park and Marina Renovation and Expansion	\$5,000,000	\$5,700,000	\$2,535,069	\$2,129,5
JPP Parks Division Office Building Addition	\$2,500,000	\$750,000	\$1,492	\$1,4
Caloosa Park Var Building Renovation and Replacement	\$780,000	\$950,200	\$1,890	\$1,8
Canal Point Community Center Building Replacement	\$500,000	\$595,000	\$1,184	\$1, ⁻
Carlin Park Maintenance Building Replacement	\$500,000	\$595,000	\$1,184	\$1,
Dubois Park Maintenance Building Replacement	\$500,000	\$595,000	\$1,184	\$1,
Nest Delray Regional Park Maintenance Building Replacement	\$500,000	\$595,000	\$1,184	\$1,
JPP Campground Var Building Replacement	\$750,000	\$915,000	\$0	
Sunset Cove Amphitheater Stage Renovations	\$0	\$146,670	\$146,670	\$146,
Subtotal for Public Building Repair Replacement & Expansion :	\$17,950,585	\$17,960,918	\$3,542,542	\$3,104,
R02 - Restroom Replacement				
Kreusler Park Restroom Replacement-	\$200,000	\$88,485	\$88,486	\$88,4
Canal Point Restroom Replacement	\$270,000	\$288,100	\$486	\$4
John Stretch Pavilion Restroom Replacement	\$270,000	\$288,100	\$486	\$4
luno Park Restroom Replacement	\$270,000	\$288,100	\$486	\$4
Friangle Park Restroom Replacement	\$270,000	\$288,100	\$486	\$4
JPP Var Restroom Replacement	\$810,000	\$908,600	\$1,682	\$1,6
Carlin Park East Restroom Replacement	\$270,000	\$311,200	\$576	\$
JPP Nursery Restroom Replacement	\$270,000	\$319,300	\$635	\$6
JPP Daycamp Restroom Replacement	\$270,000	\$319,300	\$635	\$6
JPP Restroom Number 10 Replacement	\$270,000	\$319,300	\$635	\$6
Nest Jupiter Park Restroom Replacement with Storage	\$250,000	\$297,500	\$592	\$5
Duncan Padget Park Restroom Replacement	\$270,000	\$327,400	\$0	
Subtotal for Restroom Replacement :	\$3,690,000	\$4,043,485	\$95,183	\$95,·
S02 - Sanitary Sewer/Septic Systems				
Canal Point Community Center Septic System Replacement	\$50,000	\$35,647	\$35,648	\$35,
oxahatchee Groves Septic System Replacement	\$50,000	\$50,000	\$49,703	\$48,9
ake Ida West Park Septic System Replacement	\$150,000	\$150,000	\$89,654	\$89,6
Juno Park Septic System Replacement	\$50,000	\$828,000	\$98,214	\$62,9
Jupiter Farms Park Septic System Replacement	\$50,000	\$36,555	\$36,556	\$36,
Okeeheelee Caretaker Septic System Replacement	\$50,000	\$50,000	\$14,173	\$14,
Triangle Park Septic System Replacement	\$50,000	\$20,023	\$20,024	\$20,
Caloosa Park Septic System Replacement	\$100,000	\$100,000	\$63,220	\$63,2

Prolog ConvergePrinted on: 12/8/2023Palm_BeachPage 10 of 11



Description	Original Budget	Amended Budget	Committed Costs	Expended Costs
	Parks and Recreation			
S02 - Sanitary Sewer/Septic Systems				
Duncan Padget Maintenance Office Septic System Replacement	\$50,000	\$50,000	\$5,748	\$5,748
Morikami Park Septic System Replacement	\$150,000	\$159,500	\$45,169	\$30,169
Lake Lytal Park Septic System Replacement	\$50,000	\$54,000	\$91	\$9
Veterans Park Irrigation Well Replacement	\$50,000	\$24,262	\$24,262	\$24,26
Subtotal for Sanitary Sewer/Septic Systems :	\$950,000	\$1,657,987	\$582,426	\$477,26
S10 - Sport Court Replacement/ Resurfacing				
Haverhill Park Racquetball Court Replacement	\$270,000	\$270,000	\$40,706	\$31,152
Cabana Colony Basketball Court Resurfacing	\$12,000	\$12,000	\$12,000	\$12,00
West Jupiter Park Basketball Court Resurfacing	\$20,000	\$20,000	\$20,000	\$20,00
Caloosa Park Racquetball Court Replacement	\$810,000	\$810,000	\$35,137	\$29,26
Lake Lytal Park Racquetball Court Replacement	\$270,000	\$288,100	\$37,320	\$30,49
Duncan Padget Park Racquetball Court Replacement	\$135,000	\$0	\$0	\$
Subtotal for Sport Court Replacement/ Resurfacing :	\$1,517,000	\$1,400,100	\$145,163	\$122,91
S12 - Sports Lighting Replacement				
Sports Lighting Replacement Countywide FY17	\$4,200,000	\$4,200,000	\$4,200,000	\$4,196,16
Sports Lighting Replacement Countywide FY18	\$1,200,000	\$393,298	\$393,298	\$393,29
Sports Lighting Replacement Countywide FY19	\$200,000	\$200,000	\$21,037	\$21,03
Sports Lighting Replacement Countywide FY20	\$1,300,000	\$927,000	\$851,464	\$824,27
Sports Lighting Replacement Countywide FY21	\$4,050,000	\$3,749,000	\$2,808,321	\$2,536,13
Sports Lighting Replacement Countywide FY22	\$900,000	\$1,004,000	\$240,858	\$240,85
Subtotal for Sports Lighting Replacement :	\$11,850,000	\$10,473,298	\$8,514,978	\$8,211,76
Z90 - Department Reserves				
Parks Department Reserves	\$0	\$826,897	\$0	\$
Subtotal for Department Reserves :	\$0	\$826,897	\$0	\$
Total for Parks and Recreation:	\$116,858,996	\$142,836,348	\$38,162,813	\$32,229,63 ⁻
	Program			
Z90 - Department Reserves				
Program Reserves	\$0	\$0	\$0	\$
Subtotal for Department Reserves :	\$0	\$0	\$0	\$
Total for Program:	\$0	\$0	\$0	\$
Donal Water.	\$570.450.00T	фо 7 0 000 000	6005 111 015	0004.770.44
Grand Totals:	\$572,158,697	\$672,892,382	\$305,441,847	\$264,772,11

Prolog ConvergePrinted on: 12/8/2023Palm_BeachPage 11 of 11