

Economic Development Cross-Departmental Team

Strategic Planning & Performance Management January 30, 2024

Moving from Outstanding to Excellent!





Economic Development Cross-Departmental Team

Strategic Planning & Performance Management January 30, 2024

Moving from Outstanding to Excellent!



Sherry Howard Housing and **Economic Dev.**



Megan Houston Office of Resilience



Yrinea Del Bosque **Community Services**



Allen Grey Office of Equal Business Opp.



Alan Chin Lee Housing and



Paul Connell Parks & Recreation



Parks & Recreation

Rebecca Schnirman



Emanuel Perry Tourist Dev. Council






Bryan Davis Planning, Zoning and Building



Chrystal Mathews Office of Community Revitalization



Kenisha James

Office of Equal

Business Opportunity



Tourist Dev. Council

Youyoute



Ronald Rice Cooperative Extension



Natalle Diaz Rodriguez Community



Marcela Millett **Division of Strategic** Planning and Performance Mgt.



Javatis Midget Fire Rescue









Top 5 Sectors by Employment Growth

Leisure/Hospitality +3,800 jobs 90,300

2. Trade/Transportation/Utilities +3,200 jobs 125,000

+2,600 jobs 3. Education/Health Services 109,700

+2,200 jobs 65,300 4. Government

5. Manufacturing +400 jobs 21,400











Economic Development Palm Beach County Profile

Business Trends 2019-2022	2019	2022	Net Change	Percent Change
Total Number of Businesses	59,140	68,481	9,341	13.64%
Total Number of Employees	628,894	654,338	25,444	3.89%
Number of Businesses with 25 or less Employees	54,874	64,036	9,162	14.31%
Number of Businesses with 5 or less Employees	43,189	51,699	8,510	16.46%

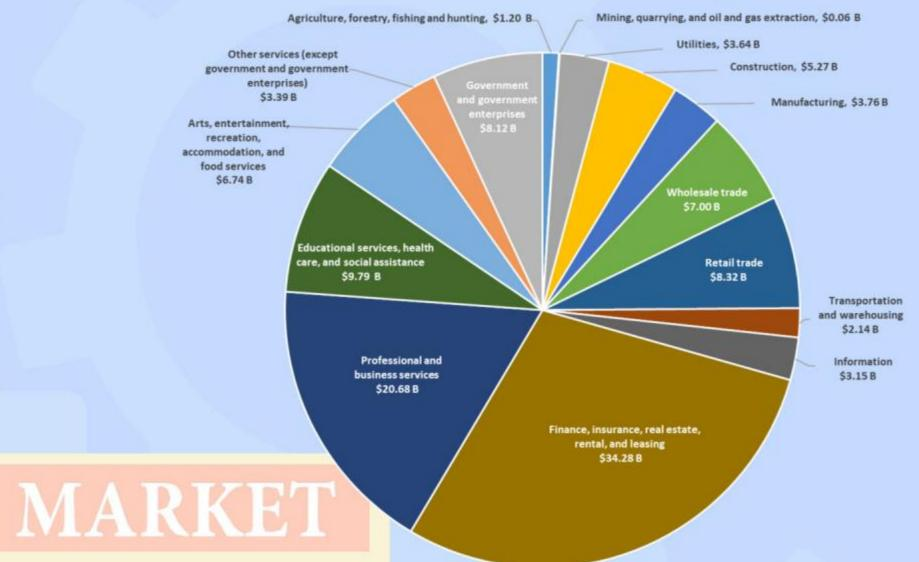
2022 Top 3 Sectors for businesses with 25 or less employees

- Professional, Scientific, and Technical Services
- Health Care and Social Assistance
- Construction

2022 Top 3 Sectors for businesses with 5 or less employees

- Professional, Scientific, and Technical Services
- Health Care and Social Assistance
- Administrative and Support and Waste Management and Remediation Services

Economic Development Palm Beach County Profile





"To promote economic revitalization by driving the creation of employment opportunities while reducing disparities and improving quality of life for everyone."

- A stable, diversified, and resilient economic base that maximizes jobs for County residents and capitalizes on emerging industries.
- Growing the Tourism and Hospitality Industry by driving room nights and their associated economic impact.
- 3. Promote Entrepreneurial Opportunities.
- 4. Revitalize Communities to Support Economic Development.
- 5. Support and Promote a Viable and Diverse Agricultural Industry.
- Enhance and Expand Opportunities for Paid and Unpaid Student and Apprentice Programs.

BAKERY









Housing and Economic Development

From **2021 – 2023**:

- Every \$1 of county investment was leveraged by \$9 in private investment, resulting in creation/retention of 15,702 jobs and \$670M of Economic Impact
- Assisted 6,870 businesses during the three year period

Community Services

- Every \$1 spent, there was a return of \$2.18
- Total Amount Invested: \$633,559; Total Clients Served: 71

Tourist Development Council

- PBC is projecting to have 9.5 million visitors by year end, a 3% increase from 2022
- August 2023 employment at 90,300 up 4% over Last Year; F&B at 59,400 increased 4%; Arts & Entertainment at 19,900 increased 3%; Hotels at 11,000 up 7%



Airports

- 4th Best Mid-sized Airport in the U.S. by J.D. Power
- Economic impact that supports over 32,000 jobs, resulting in over \$1.5B of payroll
- \$3.92 the lowest CPE value compared to other South Florida, and one of the lowest in U.S. airports

Office of Equal Business Opportunity

- 486 outreach attendees
- 100 S/M/WBE Certifications
- 5 newly certified vendors participating as subs

Parks and Recreation

- Collaboration with the Sports Commission hosting 17 events that resulted in 14,512 room nights and over \$10 Million in economic Impact
- Operations supports 11,238 jobs in related employment
- Public private partnerships such as Soccer 5 have resulted in millions of dollars in capital investment and generated revenue and over \$500,000 in annual concession revenue to the County



Office of Community Revitalization

Over 5,000 Residents benefitted from NEAT projects Countywide
 Cooperative Extension Office

USDA/NIFA indicates that for every \$1.00 spent on EFNEP programming:

- \$10.64 can potentially be saved on health care costs
- \$2.48 can be saved on food expenditures

Given the FY23 EFNEP budget was \$534,338, the ROI calculation for FY23 is:

- \$5.6 million saved on health care costs
- \$1.3 million saved on food expenditures

Apprentice Programs

- 490 student positions budgeted, 269 student positions currently filled
 - 24% categorized as professional, paraprofessional & technician
 - 76% categorized in service maintenance & clerical
- 23 Apprenticeship positions budgeted, 17 Apprenticeship positions currently filled
 - Utility Plant Operators, Building Inspectors & Examiners (Airports, WUD, PZB)



Fire Rescue

Cadet Stats

- Average of 150 teens at any given time
- 50 60 new teens join each year
- Since 2016 42 cadets were hired by PBCFR

Youth Services Department

- 4 Predoctoral Interns; 1 Postdoctoral Fellow; 2 Doctoral Practicum Trainees; 3 Student Interns; 4 Students/Seasonal Paraprofessionals
- 130 Summer Youth Interns and jobs through BCC-funded community-based agencies





BACKUP INFORMATION & ADDENDUM

Not presented in person during BCC Workshop on January 30, 2024





Economic Development Cross-Departmental Team

Strategic Planning & Performance Management January 30, 2024

Moving from Outstanding to Excellent!





Economic Development

Cross-Departmental Team Members







Sherry Howard Housing and Economic Dev.



Megan Houston Office of Resilience



Yrinea Del Bosque **Community Services**



Allen Grey Office of Equal **Business Opp.**



Joan

Marcela Millett

Planning and

Alan Chin Lee Housing and Economic Dev.



Ebony Bruton Water Utilities

Javatis Midget

Fire Rescue



Andrew Gamboa Airports



Leilani Yan **Human Resources**



Natalie Diaz

Rodriguez

Community

Services

Planning and Performance Mgt.



Keith Clinkscale **Division of Strategic**



Bryan Davis Planning, Zoning and Building



Paul Connell

Parks & Recreation

Chrystal Mathews Office of Community Revitalization



Kenisha James Office of Equal **Business Opportunity**



Tourist Dev. Council

Rebecca Schnirman

Parks & Recreation



Ronald Rice Cooperative Extension



Youth Services



Ike Powell







Population: 1,518,477

Median single-family home sales price: \$600,000

Costs 6.1 times median income

Median Household Income: \$98,300

Unemployment rate: 3.3%*

Poverty Rate: 11.6%

* Data reflected as of August 2023



Palm Beach County Profile

Top 5 Industries by Employment Growth

Leisure/Hospitality

+3,800 jobs

90,300



2. Trade/Transportation/Utilities

+3,200 jobs

125,000

3. Education/Health Services

+2,600 jobs

109,700

Government

+2,200 jobs

65,300

5. Manufacturing

+400 jobs

21,400





Palm Beach County Profile

Top 10 Occupations Gaining the Most Jobs by 2022-2030



- 8.7 percent job growth within all industries/occupations
- Jobs requiring minimal education requirements such as secretaries, fast food cooks, tellers and other jobs, were among the top occupations estimated to experience negative job growth
 - Exception: restaurant servers and cooks



Business Trends 2019-2022	2019	2022	Net Change	Percent Change
Total Number of Businesses	59,140	68,481	+9,341	13.64%
Total Number of Employees	628,894	654,338	+25,444	3.89%
Number of Businesses with 25 or less Employees	54,874	64,036	+9,162	14.31%
Number of Businesses with 5 or less Employees	43,189	51,699	+8,510	16.46%

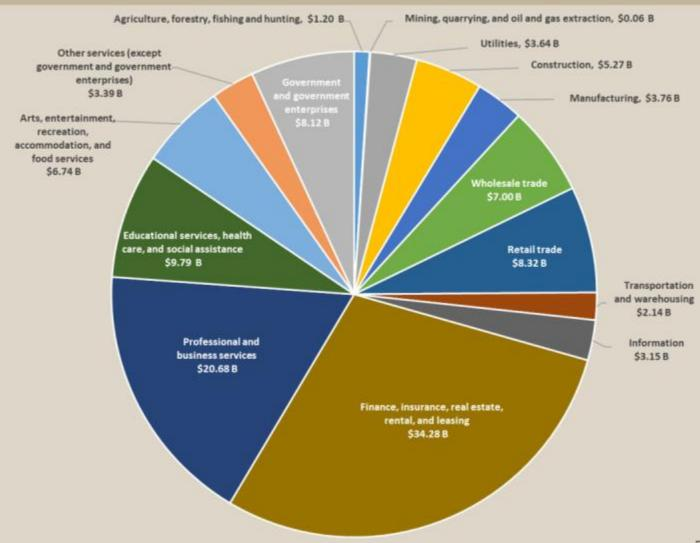
2022 Top 3 Sectors for businesses with 25 or less employees

- Professional, Scientific, and Technical Services
- Health Care and Social Assistance
- Construction

2022 Top 3 Sectors for businesses with 5 or less employees

- Professional, Scientific, and Technical Services
- Health Care and Social Assistance
- Administrative and Support and Waste Management and Remediation Services

Palm Beach County Profile





"To promote economic revitalization by driving the creation of employment opportunities while reducing disparities and improving quality of life for everyone."

Economic Development Goals:

- A stable, diversified, and resilient economic base that maximizes jobs for County residents and capitalizes on emerging industries.
- Growing the Tourism and Hospitality Industry by driving room nights and their associated economic impact.
- 3. Promote Entrepreneurial Opportunities.
- 4. Revitalize Communities to Support Economic Development.
- 5. Support and Promote a Viable and Diverse Agricultural Industry.
- 6. Enhance and Expand Opportunities for Paid and Unpaid Student and Apprentice Programs.

 HOUSING









Economic Development Cross-Departmental Team 8











Goal 1: A Stable, Diversified, and Resilient Economic Base That Maximizes Jobs for County Residents and Capitalizes on Emerging Industries

Housing and Economic Development

From 2021 - 2023:

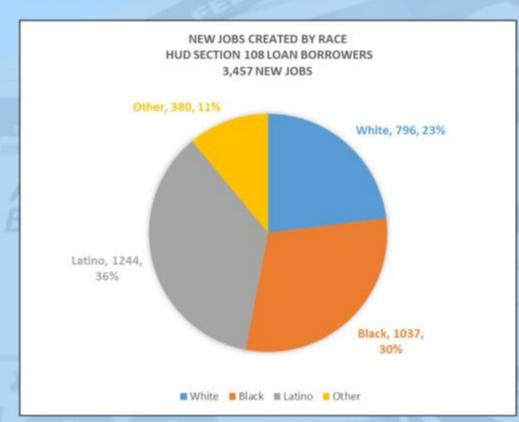
- Every \$1 of county investment was leveraged by \$9 in private investment, resulting in creation/retention of 15,702 jobs and \$670M of Economic Impact.
 - This includes programs managed directly by the Housing and Economic Development Department (HED) and also with HED's contract partners.
 - Assisted 6,870 during the three year period.

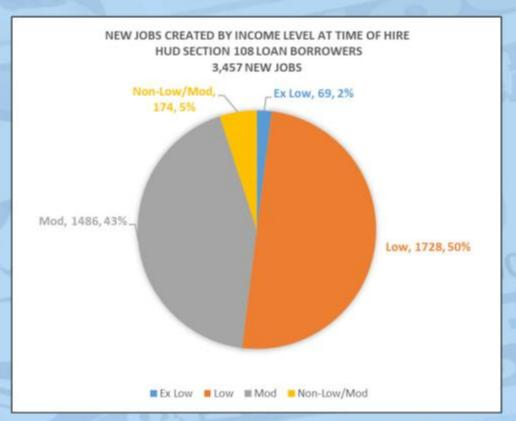




Goal 1: A Stable, Diversified, and Resilient Economic Base That Maximizes **Jobs for County Residents and Capitalizes on Emerging Industries**

HUD Section 108 Loan Program-3,457 New Jobs







Economic Development

Return on Investment (ROI)

Community Services

Family Self-Sufficiency Program (FSSP)





Kenneth Williams completed CDL training and obtained employment at \$31.50, through the FSSP program, hosted by the Community Services Department Community Action Program.

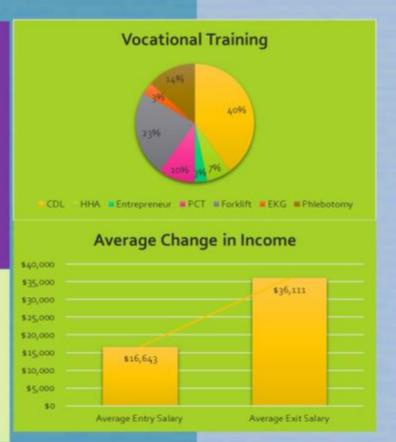


Total Amount Invested:

\$633,559!!!

Total Clients Served:

71





Goal 2: Growing the Tourism & Hospitality Industry by Driving Room Nights & Their Associated Economic Impact

Tourist Development Council

Fiscal Year 2023

VISION Palm Beach County will be a globally recognized destination that all visitors will want to experience because of its culture, lifestyle, and amenities.

Business Travel, Groups, and Meetings continue to gain momentum as they are set to outpace our Record 2022 levels of activity.



FYTD 23 Rental Revenue of \$5,321,244 is 13% higher than Last Year's \$4,693,237 F&B Sales of \$2,240,601 is 76% over Last Year's \$1,275,181.



Goal 2: Growing the Tourism & Hospitality Industry by Driving Room Nights & Their Associated Economic Impact

Tourism Strategies:

- Tourism Master Plan
- Destination Development
 - 2nd Headquarter Hotel
 - Convention Center Expansion
 - Diversification of Attractions
- Sustainable Tourism
- Cultural & Heritage Preservation
- Market Research & Analysis







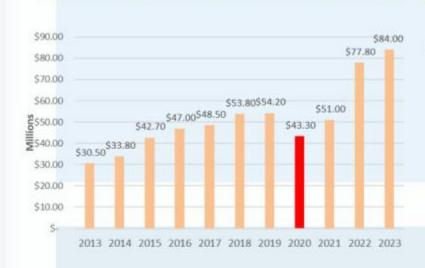
- Tourist Experience Enhancement
- Effective Marketing & Promotion
- Collaboration & Partnerships
- Community Outreach & Involvement
- Increase air traffic through Palm Beach International Airport to Palm Beach County
- Diversity, Equity, Inclusion, & Accessibility
- ThePalmBeaches.tv



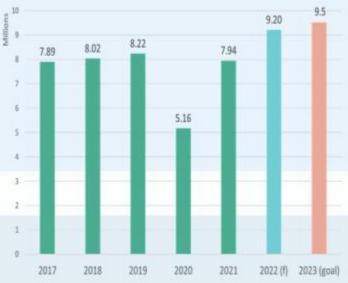


Goal 2: Growing the Tourism & Hospitality Industry by Driving Room Nights & Their Associated Economic Impact

History of Bed Tax Collections

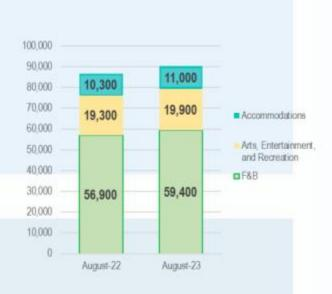


PBC Visitation



Palm Beach County is projecting to have **9.5 million visitors** by year end. That's 3% increase from prior year 2022. Thanks to the increase in hotel & non-hotel (Airbnb/ VRBO) bookings.

Leisure & Hospitality



August 2023 employment at 90,300 up 4% over Last Year; F&B at 59,400 increased 4%; Arts & Entertainment at 19,900 increased 3%; Hotels at 11,000 up 7%





Economic Development

Return on Investment

Airports

\$4.6B annually

Economic Impact of Palm Beach International Airport (PBI) Florida Department of Transportation (FDOT)

4th Best

- Mid-sized Airport in the U.S. by J.D. Power
- 8th Best Domestic Airport in Travel & Leisure Magazine's 2023 World's Best Awards

Over

32,000

jobs

PBI has an economic impact that supports over 32,000 jobs, resulting in \$1.5B in payroll



\$3.92

Cost per Enplaned Passenger (CPE) FY24

PBI continues to have the lowest CPE value compared to other South Florida, and one of the lowest in U.S. airports

Investment in air service development, marketing, infrastructure development and improvements makes PBI a premier aviation facility, while keeping costs low for airlines and customers.



Getting the Word Out About PBI

Expedia Ad Campaigns Social Media Ads

#FLYLOCAL











Getting the Word Out About PBI:

Partnerships



Discover The Palm Beaches - FAC

TV-LAX














Goal 3: Promote Entrepreneurial Opportunities

In order to determine our true ROI, the Office of Equal Business Opportunity (OEBO) takes into consideration the following factors:



- Number of outreach events held
- Number of participants in attendance
- Number of vendor registrations and applications for certification processed as a result of the outreach event
- · Number of contracts awarded
- Dollars awarded to S/M/WBE Primes

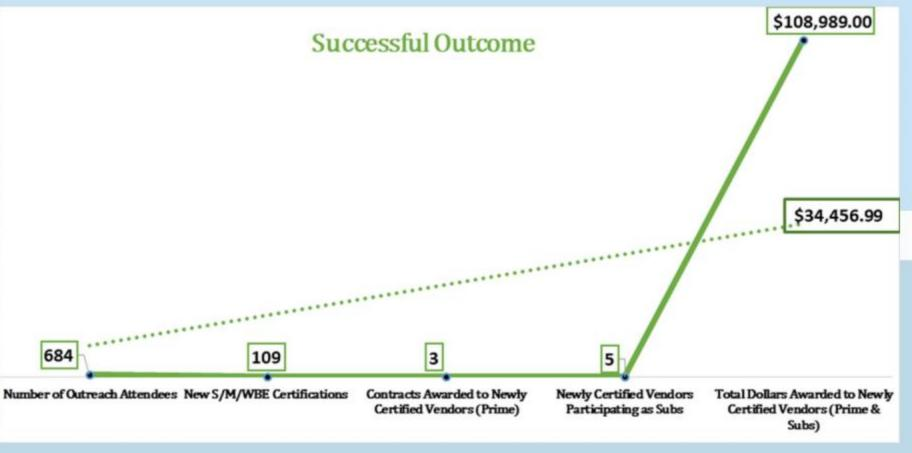
OEBO's focus is on certified vendors and their journey through the procurement process and continued business with Palm Beach County.













Goal 3: Promote Entrepreneurial Opportunities

Opportunities in Parks and Recreation

PALM BEACH CHALLENGE





The Palm Beaches Spartan 2023



Goal 3: Promote Entrepreneurial Opportunities

Opportunities in Parks and Recreation

Okeeheelee BMX Gold Cup Weekend





Soccer 5 John Prince Park



Goal 4: Revitalize Communities to Support Economic Development

Parks and Recreation and Office of Community Revitalization

- **Metrics** Number of CCRT areas with a park within 1/4 mile
 - Number of Community Improvement Projects in Countywide Community Revitalization Team (CCRT) areas
 - Funds Invested in Parks Capital Projects
 - Number of CCRT areas with multiple deficiencies



Funds Invested in Neighborhood Improvements in CCRT Areas From 2018 - 2023

- Invested \$887,000 in the installation and 20-years operation and maintenance of 155 streetlights in the Homes at Lawrence, Limestone Creek, San Castle and Watergate Estates CCRT areas. Partnered with FPL to convert 490 street lights to LED within 18 CCRT areas in 2023.
- Invested over \$296,400 in the installation of 40 speed humps in the Plantation, San Castle and Cannongate-Southwoods and Country Club Acres CCRT areas.
- Invested \$1,453,000 in the construction of neighborhood park improvements in the Belvedere Estates, Cabana Colony, Canal Point, Kenwood Estates, Lake Worth West, Limestone Creek, and the San Castle CCRT areas.
- Awarded \$744,500 in NEAT grant funding for the completion of 89 neighborhood improvement projects in various CCRT areas.



Goal 4: Revitalize Communities to Support Economic Development

Planned Park Facilities

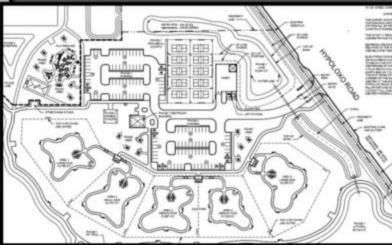


Gramercy Park



Ocean Inlet Park

Villages of Windsor Park





Neighborhood Engagement & Transformation (NEAT) Grants Program



- FY23 3 BCC Investment \$98,000
- Total Project Cost \$200,000
- Return On Investment

Over 5,000 Residents benefitted from NEAT projects Countywide.









Goal 5: Support and Promote a Viable and Diverse Agricultural Industry

Cooperative Extension Office

USDA/NIFA indicates that for every \$1.00 spent on EFNEP programming:

- \$10.64 can potentially be saved on health care costs;
- \$2.48 can be saved on food expenditures.

Given the FY23 EFNEP budget was \$534,338, the ROI calculation for FY23 is:



\$5.6 million saved on health care costs.

 $($10.64 \times $534,338 = $5,685,356)$

\$1.3 million saved on food expenditures.

(\$2.48 x \$ 534,338 = \$1,325,158)





Metrics:

- 490 student positions budgeted
- 269 student positions currently filled, 24% categorized as professional, paraprofessional & technician
- 76% categorized in service maintenance & clerical
- 23 Apprenticeship positions budgeted
- 17 Apprenticeship positions currently filled, include **Utility Plant Operators, Building Inspectors &** Examiners (Airports, WUD, PZB)

Environmental Resources Management Interns



Parks & Recreation Intern



Fire Rescue

Ways The Cadets Help The Community

- Volunteer at various charitable functions
- Participate in ride time with current professional firefighters
- Participate in competitions
- Attend weekly training meetings
- Make lifelong friends and go on group outings









Cadet Stats

- Average of 150 teens at any given time
- 50 60 new teens join each year
- Since 2016 42 cadets were hired by PBCFR





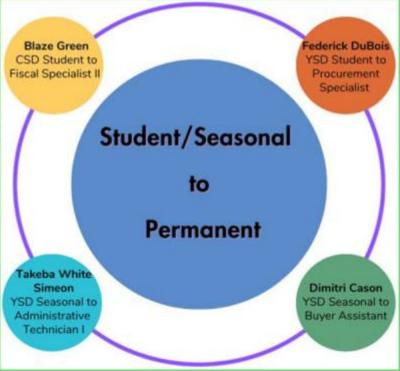
"Growing our Own" - Support career growth through opportunities for internships

Youth Services Department Students and Interns FY23

- 4 Predoctoral Interns
- 1 Postdoctoral Fellow
- 2 Doctoral Practicum Trainees
- 3 Student Interns
- 4 Students/Seasonal Paraprofessionals

130 Summer Youth Interns and jobs through BCC-funded community-based agencies







Youth Services Department - Growing Brighter Futures through Student Training Program and Internship Opportunities







RACHELLE

(former Postdoctoral Intern)

SOSU

Psychologist



"Growing our Own" - Addressing continued shortage of employees, especially in the area of mental health

Behavioral Health Technicians Certification Program

- First graduating class in May 2023
- Cohort of 40 students representing 3 high schools
- Youth Services Department participated in the program development
- School District of Palm Beach County
- BeWell Palm Beach County
- United Way of Palm Beach County





 Continue to develop and refine strategies to address the County's goals for Economic Development based on the changing climate.

 Continue to evaluate metric outcomes to determine effectiveness of strategies.

- Modify strategies to address negative outcomes.
- Explore methods to quantify ROI for County programs and expenditures.



Thank You